# GENERIC REVISION IN THE HOLARCTIC GROUND SQUIRREL GENUS SPERMOPHILUS

KRISTOFER M. HELGEN,\* F. RUSSELL COLE, LAUREN E. HELGEN, AND DON E. WILSON\*

Division of Mammals, National Museum of Natural History, Smithsonian Institution, P.O. Box 37012, Washington, DC 20013-7012, USA (KMH, DEW)
Department of Biology, Colby College, Waterville, ME 04901, USA (FRC)
Department of Entomology, National Museum of Natural History, Smithsonian Institution, P.O. Box 37012, Washington, DC 20013-7012, USA (LEH)

The substantial body of research on Holarctic ground squirrels amassed over the past century documents considerable variability in morphological, cytogenetic, ecological, and behavioral attributes in the genus *Spermophilus* F. Cuvier, 1825. Recent molecular phylogenetic studies suggest that the traditionally recognized genera *Marmota* Blumenbach, 1779 (marmots), *Cynomys* Rafinesque, 1817 (prairie dogs), and *Ammospermophilus* Merriam, 1892 (antelope ground squirrels) render *Spermophilus* paraphyletic, potentially suggesting that multiple generic-level lineages should be credited within *Spermophilus*. Herein, we recognize 8 genera formerly subsumed in *Spermophilus*, each of which is morphologically diagnosable, craniometrically distinctive, and recovered as a monophyletic clade in phylogenetic analyses utilizing the mitochondrial gene cytochrome *b*. Generic-level names are available for each of these ground squirrel assemblages, most of which are exclusively or predominantly North American in distribution (*Notocitellus* A. H. Howell, 1938; *Otospermophilus* Brandt, 1844; *Callospermophilus* Merriam, 1897; *Ictidomys* J. A. Allen, 1877; *Poliocitellus* A. H. Howell, 1938; *Xerospermophilus* Merriam, 1892; and *Urocitellus* Obolenskij, 1927). Only *Spermophilus* sensu stricto is restricted to Eurasia. Generic subdivision of *Spermophilus* more aptly illuminates the taxonomic relationships, ecomorphological disparity, and biogeographic history of Holarctic ground squirrels.

Key words: biogeography, cytochrome b, genus, ground squirrels, morphology, morphometrics, phylogeny, Spermophilus, systematics, taxonomy

Investigation has shown the necessity of subdividing older groups, as the older generic limits were too broad to permit grouping forms with sufficient precision. (Palmer 1904:7)

Historically, the classification of organisms was long reliant on comparisons involving anatomy only, often with considerable disagreement between experts over the relationships of particular phyla and taxa. Today's systematists, drawing especially from molecular comparisons and cladistic methodology, are able to evaluate taxonomic and phylogenetic hypotheses with higher expectations for accurate reconstruction of evolutionary histories. Modern reassessments usually require reconcilation of phylogenetic interpretations based on molecular evidence with previous frameworks based on more traditional character sets. Congruence is rarely perfect in such

© 2009 American Society of Mammalogists www.mammalogy.org

cases, and a common outcome is the recognition of more taxa than before, or the elevation of taxa to higher ranks than before, or both. In essence, molecular studies often provide finer tuning to established taxonomies, and ideally this new evidence meshes sufficiently with morphological information to yield a classification that more appropriately accommodates the evolutionary relationships of the group in question. Generic boundaries should effectively indicate evolutionary relationships not only for taxonomic consistency, but also because the genus is commonly employed as the level of analysis in phylogenetic, paleontological, macroevolutionary, and other comparisons. This is especially true for rodents, the most species-rich order of mammals (e.g., Amori and Gippoliti 2001; Grelle 2002; Helgen 2003; Jansa and Weksler 2004; McKenna and Bell 1997; Mercer and Roth 2005). The sciurid genus Spermophilus F. Cuvier, 1825, is an excellent example of a well-studied genus that is in need of modern, integrative revision, and this paper is an attempt to provide such an overview for this varied group of ground squirrels.

As currently recognized, the sciurid genus *Spermophilus* is Holarctic in distribution, occurring throughout temperate and

<sup>\*</sup> Correspondents: helgenk@si.edu and wilsond@si.edu

arctic Eurasia from central Europe to China, Mongolia, and Siberia, and throughout western North America, from Alaska to Mexico, extending as far east as Ohio (Ellerman and Morrison-Scott 1966; Hall 1981; McKenna and Bell 1997; Thorington and Hoffmann 2005; Wilson and Ruff 1999). Species classified in Spermophilus inhabit a wide range of habitats, including tropical, subtropical, and temperate forests; hot and cold deserts; prairies and steppes; open woodlands; and tundra (Howell 1938; Ognev 1947; Wilson and Ruff 1999). As currently recognized (Thorington and Hoffmann 2005), Spermophilus is composed of 41 species allocated into 6 subgenera: Callospermophilus Merriam, 1897 (3 species), Ictidomys J. A. Allen, 1877 (4 species), Otospermophilus Brandt, 1844 (5 species), Poliocitellus A. H. Howell, 1938 (1 species), Spermophilus (26 species), and Xerospermophilus Merriam, 1892 (2 species). All 6 subgenera occur in North America, but only the subgenus Spermophilus is represented in Eurasia.

The most comprehensive taxonomic revision of Holarctic ground squirrels to date was the influential overview by Howell (1938). He united most larger ground squirrels of North America and Eurasia (with the exception of prairie dogs and marmots) under the single genus Citellus Oken, 1816, and recognized several distinctive subgenera (including Ammospermophilus Merriam, 1892, Notocitellus A. H. Howell, 1938, Otospermophilus, Callospermophilus, Poliocitellus, Ictidomys, and Xerospermophilus). Oken proposed the name Citellus for this group in 1816, and although much of the earlier literature uses this name, it was subsequently ruled unavailable (Hershkovitz 1949; International Commission on Zoological Nomenclature 1956). The basis of the ruling was that Oken's names were non-Linnaean, which renders them unavailable in scientific nomenclature. Before Howell's (1938) review, it also was common for many authors to regard some of these subgenera, especially Otospermophilus and Callospermophilus, as distinctive genera (e.g., Linsdale 1938; Miller 1924), but essentially all subsequent authors have followed Howell in including these groupings within Spermophilus (e.g., Black 1963; Miller and Kellogg 1955; Moore 1959, 1961). The most influential change to Howell's scheme was made by Bryant (1945), who raised one of Howell's subgenera, Ammospermophilus, to full generic rank; this has been followed in most subsequent taxonomic compendia and checklists (e.g., Hall 1981; Hall and Kelson 1959; Hoffmann et al. 1993; Thorington and Hoffmann 2005). Nevertheless, the species of Ammospermophilus are not more distinctive morphologically relative to the type species of Spermophilus than are the species of several of Howell's other subgenera, especially Notocitellus, Otospermophilus, and Callospermophilus, as we will show in this revision.

In Russia, various workers studied the Eurasian forms, recognizing the diversity in the group. Ognev (1947) further divided Howell's (1938) nominate subgenus *Citellus* into 3 component subgenera (*Colobotis* Brandt, 1844; *Urocitellus* Obolenskij, 1927; and *Citellus*) and Gromov et al. (1965) elevated several subgenera to generic rank, but these arrange-

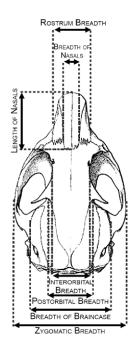
ments have not been widely followed, especially among North American workers.

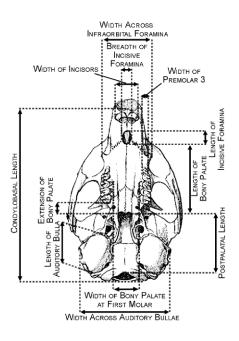
In the latter part of the 20th century, chromosomal studies became increasingly influential in estimations of taxonomic relationships among ground squirrels (e.g., Nadler 1966a, 1966b; Nadler et al. 1973), but these had little impact on the definition of the genus *Spermophilus* overall. Most recently, molecular studies have been used to refine understanding of the phylogenetic relationships of ground squirrel species, subgenera, and genera (Harrison et al. 2003; Herron et al. 2004).

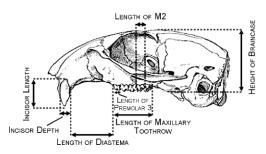
Apart from Ammospermophilus, 2 additional genera of ground squirrels—prairie dogs (Cynomys Rafinesque, 1817. western North America, 5 recognized species) and marmots (Marmota Blumenbach, 1779, North America and Eurasia, 14 recognized species)—are considered very closely related to Spermophilus, as indicated by their classification alongside Spermophilus and Ammospermophilus in the sciurid tribe Marmotini (Mercer and Roth 2005; Thorington and Hoffmann 2005). The chipmunks (Tamias Illiger, 1811, Eutamias Trouessart, 1880, and Neotamias A. H. Howell, 1929) and Asian rock-squirrels (Sciurotamias Miller, 1901) together are thought to constitute the sister lineage to Spermophilus, Ammospermophilus, Cynomys, and Marmota (Giboulet et al. 1997; Steppan et al. 2004). Although commonly classified in the tribe Marmotini (Thorington and Hoffmann 2005), chipmunks and Asian rock-squirrels are sometimes segregated into a distinct tribe, Tamiini (Black 1963; Giboulet et al. 1997). For convenience throughout this paper we use the tribal designator Marmotini to refer to Spermophilus (sensu lato), Ammospermophilus, Cynomys, and Marmota but not to tamiinin genera. The tribe Marmotini is 1 (along with Xerini and Protoxerini) of 3 tribes (4 if Tamiini is recognized) in the subfamily Xerinae (Thorington and Hoffmann 2005).

Recently, molecular analyses based on the mitochondrial gene cytochrome *b* (Harrison et al. 2003; Herron et al. 2004) have suggested that *Cynomys* is phylogenetically nested within the taxonomic bounds of the genus *Spermophilus* as currently recognized. Marmots, the largest of the ground squirrels, were traditionally considered to be an early phylogenetic offshoot in the tribe, but evidence from molecular studies also nested them within the phylogenetic scope of *Spermophilus* (Giboulet et al. 1997; Harrison et al. 2003; Herron et al. 2004; Steppan et al. 1999; Thomas and Martin 1993). As with *Cynomys* and *Marmota*, analyses of molecular data indicate that *Ammospermophilus* also is subsumed phylogenetically within the intrageneric radiation comprised by the current taxonomic bounds of *Spermophilus* (Harrison et al. 2003; Herron et al. 2004).

Both Harrison et al. (2003) and Herron et al. (2004) declined to tackle the question of appropriate generic boundaries and nomenclature in Marmotini in light of the paraphyly of *Spermophilus*. Delineation of revised generic boundaries in this case ideally requires not only a well-resolved phylogeny, but also an overview of available generic names and their type species, critical considerations of generic definitions and content, and revised morphological diagnoses of recognized genera. Herein, we provide this background in order to present







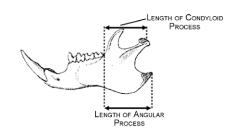


Fig. 1.—Limits of craniodental measurements employed in our study. Skull drawing of *Marmota monax* modified from Bezuidenhout and Evans (2005).

a fresh generic-level classification of squirrels in the tribe Marmotini.

#### MATERIALS AND METHODS

Our study draws upon the unparalleled collections of North American ground squirrels in the United States Biological Surveys collection, stored at the United States National Museum of Natural History (USNM) at the Smithsonian Institution in Washington, D.C. We collected data on standard external dimensions from original specimen labels, and calculated selected external proportions based on these data. These external measurements are abbreviated here as total length (TL), head and body length (HBL), tail length (TV), and hind-foot length (HFL). Ear (pinna) length (EL) was not available for all specimens.

Craniodental variables were measured by the authors with handheld calipers to the nearest 0.01 mm while viewing the skull under a stereoscopic microscope as necessary. Singletooth measurements are measured across dental crowns. All measurements of length are reported in millimeters.

For our craniometric comparisons, we measured 33 craniodental variables on 2 intact adult female skulls for every species of Spermophilus (sensu lato), Ammospermophilus, and Cynomys (i.e., following the taxonomy of Thorington and Hoffmann [2005]) available at USNM. All North American species in these genera are represented in our analyses, along with 6 of the 14 currently recognized Eurasian species. We chose fully adult females (with basioccipital-basisphenoid suture fused and teeth fully erupted and lightly but not excessively worn) to render comparisons consistent with respect to age and sex, and because females were better represented in the USNM collections for several rarer taxa. For widespread species we generally chose specimens of the nominate subspecies for inclusion (Appendix I). We measured the following craniodental variables (as defined and illustrated in Fig. 1): condylobasal length (CBL); zygomatic breadth (ZB); breadth of braincase (BBC); height of braincase, measured from the basioccipital plane to the crown of the braincase (HBC); rostral breadth (RB); length of nasals (LN); width of nasals (WN); interorbital breadth (IOB); postorbital breadth (POB); length of diastema (LD); length of incisive foramina (= anterior palatal foramina; LIF): width of incisive foramina (WIF); width across infraorbital foramen (WAIF); length of auditory bulla (LAB); width of auditory bulla (WAAM); width of auditory bullae across external auditory meati (WAAM); width of palate at P3 (WPP3); width of palate at M1 (WPM1); width of palate at M3 (WPM3); length of bony palate (LBP); extension of bony palate (LEBP); postpalatal length (PPL); length of maxillary toothrow (LMTR); length of angular process (LAP); and length of condyloid process (LCP). Dental variables measured (all upper teeth) included width of incisors (WI), length of incisors (LI), depth of incisors (DI), width of P3 (WP3), length of P4 (LP4), width of 2nd molar (WM2), width of 3rd molar (WM3), and length of 3rd molar (LM3). USNM catalog numbers and localities for examined specimens are provided in Appendix I.

Qualitative comparisons of external and craniodental anatomy and variation within and among species and genera were made via direct comparisons of specimens and series at USNM (the whole collection was utilized). Our comparisons of Eurasian taxa were bolstered by additional information on external measurements, cranial measurements, and qualitative morphology extracted from literature. To clarify and bolster the generic boundaries we advocate here, our morphological and morphometric comparisons emphasize differences between genera, as well as similarities among species classified together in each genus. To this end, we test and explore craniometric distinctions between generic clades elucidated by molecular analyses of the cytochrome-b gene (Fig. 2) primarily with discriminant function analysis. These and all other statistical analyses were performed with the software package Statistica 6.0 (Statsoft Inc., Tulsa, Oklahoma).

#### RESULTS

#### Molecular Analyses

Analyses by Herron et al. (2004) and Harrison et al. (2003), both based on the cytochrome-b gene, recovered 11 clades that we recognize here as genera based on our clarifying morphological and taxonomic investigations. We discuss and label them here by number and name (in no special order) with explicit reference to the results of Herron et al. (2004), whose analyses included more species and were published more recently than those of Harrison et al. (2003). Our numbering of these recovered clades is not linked to the numbering scheme used by Herron et al. (2004). We have refigured the phylogenetic topologies recovered in their paper (Fig. 2) both from maximum-parsimony analyses and Bayesian analyses. To indicate the robustness of resolution, we abbreviate maximumparsimony bootstrap percentages as MP and Bayesian posterior probabilities as BPP (e.g., 100 MP, 100 BPP). Our purpose in reviewing these clades recovered by Herron et al. (2004) is to link generic names to each of these assemblages by identifying the type species of available generic-level names and the phylogenetic affiliations of those species. For convenience, species are referenced in the section immediately below only by specific epithet.

Clade 1 (Notocitellus).—In both trees (Fig. 2), a well-supported clade (99 MP, 100 BPP) consisting of annulatus (the type species of Notocitellus A. H. Howell, 1938) and adocetus was recovered as the sister group to Ammospermophilus (albeit with weak support). These 2 genera are highly divergent from all other genera in the tribe Marmotini. This clade corresponds to Howell's (1938) original taxonomic definition and concept of Notocitellus, except that Howell recognized this grouping at the subgeneric level.

Clade 2 (Ammospermophilus).—In both trees (Fig. 2), species traditionally classified in the genus Ammospermophilus, along with Notocitellus, were recovered as the most divergent lineage among ground squirrels formerly classified in Spermophilus (Howell 1938). The 4 sampled species, including leucurus, the type species of Ammospermophilus, were recovered as a monophyletic clade in both trees, albeit with weaker support than for any other genus that we recognize in this paper (85 MP, 90 BPP).

Clade 3 (Otospermophilus).—In both trees (Fig. 2), the species variegatus (the type species of Otospermophilus Brandt, 1844), beecheyi, and atricapillus form a well-supported monophyletic group (100 MP). These species are traditionally (and most often exclusively—as done by Howell 1938) classified together in the subgenus (or genus) Otospermophilus. A few authors have lumped the species of Notocitellus and Otospermophilus together under a single genus or subgenus (Bryant 1945; Hall 1981; Miller 1924)—an arrangement not supported by the cytochrome-b data.

Clade 4 (Callospermophilus).—In both trees (Fig. 2), the species lateralis (the type species of Callospermophilus Merriam, 1897), saturatus, and madrensis form a well-supported monophyletic group (100 MP). These species are traditionally and exclusively classified together in the subgenus (or genus) Callospermophilus. In both trees, this clade is recovered as the sister lineage to clade 3 (Otospermophilus) with relatively high support (88 MP, 100 BPP).

Clade 5 (Xerospermophilus).—In both trees (Fig. 2), the species mohavensis (the type species of Xerospermophilus Merriam, 1892), tereticaudus, spilosoma, and perotensis form a well-supported monophyletic group (87 MP, 100 BPP). Two of these species (mohavensis and tereticaudus) have been traditionally and exclusively classified together in the subgenus (or genus) Xerospermophilus; the 2 others (spilosoma and perotensis) are usually associated with the subgenus (or genus) Ictidomys, the type species of which falls in clade 8. In addition, spilosoma is paraphyletic in relation to perotensis. In both trees, Cynomys is recovered as the sister group to clade 5 (Xerospermophilus).

Clade 6 (Cynomys).—In both trees (Fig. 2), the 5 species of Cynomys Rafinesque, 1817, including ludovicianus (Ord, 1815), the type species of Cynomys, are recovered as a monophyletic group with high support (100 MP, 100 BPP). These species are traditionally and exclusively classified together in the genus Cynomys. As noted, in both trees Cynomys is recovered as sister group to clade 5 (Xerospermophilus).

Clade 7 (Poliocitellus).—In both trees (Fig. 2), the species franklinii (type species of Poliocitellus A. H. Howell, 1938) is

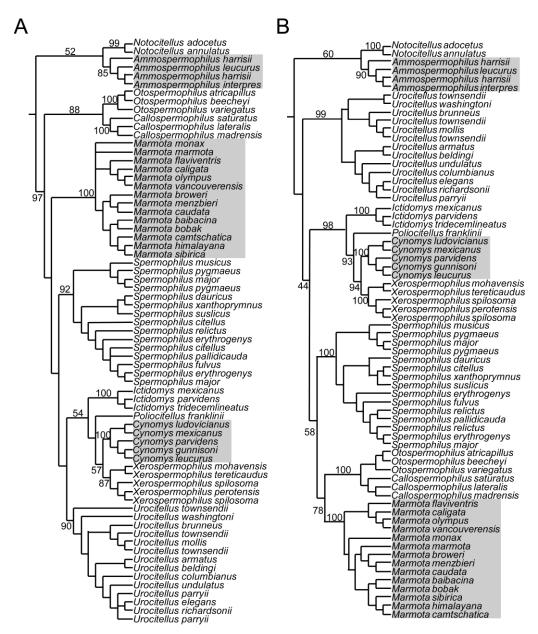


Fig. 2.—Phylogeny of Marmotini proposed by Herron et al. (2004) based on analyses of complete sequences of the cytochrome-b gene. Harrison et al. (2003) presented very similar results. Multiple terminal branches representing the same taxon have been collapsed for simplification in some cases, and some identifications have since been modified. The shaded taxa represent the 3 genera that have not been traditionally recognized in *Spermophilus*. A) Maximum parsimony: "Strict consensus of all 208 equally optimal trees based on unweighted maximum parsimony search" (Herron et al. 2004:1022). Bootstrap percentages for nodes of taxonomic interest (generic and supergeneric) are shown following Herron et al. (2004). B) Bayesian analysis: "Majority rule consensus phylogram (with branch lengths averaged over all trees) resulting from Bayesian phylogenetic analysis using a GTR + G + I model of evolution" (Herron et al. 2004:1024). Posterior probabilities "estimated from a total of 4 million post-burn-in generations (from four independent runs)" are provided for nodes of taxonomic interest (generic and supergeneric) following Herron et al. (2004:1024).

recovered in an isolated position. It is weakly supported (<50 MP, 93 BPP) as sister to a group that includes clades 5 and 6 (*Xerospermophilus* and *Cynomys*). This species is traditionally classified exclusively in the subgenus *Poliocitellus*.

Clade 8 (Ictidomys).—In both trees (Fig. 2), the species tridecemlineatus (the type species of Ictidomys J. A. Allen, 1877), mexicanus (the type species of the later name Ictidomoides Mearns, 1907), and parvidens (see generic

account of *Ictidomys*, below) form a well-supported monophyletic group (100 MP, 100 BPP). These species are traditionally classified together in the subgenus (or genus) *Ictidomys*. In both trees, this clade is recovered as the sister lineage to a group that consists of clades 5–7, albeit with variable support (54 MP, 98 BPP). However, *Ictidomys* also has included *Xerospermophilus spilosoma* and *X. perotensis*, which appear in clade 5.

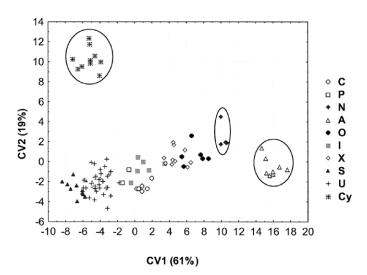


Fig. 3.—Discriminant function analysis illustrating craniometric differentiation in the smaller-bodied genera of the tribe Marmotini (i.e., excluding Marmota, markedly larger than all other lineages), including Cynomys (Cy) and Ammospermophilus (A), phenetically distinctive lineages traditionally separated generically from other North American ground squirrels, and generic lineages previously included within Spermophilus sensu lato-Spermophilus (S), Urocitellus (U), Poliocitellus (P), Ictidomys (I), Callospermophilus (C), Xerospermophilus (X), Otospermophilus (O), and Notocitellus (N) (Table 1). Cynomys, Ammospermophilus, and Notocitellus (denoted by circled clusters) separate widely from other lineages in concert along the 1st and 2nd roots, whereas the other lineages form a moreor-less linear continuum along the 1st axis (see Fig. 5).

Clade 9 (Marmota).—In both trees (Fig. 2), the 14 sampled species of *Marmota*, including *marmota* (Linnaeus, 1758), the type species of Marmota Blumenbach, 1779, are recovered as a monophyletic group with high support (100 MP, 100 BPP). These species are traditionally and exclusively classified together in the genus *Marmota*. The phylogenetic position of this clade differs markedly between the 2 trees, but in both trees it is nested within the taxonomic boundaries of Spermophilus as currently defined (Thorington and Hoffmann 2005).

Clade 10 (Urocitellus).—In both trees (Fig. 2), a group of 12 species including *undulatus* (the type species of *Urocitellus* Obolenskij, 1927), armatus, beldingi, brunneus, canus, columbianus, elegans, mollis (including the subspecies idahoensis [see Herron et al. 2004]), parryii, richardsonii, townsendii, and washingtoni are recovered as a monophyletic group with high support (90 MP, 99 BPP). These species are traditionally classified in the nominate subgenus Spermophilus along with a diverse group of Eurasian ground squirrels (but the type species of *Spermophilus* is *citellus*, which falls in clade 11). The phylogenetic position of this clade differs markedly between the 2 trees.

Clade 11 (Spermophilus sensu stricto).—In both trees (Fig. 2), a group of 11 sampled Eurasian species including citellus (the type species of Spermophilus F. Cuvier, 1825, and the unavailable generic name Citellus Oken, 1816), fulvus (the type species of the later name Colobotis Brandt, 1844), dauricus, erythrogenys, major, pallidicauda, pygmaeus (including musi-

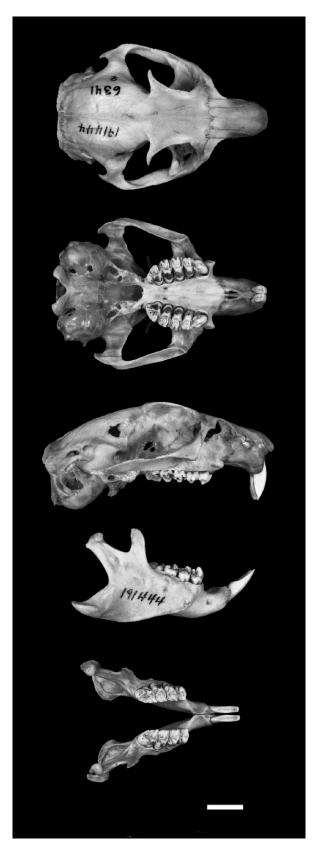
TABLE 1.—Underlying statistics (variable coefficients and correlations, eigenvalues, and cumulative varance of canonical variates) of a discriminant function analysis (see Fig. 3) illustrating craniometric differentiation among genera within the tribe Marmotini (excluding Marmota). See "Materials and Methods" for variable names.

	Standardized coefficients			Correlations		
Variable	CV1	CV2	CV3	CV1	CV2	CV3
CBL	0.694	-1.420	-4.634	-0.049	0.222	0.021
ZB	-1.086	1.914	-1.102	-0.097	0.286	-0.027
BBC	-0.242	-2.151	2.013	-0.016	0.201	0.018
HBC	0.742	0.544	-0.352	-0.043	0.222	0.044
RB	-1.446	0.001	0.508	-0.047	0.171	0.066
LN	-1.409	-0.609	-0.273	-0.101	0.188	0.005
WN	-1.144	-0.053	0.120	-0.106	0.140	0.032
IOB	0.020	-0.102	-0.642	0.031	0.201	0.016
POB	1.171	0.500	-0.008	0.055	0.116	0.022
LD	1.612	-1.374	0.834	-0.028	0.125	0.082
LIF	0.250	0.341	-0.524	-0.059	0.163	-0.044
WIF	-0.324	-0.136	0.447	-0.029	0.138	0.098
WAIF	-0.787	-0.385	-0.185	-0.146	0.231	-0.023
LAB	0.632	0.315	-0.459	0.027	0.247	-0.048
WAB	0.289	-0.340	-0.350	-0.074	0.256	-0.158
WAAM	1.290	-0.220	-2.886	-0.088	0.273	-0.116
WPP3	-0.607	0.097	0.897	-0.057	0.227	0.050
WPM1	1.316	-0.147	-0.862	-0.043	0.081	0.006
WPM3	-0.003	0.133	0.275	0.005	-0.003	0.062
LBP	0.499	-0.155	2.119	-0.054	0.196	0.055
LEBP	-0.336	0.128	0.096	0.015	0.116	-0.010
PPL	0.505	0.520	1.498	-0.046	0.227	-0.002
LMTR	-0.387	-0.138	1.264	-0.119	0.271	-0.013
WI	-1.720	-0.943	0.455	-0.091	0.179	0.044
LI	0.348	0.404	0.252	-0.019	0.341	0.085
DI	1.964	1.692	0.005	0.040	0.362	0.055
WP3	-1.342	0.119	0.691	-0.255	0.320	-0.097
LP4	-0.437	-0.432	-0.130	-0.111	0.236	0.010
WM2	0.681	0.905	0.248	-0.122	0.386	0.000
WM3	-0.846	0.574	1.054	-0.154	0.343	-0.011
LM3	0.692	-0.020	-2.039	-0.169	0.303	-0.098
LAP	-0.578	0.114	0.307	-0.131	0.310	-0.062
LCP	-0.210	1.127	2.000	-0.067	0.256	0.086
Eigenvalue	49.953	15.615	5.901			
Cumulative						
variance	0.610	0.800	0.872			

cus), relictus (and ralli [see Harrison et al. 2003]), suslicus, and xanthoprymnus are recovered as a monophyletic group with high support (92 MP, 100 BPP). These species are traditionally classified in the nominate subgenus Spermophilus along with a diverse group of primarily North American ground squirrels associated with clade 10, but these groupings are not recovered as each others' closest relatives. The phylogenetic position of Spermophilus (clade 11) differs markedly between the 2 trees.

#### Craniometric Analyses

In a preliminary discriminant function analysis comparing all small to medium-sized members of the tribe Marmotini (as delineated above), Cynomys, Ammospermophilus, and Notocitellus clearly diverge from remaining clades in combination along the 1st and 2nd canonical variates (CV1 and CV2), reflecting consistent differences amongst these groupings in craniodental shape, expressed especially in incisor, cheekteeth,



**Fig. 4.**—Skull of *Cynomys ludovicianus*, the type species of *Cynomys* (USNM 191444, adult female, Boulder County, Colorado, United States). From top to bottom: dorsal view of cranium, ventral view of cranium, lateral view of cranium, lateral view of mandible, and dorsal view of mandible. Scale bar = 10 mm.

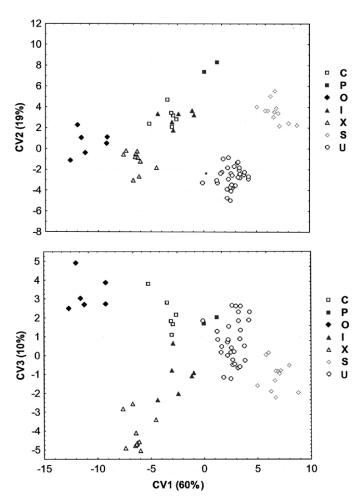


FIG. 5.—Discriminant function analysis highlighting craniometric distinctions between generic lineages within Marmotini, excluding the genera *Marmota*, *Cynomys*, *Ammospermophilus*, and *Notocitellus* (see Fig. 3). All lineages achieve discrimination along the first 2 canonical variate roots (CV1 is shown along the horizontal axis in both plots), reflecting consistent differences in craniodental shape, with the exception of *Callospermophilus* and *Ictidomys*, ecomorphologically similar but phylogenetically unrelated genera (Fig. 2) that segregate along the 3rd canonical variate primarily on the basis of slight differences in size and comparative robustness (Table 2).

bullae, nasal, zygomatic, and mandibular dimensions (Fig. 3; Table 1). We elected to exclude the species of Marmotaalready very well known for their very large and diagnostically distinctive skulls and teeth—from our craniometric contrasts. Cynomys possesses the most distinctive skull features of the medium-sized ground squirrels and diverges from all other groupings along CV2 based especially on proportions of the incisors, premolars, molars, and auditory bullae; zygomatic width and the length of the angular process of the dentary; and relative divergence of the toothrows (Figs. 3 and 4; Table 1; cf. Howell 1938). Ammospermophilus and Notocitellus, which may be sister genera (Fig. 2), cluster together separately from other genera previously associated within Spermophilus along CV1 due in part to their proportionally small teeth (especially P3), shorter and narrower nasals, and shorter angular process of the dentary.

TABLE 2.—Underlying statistics (variable coefficients and correlations, eigenvalues, and cumulative varance of canonical variates) of a discriminant function analysis (see Fig. 5) illustrating craniometric differentiation among genera within the tribe Marmotini (excluding Marmota, Cynomys, Ammospermophilus, and Notocitellus). See "Materials and Methods" for variable names.

'	Standa	rdized coef	ficients	(	Correlation	S
Variable	CV1	CV2	CV3	CV1	CV2	CV3
CBL	-0.982	-4.832	3.750	-0.031	0.022	0.293
ZB	2.641	-2.605	-1.685	-0.004	-0.019	0.297
BBC	2.002	2.969	0.256	-0.045	0.026	0.283
HBC	-1.550	-0.628	-2.036	-0.044	0.048	0.227
RB	2.120	0.352	-0.360	-0.005	0.049	0.194
LN	-0.359	0.091	1.496	-0.009	0.023	0.311
WN	1.332	-0.325	0.303	0.015	0.026	0.233
IOB	-0.703	-0.589	0.380	-0.088	0.019	0.290
POB	-0.811	-0.215	-0.446	-0.070	0.022	0.009
LD	-0.441	2.577	-1.258	-0.022	0.077	0.314
LIF	-1.114	-0.598	0.206	-0.045	0.003	0.312
WIF	0.770	0.393	-0.192	-0.031	0.087	0.198
WAIF	1.586	0.163	-0.306	0.052	-0.027	0.288
LAB	-0.726	-0.375	-1.244	-0.087	-0.032	0.063
WAB	-0.458	-0.815	0.575	-0.016	-0.144	0.188
WAAM	-2.932	-2.056	1.194	0.000	-0.095	0.323
WPP3	-0.049	1.649	-1.328	-0.020	0.047	0.212
WPM1	-1.437	-0.907	1.525	-0.027	0.021	0.289
WPM3	-0.067	-0.148	-0.283	-0.060	0.075	0.340
LBP	-0.831	2.389	1.264	-0.005	0.037	0.236
LEBP	0.549	-0.200	-0.993	0.004	-0.037	-0.051
PPL	-0.927	1.072	-0.251	-0.036	0.005	0.290
LMTR	0.531	1.486	-1.210	0.012	-0.009	0.234
WI	1.802	0.607	0.677	0.005	0.051	0.300
LI	-0.525	0.536	-0.107	-0.085	0.084	0.258
DI	-2.041	0.188	-0.392	-0.139	0.063	0.215
WP3	1.777	0.571	-0.789	0.127	-0.102	0.224
LP4	-0.092	-0.047	-0.190	0.020	-0.004	0.226
WM2	-0.613	-0.487	0.323	0.009	-0.007	0.274
WM3	0.694	1.127	1.279	0.026	-0.012	0.315
LM3	0.127	-2.278	-0.931	0.056	-0.093	0.261
LAP	0.244	-0.321	-0.009	0.016	-0.054	0.223
LCP	0.609	1.490	0.314	0.008	0.055	0.290
Eigenvalue	29.953	9.550	4.649			
Cumulative						
variance	0.598	0.789	0.882			

In continuing comparisons excluding Cynomys, Ammospermophilus, and Notocitellus, most of the remaining clades recovered in the molecular analyses are clearly discriminated from one another in combination along CV1 and CV2, reflecting consistent and diagnostic distinctions in cranial shape (e.g., Fig. 5; Table 2).

Although Otospermophilus and Callospermophilus are apparently closely related (Fig. 2; Harrison et al. 2003; Herron et al. 2004), these lineages are highly divergent morphologically. Our analyses of both qualitative morphology and craniometrics (Fig. 5) indicate that these taxa form discrete groupings that should be regarded as distinct at the genus level.

Our craniometric results credit indications by Herron et al. (2004) that 2 species traditionally classified in the subgenus Ictidomys (spilosoma and perotensis) bear consistent craniodental resemblance to species traditionally classified in Xerospermophilus (mohavensis and tereticaudus). The previous classification of perotensis and spilosoma within Ictidomys represents convergent achievement of an external striping pattern rather than a close evolutionary relationship (see generic account of Ictidomys, below).

In our analyses, Callospermophilus and Ictidomys are recovered as strikingly similar in craniometrics. Although rather deeply distinct lineages phylogenetically (Fig. 2), they do not segregate along CV1 and CV2, but instead segregate only along the 3rd canonical variate (CV3) on the basis of minor but consistent differences in overall size and robustness (Fig. 5; Table 2). The remarkable craniometric similarity of these unrelated lineages of ground squirrels has gone previously unremarked in the literature but may betray similarities in ecomorphology and lifestyle.

Consistent craniometric distinctions documented between these clades of Marmotini complement differences in body size, external proportions, pelage coloration and ornamentation, and qualitative cranial distinctions that also diagnose these distinctive lineages (see generic accounts, below).

## **Systematics**

We propose that ground squirrels currently allocated to the genus Spermophilus (sensu Thorington and Hoffmann 2005) can be classified in 8 genera, as defined, diagnosed, and discussed in the following generic accounts. For completeness of reference, we provide the full citations for each of the original descriptions of these 8 generic-level names in the Literature Cited (Allen 1877; Brandt 1844; Cuvier 1825; Howell 1938; Merriam 1892, 1897; Obolenskij 1927).

> Genus Notocitellus A. H. Howell Tropical Ground Squirrels (Figs. 6 and 7)

Notocitellus A. H. Howell, 1938, N. Am. Fauna, 56:44. Type species Spermophilus annulatus Audubon and Bachman, 1842.

Content.—Two species of Notocitellus are recognized: N. adocetus Merriam, 1903, and N. annulatus Audubon and Bachman, 1842.

Notocitellus adocetus (Merriam, 1903). Proc. Biol. Soc. Wash.,

- N. a. adocetus (Merriam, 1903:79). Type locality: La Salada, 40 miles [64 km] south of Uruapan, Michoacan, Mexico. [arceliae (Villa-R., 1942) is a synonym.]
- N. a. infernatus (Alvarez and Ramírez-P., 1968:183). Type locality: 14 km al norte de El Infiernillo, Michoacan [Mexico].

Notocitellus annulatus (Audubon and Bachman, 1842). J. Acad. Nat. Sci. Phila., 8:319.

N. a. annulatus (Audubon and Bachman, 1842:319). Type locality: western prairies. Restricted by A. H. Howell (1938:163) to Manzanillo, Colima, Mexico.

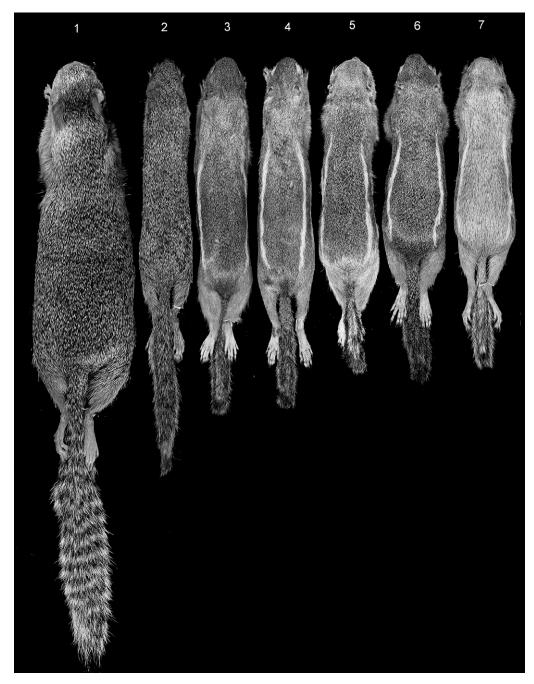


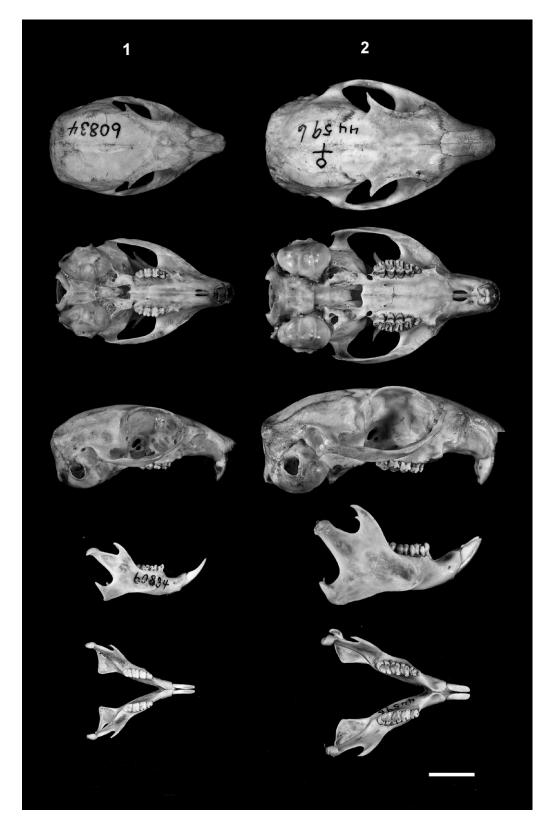
Fig. 6.—Representative skins (all adult females) of the species of *Notocitellus* (1, 2) and *Ammospermophilus* (3–7): 1) *N. annulatus*, USNM 32662, Manzanillo, Colima, Mexico; 2) *N. adocetus*, USNM 126123, La Salada, Michoacan, Mexico; 3) *A. interpres*, USNM 119910, San Andreas Mountains, New Mexico, United States; 4) *A. insularis*, USNM 146782, Espiritu Santo Island, Baja California Sur, Mexico; 5) *A. leucurus*, USNM 61157, San Diego County, California, United States; 6) *A. harrisii*, USNM 59861, Quitovaquito, Arizona, United States; 7) *A. nelsoni*, USNM 54655, Tipton, California, United States. We note that subsequent to our preparation of figures and analyses, Alvarez-Castañeda (2007) argued convincingly that *insularis* should be recognized as a subspecies of *A. leucurus*.

N. a. goldmani (Merriam, 1902:69). Type locality: Santiago, Tepic, Mexico.

Etymology.—The name Notocitellus is derived from the Greek noto meaning the back and the Latin citellus for ground squirrel (Jaeger 1955).

*Diagnosis.*—The species of *Notocitellus* differ conspicuously from all other ground squirrels both in external appearance

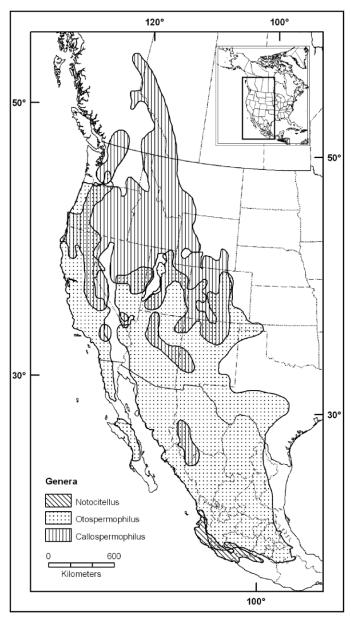
and craniodental conformation. There are only 3 pairs of teats (1 axillary and 2 inguinal pairs, verified here for both species), a trait unique among the tribe Marmotini (Table 3)—all other genera have 4–6 pairs, usually 5 (Moore 1961). Both species of *Notocitellus* have a grizzled black and tan dorsum, borne of dark–pale banding in the hairs of the dorsal pelage (Fig. 6). The dorsal fur is coarse, rather than soft as in most other members of the tribe Marmotini. Externally, the species of *Notocitellus* 



**Fig. 7.**—Representative skulls of the respective type species of *Ammospermophilus* (1) and *Notocitellus* (2): 1) *A. leucurus*, USNM 60834, adult female, San Diego County, California, United States; 2) *N. annulatus*, USNM 44596, adult female, Manzanillo, Colima, Mexico. From top to bottom: dorsal view of cranium, ventral view of cranium, lateral view of cranium, lateral view of mandible, and dorsal view of mandible. Scale bar = 10 mm.

TABLE 3.—Selected characteristics of ground squirrel genera previously included within the genus Spermophilus.

	Notocitellus	Otospermophilus	Callospermophilus	Spermophilus	Ictidomys	Poliocitellus	Xerospermophilus	Urocitellus
No. species Range	2 West-central Mexico	3 Western North America	3 Western North America	14 Central Eurasia	3 Central and western North America	1 Central North America	4 Central and western North America	Central and westem North America, northeastern and
Habitat	Tropical deciduous forests	Rocky habitats in semiarid areas	Shrub steppe, woodlands, coniferous forests	Grasslands, deserts, tundra	Grasslands	Grasslands	Grasslands, deserts	Grasslands, shrub steppe, alpine and arctic tundra
Size								
Head-body								
length (mm)	287-476	374-578	206 - 312	172 - 350	265-313	345-400	210-320	193-475
Tail length (mm)	127-238	156-278	52-116	25-112	80-150	120 - 155	57-113	27-120
Tail:head and								
body (%) Hind-foot	>75	70-90	37–55	17–33	50-70	50	40–60	25–45
length (mm)	38-64	51-68	31 - 48	28-60	35-46	49–59	31-46	31–49
Ear length (mm)	14 - 18	16-35	15–25	5-12	6-12	15-18	5-10	4-19
Pelage pattern	Flecked	Flecked, shoulder stripes	Light and dark dorsal stripes	Unmarked, flecked, or spotted	Lined with spots, stripes	Flecked	Unmarked, flecked, or spotted	Unmarked or flecked
Tail characteristics	Long, distichous	Long, bushy	Short to medium, thin to bushy	Short, thin	Medium, bushy	Medium, bushy	Medium, thin	Short to medium, thin to bushy
No. pairs mammae	3	5 or 6	4 or 5	5	4-6	5 or 6	5	5 or 6



**Fig. 8.**—Geographic distributions of the tropical ground squirrels (*Notocitellus*), rock squirrels (*Otospermophilus*), and golden-mantled ground squirrels (*Callospermophilus*) (after Hall 1981).

are distinctive in having relatively long tails, measuring >75% of head–body length (78–113%, usually about 90%), which are distichous (as in tree squirrels) rather than being either bushy or thinly clad (as in other Marmotini); slender bodies; long and narrow feet; and ears that are large but distinctively short and broadly rounded (proportionally larger than, but resembling in shape, the pinnae of *Ammospermophilus*). Apart from its distinctively rounded ears, this apomorphous character suite (in the context of xerine ecomorphology) is convergent on the body plan of arboreal tree squirrels (i.e., the tribes Nannosciurini, Tamiasciurini, and Sciurini) and we suggest that it reflects the semiarboreal lifestyle of *Notocitellus*, unique among the tribe Marmotini (see below). The cranium of *Notocitellus* features a blunt rostrum with very short incisive foramina; opisthodont, anteroposteriorly deep incisors (usually with very

deep-red enamel faces); weakly expanded, relatively gracile zygomata; large and broad auditory bullae; a rounded braincase; closed supraorbital foramina; and a relatively small P4 and a simple and smaller P3 (less than one-fourth of the size of P4), which is a unique combination of traits within the tribe Marmotini (Fig. 7). The molars are relatively brachyodont, with the parastyle ridge on M1 and M2 rising to join the protocone without abrupt change in direction (Howell 1938).

Of the ground squirrel genera previously classified within *Spermophilus* (sensu lato), only *Notocitellus* and *Otospermophilus* have relatively long tails (Table 3), and previous authors have hypothesized a phylogenetic alliance between these 2 lineages based on morphology (cf. Harrison et al. 2003; Howell 1938; Miller 1924), but this is not supported by molecular phylogenetic analyses (Fig. 2). The skulls of the 2 genera are superficially similar, but skulls of *Notocitellus* can be easily discerned from those of *Otospermophilus* in having a blunter rostrum, proportionally much wider interorbital region, much bigger bullae, proportionally smaller molars, very small P3, short incisive foramina, and heavier incisors. These and other distinctions are reflected in their multivariate morphometric separation in our discriminant function analysis (Fig. 3).

Distribution.—The genus Notocitellus is endemic to west-central Mexico (Fig. 8), where it is represented by 2 species that differ conspicuously in body size and have parapatric or marginally overlapping geographic distributions (Howell 1938). The distribution of N. adocetus extends from eastern Jalisco and Michoacan to northern Guerrero, including both humid lowland habitats and more arid areas on the Mexican Plateau, up to 3,000 m (Best 1995a). N. annulatus is restricted to lowlands (sea level to approximately 1,200 m) from southern Nayarit to northwestern Guerrero (Best 1995b). The distributions of these 2 species may overlap in northern Guerrero (Howell 1938).

Cytogenetics.—The karyotype of *N. adocetus* consists of 32 chromosomes, with a fundamental number (number of autosomal arms) of 60 (Birney and Genoways 1973). The karyotype of *N. annulatus* has not been studied (Best 1995b).

Ecology.—Notocitellus is endemic to Mexico, and both species occupy unique habitats relative to other species of Marmotini. *N. adocetus* lives in upland desert shrub communities such as mesquite woodlands with columnar cactus. It also occupies low tropical deciduous forest in some areas. Much of this habitat has recently been converted to low-level agriculture, and *N. adocetus* has become adapted to many of these habitats as well. This species is common in rocky areas along canyon sides, and also can be found along stone walls in agricultural areas (Best 1995a). N. annulatus occurs along the Pacific coast in tropical deciduous forest that is seasonally quite arid (Best 1995b). N. annulatus is equally at home in areas converted to a variety of agricultural uses. Both species are omnivorous, but feed mainly on a variety of fruits, seeds, and green vegetation. In some areas, they are considered a pest on crops. Both species are apparently more arboreal than other Marmotini, climbing in low trees and shrubs in search of food. They are diurnal, with most activity in the morning hours (Valdéz Alarcón and Téllez-Girón 2005).

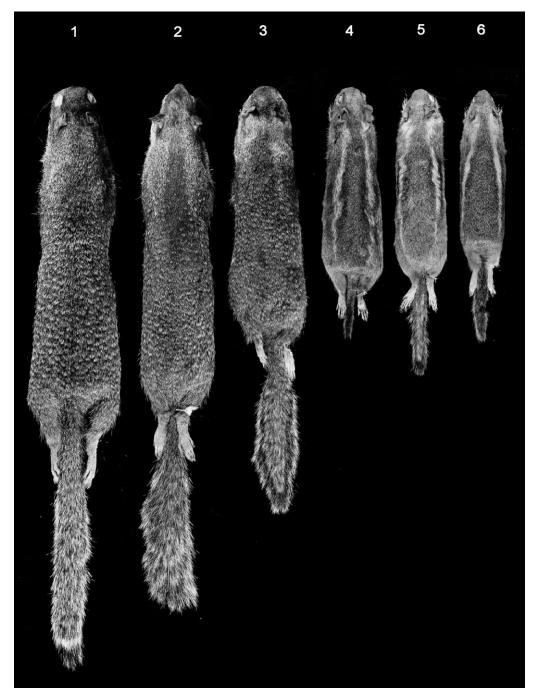


Fig. 9.—Representative skins (all adult females) of the species of *Otospermophilus* (1–3) and *Callospermophilus* (4–6): 1) *O. variegatus*, USNM 91718, Santa Rosa, Guanajuato, Mexico; 2) *O. atricapillus*, USNM 146185, Comondu, Baja California Sur, Mexico; 3) *O. beecheyi*, USNM 63960, Half Moon Bay, California, United States; 4) *C. madrensis*, USNM 95348, Sierra Madre, Chihuahua, Mexico; 5) *C. saturatus*, USNM 89001, Trout Lake, Washington, United States; 6) *C. lateralis*, USNM 158507, Beaver Mountains, Utah, United States.

Comments.—Phylogenetic analyses of cytochrome-b ally Notocitellus as the sister lineage to Ammospermophilus (Fig. 2; Harrison et al. 2003; Herron et al. 2004)—an alliance complemented by shape-related morphometric similarity (Figs. 3 and 7) and similarities in the shape of the ears, despite the otherwise extremely different external appearance of the 2 genera (Fig. 6). However, the craniometric resemblance between Notocitellus and Ammospermophilus might be credited largely to characteristics possibly primitive for the

tribe Marmotini, including a narrow infraorbital foramen, inflated bullae, stout incisors, and a small P3.

Genus *Otospermophilus* Brandt Rock Squirrels (Figs. 9 and 10)

Otospermophilus Brandt, 1844, Bull. Cl. Phys.-Math. Acad. Imp. Sci. St. Pétersbourg, 2:379. Type species: Sciurus grammurus Say, 1823 [= S. variegatus Erxleben, 1777].

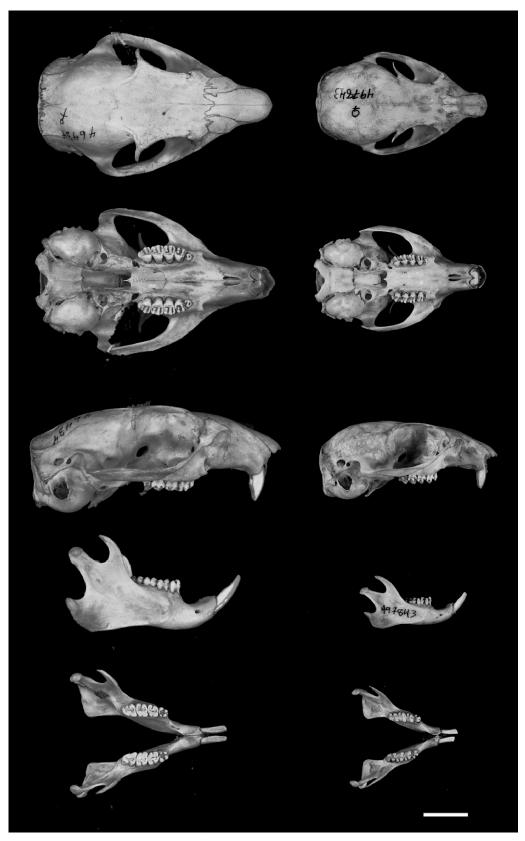


Fig. 10.—Representative skulls of the respective type species of *Otospermophilus* (left) and *Callospermophilus* (right): left) *O. variegatus*, USNM 46434, adult female, Atemajac, Jalisco, Mexico; right) *C. lateralis*, USNM 497843, adult female, Gunnison County, Colorado, United States. From top to bottom: dorsal view of cranium, ventral view of cranium, lateral view of cranium, lateral view of mandible, and dorsal view of mandible. Scale bar = 10 mm.

Content.—Three allopatric species are recognized, with synonyms as delineated by Thorington and Hoffmann (2005): O. atricapillus (W. Bryant, 1889), O. beecheyi (Richardson, 1929), and O. variegatus (Erxleben, 1777). Type localities as given below are cited largely based on the authority of Thorington and Hoffmann (2005) and Howell (1938). Distinctions between O. beecheyi and O. atricapillus, which are morphologically very similar, deserve renewed study.

*Otospermophilus atricapillus* (W. Bryant, 1889). Proc. Calif. Acad. Sci., Ser. 2, 2:26. Type locality: Comondu, Lower California [Baja California Sur, Mexico].

Otospermophilus beecheyi (Richardson, 1829). Fauna Boreali-Amer.,1:170.

- O. b. beecheyi (Richardson, 1829:170). Type locality: "neighborhood of San Francisco and Monterey, in California." Restricted by Grinnell (1933) to Monterey, Monterey Co., California, USA.
- O. b. douglasii (Richardson, 1829:170). Type locality: bank of the Columbia River, Oregon.
- O. b. fisheri (Merriam, 1893:133). Type locality: S. Fork Kern River, 3 mi. above Onyx, California.
- O. b. nesioticus (Elliot, 1904:263). Type locality: Santa Catalina Island, California.
- O. b. nudipes (Huey, 1931:18). Type locality: Hanson Laguna, Sierra Juarez, 5,200 ft., Baja California, Mexico.
- O. b. parvulus (A. H. Howell, 1931:160). Type locality: Shepherd Canyon, Argus Mts., California.
- O. b. rupinarum (Huey, 1931:17). Type locality: Catavina, Baja California, Mexico.
- O. b. sierrae (A. H. Howell, 1938:153). Type locality: Emerald Bay, Lake Tahoe, El Dorado Co., California.

Otospermophilus variegatus (Erxleben, 1777). Syst. Regn. Anim., 1:421.

- O. v. buckleyi (Slack, 1861:314). Type locality: Packsaddle Mountain, Llano Co., Texas.
- O. v. couchii (Baird, 1855:332). Type locality: Santa Catarina, few mi. W Monterey, Nuevo León, Mexico.
- O. v. grammurus (Say, 1823:72). Type locality: Purgatory River, near the mouth of Chacuaco Creek, Las Animas Co., Colorado. [juglans (V. Bailey, 1913) and tiburonensis (Jones and Manning, 1989) are synonyms.]
- O. v. robustus (Durrant and Hansen, 1954:264). Type locality: Pass Creek, Deep Creek Mountains, 8,000 ft., Juab Co., Utah.
- O. v. rupestris (J. A. Allen, 1903:595). Type locality: Río Sestín, northwestern Durango.
- O. v. tularosae (Benson, 1932:336). Type locality: French's Ranch, 5,400 ft., 12 mi. NW Carrizozo, Lincoln Co., New Mexico.
- O. v. utah (Merriam, 1903:77). Type locality: foot of the Wasatch Mts., near Ogden, Weber Co., Utah.
- O. v. variegatus (Erxleben, 1777:421). Type locality: not designated; restricted by Nelson (1898:898) to "Valley of Mexico near the City of Mexico" [Distrito Federal,

Mexico]. [buccatus (Lichtenstein, 1830) and macrourus (Bennett, 1833) are synonyms.]

Etymology.—The name Otospermophilus is derived from the Greek otos meaning ear, spermatos for seed, and phileo for love (Jaeger 1955).

Diagnosis.—The species of Otospermophilus are easily recognized; they are relatively large squirrels, with long and bushy tails, pale crescent markings on the sides of the neck and shoulders, and relatively very large ears (Fig. 9). The fur is short and sleek, with the dorsal hairs banded dark brown and buff, generating an impression of grizzling or flecking in the pelage. There is usually middorsal darkening in the pelage, extending from the nose or crown to the midback. There are 5 or 6 pairs of mammae. The skull is relatively large but not particularly wide, and features relatively large molars, a small P3, orthodont or slightly opisthodont incisors, long incisive foramina, very large auditory bullae, a rounded braincase, and open supraorbital foramina—a combination of traits distinctive among the tribe Marmotini (Fig. 10). The molars are relatively brachyodont, with the parastyle ridge on M1 and M2 rising to join the protocone without an abrupt change in direction (cf. Howell 1938). As in *Notocitellus*, P3 is simple and very small, generally less than 25% the size of P4. The skull superficially resembles that of N. annulatus and Poliocitellus (to which Otospermophilus bears little external resemblance), but differs from the latter in its less elongate rostrum and incisive foramina, more expansive braincase, smaller P3, heavier molars, and proportionally larger auditory bullae.

Distribution.—The 3 species of Otospermophilus are disjunctly distributed across the western United States and Mexico (Fig. 8). O. atricapillus is endemic to the Baja California Peninsula. O. beecheyi occurs in the far western United States, from south-central Washington and western Oregon in the north, throughout much of California and southwestern Nevada, to northwestern Baja California in the south. O. variegatus is found in Idaho, Utah, southern Nevada, and western Texas, extending south to central Mexico (Botello et al. 2007; Groves et al. 1988; Howell 1938).

Cytogenetics.—The karyotypes of *O. variegatus* and *O. beecheyi* have a diploid number of 38 and a fundamental number of 72 (Nadler 1966b; Oaks et al. 1987). The karyotype of *O. atricapillus* has not been studied (Alvarez-Castañeda et al. 1996).

Ecology.—Otospermophilus is a genus of southwestern arid habitats, extending up into mountainous regions as high as 3,000 m. The 3 species are large ground squirrels that form colonies in suitable habitats. O. atricapillus, the Baja California rock squirrel, occupies montane oases in soils of volcanic origin (Alvarez-Castañeda et al. 1996; Castro Arellano and Ceballos 2005). The California ground squirrel, O. beecheyi, also uses rocky habitats, but also has adapted to agricultural habitats in the rich soils of the coastal mountain valleys (Cole and North 1999; Linsdale 1946; Losa Salas 2005). Rock squirrels, O. variegatus, are the most widespread, and use rocky habitats over a wide range of general habitat types from the lower slopes of the Rocky Mountains down through much of central Mexico (Valdéz

Alarcón and Ceballos 2005b; Schmidt 1999). Although typically terrestrial, Otospermophilus will occasional climb trees and shrubs in search of food. All are colonial—perhaps a natural adaptation to their spotty local distributions dictated by surrounding terrain. All have benefited from anthropogenic modifications to their habitats that involve raising crops, which can augment their natural food supplies of fruit and seeds.

Comments.—Phylogenetic analyses of cytochrome-b conclusively ally Otospermophilus and Callospermophilus as sister lineages (Harrison et al. 2003; Herron et al. 2004), a result that echoes some previous hypotheses based on morphological and chromosomal comparisons (cf. Black 1963; Bryant 1945; Gerber and Birney 1968; Gromov et al. 1965; Nadler 1966a). Although these lineages are clearly very closely related, their respective monophyly (Harrison et al. 2003; Herron et al. 2004) and profound morphological divergence (Figs. 9 and 10) argue for their recognition as separate genera, rather than congeneric subgenera (Gromov et al. 1965; Harrison et al. 2003; Herron et al. 2004). Externally, both Otospermophilus and Callospermophilus share proportionally very large ears and paired crescent markings over the shoulders (Fig. 9), which we regard as likely synapomorphic in light of the molecular evidence for their close relationship. Qualitative cranial features are similar in the 2 genera (Howell 1938), but the skulls show little immediate resemblance in overall shape, at least as compared to other Marmotini (Figs. 3, 5, and 10). Skulls of *Otospermophilus* are much larger than those of Callospermophilus, and feature proportionally longer rostra, larger bullae, and heavier teeth, among other distinctions (Howell 1938).

#### Genus Callospermophilus Merriam

Golden-Mantled Ground Squirrels (Figs. 9 and 10)

Callospermophilus Merriam, 1897, Proc. Biol. Soc. Wash., 11:189. Type species: Sciurus lateralis Say, 1823.

Content.—Three species are recognized, with synonyms as delineated by Thorington and Hoffmann (2005): C. lateralis (Say, 1823), C. madrensis (Merriam, 1901), and C. saturatus (Rhoads, 1895). Type localities as given below are cited largely based on the authority of Thorington and Hoffmann (2005) and Howell (1938).

Callospermophilus lateralis (Say, 1823). In Long, Account Exped. Pittsburgh to Rocky Mtns., 2:46.

- C. l. arizonensis (V. Bailey, 1913:130). Type locality: Little Spring, 8,250 ft., San Francisco Mtn., Arizona.
- C. l. bernardinus (Merriam, 1898:134). Type locality: San Bernardino Peak, San Bernardino Co., California. [brevicauda (Merriam, 1893; not Brandt, 1843) is a synonym.]
- C. l. castanurus (Merriam, 1890:19). Type locality: Park City, Wasatch Mts., Summit Co., Utah. [caryi (A. H. Howell, 1917) is a synonym.]
- C. l. certus (Goldman, 1921:232). Type locality: north base of Charleston Peak, Clark Co., Nevada.
- C. l. chrysodeirus (Merriam, 1890:19). Type locality: Fort Klamath, Klamath Co., Oregon.

- C. l. cinerascens (Merriam, 1890:20). Type locality: Helena, 4,500 ft., Lewis and Clark Co., Montana.
- C. l. connectens (A. H. Howell, 1931:161). Type locality: Homestead, Oregon.
- C. l. lateralis (Say, 1823:46). Type locality: near Cañon City. Restricted by Merriam (1905:163) to Arkansas River, about 26 mi. [42 km] below Canyon City, Fremont Co., Colorado
- C. l. mitratus (A. H. Howell, 1931:161). Type locality: South Yolla Bolly Mtn., California.
- C. l. tescorum (Hollister, 1911:2). Type locality: head of Moose Pass, branch Smoky River, 7,000 ft., Alberta [Canada].
- C. l. trepidus (Taylor, 1910:283). Type locality: head Big Creek, 8,000 ft., Pine Forest Mts., Humboldt Co., Nevada.
- C. l. trinitatus (Merriam, 1901:126). Type locality: E. of Hoopa Valley, 5,700 ft., Trinity Mts., California.
- C. l. wortmani (J. A. Allen, 1895:335). Type locality: Kinney Ranch, Bitter Creek, Sweetwater Co., Wyoming.

Callospermophilus madrensis (Merriam, 1901). Proc. Wash. Acad. Sci., 3:563. Type locality: Sierra Madre, near Guadalupe y Calvo, Chihuahua, Mexico (7,000 feet [2,134 m] altitude).

Callospermophilus saturatus (Rhoads, 1895). Proc. Acad. Nat. Sci. Phila., 47:43. Type locality: Lake Kichelos [= Keechelus], Kittitas Co., Wash[ingto]n, (elevation 8,000 feet [2,438 m]).

Etymology.—Callospermophilus is derived from the Greek kallos for beauty, spermatos for seed, and phileo for love (Jaeger 1955).

Diagnosis.—The species of Callospermophilus are extremely distinctive externally relative to other Marmotini, a fact captured in part in their common name—the golden-mantled ground squirrels. Overall dorsal coloration is pale brown to reddish brown, and in all 3 species, 2 paired, cream-colored longitudinal lines extend along the back from the base of each ear to the rump. These lines are highlighted on either side throughout their length by thinner lines of dark brown or blackish fur, creating a striking pattern that contrasts with the duller brown fur-tipping of the middorsum and the buff to gray coloration of the sides of the body (Fig. 9). The head and forequarters are usually set apart from the rest of the body by their bolder orange-brown or golden-brown hue. Overall coloration and patterning of Callospermophilus resemble those of Ammospermophilus (Fig. 6), but differ in that blackish lines fringe the pale longitudinal lines (lacking in Ammospermophilus), the pale longitudinal lines extend anteriorly to the base of the ear (extending anteriorly to base of shoulders in Ammospermophilus), and the head and forequarters are markedly redder than the rest of the body (generally not so in Ammospermophilus). Externally, these genera also are easily discriminated by body size (larger in Callospermophilus) and in the size of the pinna (comparatively much larger in Callospermophilus). Species of Callospermophilus are small to medium-sized (Howell 1938; Table 3), and have a somewhat hefty or plump, rather than slender, appearance, and longer and less glossy pelage than most other Marmotini. The tail

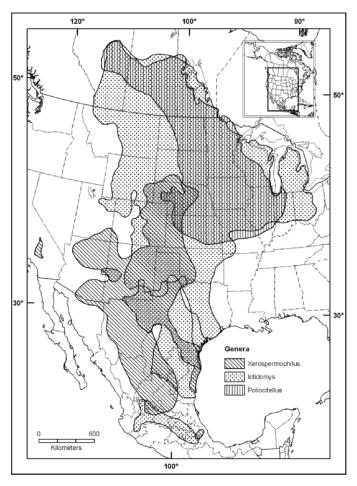
is usually quite short, averaging less than half the head-body length, and the ears are proportionally large (Table 3). Females have 4 or 5 pairs of mammae (Moore 1961). The rather generalized skull features orthodont to slightly opisthodont incisors; relatively long and narrow incisive foramina; a rostrum of moderate length; and incisors, cheek teeth, and auditory bullae of moderate size, as reflected in part by the intermediate position of Callospermophilus along both CV1 and CV2 (Fig. 5) in discriminant function comparisons of the genera of Marmotini contrasted in this paper (Fig. 5). P3 is relatively small. Compared to other Marmotini, the postorbital processes are relatively long and comparatively very slender. The molars are relatively brachyodont with no abrupt change of direction in the parastyle ridge on M1 and M2, and the upper incisors are relatively slender, but comparatively broad, and not distinctly recurved (cf. Howell 1938).

Distribution.—The 3 species of Callospermophilus are distributed allopatrically in western North America, from southern Canada to northern Mexico (Fig. 8). C. madrensis is restricted to the states of Chihuahua and Durango in northwestern Mexico (Best and Thomas 1991; Servin et al. 1996). C. saturatus occurs in the Cascade Mountains of western Washington in the United States and southwestern British Columbia in Canada (Leung and Cheng 1997). C. lateralis is widely distributed in montane regions of western North America from central British Columbia to southern New Mexico and the Columbia River south to southern California and Nevada (Howell 1938).

Cytogenetics.—Callospermophilus lateralis has a diploid number of 42 and a fundamental number of 78 (Nadler 1966b). The karyotypes of *C. madrensis* and *C. saturatus* have not been determined.

Ecology.—Callospermophilus comprises 3 closely related allopatric species that occupy mountain meadows and surrounding habitats in western North America. They are all inhabitants of midelevation habitats from about 1,000 m to 4,000 m. C. lateralis occupies sagebrush, open woodlands, scrubby forest edge habitats, disturbed areas such as logged or burned sites, mountain meadows, and rocky slopes in the mountainous parts of its range, which includes much of the Rocky Mountains and Sierra Nevada (Armstrong 1999; Bartels and Thompson 1993). C. saturatus inhabits krumholtz and talus in alpine habitats, forests, meadows, and sagebrush habitats within its range (Trombulak 1988, 1999). C. madrensis is found in pine forests at elevations above 3,000 m, on slopes with vegetative cover consisting of Juniperus, Populus, Pseudotsuga, and Pinus (Valdéz Alarcón 2005; Best and Thomas 1991). Callospermophilus species are omnivorous, feeding on seeds, fruits, leaves, fungi, flowers, stems, insects (including eggs, larvae, pupae, and adults), small mammals, carrion, eggs, and nestling birds. They tend to be solitary, but will aggregate at food sources. They hibernate during the winter months, and are active throughout the daylight hours in the summer.

Comments.—The close phylogenetic relationship between the morphologically divergent genera Callospermophilus and Otospermophilus (Fig. 2) was illustrated by the molecular



**Fig. 11.**—Geographic distributions of pygmy ground squirrels (*Xerospermophilus*), lined ground squirrels (*Ictidomys*), and Franklin's ground squirrel (*Poliocitellus*—after Hall 1981).

phylogenetic studies of Harrison et al. (2003) and Herron et al. (2004). The discriminant function analyses ally *Ictidomys* and *Callospermophilus* as craniometrically similar (Figs. 3 and 5), although they are not closely related among Marmotini. This result suggests an overall ecomorphological similarity in these 2 boldly patterned genera of Marmotini, which are parapatrically distributed across their geographic ranges (Figs. 8 and 11). The parapatric distributions of these genera are no doubt influenced by their distinct (but abutting) habitat associations. Despite their association in our craniometric analyses, *Ictidomys* and *Callospermophilus* can be immediately discriminated on the basis of qualitative craniodental characters (Bryant 1945; Howell 1938) and external traits, including pelage patterning, pinna size, and tail length (Table 3).

Genus *Spermophilus* F. Cuvier Old World Ground Squirrels (Fig. 12)

Citellus Oken, 1816:842. Unavailable name; see International Commission on Zoological Nomenclature 1956. Spermophilus F. Cuvier, 1825. Dents des Mammiferes, p. 255. Type species: *Mus citellus* Linnaeus, 1766:80.

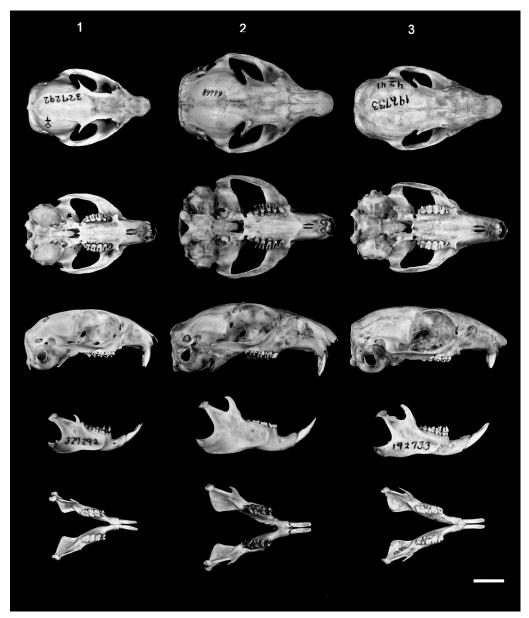


Fig. 12.—Representative skulls of the type species of *Spermophilus* (1), a North American species of *Urocitellus* (2), and the type species of *Poliocitellus* (3): 1) *S. citellus*, USNM 327292, adult female, Kagithane Dere, Istanbul, Turkey; 2) *U. columbianus*, USNM 66668, adult female, Nelson, British Columbia, Canada; 3) *P. franklinii*, USNM 192733, adult female, Brown's Valley, Minnesota, United States. From top to bottom: dorsal view of cranium, ventral view of cranium, lateral view of mandible, and dorsal view of mandible. Scale bar = 10 mm.

*Citillus* Lichtenstein, 1830:plate 31. Incorrect subsequent spelling of *Citellus* Oken, 1816.

Spermatophilus Wagler, 1830:22. Incorrect subsequent spelling of Spermophilus F. Cuvier, 1825.

Colobotis Brandt, 1844:366. Bull. Cl. Phys.-Math. Acad. Imp. Sci. St. Pétersbourg, 2. Type species: Arctomys fulvus Lichtenstein, 1823:119.

Otocolobus Brandt, 1844:382. Apparent lapsus for Colobotis Brandt, 1844. Not Otocolobus Brandt, 1842 (a felid).

*Colobates* Milne-Edwards, 1874:157. Incorrect subsequent spelling of *Colobatis* Brandt, 1844.

*Mamspermophilus* Herrera, 1899:5. Unavailable name because it is based on zoological formulae (Palmer 1904).

Content.—The delineation of this genus embraces the Eurasian members of the genus Spermophilus as traditionally recognized (e.g., Corbet 1978; Ellerman and Morrison-Scott 1966; Gromov et al. 1965; Hoffmann et al. 1993; Ognev 1947; Thorington and Hoffmann 2005), with the exception of 2 species here classified in Urocitellus—Urocitellus undulatus, a species endemic to eastern Eurasia, and U. parryii, a mostly North American species that extends westward from Alaska into Siberia (the genus Urocitellus is otherwise restricted to North America). We follow Thorington and Hoffmann (2005), as supported and updated by Gündüz et al (2007a, 2007b), Ozkurt et al. (2007), Tsvirka et al. (2006b), Ermakov et al. (2006), and Nikol'skii et al. (2007), in recognizing 14 species

of Spermophilus: S. alashanicus Büchner, 1888; S. brevicauda Brandt, 1843; S. citellus (Linnaeus, 1766); S. dauricus Brandt, 1843; S. erythrogenys Brandt, 1841; S. fulvus (Lichtenstein, 1823); S. major (Pallas, 1778); S. pallidicauda (Satunin, 1903); S. pygmaeus (Pallas, 1778) (now including S. musicus Ménétries, 1832, as a subspecies [see Ermakov et al. 2006; Nikol'skii et al. 2007]); S. ralli (Kuznetsov, 1948); S. relictus (Kashkarov, 1923); S. suslicus (Güldenstaedt, 1770); S. taurensis Gündüz, Jaarola, Tez, Yeniyurt, Polly, and Searle, 2007 (cf. Ozkurt et al. 2007; Gündüz et al. 2007b); and S. xanthoprymnus (Bennett, 1835). Thorington and Hoffmann (2005) provided lists of subspecies and synonyms, which we largely follow here. Type localities are cited largely based on the authority of Thorington and Hoffmann (2005), Ellerman and Morrison-Scott (1966), and Ognev (1947). Interspecific cytogenetic variability (see "Cytogenetics," below), apparent species-level paraphyly (e.g., Fig. 2), and the capacity for interspecific hybridization recorded across several species (Denisov 1961; Denisov and Smirnova 1976; Spiridonova et al. 2005; Tsvirka et al. 2006a) all indicate the need for continuing studies of alpha-level taxonomy in the genus.

Spermophilus alashanicus Büchner, 1888. Wiss. Res. Przewalski Cent. Asien Zool. I:(Säugeth.):11. Type locality: southern Ala Shan [China]. [dilutus (Formozov, 1929); obscurus Büchner, 1888; and siccus (G. M. Allen, 1925) are synonyms.]

Spermophilus brevicauda Brandt, 1843. Bull. Acad. Sci., St. Pétersbourg, p. 364. Type locality: habitat, ut videtur, in provincis Altaicis australiorbis versus lacum Balchasch [Zaisan Basin, Kazakhstan; see Ellerman and Morrison-Scott (1966)]. [carruthersi (Thomas, 1912); intermedius (Brandt, 1844); ilensis (Belyaev, 1945); saryarka (Selevin, 1937); and selevini (Argyropolu, 1941) are synonyms.]

Spermophilus citellus (Linnaeus, 1766). Syst. Nat., 12th ed., 1:80.

- S. c. citellus (Linnaeus, 1766:80). Type locality: Austria; restricted by Martino and Martino (1940) to Wagram, Niederosterreich. [citillus (Pallas, 1779) is an incorrect subsequent spelling.]
- S. c. gradojevici (Martino, 1929:76). Type locality: Djerdjelija [= Djevdjelija], Macedonia. [karamani (Martino, 1940) and macedonicus Fraguedakis-Tsolis and Ondrias, 1977, are synonyms.]
- S. c. istricus (Calinescu, 1934:106). Type locality: Munteni, eastern Romania. [laskarevi (Martino, 1940) is a synonym.]
- S. c. martinoi (Peshchev, 1955:290), Type locality: Rhodopen Mts., Bulgaria. [balcanicus (Markov, 1957) and thracius (Mursaloglu, 1964) are synonyms.]

Spermophilus dauricus Brandt, 1843:379. Type locality: circa Torei lacum exiccatum Dauuriae et ad Onon Bursa rivum (Torei-Nor (Lake), Chitinsk. Obl., Russia). [mongolicus (Milne-Edwards, 1867); ramosus (Thomas, 1909); umbratus (Thomas, 1908); and yamashinae (Kuroda, 1939) are synonyms.]

*Spermophilus erythrogenys* Brandt, 1841:43. Type locality: vicinity of Barnaul (Altaisk Krai, Russia). [*brunnescens* (Belyaev, 1943); *heptneri* (Vasil'eva, 1964); and *ungae* (Martino, 1923) are synonyms.]

*Spermophilus fulvus* (Lichtenstein, 1823). Naturh. Abh. Eversmann's Reise, p. 119.

- S. f. fulvus (Lichtenstein, 1823:119). Type locality: near the Kuvandzhur River, east of Mugodzhary Mountains, north of Aral Sea [Kazakhstan]. [concolor (Fischer, 1829); concolor I. Geoffroy, 1831; giganteus (Fischer, 1829); maximus (Pallas, 1778); and nanus (Fischer, 1829) are synonyms.]
- S. f. hypoleucos (Satunin, 1909:1). Type locality: Kutschan, northern Persia [Iran]. [parthianus (Thomas, 1915) is a synonym.]
- S. f. oxianus (Thomas, 1915:422). Type locality: 50 mi. SW Bokhara, Russian Turkestan [Turkmenistan–Uzbekistan border]. [nigrimontanus (Antipin, 1942) is a synonym.]

Spermophilus major (Pallas, 1778:125). Type locality: steppe near Samara (Kuibyshev, Kuibyshevsk. Obl., Russia). [argyropuloi (Bazhanov, 1947); rufescens (Keyserling and Blasius, 1840); and selevini (Argyropulo, 1941) are synonyms.] Spermophilus pallidicauda (Satunin, 1903). Ezheg. Zool. Muz., Akad. Nauk, St. Petersburg, 7:5–6. Type locality: vicinity of Lake Khulu-Nur, Ullyn Bulyk, Baidarak river,

*Spermophilus pygmaeus* (Pallas, 1778). Nova Spec. Quad. Glir. Ord., p. 122.

Mongolian Atlai [Mongolia, Gobi-Altai].

- S. p. brauneri (Martino, 1917:3). Type locality: Igren District, Ecaterinoslav Govt., Crimea [Ukraine]. [kalabuchovi (Ognev, 1937) is a synonym.]
- S. p. herbicolus (Martino, 1916:278). Type locality: Aktyabinsk [= Aktyubinsk] steppes, northern Kirghizia, Russian Asia [Kazakhstan]. [atricapilla (Orlov, 1927) [not W. Bryant, 1889]; herbidus (Martino, 1915) [nomen nudum]; and septentrionalis (Obolenskij, 1927) are synonyms.]
- S. p. mugosaricus (Lichtenstein, 1823:119). Type locality: Mugodshary Mountains [Kazakhstan]. [kazakstanicus (Goodwin, 1935) and nikolskii (Heptner, 1934) are synonyms.]
- S. p. musicus Ménétries, 1832:21. Type locality: il habite le Caucase sur les montagnes le plus élevées et pas loin des nieges éternalles. Restricted to Ush-Kulan [Georgia] (see Ognev 1947). [boehmii (Krassovskii, 1932); magisteri (Heptner, 1948); saturatus (Ognev, 1947) [not Rhoads, 1895]; and typicus (Satunin, 1908) are synonyms.]
- S. p. pygmaeus (Pallas, 1778:122). Type locality: "Maximos et paene dixerim monstrosos Citillós passim ad inferiorum laikum in campis squalidis." Restricted by Ognev (1947) to "lower reaches of the Ural River," Indersk [Kazakhstan]. [arenicola (Rall, 1935) [infrasubspecific, unavailable; not arenicola (A. H. Howell, 1938)]; binominatus (Ellerman, 1940); ellermani (Harris, 1944); flavescens (Pallas, 1779); orlovi (Ellerman, 1940); pallidus (Orlov and Fenyuk, 1927) [not J. A. Allen, 1874]; planicola (Satunin, 1909); ralli

(Heptner, 1948) [replacement name for *arenicola* Rall, but apparently preoccupied by *ralli* Kuznetsov, 1948 (see discussion by Thorington and Hoffmann [2005])]; *satunini* (Sveridenko, 1922); and *saturatus* (Ognev, 1947) [not Rhoads, 1895] are synonyms.]

Spermophilus ralli (Kuznetsov, 1948). Zveri Kirgizii [Animals of Kirgiziya, Moscow Soc. of Naturalists], p. 39. Type locality: Tip iz kotlovinny Oz. Issyk-Kul' [basin of Lake Issyk-Kul, Kyrgyzstan]. The correct name for this species is in some doubt (Thorington and Hoffmann 2005:810).

Spermophilus relictus (Kashkarov, 1923). Trans. Turk. Sci. Soc., 1:185. Type locality: Kara-Bura Gorge and Kumysh-Tagh Gorge in the Talus Ala Tau [Talassk. Obl., Kyrgyzstan]. Spermophilus suslicus (Güldenstaedt, 1770). Nova Comm. Acad. Sci. Petropoli, 14:389.

- S. s. boristhenicus (Pusanov, 1958:206). Type locality: between the rivers Dnestr and Bug, Ukraine.
- S. s. guttatus (Pallas, 1770:566). Type locality: rivers Pyana and Sura, Russia. [guttulatus Schinz, 1845, and leucopictus (Dondorff, 1792) are synonyms.]
- S. s. suslicus (Güldenstaedt, 1770:389). Type locality: in campis vastissimus tanaicensibus precipue urbes et Tambov [Voronezh area, Voronezhsk. Obl., Russia]. [averini (Migulin, 1927); meridioccidentalis (Migulin, 1927); odessana Nordmann, 1842; ognevi (Reshetnik, 1946); and volhynensis (Reshetnik, 1946) are synonyms.]

Spermophilus taurensis Gündüz, Jaarola, Tez, Yeniyurt, Polly, and Searle, 2007. Mol. Phylogenet. Evol., 43:929. Type locality: Akseki, Yarpuz (37°08′N, 31°53′E), 111 km E of the city of Antalya, Turkey. [torosensis Ozkurt et al., 2007, is a synonym.]

Spermophilus xanthoprymnus (Bennett, 1835). Proc. Zool. Soc. Lond., 1835:90. Type locality: Erzurum (Turkey). [schmidti (Satunin, 1908) is a synonym.]

*Etymology.*—*Spermophilus* is derived from the Greek *spermatos* for seed, and *phileo* for love (Jaeger 1955).

Diagnosis.—Species of Spermophilus lack the diagnostic pelage patterning or immediately discernible head-body to tail proportions that characterize members of the genera Ammospermophilus, Notocitellus, Callospermophilus, Otospermophilus, and Ictidomys, and differ from each of these genera in other ways described in our revision. Species of Spermophilus are cranially smaller than species of Cynomys and Marmota, and differ consistently from those phenetically distinctive genera in cranial shape and fur color patterning (Howell 1938). The pelage is usually longer and less sleek than in most other Marmotini. Most species of Spermophilus are larger than the species of Xerospermophilus, and have proportionally smaller bullae, longer and more parallel-sided rostra, and longer postorbital processes compared to members of that genus. Species of Spermophilus can be distinguished from Poliocitellus in having a proportionally wider braincase and zygomata, narrower interorbital region, heavier postorbital processes, shorter and narrower incisive foramina, less reduced P3, shorter and more parallel-sided rostra, more gracile and less opisthodont incisors, and a more elongate meatal portion of the auditory bulla (Fig. 12). Species of Spermophilus (sensu stricto) are morphologically most similar to species of Urocitellus, which they resemble especially in external morphology—a resemblance attested by their traditional classification together in the subgenus Spermophilus (sensu lato) (e.g., Hall 1981; Howell 1938; Thorington and Hoffmann 2005). Nevertheless, species of the subgenus Spermophilus (sensu stricto) can be firmly diagnosed against species of *Urocitellus* by a suite of consistent craniometric and qualitative cranial distinctions. In Spermophilus, the interorbital region is narrowed relative to the postorbital width, the braincase is somewhat higher-domed, the palate is proportionally wider between M1 and M1 but narrower between M3 and M3, the incisive foramina are wider, the maxillary diastema is proportionally longer, the mesopterygoid fossa is distinctively narrowed, the occipital condyles are less laterally expansive, the larger cheek teeth (molars and P4) are proportionally more massive but P3 is proportionally slightly smaller, the inflated portion of the auditory bulla is proportionally larger but the meatal portion is distinctly smaller, the mesopterygoid fossa is distinctively narrowed, and the upper incisor enamel is whitish to very pale yellow (more distinctly orange in *Urocitellus*). Many of these key differences are reflected in the clear multivariate discrimination between Spermophilus and Urocitellus in our craniometric analysis (Fig. 5; Table 2).

Distribution.—The geographic scope of the genus Spermophilus, as newly delineated here, is restricted to Eurasia. The distributional range of the genus (Fig. 13) is based on Ognev (1947), Thorington and Hoffmann (2005), Hoffmann and Smith (2008), and Zhang et al. (1997). S. alashanicus is endemic to north-central China (Ningxia, Gansu, Qinghai, and Nei Mongol). S. brevicauda occupies appropriate habitat south and westward along the Tien Shan Mountains to the vicinity of Almaty on both sides of the Kazakhstan–Chinese (Xinjiang) border. S. pallidicauda occurs in Mongolia and the adjacent Nei Mongol Autonomous Region and Xinjiang in China. S. dauricus ranges over Russian Transbaikalia, Mongolia, and northeastern China. S. ralli occupies the eastern Tien Shan Mountains and adjacent valleys of Xinjiang (China), Kyrgyzstan, and Kazakhstan, from the Terskii-Alatau in the southeast to the Ketmen in the northeast. S. relictus is found in the western Tien Shan Mountains of Kyrgyzstan and southeastern Kazakhstan. S. erythrogenys occurs in eastern Kazakhstan and southwestern Siberia. S. fulvus is broadly distributed from northern Kazakhstan south through Uzbekistan, western Tajikistan, and Turkmenistan to northern Iran, west to northern Afghanistan, and east into western Xinjiang in China (according to Thorington and Hoffmann [2005], although Hoffmann and Smith [2008] did not include fulvus in the Chinese fauna). S. major occurs in steppe habitats between the Volga and Irtysh rivers in Russia and northern Kazakhstan. S. citellus ranges from southeastern Germany, the Czech Republic, and southwestern Poland through southeastern Europe to European Turkey, Moldova, and western Ukraine. S. pygmaeus occurs from southwestern Ukraine to Georgia, northwestern Uzbeki-

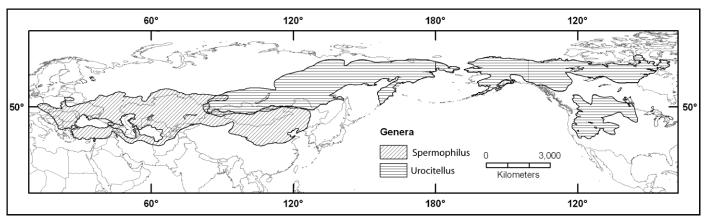


Fig. 13.—Geographic distributions of the Old World ground squirrels (*Spermophilus*) and Holarctic ground squirrels (*Urocitellus*—after Hall 1981; Hoffmann and Smith 2008; Ognev 1947).

stan, and Kazakhstan. *S. suslicus* ranges over the steppes of eastern and southern Europe, including Poland, eastern Romania, and the Ukraine north to the Oka River and east to the Volga River in Russia. *S. xanthoprymnus* occupies appropriate habitats in Transcaucasia, Turkey, Syria, and Israel. A newly described species, *S. taurensis*, occurs in the Taurus Mountains in southwestern Anatolia (Gündüz et al. 2007a; the newly described *S. torosensis* Ozkurt et al., 2007, is a synonym [Gündüz et al. 2007b]).

Cytogenetics.—Karyotypes for most species are recorded in the literature: S. pallidicauda (diploid number [2N] = 34), S. suslicus (2N = 34-36; fundamental number [FN] = 64-68), S. brevicauda (2N = 36; FN = 68), S. dauricus (2N = 36; FN = 68), S. erythrogenys (2N = 36; FN = 68), S. fulvus (2N = 36; FN = 68), S. pygmaeus (2N = 36; FN = 68), S. ralli (2N = 68) 36; FN = 68), S. relictus (2N = 36; FN = 68), S. alashanicus (2N = 38; FN = 60), S. citellus (2N = 40; FN = 66-74), S.xanthoprymnus (2N = 40-42; FN = 64-78), and S. taurensis (2N = 40—Arslan 2005; Gündüz et al. 2007a; Liapunova and Vorontsov 1970; Robinson and Hoffmann 1975; Tsvirka et al. 2006a). Sporadic hybridization may occur where S. major occurs sympatrically with S. fulvus, S. pygmaeus, S. erythrogenys, or S. brevicauda, or where S. pygmaeus overlaps with S. erythrogenys or S. suslicus (Denisov 1961; Denisov and Smirnova 1976; Spiridonova et al. 2005; Thorington and Hoffmann 2005). A stable zone of hybridization apparently exists between S. major and S. erythrogenys in the Tobol-Ishim interfluvial area in Russia (Spiridonova et al. 2005). Tsvirka et al. (2006a) reported hybridization between S. pallidicauda and S. alashanicus at several localities in Mongolia.

Ecology.—The species of Spermophilus are primarily restricted to open plains, steppes, and tundra regions of the Palearctic. In forested regions, they are restricted to edge habitats. In the southern parts of the range, some species inhabit semidesert regions. Many of the species are strongly colonial, occupying suitable habitat over large areas (Hoffmann and Smith 2008; Ognev 1947). All are diurnal, and most are active in the morning once the sun warms the area slightly, then retreat to underground dens during the heat of the day, to reemerge late in the day for another feeding bout. Preferred

food items include seeds, shoots, stems, leaves, tubers, and fruits of a wide variety of plains and grassland species (Hoffmann and Smith 2008; Ognev 1947). All of the northern species are hibernators, and in some areas the active season may be relatively short. In some areas they cause some depredation to agricultural crops. Several species of *Spermophilus* also are reservoirs for bubonic plague (Ognev 1947).

Comments.—The name Citellus Oken, 1816, was often used for this genus in the past. Hershkovitz (1949) argued successfully that Citellus Oken is not an available generic name and that Spermophilus F. Cuvier, 1825, is the appropriate name for the genus (International Commission on Zoological Nomenclature 1956). Gromov et al. (1965) retained Colobotis as a distinct Eurasian subgenus, containing S. brevicauda, S. erythrogenys, S. fulvus, and S. major. This subgeneric classification is not supported by phylogenetic analyses of cytochrome-b sequence data (Fig. 2; Harrison et al. 2003; Herron et al. 2004) and in the absence of more detailed studies, we do not advocate recognition of subgenera within Spermophilus (sensu stricto).

#### Genus Ictidomys J. A. Allen

Lined Ground Squirrels (Figs. 14 and 15)

*Ictidomys* J. A. Allen, 1877, in Coues and Allen, Monogr. N. Am. Rodentia, p. 821. Type species: *Sciurus tridecemlineatus* Mitchill, 1821.

*Ictidomoides* Mearns, 1907, Bull. U. S. Nat. Mus., 56:328. Type species: *Sciurus mexicanus* Erxleben, 1777.

Content.—We recognize 3 species in Ictidomys: I. tridecemlineatus (Mitchill, 1821), I. parvidens (Mearns, 1896), and I. mexicanus (Erxleben, 1777). Two other ground squirrel species, Xerospermophilus spilosoma (Bennett, 1833) and Xerospermophilus perotensis (Merriam, 1893), have traditionally been allied with tridecemlineatus and mexicanus in the subgenus Ictidomys (e.g., Cothran et al. 1977; Hall 1981; Howell 1938), but are not immediately related to those species (Harrison et al. 2003; Herron et al. 2004), and are here classified in Xerospermophilus. We suggest that the taxon

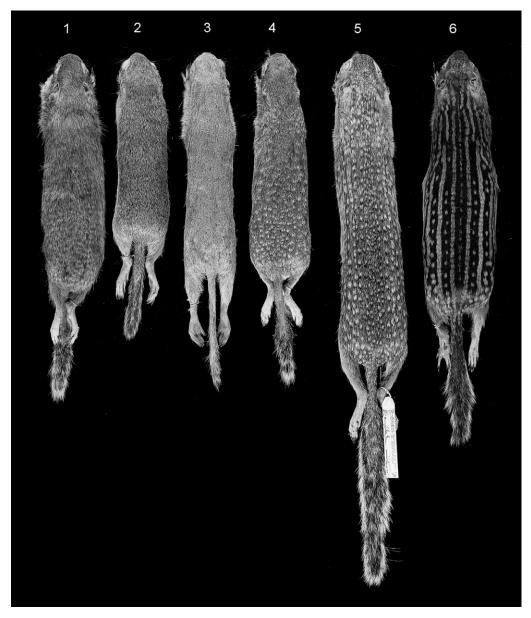


Fig. 14.—Representative skins (all adult females) of the species of Xerospermophilus (1-4) and Ictidomys (5, 6): 1) X. perotensis, USNM 54273, Perote, Veracruz, Mexico; 2) X. mohavensis, USNM 28743, Salt Wells Valley, California, United States; 3) X. tereticaudus, USNM 117343, Needles, California, United States; 4) X. spilosoma, USNM 78998, Chicalote, Aguascalientes, Mexico; 5) I. mexicanus, USNM 79019, Silas, Guanajuato, Mexico; 6) I. tridecemlineatus, USNM 250129, White County, Indiana, United States.

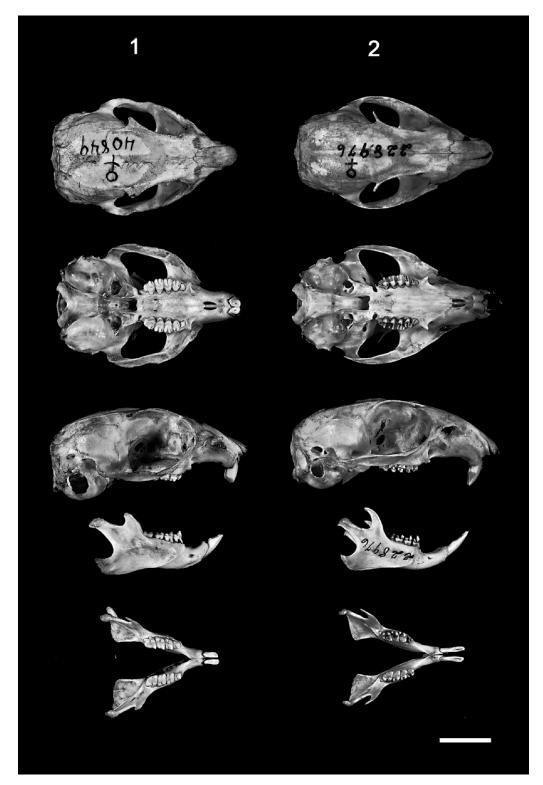
I. parvidens (Mearns, 1896), usually recognized as a subspecies of I. mexicanus (but markedly smaller than and disjunctly distributed relative to that taxon), deserves species-level recognition within *Ictidomys* (and see Fig. 2; Harrison et al. 2003; Herron et al. 2004). Subspecies and synonyms are as delineated by Thorington and Hoffmann (2005); and type localities, as given below, are cited largely based on the authority of Thorington and Hoffmann (2005) and Howell (1938).

Ictidomys mexicanus (Erxleben, 1777). Syst. Regn. Anim., 1:428. Type locality: "In nova Hispania?" Restricted by Mearns (1896:443) to Toluca, Mexico.

Ictidomys parvidens (Mearns, 1896). Proc. U. S. Nat. Mus., XVIII:443. Type locality: Fort Clark, Kinney Co., Texas.

Ictidomys tridecemlineatus (Mitchill, 1821). Med. Repos. (N.Y.), (n.s.), 6(21):248.

- I. t. alleni (Merriam, 1898:71). Type locality: near head of Canyon Creek, 8000 ft., west slope Bighorn Mts., Wyoming.
- I. t. arenicola (A. H. Howell, 1928:213). Type locality: Pendennis, Kansas.
- I. t. blanca (Armstrong, 1971:533). Type locality: 5 mi. W Antonito, Conejos Co., Colorado.
- I. t. hollisteri (V. Bailey, 1913:131). Type locality: Elk Valley, 8,000 ft., Mescalero Indian Reservation, Sacramento Mts., New Mexico.
- I. t. monticola (A. H. Howell, 1928:214). Type locality: Marsh Lake, 9,000 ft., White Mts., Arizona.



**Fig. 15.**—Representative skulls of the respective type species of *Xerospermophilus* (1) and *Ictidomys* (2): 1) *X. mohavensis*, USNM 40849, adult female, Salt Wells Valley, California, United States; 2) *I. tridecemlineatus*, USNM 228976, adult female, Rib Hill, Wisconsin, United States. From top to bottom: dorsal view of cranium, ventral view of cranium, lateral view of cranium, lateral view of mandible, and dorsal view of mandible. Scale bar = 10 mm.

- I. t. olivaceus (J. A. Allen, 1895:337). Type locality: Custer, Custer Co., Black Hills, South Dakota [misspelled as olivaceous by Hoffmann et al. (1993) and Thorington and Hoffmann (2005)].
- *I. t. pallidus* (J. A. Allen, 1874:291). Type locality: plains of lower Yellowstone River, Montana.
- t. parvus (J. A. Allen, 1895:337). Type locality: Uncompanger Indian Reservation, 20 mi. northeast of Ouray, Uintah Co., Utah.
- I. t. texensis (Merriam, 1898:71). Type locality: Gainesville, Cooke Co., Texas. [badius (Bangs, 1899) is a synonym.]
- I. t. tridecemlineatus (Mitchill, 1821:248). Type locality: "region bordering the sources of the river Mississippi"; restricted to "Central Minnesota" by Allen (1895:338). [hoodii (Sabine, 1822) is a synonym.]

*Etymology.*—The name *Ictidomys* is derived from the Greek words for weasel and mouse, referring to the slender, musteline body-form of these species.

Diagnosis.—Species of Ictidomys are easily identified on the basis of their dorsal pelage patterning. Dorsal spotting is more pronounced in the species of *Ictidomys* than in any other genus of Marmotini, such that well-defined linear rows of spots or stripes or both run anteroposteriorly along the length of the body, from the crown of the head to the proximal base of the tail. This pattern is fundamentally different from patterning in other Marmotini, including the golden-mantled ground squirrels (Callospermophilus), the other boldly marked genus formerly lumped within Spermophilus, and some populations of X. perotensis and X. spilosoma, in which pale dorsal spotting is much less pronounced and not clearly arranged in linear rows (Fig. 14). In *I. tridecemlineatus*, this patterning is boldly marked and the rows include continuous lines as well as rows of spots, whereas in *I. mexicanus* and *I. parvidens*, the dorsal spots are less distinct and form broken lines. The pelage is usually short and sleek. The external ears are relatively small and the tail is fringed terminally with pale hairs. The tail is more than half as long as the head-body (usually shorter in other smaller-bodied genera of Marmotini; Table 3; Fig. 14). The skull is distinctively narrowed and features stout and markedly opisthodont upper incisors, an elongate and distinctively downward-sloping rostrum, small cheek teeth separated from the incisors by a proportionally expansive diastema, delicate postorbital processes, a strikingly narrowed braincase, and relatively small and laterally compressed auditory bullae (Fig. 15). The metaloph of P4 is not continuous. The small molars are less hypsodont than in Spermophilus and Urocitellus, and the parastyle ridge on M1 and M2 joins the protocone with an abrupt change in direction (cf. Howell 1938). The species of *Ictidomys* also share similarities in bacular morphology (Bryant 1945).

Distribution.—Ictidomys occurs throughout the prairies, grasslands, and arid country of central North America (Fig. 11). I. tridecemlineatus is widely distributed across the Great Plains from central Texas and eastern New Mexico north to northeastern Utah, south-central Canada, and central Ohio. I.

parvidens is found in the southern Great Plains from southeastern New Mexico through western Texas south into northeastern Mexico. *I. mexicanus* occurs in central Mexico (Hall 1981; Howell 1938; Streubel and Fitzgerald 1978b; Thorington and Hoffmann 2005; Young and Jones 1982). Zimmerman and Cothran (1976) used chromosomal and electrophoretic analyses to show that natural hybrids occur between *I. parvidens* and *I. tridecemlineatus* in areas where their ranges overlap in western Texas and southeastern New Mexico, although Cothran (1983) indicated that hybridization is localized and infrequent.

Cytogenetics.—Nadler (1962) reported cytogenetic characteristics of *I. tridecemlineatus* and *I. parvidens* and found both species to have the same diploid number (2N = 34). The fundamental number is 64 for *I. parvidens* and 62–64 for *I. tridecemlineatus* (Cothran and Honeycutt 1984).

Ecology.—Ictidomys comprises 3 ecologically similar species that are basically separated into northern and southern species. I. mexicanus and I. parvidens occur in grassland or arid habitats often in association with shrub species (Valdés Alarcón [sic] 2005), and prefer sandy or gravelly soils at elevations between 200 and 3,000 m (Young and Jones 1982). They are omnivorous, feeding on larval and adult insects, green plants, forbs, and grasses (Zimmerman 1999). The original habitat for I. tridecemlineatus was likely shortgrass prairie, especially open, sandy areas with patches of low grass (Whitaker 1999). However, all 3 species have adapted to live in disturbed habitats and can be found along roadsides, cemeteries, lawns, and golf courses throughout their range. In fact, Ictidomys has possibly extended its range with land clearance for agriculture (Streubel and Fitzgerald 1978b).

Comments.—As noted above, X. perotensis and X. spilosoma were previously included by most authors in Ictidomys, as influentially arranged by Howell (1938). Harrison et al. (2003) and Herron et al. (2004) demonstrated that these species are not closely related to the type species of *Ictidomys*, *I*. tridecemlineatus (and its close relatives mexicanus and parvidens) and instead demonstrated their close phylogenetic relationship with X. mohavensis, the type species of Xenospermophilus, and its immediate relative, X. tereticaudus. We suggest that this phylogenetic alliance is reflected also in craniometric and other morphological distinctions indicating an alliance between perotensis/spilosoma and Xerospermophilus, rather than Ictidomys (Figs. 5, 14, and 15). Some earlier studies also explored and queried the immediate association between spilosoma/perotensis and tridecemlineatus/mexicanus/parvidens, and their classification within a single subgenus (e.g., Bryant 1945; Nadler 1962; Nadler and Hughes 1966).

Genus *Poliocitellus* A. H. Howell Franklin's Ground Squirrel (Fig. 12)

*Poliocitellus* A. H. Howell, 1938, N. Am. Fauna, 56:42. Type species: *Arctomys franklinii* Sabine, 1822:587.

Content.—Poliocitellus is monotypic, comprising only P. franklinii (Sabine, 1822).

*Poliocitellus franklinii* (Sabine, 1822). Trans. Linn. Soc. Lond., 13:587. Type locality: none specified. Restricted by Preble (1908:165) to Carlton House, Saskatchewan, Canada.

*Etymology.*—The name *Poliocitellus* is derived from the Greek *polios*, meaning hoary or gray, and the Latin genus name for ground squirrels, *citellus* (Jaeger 1955).

Diagnosis.--Poliocitellus franklinii is a medium-sized member of the tribe Marmotini, larger than the species of Xerospermophilus, Callospermophilus, Ictidomys, and most Spermophilus, matching in size many species of Urocitellus as well as Notocitellus annulatus, but smaller than the species of Otospermophilus, Cynomys, and Marmota. The tail is bushy and subequal in length to the head-body, and the ears are short and rounded (Table 3). The dorsum is conspicuously infused with orange-brown tones, contrasting with the paler gray-buff head, rump, tail, and underside, and black banding throughout the dorsal pelages generates a grizzled overall appearance. Females have 5 or 6 pairs of teats (Moore 1961). The pelage is short and sleek. The skull of Poliocitellus differs from that of Urocitellus and Spermophilus in having a proportionally narrower braincase and zygomata, wider interorbital region, weaker postorbital processes, longer incisive foramina, a smaller P3, a longer and more tapering (rather than parallel-sided) rostrum, heavier and more opisthodont incisors, and a less laterally elongate meatal portion of the auditory bulla (Fig. 12). It differs further from Spermophilus in having more richly pigmented orange incisor enamel (much paler in Spermophilus). The skull of Poliocitellus closely resembles that of Otospermophilus in size and some qualitative features (Howell 1938), but differs especially from that genus in having broader nasals, longer incisive foramina, proportionally smaller bullae, and a larger, bicuspidate P3. The molars are relatively brachyodont, with the parastyle ridge on M1 and M2 rising to join the protocone without abrupt change in direction (cf. Howell 1938).

Distribution.—Poliocitellus franklinii is distributed widely over the northern Great Plains, extending from Alberta, Saskatchewan, and Manitoba in Canada south to Kansas and east to Illinois and Indiana in the United States (Hall 1981; Ostroff and Finck 2003; Thorington and Hoffmann 2005; Fig. 11).

Cytogenetics.—Poliocitellus franklinii has a diploid chromosome number of 42 and a fundamental number of 66 (Ostroff and Finck 2003).

Ecology.—Poliocitellus inhabits tall grasslands and tends to avoid shorter grass habitats. P. franklinii is often found along forest–grassland borders, marsh edges, and unmowed grass areas along highways and railroad tracks (Ostroff and Finck 2003). It also occurs in a narrow band of aspen parkland from the Canadian tallgrass prairie to central Alberta. This species tends to form small colonies that are occasionally larger in suitable habitat adjacent to wetter areas such as marshland. These ground squirrels hibernate for 7–8 months of the year, emerging around the 1st of May. This species is among the most carnivorous of the ground squirrels. These ground squirrels eat small mammals and birds, toads, and a variety

of insects in addition to the more usual green plants, fruits, and seeds (Murie 1999).

Comments.—Poliocitellus franklinii was included in the subgenus Ictidomys by Allen (1877), and later isolated in a monotypic subgenus, Poliocitellus, erected by Howell (1938). Bryant (1945) considered Poliocitellus to be most closely related to Callospermophilus and Otospermophilus, but mitochondrial DNA (mtDNA) comparisons indicate that Poliocitellus is instead probably a member of a suprageneric clade that also includes Ictidomys, Cynomys, and Xerospermophilus (Harrison et al. 2003; Herron et al. 2004).

#### Genus Xerospermophilus Merriam

Pygmy Ground Squirrels (Figs. 14 and 15)

Xerospermophilus Merriam, 1892, Proc. Biol. Soc. Wash., 7:27. Type species: Spermophilus mohavensis Merriam, 1889:15.

Content.—Our definition of Xerospermophilus incorporates the 2 species previously classified in the subgenus Xerospermophilus (tereticaudus and mohavensis) as well as 2 species previously classified under the subgenus Ictidomys (spilosoma and perotensis). Four species of Xerospermophilus are thus recognized: X. mohavensis Merriam, 1889, X. perotensis Merriam, 1893, X. spilosoma Bennett, 1833, and X. tereticaudus Baird, 1858, with synonyms as delineated by Thorington and Hoffmann (2005). Type localities, as provided below, are cited largely based on the authority of Thorington and Hoffmann (2005) and Howell (1938). It is well established that X. mohavensis and X. tereticaudus form a species pair, as do X. spilosoma and X. perotensis (Ernest and Mares 1987; Hafner and Yates 1983; Herron et al. 2004; Howell 1938). Further research into species-level boundaries within the spilosoma-perotensis complex is warranted; X. perotensis may prove to be best classified as the southernmost subpopulation of X. spilosoma (Harrison et al. 2003; Herron et al. 2004; Howell 1938).

*Xerospermophilus mohavensis* (Merriam, 1889). N. Am. Fauna, 2:15. Type locality: Mohave River, California [USA]. Restricted by Grinnell and Dixon (1918) to near Rabbit Springs, about 15 mi. (24 km) E Hesperia, San Bernardino Co.

*Xerospermophilus perotensis* (Merriam, 1893). Proc. Biol. Soc. Wash., 8:131. Type locality: Perote, Veracruz, Mexico.

*Xerospermophilus spilosoma* (Bennett, 1833). Proc. Zool. Soc. Lond., 1833:40.

- X. s. altiplanensis (Anderson, 1972:275). Type locality: 3 mi. ESE La Junta, Chihuahua, 6900 ft. [Mexico].
- X. s. ammophilus (Hoffmeister, 1959:37). Type locality: 5½ mi. N Samalayuca, Chihuahua [Mexico].
- *X. s. annectens* (Merriam, 1893:132). Type locality: The Tanks, 12 miles from Point Isabel, Padre Island, Texas.
- X. s. bavicorensis (Anderson, 1972:276). Type locality: 2 mi. SW S. J. Babícora, Chihuahua, 7450 ft. [Mexico].

- X. s. cabrerai (Dalquest, 1951:106). Type locality: 10 km NNW Nuñez, San Luis Potosí, Mexico.
- X. s. canescens (Merriam, 1890:38). Type locality: Willcox, Cochise Co., Arizona. [arens (V. Bailey, 1902); macrospilotus (Merriam, 1890); and microspilotus (Elliot, 1901) are synonyms.]
- X. s. cryptospilotus (Merriam, 1890:57). Type locality: Tenebito [= Dinnebito] Wash, Painted Desert, Coconino Co, Arizona.
- X. s. marginatus (V. Bailey, 1902:118). Type locality: Alpine, Texas. [major (Merriam, 1890) (preoccupied, not Pallas, 1778) is a synonym.]
- X. s. obsoletus (Kennicott, 1863:157). Type locality: 50 miles west of Fort Kearney, Nebraska.
- X. s. oricolus (Alvarez, 1962:123). Type locality: 1 mi. E La Pesca, Tamaulipas [Mexico].
- X. s. pallescens (A. H. Howell, 1928:212). Type locality: La Ventura, Coahuila [Mexico].
- X. s. pratensis (Merriam, 1890:55). Type locality: pine plateau at N foot San Francisco Mtn., Coconino Co., Arizona. [obsidianus (Merriam, 1890) is a synonym.]
- X. s. spilosoma (Bennett, 1833:40). Type locality: Durango, México.

*Xerospermophilus tereticaudus* (Baird, 1858). Mammalia, in Repts. U. S. Expl. Surv., 8(1):315.

- X. t. apricus (Huey, 1927:85). Type locality: Valle de la Trinidad, Baja California, Mexico (lat. 31°20′ north; long. 115°40′ west).
- *X. t. chlorus* (Elliot, 1904:242). Type locality: Palm Springs, Riverside Co., California.
- X. t. neglectus (Merriam, 1889:17). Type locality: Dolan Spring, 12 miles northwest of Chloride, Mohave Co., Arizona. [arizonae (Grinnell, 1918) and sonoriensis (Ward, 1891) are synonyms.]
- X. t. tereticaudus (Baird, 1858:315). Type locality: [Old] Fort Yuma [Imperial Co., California]. [eremonomus (Elliot, 1904) and vociferans (Huey, 1926) are synonyms.]

Etymology.—Xerospermophilus is derived from the Greek xeros, meaning dry, spermatos for seed, and phileo for love (Jaeger 1955).

Diagnosis.—As a group, the species of Xerospermophilus are all relatively small-bodied (Fig. 14) and pale in coloration (buff to tan as the predominating color of the body). The pelage of 2 species (X. mohavensis and X. tereticaudus) is unmarked, but in some geographic populations of the other 2 species (X. spilosoma and X. perotensis) the dorsum is marked with distinctive pale flecking or spotting. It is primarily for this reason that these latter 2 species have in the past been allied subgenerically with the lined ground squirrels (Ictidomys—e.g., Howell 1938). However, unlike the species of Ictidomys, in X. spilosoma and X. perotensis the flecks or spots do not form clear anteroposteriorly directed linear rows or coalesce into stripes. The pelage is short and sleek, and the ears and tail are relatively short. Skulls of Xerospermophilus are rather delicately built, with opisthodont incisors, short incisive

foramina, blunt or moderately long rostra, relatively narrow braincases, short postorbital processes, and proportionally large auditory bullae (Fig. 15). All species of *Xerospermophilus* depart from *Ictidomys* in having less precipitously downward-sloping rostra (when viewed in lateral profile), proportionally much larger bullae, relatively shorter tails, and hairier hind-foot soles (Figs. 14 and 15). The upper incisors are more gracile overall, and usually less markedly opisthodont in orientation, when compared to *Ictidomys* (Fig. 15). The molars are relatively brachyodont, with the parastyle ridge on M1 and M2 rising to join the protocone without an abrupt change in direction (cf. Howell 1938).

Distribution.—The distribution of Xerospermophilus embraces the deserts and grasslands of southern California and the southwestern United States, extending southward to northern and central Mexico (Hafner and Yates 1983; Howell 1938; Thorington and Hoffmann 2005; Fig. 11). X. mohavensis occupies a limited geographic range in the northwestern Mojave Desert of California. X. tereticaudus is found in deserts from southern Nevada through southeastern California and western Arizona, to northeastern Baja California and Sonora, Mexico (Ernest and Mares 1987). Hybridization between X. mohavensis and X. tereticaudus has been detected along the Mojave River, but the hybrid zone is apparently narrow and stable (Hafner 1992). X. perotensis occurs in Veracruz and Puebla in east-central Mexico (Best and Ceballos 1995; Valdéz and Ceballos 1997). X. spilosoma occurs in desert scrubland and grasslands from central Mexico north to southern and western Texas, throughout New Mexico to eastern and northwestern Arizona, and north from Texas to southwestern South Dakota (Streubel and Fitzgerald 1978a).

Cytogenetics.—All species in the genus have been karyotyped: X. perotensis and X. spilosoma (2N = 32; FN = 58); X. tereticaudus (2N = 36; FN = 68); and X. mohavensis (2N = 38; FN = 70) (Best and Ceballos 1995; Hafner and Yates 1983; Uribe-Alcocer et al. 1979).

*Ecology.*—*Xerospermophilus*, as the name implies, occupies arid, desert, or semidesert habitats. X. mohavensis (the Mohave ground squirrel) has a patchy distribution throughout its range in the Mojave Desert, where it occurs within a wide variety of arid habitats (Hafner 1999). Although omnivorous, Mohave ground squirrels tend to be short-term specialists on whatever appropriate food type is in abundance, be it seeds, leaves, or insect larvae (Best 1995c). X. tereticaudus (the round-tailed ground squirrel) lives in the Sonoran and Mojave deserts of the southwestern United States and typically occupies sandy, flat desert, sand dunes, and wash edges, but avoids rocky hills (Ernest 1999). Round-tailed ground squirrels feed primarily on green vegetation, augmented by seeds and insects seasonally (Ernest and Mares 1987). They occupy habitats that experience extremes of temperature from below freezing on winter nights to exceptionally hot summer days (Castillo 2005). X. spilosoma (the spotted ground squirrel) ranges throughout much of the arid and semiarid regions of the southwestern United States and Mexico (Young 1999). Spotted ground squirrels favor habitats with deep, sandy soils and scattered desert scrub vegetation (Streubel and Fitzgerald 1978a). They feed extensively on

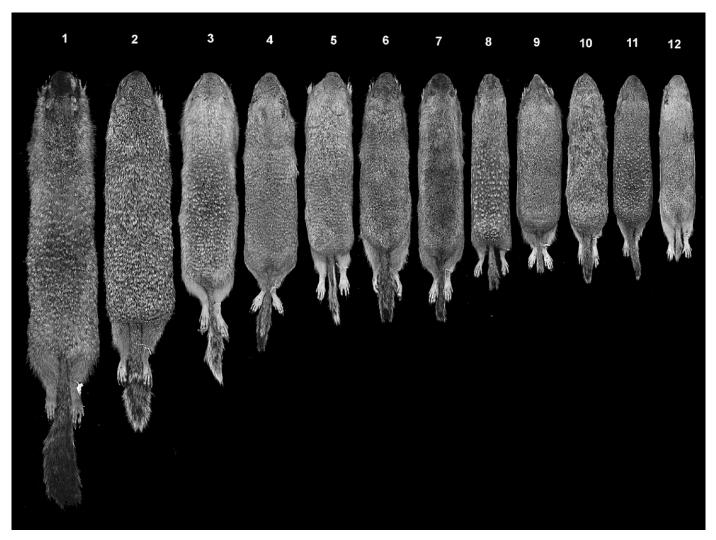


Fig. 16.—Representative skins (all adult females) of the species of Urocitellus, including the "big-eared ground squirrels" (1-7) and the "small-eared ground squirrels" (8–12): 1) U. parryii, USNM 128620, Yukon River, Alaska, United States; 2) U. columbianus, USNM 236182, Gifford, Washington, United States; 3) U. undulatus, USNM 175312, Altai Mountains, Siberia, Russia; 4) U. elegans, USNM 179821, Evanston, Wyoming, United States; 5) U. richardsonii, USNM 225873, Livingston, Montana, United States; 6) U. armatus, USNM 18830, Fort Bridger, Wyoming, United States; 7) U. beldingi, USNM 88285, McKinney, California, United States; 8) U. washingtoni, USNM 78578, Pendleton, Oregon, United States; 9) U. townsendii, USNM 235742, Ellensburg, Washington, United States; 10) U. mollis, USNM 201605, Payette, Idaho, United States; 11) U. brunneus, USNM 202410, Van Wyck, Idaho, United States; 12) U. canus, USNM 204835, Bend, Oregon, United States.

green vegetation, seeds, and a variety of insects, including ants (Aragón 2005). X. perotensis occupies sandy, semidesert habitat in the states of Veracruz and Puebla, Mexico (Valdéz Alarcón and Ceballos 2005a). This species also is found associated with agricultural areas within its range (Best and Ceballos 1995).

Comments.—Merriam (1892) established Xerospermophilus as a subgenus of *Spermophilus* with *X. mohavensis* as the type species. In his revision of the genus, Howell (1938) also included X. tereticaudus in this subgenus. Building on the molecular phylogenetic framework developed by Harrison et al. (2003) and Herron et al. (2004), here we transfer X. spilosoma and X. perotensis to Xerospermophilus for the 1st time, on the basis of their phylogenetic alliance with X. mohavensis and X. tereticaudus. This is an arrangement that appears to us to be solid on morphological grounds, because all species that we recognize in Xerospermophilus share similarities in body size, coloration, and qualitative and craniometric skull features to the exclusion of other Marmotini.

Molecular phylogenetic comparisons based on mtDNA (Harrison et al. 2003; Herron et al. 2004) identify Xerospermophilus as the sister genus to the prairie dogs (Cynomys), albeit with poor support. Species of Xerospermophilus depart from Cynomys markedly in body size and cranial anatomy, but resemble prairie dogs in their simple tan and buff coloration patterns. At least 1 species (X. tereticaudus) is semicolonial, maintaining individual burrows but also sharing others (Ernest and Mares 1987).

# Genus Urocitellus Obolenskij Holarctic Ground Squirrels (Figs. 12 and 16)

- Anisonyx Rafinesque, 1817, Am. Month. Mag., 2:45. Type species: Anisonyx brachiura Rafinesque [= Arctomys columbianus Ord] (preoccupied by a generic-level name in the insect order Coleoptera [Anisonyx Latreille, 1807]).
- Urocitellus Obolenskij, 1927, C. R. Acad. Leningrad:188. Type species: Spermophilus eversmanni Brandt, 1841 [= Urocitellus undulatus (Pallas, 1778)].

Content.—The delineation of this genus corresponds to the North American and northeastern Eurasian members of the subgenus Spermophilus as traditionally recognized (e.g., Hall 1981; Howell 1938; Thorington and Hoffmann 2005). We recognize 12 species within *Urocitellus*: *U. armatus* Kennicott, 1863; U. beldingi, Merriam, 1888; U. brunneus (A. H. Howell, 1928); U. canus Merriam, 1898; U. columbianus (Ord, 1815); U. elegans Kennicott, 1863; U. mollis Kennicott, 1863; U. parryii (Richardson, 1825); U. richardsonii (Sabine, 1822); U. townsendii Bachman, 1839; U. undulatus (Pallas, 1778); and U. washingtoni (A. H. Howell, 1938), with synonyms and subspecies as delineated by Thorington and Hoffmann (2005). Type localities, as given below, are cited largely based on the authority of Thorington and Hoffmann (2005), Hall (1981), Ognev (1947), and Howell (1938).

Urocitellus armatus (Kennicott, 1863). Proc. Acad. Nat. Sci. Phila., 15:158. Type locality: in the foothills of the Uinta Mountains, near Fort Bridger, [Uinta Co.] Wyo[ming].

Urocitellus beldingi (Merriam, 1888). Ann. N. Y. Acad. Sci., 4:317.

- U. b. beldingi (Merriam, 1888:317). Type locality: Donner, Placer Co., California.
- U. b. creber (Hall, 1940:59). Type locality: Reese River Valley, 7 mi. N Austin, Lander Co., Nevada.
- U. b. oregonus (Merriam, 1898:69). Type locality: Swan Lake Valley, Klamath Basin, Oregon.

Urocitellus brunneus (A. H. Howell, 1928). Proc. Biol. Soc. Wash., 41:211.

- U. b. brunneus (A. H. Howell, 1928:211). Type locality: New Meadows, Adams Co., Idaho.
- U. b. endemicus (Yensen, 1991:596). Type locality: Sand Hollow, 1 km E (up canyon from) OX Ranch headquarters; T9N, R4W, Sec. 7, NE 1/4; 5.6 km N, 5.0 km E Payette, elev. 750 m, Payette Co., Idaho.

Urocitellus canus (Merriam, 1898). Proc. Biol. Soc. Wash., 12:70. Type locality: Antelope, Wasco County, Oregon. [vigilis (Merriam, 1913) is a synonym.]

Urocitellus columbianus (Ord, 1815). In Guthrie, New Geogr., Hist., Coml. Grammar, Phila., 2nd ed., 2:292.

U. c. columbianus (Ord, 1815:292). Type locality: between the forks of the Clearwater and Kooskooskie rivers (Idaho Co., Idaho, USA). [albertae (J. A. Allen, 1903); brachiura (Rafinesque, 1817); and erythrogluteia (Richardson, 1829) are synonyms.]

U. c. ruficaudus (A. H. Howell, 1928:212). Type locality: Wallowa Lake, Wallowa Co., Oregon.

Urocitellus elegans (Kennicott, 1863). Proc. Acad. Nat. Sci. Phila., 15:158.

- U. e. aureus (Davis, 1939:177). Type locality: Double Springs, 16 mi. NE Dickey, Custer Co, Idaho.
- U. e. elegans (Kennicott, 1863:158). Type locality: Fort Bridger, [Uinta Co., Wyoming, USA].
- U. e. nevadensis (A. H. Howell, 1928:211). Type locality: Paradise, Humboldt Co., Nevada.

Urocitellus mollis (Kennicott, 1863). Proc. Acad. Nat. Sci. Phila., 15:157.

- U. m. artemesiae (Merriam, 1913:137). Type locality: Birch Creek, about 10 mi. S Nicholia, Idaho. [pessimus (Merriam, 1913) is a synonym.]
- U. m. idahoensis (Merriam, 1913:135). Type locality: Payette,
- U. m. mollis (Kennicott, 1863:157). Type locality: Camp Floyd [= Fairfield], Utah Co., Utah. [leurodon (Merriam, 1913); stephensi (Merriam, 1898); and washoensis (Merriam, 1913) are synonyms.]

Urocitellus parryii (Richardson, 1825). In Parry, Voy. Discovery Northwest Passage, Vol. 6, app. second voy., p. 316.

- U. p. ablusus (Osgood, 1903:25). Type locality: Nushagak, Alaska. [stonei (J. A. Allen, 1903) is a synonym.]
- U. p. kennicottii (Ross, 1861:434). Type locality; Fort Good Hope, Mackenzie [Northwest Territories, Canada]. [barrowensis (Merriam, 1900) and beringensis (Merriam, 1900) are synonyms.]
- U. p. kodiacensis (J. A. Allen, 1874:292). Type locality: Kodiak Island, Alaska.
- U. p. leucostictus (Brandt, 1844:379). Type locality: Okhotsk River, northeastern Siberia [Russia]. [buxtoni (J. A. Allen, 1903) and tschuktschorum (Chernyavskii, 1972) are synonyms.]
- U. p. lyratus (Hall and Gilmore, 1932:396). Type locality: Iviktook Lagoon, about 35 mi. NW Northeast Cape (Howell 1938:101), St. Lawrence Island, Bering Sea, Alaska.
- U. p. nebulicola (Osgood, 1903:26). Type locality: Nagai Island, Shumagin Islands, Alaska.
- U. p. osgoodi (Merriam, 1900:18). Type locality; Fort Yukon, Alaska.
- U. p. parryi (Richardson, 1825:316). Type locality: Five Hawser Bay, Lyon Inlet, Melville Peninsula [Hudson Bay, Nunavut Territories], Canada. [phaeognatha (Richardson, 1829) is a synonym.]
- U. p. plesius (Osgood, 1900:29). Type locality: Bennett City, head of Lake Bennett, British Columbia [Canada].
- U. p. stejnegeri (J. A. Allen, 1903:142). Type locality: near Petropavlovsk, Kamchatka [Russia]. [brunniceps (Kittlitz, 1858) [nomen nudum]; coriakorum (Portenko, 1963); and janensis (Ognev, 1937) are synonyms.]

Urocitellus richardsonii (Sabine, 1822). Trans. Linn. Soc. Lond., 13:589. Type locality: Carlton-House [Saskatchewan, Canada].

Urocitellus townsendii (Bachman, 1839). J. Acad. Nat. Sci. Phila., 8:61.

- *U. t. nancyae* (Nadler, 1968). Type locality: 5 mi. N Richland, Benton Co., Washington.
- U. t. townsendii (Bachman, 1839:61). Type locality: On the Columbia River, about 300 miles [483 km] above its mouth. Restricted by A. H. Howell (1938:60, 62) to west bank of Walla Walla River near confluence with Columbia River [near Wallula, Walla Walla Co., Washington, USA]. [yakimensis (Merriam, 1898) is a synonym.]

*Urocitellus undulatus* (Pallas, 1778). Nova Spec. Quad. Glir. Ord., p. 122.

- U. u. eversmanni (Brandt, 1841). Type locality: "In montibus Altaicus" [Altai Mountains, Russia–Kazakhstan–China– Mongolia border region]. [altaicus (Eversmann, 1841) is a synonym.]
- *U. u. jacutensis* (Brandt, 1844). Type locality: Yakutsk District, eastern Siberia [Russia].
- U. u. menzbieri (Ognev, 1937). Type locality: twenty-three kilometers from Blagoveschensk (near Ignatijevka), Upper Amur, eastern Siberia [Russia].
- U. u. stramineus (Obolenskij, 1927). Type locality: Near Leman Gegen, northwestern Mongolia.
- U. u. transbaikalicus (Obolenskij, 1927). Type locality: Lake Ivan, Transbaikalia [Russia]. [intercedens (Ognev, 1937) is a synonym.]
- U. u. undulatus (Pallas, 1778:122). Type locality: Selenga River valley (Buryat ASSR, Russia). [undulatum (Pallas, 1779) is a synonym.]

*Urocitellus washingtoni* (A. H. Howell, 1938). N. Am. Fauna, 56:69. Type locality: Touchet, Walla Walla Co., Wash[ington]. (USA). [*loringi* (A. H. Howell, 1938) is a synonym.]

*Etymology.*—The name *Urocitellus* is derived from the Latin *uro* for tail and *citellus* for ground squirrel (Jaeger 1955).

Diagnosis.—Species of Urocitellus lack the diagnostic pelage patterning or immediately discernible head-body to tail proportions that characterize members of the genera Ammospermophilus, Notocitellus, Callospermophilus, Otospermophilus, and Ictidomys, and differ from each of these genera in other ways described above. Species of Urocitellus are cranially smaller than species of Cynomys and Marmota, and differ consistently from those distinctive genera in cranial shape and color patterning (Howell 1938). The pelage is usually longer and less sleek than in most other ground squirrels. Most species of Urocitellus are much larger than species of Xerospermophilus, and have proportionally much smaller auditory bullae, longer and more parallel-sided rostra, longer postorbital processes, and more gracile incisors compared to members of that genus (Figs. 12 and 15). Species of Urocitellus can be distinguished from species of Poliocitellus in having a proportionally broader braincase and zygomata, better-developed postorbital processes, shorter incisive foramina, a less reduced P3, shorter and more parallelsided rostra, more gracile incisors, and a more laterally elongate meatal portion of the auditory bulla (Fig. 12). Species of Urocitellus are morphologically most similar to species of Spermophilus (sensu stricto), which they resemble especially in external morphology—a resemblance attested by their traditional classification within the same subgenus (e.g., Hall 1981; Howell 1938; Thorington and Hoffmann 2005). Nevertheless, species of Urocitellus can be reliably diagnosed against species of Spermophilus by a suite of craniometric and qualitative cranial distinctions: in *Urocitellus* (compared to *Spermophilus*), the interorbital width is proportionally wider, the larger cheek teeth (i.e., molars and P4) are proportionally less massive but P3 is proportionally heavier, the inflated portion of the auditory bulla is proportionally smaller but the meatal portion is more expansive laterally (i.e., forming a more elongate tube), the mesopterygoid fossa is not distinctively narrowed, and the upper incisor enamel is more distinctly orange (whitish to very pale yellow in Spermophilus; Fig. 12), among other distinctions (see "Diagnosis" of Spermophilus, above; Fig. 12). Many of these key differences are reflected in the clear multivariate discrimination between Urocitellus and Spermophilus in our craniometric analyses (Fig. 5).

*Distribution.—Urocitellus* is disjunctly distributed in central and northeastern Asia, in far northern North America, and in southern Canada and the western contiguous United States (Fig. 13).

The distribution of the "columbianus species-group" (see below) encompasses much of western North America west of the Mississippi and north of Mexico, as well as Canada, Alaska, and eastern Eurasia at higher latitudes (Fig. 13). U. undulatus is the only member of this genus that is exclusively Eurasian in distribution, ranging through eastern Kazakhstan, southern Siberia, Transbaikalia (Russia), and northern Mongolia to the provinces of Heilungjiang and Xinjiang in China. U. parryii is Holarctic in distribution, extending from northeastern Russia through northwestern Alaska to northwestern Canada. The distribution of *U. columbianus* extends from southeastern British Columbia and western Alberta in Canada south to northeastern Oregon, central Idaho, and central Montana in the United States. U. richardsonii occurs in the northern Great Plains in southern Alberta, Saskatchewan, and Manitoba in Canada south into Montana, North Dakota, northeastern South Dakota, western Minnesota, and northwestern Iowa in the United States. U. elegans extends from southeastern Oregon, southern Idaho, southwestern Montana, and northeastern Nevada, south to central Colorado and western Nebraska. U. armatus ranges from south-central Utah to southern Montana and southeastern Idaho to western Wyoming. U. beldingi occurs from eastern Oregon and southwestern Idaho south to northeastern California, and east to northern Nevada and northwestern Utah.

The distribution of the "townsendii species-group" (see below) is centered in the intermountain west, including the Great Basin, Snake River Plain, and the Columbia Plateau and Basin. It encompasses primarily the states of Washington, Oregon, Idaho, Nevada, and Utah, extending marginally into eastern California (Hall 1981; Thorington and Hoffmann 2005; Yensen 1991). *U. townsendii* occurs in southeastern Washington. *U. washingtoni* is found in southeastern Washington and northeastern Oregon. *U. mollis* occurs in in southeastern

**TABLE 4.**—Recognized species within the 8 genera of ground squirrels previously included within the genus *Spermophilus* (sensu lato).

Scientific name	Common name
Genus Notocitellus	Tropical ground squirrels
N. adocetus N. annulatus	Tropical ground squirrel Ring-tailed ground squirrel
Genus Otospermophilus	Rock squirrels
O. atricapillus	Baja California rock squirrel
O. beecheyi	California ground squirrel
O. variegatus	Rock squirrel
Genus Callospermophilus	Golden-mantled ground squirrels
C. lateralis	Golden-mantled ground squirrel
C. madrensis	Sierra Madre ground squirrel
C. saturatus	Cascade golden-mantled ground squirre
Genus Spermophilus	Old World ground squirrels
S. alashanicus	Alashan ground squirrel
S. brevicauda	Brandt's ground squirrel
S. citellus	European ground squirrel
S. dauricus	Daurian ground squirrel
S. erythrogenys	Red-cheeked ground squirrel
S. fulvus	Yellow ground squirrel Russet ground squirrel
S. major S. pallidicauda	Pallid ground squirrel
S. pygmaeus	Little ground squirrel
S. ralli	Tien Shan ground squirrel
S. relictus	Relict ground squirrel
S. suslicus	Speckled ground squirrel
S. taurensis	Taurus ground squirrel
S. xanthoprymnus	Asia Minor ground squirrel
Genus Ictidomys	Lined ground squirrels
I. mexicanus	Mexican ground squirrel
I. parvidens	Rio Grande ground squirrel
I. tridemcemlineatus	Thirteen-lined ground squirrel
Genus Poliocitellus	Franklin's ground squirrels
P. franklinii	Franklin's ground squirrel
Genus Xerospermophilus	Pygmy ground squirrels
X. mohavensis	Mohave ground squirrel
X. perotensis	Perote ground squirrel
X. spilosoma	Spotted ground squirrel
X. tereticaudus	Round-tailed ground squirrel
Genus Urocitellus	Holarctic ground squirrels
U. armatus	Uinta ground squirrel
U. beldingi	Belding's ground squirrel
U. brunneus	Idaho ground squirrel
U. canus	Merriam's ground squirrel
U. columbianus U. elegans	Columbian ground squirrel
U. elegans U. mollis	Wyoming ground squirrel Piute ground squirrel
U. moitis U. parryii	Arctic ground squirrel
U. richardsonii	Richardson's ground squirrel
U. townsendii	Townsend's ground squirre
U. undulatus	Long-tailed ground squirrel
U. washingtoni	Washington ground squirrel

Oregon and western Idaho, extending southward through most of Nevada, east-central California, and western Utah. *U. canus* ranges from central Oregon to extreme west-central Idaho and northwestern Nevada. *U. brunneus* has the smallest range of

any ground squirrel, comprising multiple populations isolated by habitat fragmentation in west-central Idaho.

Cytogenetics.—Karyotypes have been reported for all species in the genus (Liapunova and Vorontsov 1970; Nadler 1966a; Nadler et al. 1973, 1984; Yensen and Sherman 1997):  $U.\ beldingi\ (2N=30;\ FN=56),\ U.\ columbianus\ (2N=32;\ FN=60),\ U.\ elegans\ (2N=34;\ FN=64),\ U.\ armatus\ (2N=34;\ FN=64),\ U.\ parryii\ (2N=34;\ FN=68),\ U.\ richardsonii\ (2N=36;\ FN=64),\ U.\ washingtoni\ (2N=36;\ FN=66),\ U.\ townsendii\ (2N=36;\ FN=68),\ U.\ brunneus\ (2N=38;\ FN=66),\ U.\ mollis\ (2N=38;\ FN=66),\ and\ U.\ canus\ (2N=46;\ FN=66).$ 

Ecology.—Urocitellus occupies a variety of montane and steppe habitats in northern North America, with 1 Holarctic species (*U. parryii*) and 1 restricted to Eurasia (*U. undulatus*). U. undulatus occurs in thinly wooded savannahs and grassy steppes bordering the Gobi Desert, and northward from there it occupies bushy terrain among oak and beech groves, alpine meadows, and riparian areas (Ognev 1947). *U. parryii* inhabits arctic montane and tundra habitats farther north than any other ground squirrel (Iwen 1999). U. beldingi is a colonial species and is generally considered to be a high-elevation species common in the central Sierra Mountains (Bachman 1999; Jenkins and Eshelman 1984). U. columbianus also is colonial and lives in a variety of habitats including alpine meadows, mountain slopes, and agricultural lands (Elliott and Flinders 1991). Colonies inhabit alpine meadows and can be observed along roadsides and cultivated land where soil conditions are appropriate (Elliott 1999). U. brunneus is patchily distributed in mountain meadows and habitats dominated by sagebrush and bunch grasses (Yensen and Sherman 1997, 1999). U. richardsonii inhabits shortgrass prairies in south-central Canada and the adjacent north-central United States (Durrant and Hansen 1954; Michener 1999; Michener and Koeppl 1985). *U. elegans* is a colonial species limited by *U. armatus* to sagebrush and grass-covered valleys and foothills where the ranges of these 2 species overlap in Montana and Idaho (Zegers 1984). U. elegans is also found living in brushy and grasscovered areas of northern Nevada (Smith 1999). U. armatus inhabits sagebrush and grassy mountain meadows in Montana, Wyoming, Utah, and Idaho (Davis 1939; Eshelman and Sonnemann 2000; Yensen 1999b). U. washingtoni lives in perennial grassland habitats at low elevation in the Columbia River basin in southeastern Washington and northeastern Oregon (Rickart and Yensen 1991; Yensen 1999a). U. townsendii is typically found in sagebrush and agricultural habitats within its range (Rickart 1987, 1999c). U. canus occurs in sagebrush, juniper, and greasewood habitats, in grasslands and pastures, and in agricultural lands (Rickart 1999a). U. mollis is widely distributed throughout the Great Basin and along the Snake River in Idaho in desert and sagebrush habitats (Rickart 1999b).

Comments.—Morphological considerations (Bryant 1945; Davis 1939; Howell 1938), chromosomal complements (Liapunova and Vorontsov 1970; Nadler 1966a; Yensen and Sherman 1997), and some molecular analyses (Fig. 2; Harrison et al. 2003; Herron et al. 2004) suggest that there are 2

distinctive species-groups within Urocitellus: the larger (HBL = 217–495 mm), long-footed (HF = 40–68 mm), proportionally longer-tailed species (32-46% of HBL) of the "columbianus species-group" (2N = 30-36), including *U. parryii*, *U.* columbianus, U. undulatus, U. elegans, U. richardsonii, U. armatus, and U. beldingi (Fig. 16: 1-7); and the smaller (HBL = 167-271 mm), short-footed (HF = 27-39 mm),proportionally shorter-tailed (23–32% of HBL) members of the "townsendii species-group" (2N = 36-46), incorporating U. washingtoni, U. townsendii, U. mollis, U. brunneus, and U. canus (Fig. 16: 8-12). These groups are sometimes referred to as the "big-eared ground squirrels" and "small-eared ground squirrels," respectively (Davis 1939; Nadler 1966a; Robinson and Hoffmann 1975). Should additional molecular comparisons confirm their trenchant divergence and respective monophyly, in the future it may be worthwhile to classify these speciesgroups in distinct subgenera (there is currently no available generic-level name for the "townsendii species-group").

### **DISCUSSION**

The revision of generic boundaries for Holarctic ground squirrels (Table 4) better illustrates evolutionary relationships above the species level, and should set the scene for new avenues of research in ground squirrel comparative biology. The various North American and Eurasian ground squirrel genera differ in their geographic distributions, habitat associations, and in salient morphological aspects such as body size, skull conformation, limb and tail proportions, and mammary number, all of which pose standing questions about their differential biology. This new classificatory framework encourages fresh reviews to portray ground squirrel comparative biology in the light of these revised boundaries, including aspects of fossil history and nomenclature, and dating of divergence events (Black 1963, 1972; Goodwin and Hayes 1994; Harrison et al. 2003); anatomy and physiology (Bryant 1945, Hudson and Deavers 1973, 1976; Iwaniuk 2001; Miller et al. 1989; Russell et al. 2001); reproductive biology (Hayssen 2008a, 2008b; Mandier and Gouat 1996; Millesi et al. 1998, 1999; Moore 1961); behavioral and evolutionary ecology (Armitage 1981; Blumstein and Armitage 1998; Hare and Murie 2007; Livoreil and Baudoin 1996; Murie and Michener 1984; Yahyaoui et al. 1995); and conservation biology and management (Van Horne 2007)—tasks well beyond the scope of our cursory overview.

Our efforts in this paper have been focused on delineating a generic-level taxonomy of ground squirrels in the tribe Marmotini consistent with the evolutionary history of the group and establishing an appropriate nomenclature applicable to generic-level clades. We note that a great deal of systematic revisionary work on the tribe Marmotini is still needed. Higher-level relationships among genera remain to be conclusively established with solid resolution (Fig. 2), a goal probably best approached with studies of nuclear DNA sequence data. Species boundaries in some genera (especially *Spermophilus* and *Urocitellus*) require further detailed consideration, ideally combining morphological, cytogenetic, and mitochondrial and

nuclear sequence data to demonstrate or reject reproductive isolation between nominal taxa that are closely related or difficult to distinguish.

Finally, renewed attention should be focused on the applicability of ground squirrel subspecies categorizations. Although subspecies are commonly and formally employed to characterize geographic variation in most genera (e.g., Ellerman and Morrison-Scott 1966; Hall 1981; Howell 1938; Ognev 1947; Thorington and Hoffmann 2005), detailed morphological and genetic studies are needed to evaluate whether currently recognized trinomial distinctions profitably characterize salient and consistent patterns of geographic variation among ground squirrels. We hope that our revision will set the stage for tackling these and other problems with renewed vigor.

#### **ACKNOWLEDGMENTS**

This paper is dedicated to our friend and colleague Robert S. Hoffmann. We gratefully acknowledge the logistical support, collection access, and advice provided by staff and researchers in the Division of Mammals at USNM, including R. Hoffmann, R. Thorington, S. Peurach, R. Fisher, L. Gordon, C. Ludwig, H. Kafka, J. Whatton, J. Jacobs, D. Schmidt, A. Gardner, M. Carleton, L. Emmons, J. Mead, and C. Potter. We also thank M. Herron and an anonymous reviewer for helpful reviews of our manuscript, J. Matson for helpful discussion, and B. Gunnell, E. Robinson, M. Wells, and J. van Veldhuizen for assistance in recurating the USNM ground squirrel collection. This project was supported by a Postdoctoral Fellowship from the Smithsonian Institution to KMH and funding from Colby College and the Oak Foundation provided to FRC during a sabbatical leave.

#### LITERATURE CITED

ALLEN, J. A. 1877. Sciuridae. Pp. 631–940 in Monographs of North American Rodentia (E. Coues and J. A. Allen). United States Geological Survey of the Territories, Government Printing Office, Washington, D.C.

ALLEN, J. A. 1895. Descriptions of new American mammals. Bulletin of the American Museum of Natural History 7:327–340.

ALVAREZ-CASTAÑEDA, S. T. 2007. Systematics of the antelope ground squirrel (*Ammospermophilus*) from islands adjacent to the Baja California peninsula. Journal of Mammalogy 88:1160–1169.

ALVAREZ-CASTAÑEDA, S. T., G. ARNAUD, AND E. YENSEN. 1996. Spermophilus atricapillus. Mammalian Species 521:1–3.

Amori, G., and S. Gippoliti. 2001. Identifying priority ecoregions for rodent conservation at the genus level. Oryx 35:158–165.

ARAGÓN, E. 2005. Spermophilus spilosoma Bennett, 1833. Pp. 569–570 in Los mamíferos silvestres de México (G. Ceballos and G. Oliva, coords.). Comísion Nacional para el Conocimiento y Uso de la Biodiversidad, y Fondo de Cultura Económica, México, Distrito Federal, México.

ARMITAGE, K. B. 1981. Sociality as a life-history tactic of ground-squirrels. Oecologia 48:36–49.

Armstrong, D. M. 1999. Golden-mantled ground squirrel, *Spermophilus lateralis*. Pp. 420–422 in The Smithsonian book of North American mammals (D. E. Wilson and S. Ruff, eds.). Smithsonian Institution Press, Washington, D.C.

Arslan, A. 2005. Cytogenetic studies on *Spermophilus xanthoprymnus* (Rodentia: Sciuridae) in central Anatolia. Folia Zoologica 54:278–284.

- Bachman, G. 1999. Belding's ground squirrel, *Spermophilus beldingi*. Pp. 411–413 in The Smithsonian book of North American mammals (D. E. Wilson and S. Ruff, eds.). Smithsonian Institution Press, Washington, D.C.
- Bartels, M. A., and D. P. Thompson. 1993. *Spermophilus lateralis*. Mammalian Species 440:1–8.
- Best, T. L. 1995a. *Spermophilus adocetus*. Mammalian Species 504:1–4.
- Best, T. L. 1995b. Spermophilus annulatus. Mammalian Species 508:1-4.
- Best, T. L. 1995c. *Spermophilus mohavensis*. Mammalian Species 509:1–7.
- Best, T. L., and G. Ceballos. 1995. Spermophilus perotensis. Mammalian Species 507:1–3.
- Best, T. L., and H. H. Thomas. 1991. *Spermophilus madrensis*. Mammalian Species 378:1–2.
- Bezuidenhout, A. J., and H. E. Evans. 2005. Anatomy of the woodchuck (*Marmota monax*). Special Publication 13, The American Society of Mammalogists.
- BIRNEY, E. C., AND H. H. GENOWAYS. 1973. Chromosomes of *Spermophilus adocetus* (Mammalia: Sciuridae), with comments on the subgeneric affinities of the species. Experientia 29:228–229.
- BLACK, C. C. 1963. A review of North American Tertiary Sciuridae. Bulletin of the Museum of Comparative Zoology 130: 113–248.
- BLACK, C. C. 1972. Holarctic evolution and dispersal of squirrels (Rodentia: Sciuridae). Evolutionary Biology 6:305–322.
- Blumstein, D. T., and K. B. Armitage. 1998. Life history consequences of social complexity: a comparative study of ground-dwelling sciurids. Behavioral Ecology 9:8–19.
- BOTELLO, F., P. ILLOLDI-RANGEL, M. LINAJE, AND V. SÁNCHEZ-CORDERO. 2007. New record of the rock squirrel (*Spermophilus variegatus*) in the state of Oaxaca, Mexico. Southwestern Naturalist 52: 326–328.
- Brandt, J. F. 1844 [1843]. Observations sur les différentes espèces de sousliks de Russie, suivies de remarques sur l'arrangement et la distribution géographique du genre *Spermophilus*, ansé que sur la classification de la familie des ecureuils (Sciurina) en général. Bulletin Scientifique l'Académie Impériale des Sciences de Saint-Pétersburg, 1844:col. 357–382.
- Bryant, M. D. 1945. Phylogeny of Nearctic Sciuridae. American Midland Naturalist 33:257–390.
- CASTILLO, R. A. 2005. Spermophilus tereticaudus Baird, 1858. Pp. 572–573 in Los mamíferos silvestres de México (G. Ceballos and G. Oliva, coords.). Comísion Nacional para el Conocimiento y Uso de la Biodiversidad, y Fondo de Cultura Económica, México, Distrito Federal, México.
- Castro Arellano, I., and G. Ceballos. 2005. Spermophilus atricapillus W. E. Bryant, 1889. Pp. 561–562 in Los mamíferos silvestres de México (G. Ceballos and G. Oliva, coords.). Comísion Nacional para el Conocimiento y Uso de la Biodiversidad, y Fondo de Cultura Económica, México, Distrito Federal, México.
- Cole, R. E., and G. J. North. 1999. California ground squirrel, *Spermophilus beecheyi*. Pp. 409–411 in The Smithsonian book of North American mammals (D. E. Wilson and S. Ruff, eds.). Smithsonian Institution Press, Washington, D.C.
- CORBET, G. B. 1978. The mammals of the Palearctic region: a taxonomic review. Trustees of the British Museum (Natural History), London, United Kingdom.

- COTHRAN, E. G. 1983. Morphologic relationships of the hybridizing ground squirrels *Spermophilus mexicanus* and *S. tridecemlineatus*. Journal of Mammalogy 64:591–602.
- COTHRAN, E. G., AND R. L. HONEYCUTT. 1984. Chromosomal differentiation of hybridizing ground squirrels (*Spermophilus mexicanus* and *S. tridecemlineatus*). Journal of Mammalogy 65:118–122.
- COTHRAN, E. G., E. G. ZIMMERMAN, AND C. F. NADLER. 1977. Genic differentiation and evolution in the ground squirrel subgenus *Ictidomys* (genus *Spermophilus*). Journal of Mammalogy 58: 610–622.
- CUVIER, F. 1825. Des dents des mammifères, considérées comme caractères zoologiques. F. G. Levrault, Le Normant, Paris and Strasbourg, France.
- DAVIS, W. B. 1939. The recent mammals of Idaho. Caxton Printers, Caldwell, Idaho.
- Denisov, V. P. 1961. Relationship of *Citellus pygmaeus* Pall. and *C. suslica* Güld. on the junction of their ranges. Zoologicheskii Zhurnal 40:1086–1089.
- Denisov, V. P., and N. I. Smirnova. 1976. Immunological relationships of sousliks genus *Citellus* in the Povolgje Region. Acta Theriologica 21:267–278.
- Durrant, S. D., and R. M. Hansen. 1954. Distribution patterns and phylogeny of some western ground squirrels. Systematic Zoology 3:82–85.
- ELLERMAN, J. R., AND T. C. S. MORRISON-SCOTT. 1966. Checklist of Palearctic and Indian mammals, 1758–1946. 2nd ed. Trustees of the British Museum (Natural History), London, United Kingdom.
- ELLIOTT, C. L. 1999. Columbian ground squirrel, *Spermophilus columbianus*. Pp. 416–417 in The Smithsonian book of North American mammals (D. E. Wilson and S. Ruff, eds.). Smithsonian Institution Press, Washington, D.C.
- ELLIOTT, C. L., AND J. T. FLINDERS. 1991. Spermophilus columbianus. Mammalian Species 372:1–9.
- Ermakov, O. A., Et al. 2006. Molecular genetic and palaeoecological arguments for conspecificity of little (*Spermophilus pygmaeus*) and Caucasian Mountain (*S. musicus*) ground squirrels. Zoologichesky Zhurnal 85:1474–1483.
- ERNEST, K. A. 1999. Round-tailed ground squirrel, *Spermophilus tereticaudus*. Pp. 434–435 in The Smithsonian book of North American mammals (D. E. Wilson and S. Ruff, eds.). Smithsonian Institution Press, Washington, D.C.
- Ernest, K. A., and M. A. Mares. 1987. *Spermophilus tereticaudus*. Mammalian Species 274:1–9.
- ESHELMAN, B. D., AND C. S. SONNEMANN. 2000. Spermophilus armatus. Mammalian Species 637:1–6.
- Gerber, J. D., and E. C. Birney. 1968. Immunological comparisons of four subgenera of ground squirrels. Systematic Zoology 17:413–416.
- GIBOULET, O., P. CHEVRET, R. RAMOUSSE, AND F. CATZEFLIS. 1997. DNA–DNA hybridization evidence for the recent origin of marmots and ground squirrels (Rodentia: Sciuridae). Journal of Mammalian Evolution 4:271–284.
- Goodwin, H. T., and F. E. Hayes. 1994. Morphologically derived ground-squirrels from the Borchers Local Fauna, Meade County, Kansas, with a redescription of *Spermophilus cragini*. Journal of Vertebrate Paleontology 14:278–291.
- GRELLE, C. E. V. 2002. Is higher-taxon analysis an useful surrogate of species richness in studies of neotropical mammal diversity? Biological Conservation 108:101–106.
- GRINNELL, J. 1933. Review of the Recent mammal fauna of California. University of California Publications in Zoology 40:71–234.

- Grinnell, J., and J. Dixon. 1918. Natural history of the ground squirrels of California. Monthly Bulletin of the California State Commission on Horticulture 7:597–708.
- Gromov, I. G., D. I. Bibikov, N. I. Kalabukhov, and M. N. Meier. 1965. Nazemniebelich'I (Marmotinae). Fauna USSR, mammals. Vol. 3. No. 2. Nauka, Moscow and Leningrad. [Nazemnie belich'i (Marmotinae). Nauka, Moscow, Russia 3:216–218.]
- Groves, G., E. Yensen, and E. B. Hart. 1988. First specimen records of the rock squirrel (*Spermophilus variegatus*) in Idaho. Murrelet 69:50–53.
- GÜNDÜZ, İ., M. JAAROLA, C. TEZ, C. YENIYURT, P. D. POLLY, AND J. B. SEARLE. 2007a. Multigenic and morphometric differentiation of ground squirrels (*Spermophilus*, Scuiridae, Rodentia) in Turkey, with a description of a new species. Molecular Phylogenetics and Evolution 43:916–935.
- GÜNDÜZ, İ., M. JAAROLA, C. TEZ, C. YENIYURT, P. D. POLLY, AND J. B. SEARLE. 2007b. *Spermophilus torosensis* Ozkurt et al., 2007 (Sciuridae, Rodentia) is a subjective junior synonym of *Spermophilus taurensis* Gunduz et al., 2007, a newly described ground squirrel from the Taurus Mountains of southern Turkey. Zootaxa 1663:67–68.
- HAFNER, D. J. 1992. Speciation and persistence of a contact zone in Mojave Desert ground squirrels, subgenus *Xerospermophilus*. Journal of Mammalogy 73:770–778.
- HAFNER, D. J. 1999. Mohave ground squirrel, Spermophilus mohavensis.
   Pp. 423–424 in The Smithsonian book of North American mammals (D. E. Wilson and S. Ruff, eds.).
   Smithsonian Institution Press, Washington, D.C.
- HAFNER, D. J., AND T. L. YATES. 1983. Systematic status of the Mojave ground squirrel, *Spermophilus mohavensis* (subgenus *Xerospermo-philus*). Journal of Mammalogy 64:397–404.
- HALL, E. R. 1981. The mammals of North America. 2 Vols. John Wiley and Sons, New York.
- HALL, E. R., AND K. R. KELSON. 1959. The mammals of North America. 2 Vols. Ronald Press Company, New York.
- HARE, J. F., AND J. O. MURIE. 2007. Ecology, kinship, and ground squirrel sociality. Pp. 345–355 in Rodent societies: an ecological and evolutionary perspective (J. O. Wolff and P. W. Sherman, eds.). University of Chicago Press, Chicago, Illinois.
- HARRISON, R. G., S. M. BOGDANOWICZ, R. S. HOFFMANN, E. YENSEN, AND P. W. SHERMAN. 2003. Phylogeny and evolutionary history of the ground squirrels (Rodentia: Marmotinae). Journal of Mammalian Evolution 10:249–276.
- HAYSSEN, V. 2008a. Reproductive effort in squirrels: ecological, phylogenetic, allometric, and latitudinal patterns. Journal of Mammalogy 89:582–606.
- HAYSSEN, V. 2008b. Reproduction within marmotine ground squirrels (Sciuridae, Xerinae, Marmotini): patterns among genera. Journal of Mammalogy 89:607–616.
- HELGEN, K. M. 2003. Major mammalian clades: a review under consideration of molecular and palaeontological evidence. Mammalian Biology 68:1–15.
- HERRON, M. D., T. A. CASTOE, AND C. L. PARKINSON. 2004. Sciurid phylogeny and the paraphyly of Holarctic ground squirrels (*Spermophilus*). Molecular Phylogenetics and Evolution 31:1015–1030.
- Hershkovitz, P. 1949. Status of names credited to Oken, 1816. Journal of Mammalogy 30:289–301.
- HOFFMANN, R. S., C. G. ANDERSON, R. W. THORINGTON, JR., AND L. R. HEANEY. 1993. Family Sciuridae. Pp. 419–465 in Mammal species of the world: a taxonomic and geographic reference (D. E. Wilson and D. M. Reeder, eds.). 2nd ed. Smithsonian Institution Press, Washington, D.C.

- HOFFMANN, R. S., AND A. T. SMITH. 2008. Family Sciuridae. Pp. 172–195 in Mammals of China (A. T. Smith and Yan Xie, eds.). Princeton University Press, Princeton, New Jersey.
- Howell, A. H. 1938. Revision of the North American ground squirrels with a classification of the North American Sciuridae. North American Fauna 56:1–256.
- HUDSON, J. W., AND D. R. DEAVERS. 1973. Thermoregulation at high ambient temperatures of six species of ground squirrels (*Spermophilus* spp.) from different habitats. Physiological Zoology 46:95–109.
- HUDSON, J. W., AND D. R. DEAVERS. 1976. Thyroid function and basal metabolism in ground squirrels, *Ammospermophilus leucurus* and *Spermophilus* spp. Physiological Zoology 49:425– 444.
- International Commission on Zoological Nomenclature. 1956. Opinion 417. Rejection for nomenclatorial purposes of volume 3 (Zoologie) of the work by Lorenz Oken entitled Okens Lehrbuch der Naturgeschichte published in 1815–1816. Opinions and Declarations Rendered by the International Commission on Zoological Nomenclature 14:1–42.
- IWANIUK, A. N. 2001. Interspecific variation in sexual dimorphism in brain size in Nearctic ground squirrels (*Spermophilus* spp.). Canadian Journal of Zoology 79:759–765.
- IWEN, F. 1999. Arctic ground squirrel, *Spermophilus parryii*. Pp. 427–429 in The Smithsonian book of North American mammals
  (D. E. Wilson and S. Ruff, eds.). Smithsonian Institution Press, Washington, D.C.
- JAEGER, E. C. 1955. A source-book of biological names and terms. 3rd ed. Charles C. Thomas, Springfield, Illinois.
- Jansa, S. A., and M. Weksler. 2004. Phylogeny of muroid rodents: relationships within and among major lineages as determined by IRBP gene sequences. Molecular Phylogenetics and Evolution 31:256–276.
- JENKINS, S. H., AND B. D. ESHELMAN. 1984. Spermophilus beldingi. Mammalian Species 221:1–8.
- Leung, M. C., and K. M. Cheng. 1997. The distribution of the Cascade mantled ground squirrel, *Spermophilus saturatus*, in British Columbia. Canadian Field-Naturalist 111:365–375.
- LIAPUNOVA, E. A., AND N. N. VORONTSOV. 1970. Chromosomes and some issues of the evolution of the ground squirrel genus *Citellus* (Rodentia: Sciuridae). Experientia 26:1033–1038.
- LINSDALE, J. M. 1938. Environmental responses of vertebrates in the Great Basin. American Midland Naturalist 19:1–206.
- LINSDALE, J. M. 1946. The California ground squirrel: a record of observations made on the Hastings Natural History Reservation. University of California Press, Berkeley.
- LIVOREIL, B., AND C. BAUDOIN. 1996. Differences in food hoarding behaviour in two species of ground squirrels *Spermophilus tridecemlineatus* and *S. spilosoma*. Ethology Ecology and Evolution 8:199–205.
- Losa Salas, C. A. 2005. Spermophilus beecheyi (Richardson, 1829).
  Pp. 563–564 in Los mamíferos silvestres de México (G. Ceballos and G. Oliva, coords.). Comísion Nacional para el Conocimiento y Uso de la Biodiversidad, y Fondo de Cultura Económica, México, Distrito Federal, México.
- MANDIER, V., AND P. GOUAT. 1996. A laboratory study of social behaviour of pairs of females during the reproductive season in *Spermophilus spilosoma* and *Spermophilus mexicanus*. Behavioural Processes 37:125–136.
- Martino, V., and E. Martino. 1940. Preliminary notes on five new mammals from Yugoslavia. Annals and Magazine of Natural History, Series 5, 11:493–498.

- McKenna, M. C., and S. K. Bell. 1997. Classification of mammals above the species level. Columbia University Press, New York.
- MEARNS, E. A. 1896. Preliminary diagnoses of new mammals from the Mexican border of the United States. Proceedings of the United States National Museum 18:443–447.
- Mercer, J. M., and V. L. Roth. 2005. The effects of Cenozoic global change on squirrel phylogeny. Science 299:1568–1572.
- MERRIAM, C. H. 1892. The geographic distribution of life in North America with special reference to the Mammalia. Proceedings of the Biological Society of Washington 7:1–64.
- MERRIAM, C. H. 1897. Notes on the chipmunks of the genus *Eutamias* occurring west of the east base of the Cascade–Sierra system, with descriptions of new forms. Proceedings of the Biological Society of Washington 11:189–212.
- Merriam, C. H. 1905. Two new chipmunks from Colorado and Arizona. Proceedings of the Biological Society of Washington 18:163–166.
- MICHENER, G. R. 1999. Richardson's ground squirrel, *Spermophilus richardsoni*. Pp. 429–431 in The Smithsonian book of North American Mammals (D. E. Wilson and S. Ruff, eds.). Smithsonian Institution Press, Washington, D.C.
- MICHENER, G. R., AND J. W. KOEPPL. 1985. Spermophilus richardsonii. Mammalian Species 243:1–8.
- MILLER, B. J., H. J. HARLOW, AND D. N. WALKER. 1989. Morphological differences in appendicular skeletons of *Spermophilus tridecemli*neatus, *Spermophilus elegans*, and *Spermophilus armatus*. Southwestern Naturalist 34:302–304.
- MILLER, G. S., Jr. 1924. List of North American Recent mammals, 1923. Bulletin of the United States National Museum 128:i–xvi, 1–673.
- MILLER, G. S., JR., AND R. KELLOGG. 1955. List of North American Recent mammals. Bulletin of the United States National Museum 206:i–xii,1–954.
- MILLESI, E., S. HUBER, J. DITTAMI, I. HOFFMANN, AND S. DAAN. 1998. Parameters of mating effort and success in male European ground squirrels, *Spermophilus citellus*. Ethology 104: 298–313.
- MILLESI, E., S. HUBER, L. G. EVANS, AND J. P. DITTAMI. 1999. Reproductive decisions in female European ground squirrels: factors affecting reproductive output and maternal investment. Ethology 105:163–175.
- MOORE, J. C. 1959. Relationships among living squirrels of the Sciuridae. Bulletin of the American Museum of Natural History 118:153–206.
- Moore, J. C. 1961. Geographic variation in some reproductive characteristics of diurnal squirrels. Bulletin of the American Museum of Natural History 122:1–32.
- MURIE, J. O. 1999. Franklin's ground squirrel, *Spermophilus franklinii*. Pp. 419–420 in The Smithsonian book of North American Mammals (D. E. Wilson and S. Ruff, eds.). Smithsonian Institution Press, Washington, D.C.
- MURIE, J. O., AND G. R. MICHENER (EDS.). 1984. The biology of ground-dwelling squirrels. University of Nebraska Press, Lincoln.
- NADLER, C. F. 1962. Chromosome studies in certain subgenera of Spermophilus. Proceedings of the Society of Experimental Biology and Medicine 110:785–788.
- Nadler, C. F. 1966a. Chromosomes and systematics of American ground squirrels of the subgenus *Spermophilus*. Journal of Mammalogy 47:579–596.
- Nadler, C. F. 1966b. Chromosomes of *Spermophilus franklinii* and taxonomy of the ground squirrel genus *Spermophilus*. Systematic Zoology 15:199–206.

- Nadler, C. F., and C. E. Hughes. 1966. Chromosomes and taxonomy of the ground squirrel subgenus *Ictidomys*. Journal of Mammalogy 47:46–53.
- Nadler, C. F., E. I. Lyapunova, R. S. Hoffmann, N. N. Vorontsov, L. L. Shaitorova, and Y. M. Borisov. 1984. Chromosomal evolution in Holarctic ground squirrels. II. Giemsa band homologies of chromosomes, and the tempo of evolution. Zeitschrift für Säugetierkunde 49:78–90.
- Nadler, C. F., L. W. Turner, R. S. Hoffmann, and L. Deutsch. 1973. Chromosomes and Giemsa-bands of the Idaho spotted ground squirrels, *Spermophilus brunneus* (Howell). Experientia 29: 893–894.
- Nelson, E. W. 1898. What is *Sciurus variegatus* Erxleben? Science (New Series) 8:897–898.
- NIKOL'SKII, A. A., O. A. ERMAKOV, AND S. V. TITOV. 2007. Geographical variability of the little ground squirrel (*Spermophilus pygmaeus*): a bioacoustic analysis. Zoologichesky Zhurnal 86:1379–1388.
- Oaks, E. C., P. J. Young, G. L. Kirkland, Jr., and D. F. Schmidt. 1987. *Spermophilus variegatus*. Mammalian Species 272: 1–8.
- OBOLENSKIJ, S. 1927. A preliminary review of the palaearctic sousliks (*Citellus* and *Spermophilopsis*). Comptes Rendus de l'Academie des Sciences de l'URSS, A 12:188–193.
- Ogney, S. I. 1947. Mammals of the U.S.S.R. and adjacent countries. Vol. V. Rodents. Published for the Smithsonian Institution and the National Science Foundation, Washington, D.C., by the Israel Program for Scientific Translations, Jerusalem (English translation published 1963).
- OKEN, L. 1815–1816. Lehrbuch der Naturgeschichte, Zoologie. August Schmid und Comp, Jena, Germany. Vol. 3.
- OSTROFF, A. C., AND E. J. FINCK. 2003. *Spermophilus franklinii*. Mammalian Species 724:1–5.
- OZKURT, S. O., ET AL. 2007. Taxonomic status of the genus *Spermophilus* (Mammalia: Rodentia) in Turkey and Iran with description of a new species. Zootaxa 1529:1–15.
- Palmer, T. S. 1904. Index generum mammalium: a list of the genera and families of mammals. North American Fauna 23:1–984.
- Preble, E. A. 1908. A biological investigation of the Athabaska–Mackenzie region. North American Fauna 27:1–574.
- RICKART, E. A. 1987. Spermophilus townsendii. Mammalian Species 268:1–6.
- RICKART, E. A. 1999a. Merriam's ground squirrel, *Spermophilus canus*. Pp. 415 in The Smithsonian book of North American mammals (D. E. Wilson and S. Ruff, eds.). Smithsonian Institution Press, Washington, D.C.
- RICKART, E. A. 1999b. Piute ground squirrel, *Spermophilus mollis*. Pp. 425–426 in The Smithsonian book of North American mammals (D. E. Wilson and S. Ruff, eds.). Smithsonian Institution Press, Washington, D.C.
- RICKART, E. A. 1999c. Townsend's ground squirrel, *Spermophilus townsendii*. Pp. 435–436 in The Smithsonian book of North American mammals (D. E. Wilson and S. Ruff, eds.). Smithsonian Institution Press, Washington, D.C.
- RICKART, E. A., AND E. YENSEN. 1991. Spermophilus washingtoni. Mammalian Species 371:1–5.
- ROBINSON, J. W., AND R. S. HOFFMANN. 1975. Geographical and interspecific cranial variation in big-eared ground squirrels (*Spermophilus*): a multivariate study. Systematic Zoology 24: 79–88.
- Russell, A. P., R. M. Pereschitz, and G. L. Powell. 2001. The cranial osteology of *Spermophilus richardsonii* (Sabine, 1822)

- (Richardson's ground squirrel) (Mammalia: Rodentia: Sciuridae). Annales Zoologici 51:117-131.
- SCHMIDT, D. F. 1999. Rock squirrel, Spermophilus variegatus. Pp. 438-439 in The Smithsonian book of North American mammals (D. E. Wilson and S. Ruff, eds.). Smithsonian Institution Press, Washington, D.C.
- SERVIN, J., V. SÁNCHEZ-CORDERO, AND F. A. CERVANTES. 1996. First record of the Sierra Madre mantled ground squirrel (Spermophilus madrensis; Rodentia: Sciuridae) from Durango, Mexico. Southwestern Naturalist 41:189-190.
- SMITH, H. D. 1999. Wyoming ground squirrel, Spermophilus elegans. Pp. 417-419 in The Smithsonian book of North American mammals (D. E. Wilson and S. Ruff, eds.). Smithsonian Institution Press, Washington, D.C.
- Spiridonova, L. N., G. N. Chelomina, V. P. Starikov, V. P. Korablev, M. V. ZVIRKA, AND E. A. LYAPUNOVA. 2005. RAPD-PCR analysis of ground squirrels from the Tobol-Ishim Interfluve: evidence for interspecific hybridization between ground squirrel species Spermophilus major and S. erythrogenys. Russian Journal of Genetics 41:991-1001(translated from Genetika 41:1210-1221, 2005).
- STEPPAN, S. J., ET AL. 1999. Molecular phylogeny of the marmots (Rodentia: Sciuridae): tests of evolutionary and biogeographic hypotheses. Systematic Biology 48:715-734.
- STEPPAN, S. J., B. L. STORZ, AND R. S. HOFFMANN. 2004. Nuclear DNA phylogeny of the squirrels (Mammalia: Rodentia) and the evolution of arboreality from c-myc and RAG1. Molecular Phylogenetics and Evolution 30:703-719.
- Streubel, D. P., and J. P. Fitzgerald. 1978a. Spermophilus spilosoma. Mammalian Species 101:1-4.
- Streubel, D. P., and J. P. Fitzgerald. 1978b. Spermophilus tridecemlineatus. Mammalian Species 103:1-5.
- THOMAS, W. K., AND S. L. MARTIN. 1993. A recent origin of marmots. Molecular Phylogenetics and Evolution 4:315–319.
- THORINGTON, R. W., JR., AND R. S. HOFFMANN. 2005. Family Sciuridae. Pp. 754-818 in Mammal species of the world: a taxonomic and geographic reference (D. E. Wilson and D. M. Reeder, eds.). 3rd ed. Johns Hopkins University Press, Baltimore, Maryland.
- TROMBULAK, S. C. 1988. Spermophilus saturatus. Mammalian Species 322:1-4.
- TROMBULAK, S. C. 1999. Cascade golden-mantled ground squirrel, Spermophilus saturatus. Pp. 431–432 in The Smithsonian book of North American mammals (D. E. Wilson and S. Ruff, eds.). Smithsonian Institution Press, Washington, D.C.
- TSVIRKA, M. V., G. N. CHELOMINA, AND V. P. KORABLEV. 2006a. Genetic evidence of hybridization between paletailed Spermophilus pallidicauda Satunin, 1903 and Alashanic S. alaschanicus Buchner, 1888 ground squirrels in Mongolia. Russian Journal of Genetics 42:421-428.
- TSVIRKA, M. V., G. N. CHELOMINA, AND V. P. KORABLEV. 2006b. Genetic differentiation, phylogenetics, and systematics of desert ground squirrels of the subgenus Colobotis (Spermophilus, Rodentia, Sciuridae). Zoologichesky Zhurnal 85:629-640.
- Uribe-Alcocer, M., A. Ahumada-Medina, A. Laguarda-Figueras, AND F. RODRIGUEZ-ROMERO. 1979. The karyotype of Spermophilus perotensis. Mammalian Chromosomes Newsletter 20:139-141.
- VALDÉS ALARCÓN, M [sic]. 2005. Spermophilus mexicanus (Erxleben, 1777). Pp. 566-567 in Los mamíferos silvestres de México (G. Ceballos and G. Oliva, coords.). Comísion Nacional para el Conocimiento y Uso de la Biodiversidad, y Fondo de Cultura Económica, México, Distrito Federal, México.

- VALDÉZ, M., AND G. CEBALLOS. 1997. Conservation of endemic mammals of Mexico: the Perote ground squirrel (Spermophilus perotensis). Journal of Mammalogy 78:74-82.
- VALDÉZ ALARCÓN, M. 2005. Spermophilus madrensis (Merriam, 1901). Pp. 565-566 in Los mamíferos silvestres de México (G. Ceballos and G. Oliva, coords.). Comísion Nacional para el Conocimiento y Uso de la Biodiversidad, y Fondo de Cultura Económica, México, Distrito Federal, México.
- Valdéz Alarcón, M., and G. Ceballos. 2005a. Spermophilus perotensis Merriam, 1893. Pp. 568-569 in Los mamíferos silvestres de México (G. Ceballos and G. Oliva, coords.). Comísion Nacional para el Conocimiento y Uso de la Biodiversidad, y Fondo de Cultura Económica, México, Distrito Federal, México.
- Valdéz Alarcón, M., and G. Ceballos. 2005b. Spermophilus variegatus (Erxleben, 1777). Pp. 573-574 in Los mamíferos silvestres de México (G. Ceballos and G. Oliva, coords.). Comísion Nacional para el Conocimiento y Uso de la Biodiversidad, y Fondo de Cultura Económica, México, Federal, México.
- Valdéz Alarcón, M., and G. Téllez-Girón. 2005. Spermophilus annulatus Audubon y Bachman, 1842. Pp. 560-561 in Los mamíferos silvestres de México (G. Ceballos and G. Oliva, coords.). Comísion Nacional para el Conocimiento y Uso de la Biodiversidad, y Fondo de Cultura Económica, México, Distrito Federal, México.
- Van Horne, B. 2007. Conservation of ground squirrels. Pp. 463-471 in Rodent societies: an ecological and evolutionary perspective (J. O. Wolff and P. W. Sherman, eds.). University of Chicago Press,
- WHITAKER, J. O., JR. 1999. Thirteen-lined ground squirrel, Spermophilus tridecemlineatus. Pp. 436-438 in The Smithsonian book of North American mammals (D. E. Wilson and S. Ruff, eds.). Smithsonian Institution Press, Washington, D.C.
- WILSON, D. E., AND S. RUFF (EDS.). 1999. The Smithsonian book of North American mammals. Smithsonian Institution Press, Washington, D.C.
- YAHYAOUI, I. E., P. GOUAT, AND B. LIVOREIL. 1995. Male-male encounters in Spermophilus tridecemlineatus-comparison with other Spermophilus Ictidomys species. Comptes Rendus de l'Academie des Sciences Serie III 318:229-235.
- YENSEN, E. 1991. Taxonomy and distribution of the Idaho ground squirrel, Spermophilus brunneus. Journal of Mammalogy 72: 583-600.
- YENSEN, E. 1999a. Washington ground squirrel, Spermophilus washingtoni. Pp. 440-441 in The Smithsonian book of North American mammals (D. E. Wilson and S. Ruff, eds.). Smithsonian Institution Press, Washington, D.C.
- YENSEN, E. 1999b. Uinta ground squirrel, Spermophilus armatus. Pp. 408-409 in The Smithsonian book of North American mammals (D. E. Wilson and S. Ruff, eds.). Smithsonian Institution Press, Washington, D.C.
- YENSEN, E., AND P. W. SHERMAN. 1997. Spermophilus brunneus. Mammalian Species 560:1-5.
- YENSEN, E., AND P. SHERMAN. 1999. Idaho ground squirrel, Spermophilus brunneus. Pp. 414-415 in The Smithsonian book of North American mammals (D. E. Wilson and S. Ruff, eds.). Smithsonian Institution Press, Washington, D.C.
- Young, P. J. 1999. Spotted ground squirrel, Spermophilus spilosoma. Pp. 432-433 in The Smithsonian book of North American mammals (D. E. Wilson and S. Ruff, eds.). Smithsonian Institution Press, Washington, D.C.
- Young, C. J., and J. K. Jones, Jr. 1982. Spermophilus mexicanus. Mammalian Species 164:1-4.

Zegers, D. A. 1984. *Spermophilus elegans*. Mammalian Species 214:1–7.

ZHANG, Y., ET AL. 1997. Distribution of mammalian species in China. China Forestry Publishing House, Beijing, China.

ZIMMERMAN, E. G. 1999. Mexican ground squirrel, Spermophilus mexicanus. Pp. 422–423 in The Smithsonian book of North American mammals (D. E. Wilson and S. Ruff, eds.). Smithsonian Institution Press, Washington, D.C.

ZIMMERMAN, E. G., AND E. G. COTHRAN. 1976. Hybridization in the Mexican and thirteen-lined ground squirrels, *Spermophilus mexica-nus* and *Spermophilus tridecemlineatus*. Experientia 32:704–706.

Submitted 24 September 2007. Accepted 22 July 2008.

Associate Editor was Burton K. Lim.

#### APPENDIX I

Specimens measured for craniometric analyses (all adult females) are listed by scientific name, specimen (skull) number, and locality. All specimens are at USNM.

Ammospermophilus.—193304, A. harrisii, United States, Arizona: Dolan's Spring; 193305, A. harrisii, United States, Arizona: Dolan's Spring; 146786, A. insularis, Mexico, Baja California Sur: Isla Espiritu Santo; 120449, A. interpres, United States, New Mexico: San Andreas Mts. opposite Bear Canyon; 131835, A. interpres, United States, New Mexico: Manzano Mts.; 135831, A. leucurus, United States, California: Mojave; 135839, A. leucurus, United States, California: Mojave; 140310, A. nelsoni, United States, California: Coalinga; 137939, A. nelsoni, United States, California: Coalinga. (NB: Subsequent to the completion of our analyses, Alvarez-Castañeda [2007] has argued convincingly that insularis should be recognized as a subspecies of A. leucurus.)

Notocitellus.—126139, N. adocetus, Mexico, Michoacán: La Salada; 126114, N. adocetus, Mexico, Michoacán: La Salada; 44585, N. annulatus, Mexico, Colima: Manzanillo; 44582, N. annulatus, Mexico, Colima: Manzanillo.

Otospermophilus.—139748, O. atricapillus, Mexico, Baja California Sur: San Ignacio; 139744, O. atricapillus, Mexico, Baja California Sur: San Ignacio; 57567, O. beecheyi, United States, California: Wilson's Peak; 57566, O. beecheyi, United States, California: Wilson's Peak; 45577, O. variegatus, Mexico, Jalisco: Zapotlan; 45575, O. variegatus, Mexico, Jalisco: Zapotlan.

Callospermophilus.—159752, C. lateralis, United States, Wyoming: Laramie Mountains; 25604, C. lateralis, United States, Wyoming: Bridger Pass; 95348, C. madrensis, Mexico, Chihuahua: Sierra Madre Mountains, 7,000 feet; 95368, C. madrensis, Mexico, Chihuahua: Sierra Madre Mountains, 7,000 feet; 233148, C. saturatus, United States, Washington: Mt. Rainier; 233147, C. saturatus, United States, Washington: Mt. Rainier.

Spermophilus.—248096, S. citellus, Hungary: Szegedin; 248103, S. citellus, Hungary: Szegedin; 155202, S. dauricus, China: "Kansu"; 155201, S. dauricus, China: "Kansu"; 251638, S. erythrogenys, Russia: Siberian Federal District, Altai Krai, Zmeinogorski, Novenkoie; 254949, S. erythrogenys, Russia: Siberian Federal District, Tomsk, Kuznetsk, Kuznetsk Steppe; 251637, S. pygmaeus, Ukraine:

Ekaterinoslav (= Dnipropetrovsk), Tgren; 251636, *S. pygmaeus*, Ukraine: Ekaterinoslav (= Dnipropetrovsk), Tgren; 251634, *S. suslicus*, Belarus: Minsk; 251635, *S. suslicus*, Belarus: Minsk; 327282, *S. xanthoprymnus*, Turkey: Talas, Kayseri; 327281, *S. xanthoprymnus*, Turkey: Talas, Kayseri.

Ictidomys.—46200, I. mexicanus, Mexico, Jalisco: Atemajac; 46199, I. mexicanus, Mexico, Jalisco: Atemajac; 30816, I. parvidens, United States, Texas: Altuda; 40345, I. parvidens, United States, Texas: Carrizo; 314658, I. tridecemlineatus, United States, Indiana: Amboy; 314657, I. tridecemlineatus, United States, Indiana: Middletown.

*Poliocitellus.*—192733, *P. franklinii*, United States, Minnesota: Brown's Valley; 192734, *P. franklinii*, United States, Minnesota: Brown's Valley.

Cynomys.—47205, C. gunnisoni, United States, Colorado: Fort Garland; 47204, C. gunnisoni, United States, Colorado: Fort Garland; 54118, C. leucurus, United States, Colorado: Grand Junction; 54107, C. leucurus, United States, Colorado: Grand Junction; 246659, C. ludovicianus, United States, Colorado: Conifer, 7,300 feet; 191444, C. ludovicianus, United States, Colorado: Boulder County; 433834, C. mexicanus, Mexico, Coahuila, La Ventura, 5,600 feet; 433837, C. mexicanus, Mexico, Coahuila, La Ventura, 5,600 feet; 158060, C. parvidens, United States, Utah: Buckskin Valley; 158986, C. parvidens, United States, Utah: Buckskin Valley.

Xerospermophilus.—192756, X. mohavensis, United States, California: Mojave River; 192754, X. mohavensis, United States, California: Mojave River; 54272, X. perotensis, Mexico, Veracruz: Perote; 54273, X. perotensis, Mexico, Veracruz: Perote; 79006, X. spilosoma, Mexico, Aguascalientes: Chicalote; 79005, X. spilosoma, Mexico, Aguascalientes: Chicalote; 117343, X. tereticaudus, United States, California: Needles, 500 feet; 117344, X. tereticaudus, United States, California: Needles, 500 feet.

Urocitellus.—25565, U. armatus, United States, Wyoming: Fort Bridger; 25583, U. armatus, United States, Wyoming: Fort Bridger; 192683, U. beldingi, United States, California: Donner; 192688, U. beldingi, United States, California: Donner; 202410, U. brunneus, United States, Idaho: Van Wyck; 265912, U. brunneus, United States, Idaho: Round Valley; 227286, U. canus, United States, Oregon: Narrows; 227287, U. canus, United States, Oregon: Narrows; 66674, U. columbianus, Canada, British Columbia: Nelson; 66668, U. columbianus, Canada, British Columbia: Nelson; 179379, U. elegans, United States, Idaho: Dickey; 179378, U. elegans, United States, Idaho: Dickey; 181159, U. mollis, United States, Idaho: Nampa; 181160, U. mollis, United States, Idaho: Nampa; 180895, U. parryii, Canada, Northwest Territories: Mackenzie District, Artillery Lake; 180893, U. parryii, Canada, Northwest Territories: Mackenzie District, Kasba Lake; 398315, U. richardsonii, United States, Minnesota: 5 miles south and 6 miles east of Louisburg; 398240, U. richardsonii, United States, Minnesota: 5 miles south and 6 miles east of Louisburg; 235736, U. townsendii, United States, Washington: Yakima; 235737, U. townsendii, United States, Washington: Yakima; 175272, U. undulatus, Russia, Altai: Tchegan-Burgazi Pass; 175284, U. undulatus, Russia, Altai: Tchegan-Burgazi Pass; 398330, U. washingtoni, United States, Washington: 0.5 miles south and 0.5 miles east of Lind; 398318, U. washingtoni, United States, Washington: 0.5 miles south and 0.5 miles east of Lind.