

# Differential Evolution Algorithm for Coordination of SVC Modules in MV Distribution Systems

### **Ghareeb Moustafa**



Abstract: This paper proposes a new strategy based on the differential evolution algorithm to optimize the performance of distribution networks through the optimal coordination of Static VAR Compensator modules (SVCs). Installation costs minimization and savings maximization due to reducing power losses are merged in one multi-objective function. In order to investigate the influences of varying loading conditions, various regular loadings are further combined. This framework implemented on a 37-bus real feeder connected to the Egyptian Unified Network (EUN). The findings of the simulation reveal evident technical and economical characteristics of the proposed algorithm. The reactive power compensation using SVCs based on the pro-posed scheme leads to major quality improvements of the entire nodes' voltage with variations of loads. Especially, in light loading condition, the SVCs control their performance characteristics according to the reactive power demands in the adiacent nodes.

Keywords: Differential Evolution, Coordination of SVC Modules, Distribution Systems.

## I. INTRODUCTION

Any distribution network's performance faces several technological challenges. excessive power losses, excessive voltage variation, poor power factor, reactive power shortage, and congested lines are a few examples [1]. These negative consequences are caused by several characteristics of distribution grid planning and design methods, such as network architecture, long distance distribution lines, lower X/R percentage, and use of non-linear loads. In addition, the passiveness of traditional distribution networks with unidirectional power flow contributes to other power quality concerns [2],[3].

Several technological approaches have been suggested for solving the abovementioned issues. Conventionally, shunt capacitors are one of the most effectual power system compensators because of their cheapness, installation simplicity and efficient performance. Nevertheless, in light load conditions they may lead to some negative impacts such as voltage violations [4], [5]. Also, automatic voltage regulators [6], distributed generations coordinated with fault limiters [7], renewable energies integration [8] and etc. are other advanced devices to enhance the power system performance. Additionally, optimal power flow is an

Manuscript received on 12 July 2023 | Revised Manuscript received on 23 July 2023 | Manuscript Accepted on 15 August 2023 | Manuscript published on 30 August 2023. \*Correspondence Author(s)

**Ghareeb Moustafa\***, Department of Electrical Engineering, Jazan University, Jazan, Saudi Arabia. E-mail: <u>gmoustafa@jazanu.edu.sa</u>, ORCID ID: <u>0000-0002-9394-5251</u>

© The Authors. Published by Blue Eyes Intelligence Engineering and Sciences Publication (BEIESP). This is an <u>open access</u> article under the CC-BY-NC-ND license <u>http://creativecommons.org/licenses/by-nc-nd/4.0/</u>

Retrieval Number:100.1/ijeat.F42550812623 DOI: <u>10.35940/ijeat.F4255.0812623</u> Journal Website: <u>www.ijeat.org</u> operational system framework with great impacts on fuel costs, power losses and voltages profile [9], [10]. Nowadays, numerous sophisticated solutions were developed to maximize the potential performance of distribution networks with the tremendous progression in the electrical field. In particular, DESs are introduced to be an eco-friendly appropriate alternative for compensating power losses in distribution networks. Furthermore, they can exchange active and reactive powers depending on their types and design. Unfortunately, these units have intermittent nature depending on the climate changes. This leads to a major hurdle for installing them in large capacities [11]. In this context, the synchronized combination between capacitors and DESs was the best way for enhancing the distribution network performance.

Today, the power electronics sector is undergoing an evolutionary transition in the area of electric energy. Specifically, Flexible Alternating Current Transmission systems (FACTs) which represents a category of instantaneous response power electronic converters. These devices have been used to maximize the power delivery efficacy, enhance voltage and network stability in a very short time. Moreover, some of them can be used with distribution systems to mitigate any power quality issues that these systems may have. For instance, SVCs modules that can be used for both transmission and distribution systems. It can generate / consume reactive power when attached to the distribution network nodes. This reactive power exchange between the SVCs and the network is helpful for introducing accelerated and smooth voltage control compared to any conventional devices. So, the best sizes and locations of SVCs have also been mentioned for optimizing the distribution voltage profile using grids various methodologies [12], [13], [14]. A diverse array of strategies have been proposed to solve the allocation issue of shunt capacitors and distributed resources such as analytical, heuristic and artificial intelligence (AI).

From another point of view, the inclusion of SVCs creates more beneficial impacts and challenges for the distribution networks. This research presents an innovative approach based on the differential evolution algorithm for optimising distribution network performance through optimum coordination of SVCs. Minimising installation costs and increasing savings by decreasing power losses are combined into a single multi-objective function. Various regular loadings are further mixed to study the effects of varied loading situations. This framework was built around a 37-bus actual feeder that was linked to the Egyptian Unified Network (EUN).

Published By: Blue Eyes Intelligence Engineering and Sciences Publication (BEIESP) © Copyright: All rights reserved.



1

#### Differential Evolution Algorithm for Coordination of SVC Modules in MV Distribution Systems

The simulation results show that the suggested algorithm has obvious technical and economic properties. The proposed technique for reactive power correction utilising SVCs results in significant quality improvements of the whole node voltage with fluctuations in loads.

#### **II. PROBLEM FORMULATION**

#### A. Multi-objective function

Installation costs minimization and savings maximization due to reducing power losses are merged in one multi-objective function. They can be achieved by formulating the coordination among SVCs. Costs minimization function has the primacy to be minified as it includes the purchase, installation, operation and maintenance costs of the new equipment in addition to the savings resulted from installing them. This can be expressed as in Eq. (1)

$$Maximize(F) = f_1^{Savings} - f_1^{Expenses}$$
(1)

Where, F represents the total annual costs (\$/year),  $f_1^{Expenses}$  represents the annual expenses for the new equipments (\$/year) and  $f_1^{Savings}$  represents the annual savings related to installing these equipment's (\$/year) [15].

#### **B.** System constraints

In order to achieve a proper performance for a specified distribution network, it must be governed by some restrictions. These restrictions judge the system performance. So that, the amount of power generated using DESs should be maintained within the range specified to prevent the system from overvoltage issues [16], [17].

$$\sum_{i=1}^{N_{DES}} P_{DES}^i \le P \cdot R_{DES} * \sum_{i=1}^{N_{bus}} P_i^{load}$$

$$\tag{2}$$

Where;  $P.R_{DES}$  is the DES integration ratio,  $P_i^{load}$  is the network total active demand,  $N_{DES}$  represents the number of DES units. The capacity of the SVCs modules must not exceed their allowable limits as:

$$-Q_{SVCS,i}^{max} \le Q_{SVCS} \le Q_{SVCS,i}^{max}; (i = 1, 2, \dots, N_{SVCS})$$
(3)

Where;  $-Q_{SVCs}^{max}$  and  $Q_{SVCs}^{max}$  represent the maximum inductive and the maximum capacitive limits of the SVCs modules. While,  $N_{SVCs}$  refers to the SVCs modules number.

Additionally, the network voltage must be kept to their allowable limits as [18]:

$$V_j^{min} \le V_{Loading} \le V_j^{max}$$
(4)

Each line power flow must not exceed the maximum thermal capacity for each loading condition as [19]:

$$\left|S_{l}^{i:j}\right| \le S_{max}^{i:j} \tag{5}$$

#### **III. METHODOLOGY**

Differential evolution is a population-based stochastic search algorithm [20]. major stages of this algorithm can be described as follow:

Retrieval Number:100.1/ijeat.F42550812623 DOI: <u>10.35940/ijeat.F4255.0812623</u> Journal Website: <u>www.ijeat.org</u>

## A. Initialization

The control variables are initialized to construct a population P of size NP, by randomizing individuals within their feasible numerical range. At initial generation (G=0), the j<sup>th</sup> variable of the i<sup>th</sup> population member (X) could be initialized as [21]:

$$\begin{aligned} X_{i,j}(0) &= X_j^{\min} + \operatorname{rand}(0,1). \ (X_j^{\max} - X_j^{\min}) \\ i &= 1, \dots, NP \ \text{ and } \ j &= 1, \dots, D \end{aligned} \tag{6}$$

where, the superscripts min and max are lower and upper bounds of the  $j^{th}$  variable, rand (0,1) is a random number between 0 and 1, and D is the number of variables of each individual i.

#### **B.** Mutation

After that, the mutation process generates mutant vectors  $(V_i)$  at every generation G. The proposed mutation strategy selects the best individual and perturbs it with the difference of two other randomly selected vectors as [22]:

$$V_{i,j}(G+1) = X_{r3,j}(G) + F. (X_{r1,j}(G) - X_{r2,j}(G))$$
(7)

Where, r1, r2 and r3 are randomly integers chosen from the range [1, NP], and they are different from the individual i.  $X_{best}$  is the individual with best fitness of the current generation. F is the scale factor which is usually in the range of [0.4–1].

## C. Crossover

Then, the crossover operation creates trial vectors  $(U_i)$  by exchanging the components of the mutant vectors  $(V_i)$  and the target vectors  $(X_i)$  as [23]:

$$U_{i,j}(G+1) = \begin{cases} V_{i,j}(G+1) & \text{if } rand(0,1) < C_r \\ X_{i,j}(G) & \text{else} \end{cases}$$
(8)

Where,  $C_r$  is the crossover probability, which is usually selected within the range [0, 1].

#### **D.** Selection

The selection process is carried out in the last stage to compare the fitness of the trial vector and the corresponding target vector and select the parent will survive in the next generation which provides the best solution as follows:

$$X_{i,j}(G+1) = \begin{cases} U_{i,j}(G+1) & \text{if } f(U_{i,j}(G+1)) \le f(X_{i,j}(G)) \\ X_{i,j}(G) & \text{else} \end{cases}$$
(9)

Where, f (.) is the function to be minimized. Then, these stages are repeated across generations and stopped whenever maximum number of generations is reached or other stopping criterion is satisfied.

### IV. APPLICATIONS AND RESULTS

The proposed differential evolution is applied on a real distribution feeder from Egypt. This feeder consists of 37 nodes with 36 branches. Its single line diagram is depicted in Fig. 1. Its branch and load data are taken from reference [15]. Table 1 tabulates its base information.

Published By: Blue Eyes Intelligence Engineering and Sciences Publication (BEIESP) © Copyright: All rights reserved.





The parameters of differential evolution are set with population size of 50 and maximum iteration number (iter<sup>max</sup>) of 200.

Total load active power	4801.9 kW
Total load reactive power	2975.9 kVAr
Rated line voltage	11 kV

The network voltage regulation is set to  $\pm 10\%$ . Three cases are investigated based on the number of SVC devices. Maximum locations of SVCs are set to one, two and three. In the first case, one SVC device is allocated. Two SVC devices are allocated in the second case while three SVC devices are considered in the third cases. For all considered cases, the proposed technique is applied where Fig. 2 dis-plays the regarding convergence characteristics. As well, Table 2 tabulates the locations, sizes and the operational values of the SVC devices for the light, medium and peak operating load level.

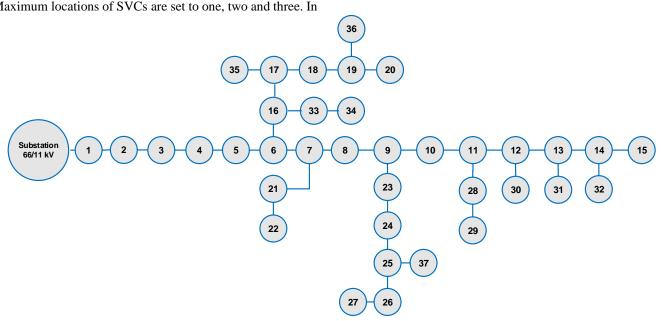


Fig. 1. Single line diagram of 37-node feeder

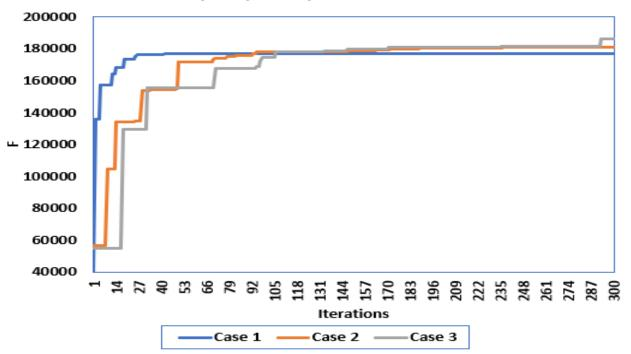


Fig. 2. Convergence characteristics of the differential evolution for the three cases studied.



Retrieval Number: 100.1/ijeat.F42550812623 DOI: 10.35940/ijeat.F4255.0812623 Journal Website: www.ijeat.org

Published By:

## Differential Evolution Algorithm for Coordination of SVC Modules in MV Distribution Systems

	Site	Size	Light	Medium	Peak
Case 1	7	3913	2836	3150	3913
Case 2	5	5000	1552	2355	-5000
Case 2	11	2934	1327	1593	2934
	5	1217	805	1217	-111
Case 3	6	5000	930	1617	5000
	9	3994	1205	641	3994

Table 2. Allocation of SVCs (Site and Size)

Regarding to the attained SVS allocations in Table 2, power losses and objectives are illustrated in Table 3. From this table, the costs saving is maximized through the three cases recording objective values of 176831.83, 180834.375 and 186216.659 \$, respectively. The power losses are greatly reduced from 1.3621 MW in the initial peak loading with 82.6%, 82.8% and 82.6% for the three cases, respectively. Similarly, the power losses are greatly reduced from 1.3621 MW in the initial medium loading with 41.3%, 42.3% and 47.6% for the three cases, respectively

		Initial case	Case 1	Case 2	Case 3
Dloss	Peak	1.3621	0.236599	0.233617	0.237292
(MW)	Medium	0.7075	0.41515	0.40792	0.370668
$(\mathbf{W} \mathbf{W})$	Light	0.3432	0.700508	0.687625	0.688444
F	-	0	176831.83	180834.375	186216.659

In this context, the boundary voltages regarding the cases studied are illustrated in Table 4. From this table, all the boundary voltages are improved at the peak, medium and light loading levels for the three cases studied. Added to that, Figures 3, 4 and 5 displays the great enhancement of the voltages profile at all loading levels for the three cases studied.

		Initial case	Case 1	Case 2	Case 3
Maximum Voltage (P.U)	Peak	0.7370 (bus 27)	0.999273	1.000712	1.003683
	Medium	0.8258 (bus 27)	0.946182	0.945893	0.999306
	Light	0.8946 (bus 27)	0.90002	0.900326	0.90575
Minimum Voltage (P.U)	Peak	1.05 (bus 1)	1.05	1.05	1.05
	Medium	1.05 (bus 1)	1.05	1.05	1.05
	Light	1.05 (bus 1)	1.05	1.05	1.05

Table 4. Boundary voltages regarding the cases studied.

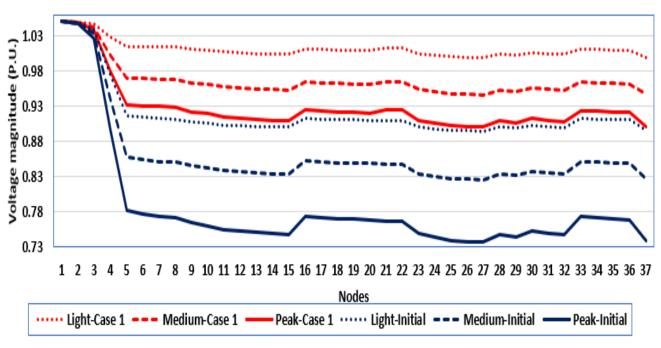


Fig. 3. Voltage profile of 37-nodes feeder for the three loadings for Case 1.



Published By:



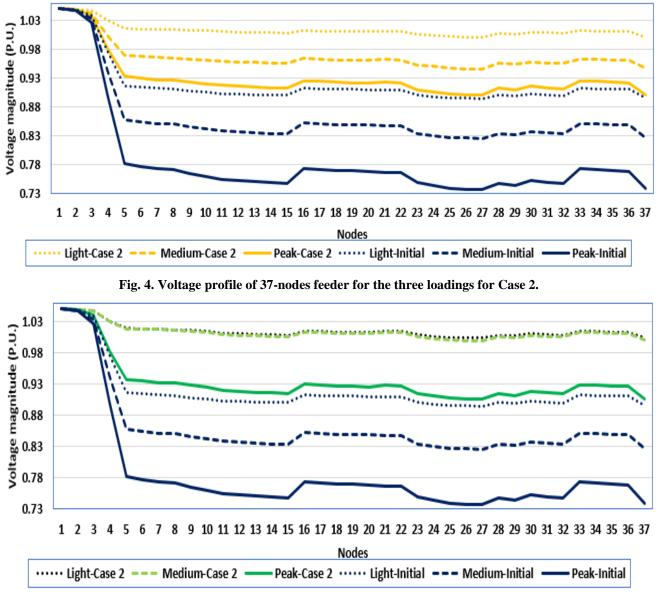


Fig. 5. Voltage profile of 37-nodes feeder for the three loadings for Case 3.

## V. CONCLUSION

This research provides a new technique based on the differential evolution algorithm for optimising distribution network performance by coordinating Static VAR Compensator modules (SVCs) optimally. Minimising installation costs and increasing savings by decreasing power losses are combined into a single multi-objective function. Various regular loadings are further mixed to study the effects of varied loading situations. This framework was built around a 37-bus actual feeder that was linked to the Egyptian Unified Network (EUN). The simulation results show that the suggested algorithm has obvious technical and economic properties. The suggested technique for reactive power correction utilising SVCs results in significant quality improvements of the whole node voltage with fluctuations in loads. SVCs are especially important in low-load conditions. The SVCs control their performance characteristics according to the reactive power demands in the adjacent nodes. Moreover, the boundary voltages for the different loading levels for the three scenarios analysed are improved. Not only that, but also, significant improvements in the

Retrieval Number: 100.1/ijeat.F42550812623 DOI: 10.35940/ijeat.F4255.0812623 Journal Website: <u>www.ijeat.org</u>

voltage profile are achieved at all loading levels for the three examples analysed.

## DECLARATION

Funding/ Grants/ Financial Support	No, I did not receive.
Conflicts of Interest/	No conflicts of interest to the
Competing Interests	best of our knowledge.
Ethical Approval and Consent to Participate	No, the article does not require ethical approval and consent to participate with evidence.
Availability of Data and Material/ Data Access Statement	Not relevant.
Authors Contributions	I am only the sole author of the article.

Published By: Blue Eyes Intelligence Engineering and Sciences Publication (BEIESP)



5

## Differential Evolution Algorithm for Coordination of SVC Modules in MV Distribution Systems

#### REFERENCES

- G. Moustafa, M. Elshahed, A. R. Ginidi, A. M. Shaheen, and H. S. E. Mansour, "A Gradient-Based Optimizer with a Crossover Operator for Distribution Static VAR Compensator (D-SVC) Sizing and Placement in Electrical Systems," Mathematics, vol. 11, no. 5, p. 1077, Feb. 2023, doi: https://doi.org/10.3390/math11051077
- A. Shaheen, R. El-Schiemy, S. Kamel, and A. Selim, "Reliability Improvement Based Reconfiguration of Distribution Networks via Social Network Search Algorithm," in 2022 23rd International Middle East Power Systems Conference, MEPCON 2022, 2022, doi: https://doi.org/10.1109/MEPCON55441.2022.10021721
- A. Shaheen, R. El-Schiemy, S. Kamel, and A. Selim, "Optimal Operational Reliability and Reconfiguration of Electrical Distribution Network Based on Jellyfish Search Algorithm," Energies, vol. 15, no. 19, p. 6994, Sep. 2022, doi: <u>https://doi.org/10.3390/en15196994</u>
- A. Selim, S. Kamel, and F. Jurado, "Capacitors Allocation in Distribution Systems Using a Hybrid Formulation Based on Analytical and Two Metaheuristic Optimization Techniques," Comput. Electr. Eng., vol. 85, p. 106675, Jul. 2020, doi: https://doi.org/10.1016/j.compeleceng.2020.106675
- S. R. Biswal and G. Shankar, "Simultaneous optimal allocation and sizing of DGs and capacitors in radial distribution systems using SPEA2 considering load uncertainty," IET Gener. Transm. Distrib., vol. 14, no. 3, 2020, doi: <u>https://doi.org/10.1049/iet-gtd.2018.5896</u>
- A. Nasef, A. Shaheen, and H. Khattab, "Local and remote control of automatic voltage regulators in distribution networks with different variations and uncertainties: Practical cases study," Electr. Power Syst. Res., vol. 205, p. 107773, 2022, doi: https://doi.org/10.1016/j.epsr.2022.107773
- A. A. Abou El-Ela, R. A. El-Sehiemy, A. M. Shaheen, and A. R. Elllien, "Multiobjective coyote optimization algorithm for techno-economic simultaneous placement of DGs and FCLs in distribution networks," Int. Trans. Electr. Energy Syst., 2021, doi: https://doi.org/10.1002/2050-7038.13050
- M. G. Hemeida, A. A. Ibrahim, A. A. Mohamed, S. Alkhalaf, and A. M. B. El-Dine, "Optimal allocation of distributed generators DG based Manta Ray Foraging Optimization algorithm (MRFO)," Ain Shams Eng. J., vol. 12, no. 1, pp. 609–619, Mar. 2021, doi: https://doi.org/10.1016/j.asej.2020.07.009
- Shahenda Sarhana, A. Shaheen, R. El-Schiemy, and M. Gafar, "Optimal Multi-dimension Operation in Power Systems by an Improved Artificial Hummingbird Optimizer," Human-centric Comput. Inf. Sci., vol. 13, 2023, doi: https://doi.org/10.22967/HCIS.2023.13.013
- Slim Abid, Ali M El-Rifaie, Mostafa Elshahed, Ahmed R Ginidi, Abdullah M Shaheen, Ghareeb Moustafa, Mohamed A Tolba, "Development of Slime Mold Optimizer with Application for Tuning Cascaded PD-PI Controller to Enhance Frequency Stability in Power Systems," Mathematics 2023, 11(8), 1796; <u>https://doi.org/10.3390/math11081796</u>
- W. L. Theo, J. S. Lim, W. S. Ho, H. Hashim, and C. T. Lee, "Review of distributed generation (DG) system planning and optimisation techniques: Comparison of numerical and mathematical modelling methods," Renewable and Sustainable Energy Reviews, vol. 67. 2017, doi: <u>https://doi.org/10.1016/j.rser.2016.09.063</u>
- A. Savić and Ž. Durišić, "Optimal sizing and location of SVC devices for improvement of voltage profile in distribution network with dispersed photovoltaic and wind power plants," Appl. Energy, vol. 134, pp. 114–124, 2014, doi: https://doi.org/10.1016/j.apenergy.2014.08.014
- M. Nadeem et al., "Optimal Placement, Sizing and Coordination of FACTS Devices in Transmission Network Using Whale Optimization Algorithm," Energies, vol. 13, no. 3, p. 753, Feb. 2020, doi: https://doi.org/10.3390/en13030753
- B. Baadji, H. Bentarzi, and A. Bakdi, "Comprehensive learning bat algorithm for optimal coordinated tuning of power system stabilizers and static VAR compensator in power systems," Eng. Optim., vol. 52, no. 10, pp. 1761–1779, 2020, doi: https://doi.org/10.1080/0305215X.2019.1677635
- 15. A. A. A. El-Ela, R. A. El-Schiemy, A. M. Shaheen, and I. A. Eissa, "Optimal coordination of static VAR compensators, fixed capacitors, and distributed energy resources in Egyptian distribution networks," Int Trans Electr Energ Syst., vol. 30, p. e12609, 2020. <u>https://doi.org/10.1002/2050-7038.12609</u>
- Abdullah M. Shaheen, R. A. El-Sehiemy, S. Kamel, E. E. Elattar, and A. M. Elsayed, "Improving Distribution Networks' Consistency by Optimal Distribution System Reconfiguration and Distributed Generations," IEEE Access, vol. 9, pp. 67186–67200, 2021. https://doi.org/10.1109/ACCESS.2021.3076670
- A. M. Shaheen, A. M. Elsayed, A. R. Ginidi, R. A. El-Sehiemy, and E. E. Elattar, "Improved Heap-Based Optimizer for DG Allocation in

Retrieval Number:100.1/ijeat.F42550812623 DOI: <u>10.35940/ijeat.F4255.0812623</u> Journal Website: <u>www.ijeat.org</u> Reconfigured Radial Feeder Distribution Systems," IEEE Syst. J., pp. 1–10, 2022, [Online]. Available: doi: https://doi.org/10.1109/JSYST.2021.3136778

- E. E. Elattar, A. M. Shaheen, A. M. El-Sayed, R. A. El-Sehiemy, and A. R. Ginidi, "Optimal Operation of Automated Distribution Networks Based-MRFO Algorithm," IEEE Access, 2021, doi: <u>https://doi.org/10.1109/ACCESS.2021.3053479</u>
- A. Shaheen, A. Elsayed, A. Ginidi, R. El-Schiemy, and E. Elattar, "Reconfiguration of electrical distribution network-based DG and capacitors allocations using artificial ecosystem optimizer: Practical case study," Alexandria Eng. J., vol. 61, no. 8, pp. 6105–6118, Aug. 2022, doi: <u>https://doi.org/10.1016/j.aej.2021.11.035</u>
- Bilal, M. Pant, H. Zaheer, L. Garcia-Hernandez, and A. Abraham, "Differential Evolution: A review of more than two decades of research," Eng. Appl. Artif. Intell., vol. 90, 2020, doi: <u>https://doi.org/10.1016/j.engappai.2020.103479</u>
- H. Ben Aribia et al., "Growth Optimizer for Parameter Identification of Solar Photovoltaic Cells and Modules," Sustainability, vol. 15, no. 10, p. 7896, May 2023, doi: <u>https://doi.org/10.3390/su15107896</u>
- A. M. Shaheen, R. A. El-Schiemy, and S. M. Farrag, "A novel adequate bi-level reactive power planning strategy," Int. J. Electr. Power Energy Syst., vol. 78, pp. 897–909, 2016, doi: https://doi.org/10.1016/j.ijepes.2015.12.004
- A. M. Shaheen, R. A. El-Schiemy, and S. M. Farrag, "A reactive power planning procedure considering iterative identification of VAR candidate buses," Neural Comput. Appl., vol. 31, no. 3, pp. 653–674, 2019. <u>https://doi.org/10.1007/s00521-017-3098-1</u>

#### **AUTHORS PROFILE**



**Ghareeb Moustafa**, earned his Bachelor's Degree and Master's Degree in electrical engineering from Suez Canal University – Egypt. In 2009 Completed Ph.D in the same field with cooperation channel system between Suez Canal University – Egypt and Dresden technical university- TUD Germany . from 1998 to

2003 he was a research and teaching assistant electrical and computer engineering department, faculty of engineering, Suez Canal University, then Assistant Lecturer 2003-2007. From 2007-2009 Researcher and Ph.D. Student at institute of high voltage and current, TUD Dreesden-Germany. Fromm 2009-2013 lecturer in electrical engineering department faculty of engineering, Suez Canal University. from 2013 till now he is assistance professor in Electrical Engineering Department Faculty of Engineering, Jazan University, Jazan, Saudi Arabia.

**Disclaimer/Publisher's Note:** The statements, opinions and data contained in all publications are solely those of the individual author(s) and contributor(s) and not of the Blue Eyes Intelligence Engineering and Sciences Publication (BEIESP)/ journal and/or the editor(s). The Blue Eyes Intelligence Engineering and Sciences Publication (BEIESP) and/or the editor(s) disclaim responsibility for any injury to people or property resulting from any ideas, methods, instructions or products referred to in the content.

Published By: Blue Eyes Intelligence Engineering and Sciences Publication (BEIESP) © Copyright: All rights reserved.

