Continental J. Animal and Veterinary Research 1: 25 - 30, 2009 © Wilolud Online Journals, 2009.

FOOD AND FEEDING HABITS OF Oreochromis niloticus IN LAKE GBEDIKERE, BASSA, KOGI STATE.

Adeyemi, S.O., Akombu, P.M, Toluhi, O.O. Department of Biological Sciences, Benue State University, Makurdi.

ABSTRACT

The food and feeding adaptations of *Oreochromis niloticus* in Gbedikere Lake, Bassa, Kogi State Nigeria were studied. A total of 146 fish samples were collected between July and December 2008; the stomach contents were analyzed using numerical and frequency of occurrence methods. The result shows that the fish is an omnivore, feeding mainly on plant parts (34.02%), detritus (11.35%), algae (22.68%), insect part (6.16%), crustaceans (7.56%), sand grains (8.51%) unidentified particles (9.71%).The length-weight relationship implied that adult female fish had the highest standard length (19.50cm) followed by the adult male (15.30cm) and the juveniles (5.90cm). The diversity of food substances found in the stomach and their occurrences in the juveniles and adults varied with the water bodies and season.

KEYWORDS: Oreochromis niloticus, stomach content, feeding adaptations, Gbedikere Lake.

INTRODUCTION

The fish family Cichlidae is presented mainly by genus *Oreochromis* commonly known as Tilapia. Tilapia is widely distributed in Africa and many parts of the world (Trewavas, 1983). *Oreochromis niloticus* could easily be identified by dark bands or stripes found on their bodies which are most often prominent in mature forms, they inhabit fresh water bodies and water with low salinity.

They are broadly classified into 3 sub-genera which include *Tilapia, Sarotherodon* and *Oreochromis* species the latter are mostly mouth brooders (Pauly, 1976). The family cichlidae is highly diversified with wide area of distribution spreading across Africa and most part of India and Ceylon (Balarin, 1979).

Oreochromis niloticus is a fast growing and highly prolific species, though an indigenous African fish, it is also an inter-continental traveler (Bardach, *et.al.*, 1972). It has high tolerance to environmental conditions and its ability to accept compounded and natural feeds makes it economically cultivable and viable. It is characterized by the caudal fin with elongated body and a number of narrow bands on the back.

The study present information on the food and feeding adaptations of this valuable fish species in order to aid its management in the Lake.

MATERIALS AND METHODS

STUDY AREA

Lake Gbedikere is a natural lake located between Latitudes $3^{0}24^{0}$ and Longitudes $5^{0}14^{E}$ and is about 10km to the East of Oguma the Head quarter of Bassa Local Government Area of Kogi State.

Water enters the Lake from tributaries that run from River Benue during rainy or flood season. When the season is over, the Lake separates out. The Lake is about 450m north of Gbedikere village. The water body covers about 400 - 450m and a depth of 10 - 14m deep, depending on the season.

The Lake is used for fishing and other domestic activities; consequently most of the settlers around the Lake are fishermen (Upper Benue River Basin Development Authority, 1985). The lake experience two seasonal periods; the rainy season starts in the month of May and last till October and is characterized by heavy down pour which sometimes have an extensive flood action. The dry season is from late October to April and is characterized by cold, dusty -dry wind followed by intense heat. The lake contains fish, other aquatic animals and some macrophytes such as wire grass (*Cyperus articulatus*) which are used for waving mats.

SAMPLE COLLECTION

Fish samples were obtained from the fishermen catches using gill nets, cast nets, hooks and lines and Malian traps. A total of one hundred four six (146) fish samples were identified and collected between July and December 2008. The specimen were put into ice-block soon after capture and transported to biological sciences laboratory, Kogi State University, Anyigba for further analysis. In the laboratory, the fish were serially numbered and the weight of each specimen were measured by the means of measuring board and recorded in centimeters (CM). The total length was taken from the tip of the head to the tip of the tail.

The gut length of each specimen was taken and the stomach content was also weighed, using a weighing balance the gutted weight (GW) was taken after removal of the viscera organ.

Each stomach was split open and the contents emptied into a Petri-dish. Adequate measure was taken in order not to cut the internal organ of the fish; the stomach was also dipped into alcohol to avoid post-deterioration. The various food contents were then analyzed using microscopic examination.

STOMACH CONTENT ANALYSIS

Numerical Method

The number of each food category was expressed as a percentage of the total individual of all food categories; this is often called percentage composition by number (Crisp, *et.al*, 1978). The limitation of this method is that it over emphasized the important of small prey found in a large number of fish (Hyrus, 1965). It is difficult to identify the number of food for each stomach because of mastication problem.

Frequency of Occurrence Method.

In the frequency of occurrence method, the stomach content was analyzed as described by Hynes, (1950). Each food item was identified and number of stomachs in which each food occurred was counted and expressed as a percentage of stomach containing food. The method showed the proportion of individuals eating a particular food item in a species. The occurrence of each food item was expressed as a percentage of all stomach with food.

RESULTS

FOOD CONTENTS

Analysis of the fullness of the stomach shows that juveniles had highest stomach content 0.8378 (50.92%) followed by adult female and male 0.3953 (28.26%) and 0.3459 (20.82%) respectively (Table 1).

| Food items | AM | AF | JV | Sub total | % Total | |
|----------------------------------------------------------------------------------------------------|--------|--------|---------|-----------|---------|--|
| Plant part | 0.09 | 0.125 | 0.285 | 0.5 | 34.02 | |
| Algae | 0.06 | 0.0833 | 0.19 | 0.3333 | 22.68 | |
| Detritus | 0.03 | 0.0417 | 0.095 | 1.1667 | 11.35 | |
| Insect | 0.0164 | 0.0227 | 0.0518 | 0.0909 | 6.16 | |
| Crustaceans | 0.02 | 0.0278 | 0.06330 | 0.111 | 7.56 | |
| Sand grain | 0.0225 | 0.0313 | 6.0713 | 0.1251 | 8.51 | |
| Unidentified | 0.0257 | 0.0357 | 0.0814 | 0.1428 | 9.71 | |
| particles | | | | | | |
| Grand Total | 0.3459 | 0.3953 | 0.8378 | 1.4699 | 100% | |
| $\Delta M = \Delta D \Pi T M \Delta I E \Delta E = \Delta D \Pi T EEM \Delta I E IV = IIIVENII ES$ | | | | | | |

Table 1 Mean Stomach Content Analysis of Oreochromis niloticus Obtained in Gbedikere Lake, Bassa, Kogi State.

AM = ADULT MALE, AF = ADULT FEMALE, JV = JUVENILES

Length and weight frequency distribution of *Orechromis niloticus* is shown in Table 2. The standard length (cm) and the weight (g) for adult male, adult female, combined sex and juveniles were 6.10 cm - 15.30 cm/8.70 - 138.30 g, 5.90 cm - 19.50 cm/6.50 - 309.40 g, 5.90 cm - 19.50 cm/6.50 - 309.40 g and 5.90 cm - 19.50 cm/6.5 - 309.40 g respectively.

Adeyemi, S.O et al: Continental J. Animal and Veterinary Research 1: 25 - 30, 2009.

| Sex | Standard length (cm) | | | | Т | (g) | |
|--------------|----------------------|------|-------|---------------------|------|--------|----------------------|
| | n | Min | Max | Mean \pm S.D | Min | Max | Mean \pm S.D |
| Males | 18 | 6.10 | 15.30 | 9.91 <u>+</u> 2.57 | 8.70 | 138.30 | 47.37 <u>+</u> 36 |
| Females | 25 | 5.90 | 19.50 | 11.11 <u>+</u> 3.42 | 6.50 | 309.40 | 76.14 <u>+</u> 7.55 |
| Juveniles | 57 | 5.90 | 19.50 | 11.11 <u>+</u> 3.42 | 6.50 | 309.40 | 76.14 <u>+</u> 72.55 |
| Combined sex | 46 | 5.90 | 19.50 | 10.8 <u>+</u> 3.42 | 6.50 | 309.40 | 58.63 <u>+</u> 65.94 |

Table 2 Length weight frequency distribution of Oreochromis niloticus in Gbedikere Lake, Bassa, Kogi State.

n = Number, Min = Minimum, Max = Maximum, S.D = Standard deviation.

The males length-weight relationship is express by the regression equation Log TW = 13.695 + -87.714 Log TL (r = 0.9629) as shown in figure 1.

The females' length-weight relationship is expressed by the regression equation Log TW = 0.0261 + 3.191 Log TL (r = 0.9778) as shown in figure 2.

The combined sexes' length-weight relationship is expressed by the regression equation Log TW = 0.0267 + 3.1817 Log TL (r = 0.9797) as shown in figure 3.

The juveniles' length Log TW = 0.0402 + 2.9528 Log TL (r = 0.9575) as shown in figure 4.

The condition factor (CF) ranged between 1.59 - 5.24, 2.14 - 5.62, and 5.62 for males, females and combined sexes (Table 3).

| Sex | Minimum | Maximum | Condition factor (k) (Mean \pm SD) | |
|--------------|---------|---------|--------------------------------------|--|
| Males | 1.59 | 5.24 | 3.58 <u>+</u> 0.68 | |
| Females | 2.14 | 5.62 | 3.71 <u>+</u> 0.74 | |
| Combined sex | 1.59 | 5.62 | 3.64 <u>+</u> 0.71 | |
| Juveniles | 0.557 | 1.58 | 0.26 <u>+</u> 1.12 | |

Table 3: Condition factor of Oreochromis niloticus Gbedikere Lake, Bassa, Kogi State.

The b-values of 2.76, 2.87 and 2.81 indicate that males and females showed negative allometric growth, based on Begenal and Tesch (1978) criteria of 3. Similarly Pauly (1984) reported that a slope value greater than 3 denotes positive allometric growth that was not similar to the findings Anibeze (1995). This indicates that *Oreochromis niloticus* did not obeyed the cube law of growth (Le Cren, 1951) which is not commonly obeyed by most fishes. Etim (2000) and Fafioye and Oluajo (2005) respectively reported 2.951 and 3.042 b-value *Chrysicthys nigradigitatus* combined sex which are similar to the findings of the study. The value recorded during this study were similar with 1.53 to 2.55 reported by Ekanem (2006) for *Chrysicthys nigrodigitatus* (Lacepede) from Cross River and also higher than 0.79 ± 0.15 which is less than 1.0 as reported by Fafioye and Oluajo (2005) from Epe Lagoon, this could be due to difference in the condition of the habitat such as Physico-Chemical parameters, plants and animal communities. Female juveniles have better condition factor than the males during the period of this study.

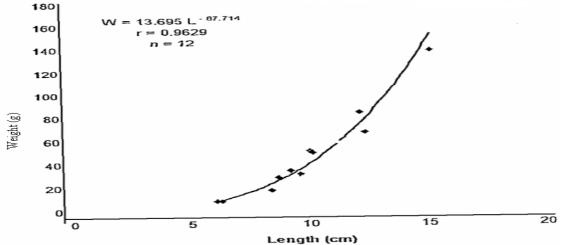
DISCUSSION

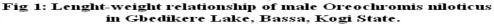
The result shows that *Oreochromis niloticus* at the juvenile stage feeds mainly on zooplankton, insect and crustaceans while the adult feeds extensively on phytoplankton such as algae, plant parts and detritus. This is in

consonant with Tudorancea, *et.al*, (1988) and Abdel, (2001) who reported that Nile *Tilapia* is a phytoplanktivore and a facultative detrivorous fish. Also Anizebe (2001) found that Nile *Tilapia* in Agulu Lake basin Nigeria subsisted mainly on a wide variety of plankton however, considerable quantities of phytoplankton and zooplankton were present in the food contrasting the results of Northcott, *et.al*, (1991) who stated that insects and crustaceans could also comprise large portion of the diet of Nile *Tilapia*.

CONCLUSION

O. niloticus is an omnivore, feeding on diverse plant and animal food substances. However, the juveniles show more indignation towards zooplankton such as insects, crustaceans and sand grains while the adult feeds mainly on zooplankton such as algae, detritus and plant parts. This fish explore food items of aquatic and terrestrial origin depending on availability as influenced by season and water hydrology.





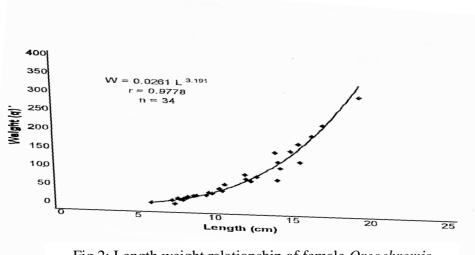
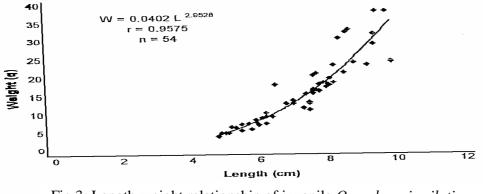
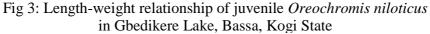


Fig 2: Length weight relationship of female *Oreochromis niloticus* in Gbedikere lake, Bassa, Kogi State.

Adeyemi, S.O et al: Continental J. Animal and Veterinary Research 1: 25 - 30, 2009.





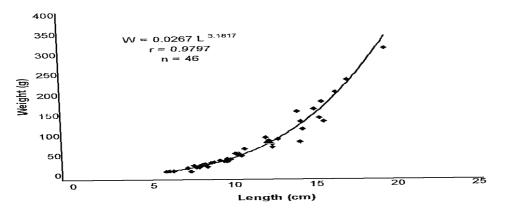


Fig 4: Length-weight relationship of combined sexes of *Oreochromis niloticus* in Gbedikere Lake, Bassa, Kogi State.

REFERENCE:

Abdel-Tawwab, M. (2001). Food and feeding habit of *Oreochromis niloticus* under the effect of inorganic fertilizer with different N:P:K ratios in Abbssa fish ponds. *Egypt Agric. Res.* 78 (1): 437-448.

Anibeze, C.I.P. (2001). Stomach length and food preference of tree *Tilapia* species (Osteichthyes: cichlidae) in Agulu Lake basin, *Nigeria J. Aquatic Sciences*, 16:57-60

Adeyemi, S.O et al: Continental J. Animal and Veterinary Research 1: 25 - 30, 2009.

Anibeze, C.I.P. (1995). Aspect of ecobiology of *Heterobranchus longifilis* (Valenciennes, 1840) in Idodo River Basin (Nigeria) and their application of aquaculture. University of Nigeria, Nsukka. 153p Ph.D. Thesis.

Bagenal, T.B. and F.W. Tesch (1978). Age Growth in Method of Assessment of Fish Production in Fresh Waters, (ed. T. Bagenal). Oxford Blackwell Scientific Publication. pp 101-136

Bardach, J.F., Ryther, J.H and Mclarny, W.D. (1972). *Aquaculture*. The farming and husbandry of fresh water and marine organism. *Wiley Interscience*, London. Pp 91-270

Balarin, J.D. (1979). Tilapia. A guide to their biology and culture in Africa. University of Stirling Uk 174pp.

Etim, L. (2000). Length-Weight Relationship of Eight Fish species from the Cross River, Nigeria. *Global Journal of Pure and Applied Sciences*. 6 (4): 571-575.

Ekanem, S.B (2000). Some reproductive aspect of *Chrysichthys nigrodigitatus* (Laceped) from Cross River, Nigeria. Fishbyte (ed.) G. Silverstre. Fisheries Section of the Network of Tropical Aquaculture and fisheries Professionals (NTAFP). Naga ICLARM Quaterly. 23(2): 24-28.

Fafioye, O.O and O.A. Oluajo (2005). Length-Weight Relationship of five Fish Species in Epe Lagoon, Nigeria. *African Journal of Biotechnology*. 4(7): 749-751.

Hynes, H.B.N. (1965). The food of freshwater Stickle backs (*Gasterosteus acculeatus* and *Pygoteus pungistis*) with review of methods used in studies of the food of fishes. J. Animal Eco. 19:36-58.

Le Cren, E.D. (1951). The Length-Weight Relationship and Seasonal Cycle In: Gonad Weight and Condition in the Perch, *Perca fluviatillis. Journal of Animal Ecology.* 20:201-219.

Northcott, M.E., M.C.M. Beveridge and L.G. Ross. (1991). A laboratory investigation of the filtration and ingestion rate of Tilapia *Oreochromis niloticus*, feeding on two species of blue green algae. *Environ. Biol. Fishes*, 31:75-85.

Trewavas, E. (1983). Tilapia species of the Genera Sarotherodon, *Oreochromis* and *Danakila*. London British Museum (Natural History) Publication No. 583. Unecia Ltd, Jinja Uganda.

Tudorancea, C.C.H., Fernando and J.C. Pagi. (1988) food and feeding habits of *Oreochromis niloticus* (Linnaeus, 1957) juveniles in Lake Awassa (Ethiopia) *Arch. Hydrobiol. Suppl*, 79: 267-289.

Received for Publication: 21/02/2009 Accepted for Publication: 20/04/2009

Corresponding Author: Adeyemi, S.O. Department of Biological Sciences, Benue State University, Makurdi. sadeyemi2003@yahoo.com