

Co-thinking and Creation for STEAM diversity-gap reduction (CreaSTEAM)

2020-1-ES01-KA201-082601
TRAINING PILLS — PHOTO COMPOSITION

https://creasteam.eu/

https://ec.europa.eu/programmes/erasmusplus/projects/eplus-project-details/#project/2020-1-ES01-KA201-082601






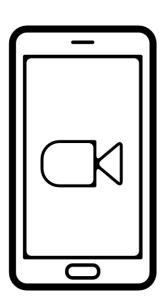
PHOTO COMPOSITION TIPS

- 1.- INTRODUCTION
- 2.- RULE OF THE THIRDS
- R.- INTERSECTION POINTS
- 4.- SYMMETRIES
- 5.- ISOLATING ELEMENTS
- 6.- LINES, VANISHING POINTS AND ROADS
- 7.- COMPOSING CORNERS
- 8.- LET'S PRACTICE!




1.- Introduction













2.- The most important rules of composition in photography

- THE RULES OF THE THIRDS -



































3.- Intersection Points












































4.- Symmetries



























5.- Isolating Elements

































6.- Lines, Vanishing Points and Roads










































7.- Composing Corners






























PHOTO COMPOSITION TIPS

- 1.- INTRODUCTION
- 2.- RULE OF THE THIRDS
- R.- INTERSECTION POINTS
- 4.- SYMMETRIES
- 5.- ISOLATING ELEMENTS
- 6.- LINES, VANISHING POINTS AND ROADS
- 7.- COMPOSING CORNERS
- 8.- LET'S PRACTICE!



8.- Let's Practice!



- Starting this week let's start by making a photo using the Rule of Thirds.
- Try with different landscapes and types of elements.
- Then, each week take the challenge to try a new rule of composition: intersection points, symmetries, isolating elements, lines, vanishing points and roads, and composing corners.
- The idea is to practice one of the rules for one week.

I'm pretty sure that playing with this rule you are going to find very interesting results. I encourage you to practice and have fun!





Keep in mind...

- Clean the camera.
- Think about the point of view (use existing elements such as vegetation).
- It doesn't have to come out all in one picture.
- Think about the details.
- Use filters, at specific times.
- Do not use the zoom.
- Think about where it is and how we use light.







Thanks for joining this training!

