

#### NUTRITION EDUCATION, FOOD SAFETY, AND SAFE FISH HANDLING PRACTICE GUIDE FOR FISH PROCESSORS IN NIGERIA



Feed the Future Innovation Lab for Fish Nourishing Nations Team











#### MODULE 1 NUTRITION EDUCATION HEALTHY EATING

#### **Nourishing Nations Project**

August 2021/Delta State, Nigeria







Control Co



### **HEALTHY DIET**

WHITE



#### BROWNS







Home Garden Toolkit, World Vegetable Center. Toolbox.avrdc.org









# **EATING THE RIGHT PORTIONS**



- WHITE: Grains, roots, and tubers (¼ of your meal)
- BROWN: Proteins, milk and milk product (¼ of your meal)
- RAINBOW: Fruits and Veggies (½ of your meal)
- Diverse diet are daily meals with a variety of foods from all the food colors.

Adegoye G.A 2021. Adopted from /Home Garden Toolkit, World Vegetable Center. Toolbox.avrdc.org









# WHITE, BROWN, AND RAINBOW FOODS

- WHITE: White foods are carbohydrates, and starch. They provide us with energy. Examples are rice, potatoes, cassava, cocoyam, yams, gari, maize, millet, and wheat.
- **BROWN:** Brown foods supply our bodies with proteins that build our muscles. Examples are fish, beef, pork, beans, eggs, chicken, seeds and nuts, tofu, and milk.
- **RAINBOW:** Rainbow foods (reds, oranges, yellows, greens, blues, purples) provide our bodies with the nutrients needed to fight disease and help our organs (eyes, heart, lungs, liver, and brain) function properly. Examples are mango, pawpaw, tomatoes, and spinach.







STATE UNIVERSITY

AQUATIC FOOD SECURITY



#### **BENEFITS OF EATING RAINBOW FOODS:** FRUITS AND VEGETABLES



#### FRUITS

- Fruits are a good source of vitamin C, folic acid, and other nutrients. Fruit is good for pregnant women and children
- Eating fruit can help lower the risk of heart problems, high blood pressure and stroke
- Eating fruit may protect against certain types of cancers



#### VEGETABLES

- Eating plenty of vegetables can help lower high blood sugar, high blood pressure, and risk of heart problems
- Vegetables are good for eyes, and skin, and keeps gums and teeth healthy
- Vegetables support proper digestion of food







Photos by: Adegoye Grace A.

PI STATE UNIVERSITY

AQUATIC FOOD SECURITY



#### BENEFITS OF EATING BROWN FOODS: PROTEINS, MILK AND DAIRY







#### PROTEINS

- Proteins help in building body muscle and repairing worn out tissues.
- Omega 3 fatty acid in seafood can help to lower blood pressure

#### MILK AND MILK PRODUCTS (DAIRY)

Good source of protein and it contains various vitamins and minerals that are important for healthy growth and development in children and pregnant women.

Photo by: Adegoye Grace A.

ISSIPPI STATE UNIVERSITY

AQUATIC FOOD SECURITY







#### **BENEFITS OF EATING WHITE FOODS:** GRAINS, ROOTS, AND TUBERS



#### GRAINS

- Grains contain fiber, vitamins, and minerals
- Fiber in grains can lower the risk of colon cancer
- Fiber also helps in food digestion



#### **ROOTS AND TUBERS**

- Root and tubers are rich in carbohydrates and starch. They provide energy
- They can help raise the sugar level in the blood when it is low. They also contain fiber.

Source: Wikipedia, https://modernfarmer.com/2016/01/roots-tubers-guide/.









#### **BENEFITS OF BREASTFEEDING FOR INFANTS**

#### **HEALTHY EATING FOR INFANTS**

- 1. Breastmilk contains all nutrients the baby needs for proper growth
- 2. Breastmilk provides natural protection to babies against diseases
- 3. Feeding only breastmilk for the first six months of life is healthy for both the baby and mother



Photo by: Adegoye David. A









### **BENEFITS OF BREASTFEEDING TO MOTHERS**

# Breastfeeding can help to lower a mother's risk of:

- 1. high blood pressure
- 2. high blood sugar
- 3. breast cancer



Photo by: Adegoye David. A









# HEALTHY EATING TIPS FOR WOMEN

- During pregnancy and breastfeeding, women need more energy
- Women's bodies change a lot during pregnancy and throughout breastfeeding to support the needs of the baby
  - 1. Eat foods from healthy plate
  - 2. Eat small extra meals
  - 3. Eat when you feel hungry
  - 4. Avoid processed and packaged foods
  - 5. Also drink lots of water









# EASY WAY TO MAKE HEALTHY MEAL

- 1. A healthy plate should contain one food from each color group every day.
- 2. A healthy plate has a lot of food variety to supply all the nutrients the body needs.
- 3. Change the foods you consume within each color group whenever possible.
- 4. A healthy plate is one-quarter white foods, one-quarter brown foods, and half rainbow foods.
- 5. Eat the right portion of each color at every meal. A colorful plate makes a healthy meal.
- 6. Eating the right mix of food can help you stay healthy.
- 7. Eat less processed, packaged, sugary, salty, and fried foods.







TE UNIVERSITY...

aquatic food security





Adegoye G. A. 2021, Adopted from USDA MyPlate







Image: Content of the second security → Content of the security



### **BIBLIOGRAPHY**

- Home Garden Toolkit, World Vegetable Center. <u>https://toolbox.avrdc.org/</u>
- USDA Food and Nutrition Service US Department of Agriculture. <u>https://www.myplate.gov/</u>
- https://modernfarmer.com/2016/01/roots-tubers-guide/







TATE UNIVERSITY...

FOOD SECURITY





#### **MODULE 2 ANIMAL SOURCE FOOD** ANIMAL SOURCE PROTEIN

#### **Nourishing Nations Project**

August 2021/Delta State, Nigeria









# **ANIMAL SOURCE PROTEIN**

- Animal sources of protein come from animals and seafood.
- They are mostly in the brown food group.
- They supply nutrients that are important for children's growth.
- Examples are egg, fish, beef, chicken, milk, cheese, snail, crab, and other seafood.



Image: Adegoye Grace A.









### **FISH**

- Fish is one of the animal source foods
- It is rich in proteins
- It contains different kinds of vitamins and minerals
- Fish is cheaper than other animal source proteins
- It supplies nutrients important for normal growth to children and pregnant mothers



Photo: Adegoye Grace A.









### **MOTHER'S NUTRITION AND CHILD'S HEALTH**

- Nutrition of the mother can affect her child's growth and development
- Nourished mother may deliver normal weight babies
- Unborn babies can be harmed by mother's poor nutrition
- The child may be sick even after birth
- Pregnant women, especially adolescent young girls, need more nutrients for normal growth and development of their child
- Eating different forms of animal source protein with other food groups will provide enough nutrient for the mother and the baby



Photo by Dr. Lyle Conrad – Centers for Disease Control and Prevention, Atlanta, Georgia, USA Public Health Image Library (PHIL); ID: 6901.









#### **BENEFITS OF EATING FISH:** PREGNANT AND BREASTFEEDING MOTHERS

*	Fish supplies nutrients (calcium, iron) for baby's
	growth and development during pregnancy and
	after birth

- Fish contains omega-3 fatty acids that are good for the mother's heart health
- Omega 3 fatty acid in fish can help with blood pressure during pregnancy







TATE UNIVERSITY...

aquatic food security



### **BENEFITS OF EATING FISH:** INFANTS AND CHILDREN



Brain development

Strong bone



Good vision

Strong teeth



Normal growth

Photo: Adegoye David A.

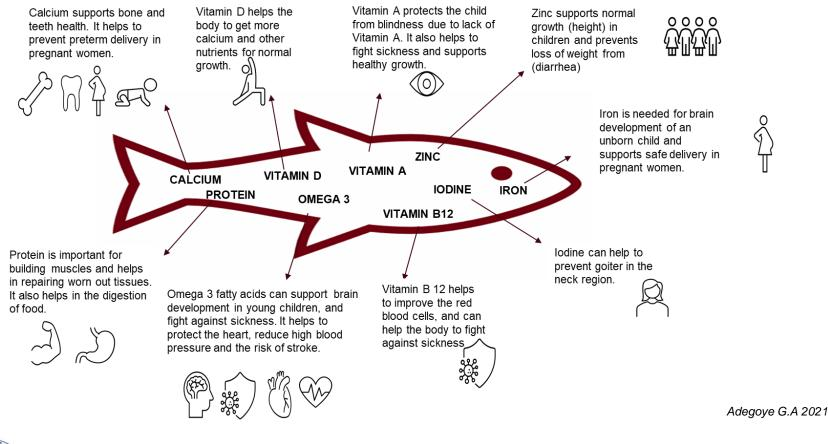








#### **GENERAL BENEFITS OF EATING FISH**











### MODIFIED FOOD FOR CHILDREN OVER 6 MONTHS

- 1. Introduce solid foods; rainbow, white and brown foods.
- 2. Small, dried fish can be pounded and mixed with stews or porridges.
- 3. Mix paste fish with boiled vegetables, pulses, and stews.
- 4. Boil vegetables until they are soft and then mash.
- 5. Boil beans until they are soft and then mash.
- 6. Fruits can be blended to make smoothies for young children.







Photos: Adegoye Grace A.









### **DIETARY RECOMMENDATION ON FISH EATING**

- 1. Eat fish at least 2-3 times a week
- 2. Serve 2-3 serving of fish a week to children
- 3. Eat a variety or different kinds of fish, if possible



- 4. Preferably serve small fish to children because they are more nutritious and safer.
- 5. Fish powder and paste can be mixed with other foods to provide extra nutrients
- 6. Serve fish with leafy green vegetables, and other rainbow foods.







Adegoye Grace. A

STATE UNIVERSITY



### **BIBLIOGRAPHY**

- Home Garden Toolkit, World Vegetable Center. <u>https://toolbox.avrdc.org/</u>
- USDA Food and Nutrition Service US Department of Agriculture. <u>https://www.myplate.gov/</u>
- https://www.cdc.gov/breastfeeding/about-breastfeeding/
- Brown J.E. (2017). Nutrition Through the Lifecycle. Sixth edition. Wadsworth, Inc.











#### **MODULE 3 FOOD SAFETY** FISH SAFETY AND HANDLING

#### Nourishing Nations Project

#### Nourishing Nations Project

August 2021/Delta State, Nigeria










### SAFE FISH HANDLING AND PRACTICES



Adegoye G A, 2021 Safe practices, a barrier to fish contamination.









# **KEYS TO FOOD SAFETY**



WASH- wash your hands, utensils, cutting boards.



COOK- cook fish thoroughly to kill germs or bacteria.



SEPARATE- separate raw fish from processed or ready to eat food.



REFRIGERATE (Keep cool)- keep fish products at a low temperature. In the absence of a refrigerator use ice cubes or cold water.





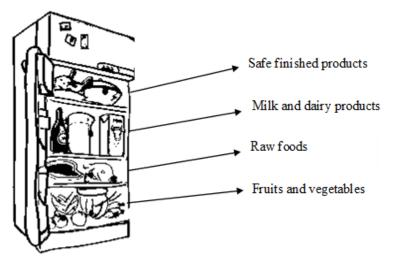


ATE UNIVERSITY<sub>T</sub>

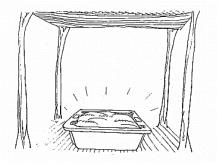
aquatic food security



### KEEP RAW FISH UNDER A COLD TEMPERATURE







# Keep raw fish and processed fish separately in a refrigerator

Adopted from FAO/PAHO-WHO 2014, Food Handlers Manual.

Keep raw fish in a container with ice cubes and enough clean seawater and/ or cover under shelter with a wet clean cloth if there is no ice.

Diei Y and Ndiaye 0,1998.









# **UNSAFE CONDITIONS THAT CAN SPOIL FISH**

**Temperature:** raw fish spoils quickly when it is not under a cold or chilled condition.



**Air:** human needs air (oxygen) to survive, so do food spoilage organisms.

**Time:** fish spoils when it stays for long periods of time under unsafe conditions.

**Moisture:** Dried fish spoils when they stay too long under wet conditions.



**Food:** food spoilage germs and other insect or animals feed on fish as food and cause spoilage



**Acidity:** neutral condition like water favors some food spoilage germs

Adegoye Grace A.









### WHY DO WE NEED TO PRACTICE FOOD SAFETY?



Keep germs or disease-causing agents out of food



Enable safe and quality food free from germs



Prevent untimely death from food poisoning



Protect us from getting sick (germs)



Reduce hospital bills for treatment



Reduce time spent sick in the hospital

Adegoye Grace .A









# **FOOD-BORNE ILLNESSES**

Food-borne illnesses or **illnesses** are caused by germs that can make us sick when they get into the food we eat or water that we drink.

How to know if you are suffering from food-borne sickness



Headache



Sweating



Fever



Stomach pain/discomfort



Vomiting



Stooling

Adegoye Grace .A







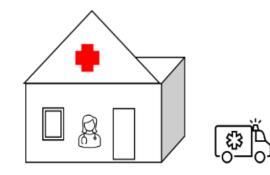


# SAFE PRACTICES

- 1. Do not handle fish if you suffer from these:
- Coughing
- Vomiting
- Stooling
- Fever
- Headache
- Stomach upset



2. Visit hospital for treatment





Adegoye Grace A.



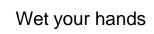


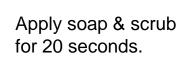




# HANDWASHING TIPS FOR FISH HANDLERS



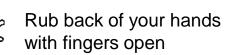






Rub palm to palm







Rub palm to palm with fingers open





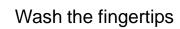




Rub the thumb



9



Rinse your hands with clean water



Air dry your hands. Now your hands are safe ()

Adegoye Grace .A







I STATE UNIVERSITY GLOBAI AQUATIC FOOD SECURITY



#### WHEN TO WASH YOUR HANDS Wash your hands



After handling raw fish or meat.



Before handling any food



After picking your nose, scratching your body or shaking hands





After using the toilet or changing baby's diaper



If you sneeze or cough into your hand



Hand sanitizer does not replace handwashing

Adegoye Grace .A





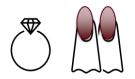


### PERSONAL HYGIENE OF FISH PROCESSORS





Wash your clothes, apron, and headwear regularly with soap and clean water.



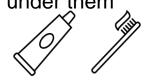
Do not wear jewelry, ring, nail polish while handling fish



Bath at least once a day, especially after the day's job



Cut your fingernails to prevent germs from hiding under them



Brush your teeth at least once daily

Adegoye Grace .A









### **PERSONAL PROTECTIVE WEARS**



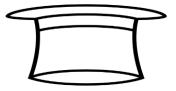






Photo by Alaina Dismuke

Picture from Amazon.com









## BIBLIOGRAPHY

FAO/PAHO-WHO course for food handlers. Food and Agriculture Organization of the United

Nations Regional Office for Asia and the Pacific Bangkok, 2014. Food Handler's Manual.

#### https://iris.paho.org/handle/10665.2/34129

- Diei Y., and O. Ndiaye., Guide to proper artisanal fish handling and processing practices. 1998.
  Programme for the Integrated Development of Artisanal Fisheries in West Africa Programme (IDAF), Cotonou, Benin, 35p. IDAF/WP/129. <u>http://www.fao.org/3/an685e/an685e.pdf</u>
- Some notes on fish handling and processing. FOA <a href="http://www.fao.org/3/x5927e/x5927e01.htm">http://www.fao.org/3/x5927e/x5927e01.htm</a>
- Servsafe Manager, 2017. 7<sup>th</sup> Edition. National Restaurant Association Educational Foundation.







TE UNIVERSITY...





#### **MODULE 4 FISH PROCESSING TECHNIQUES** FISH PROCESSING

#### **Nourishing Nations Project**

August 2021/Delta State, Nigeria

Photo by: Ayoola Babatunde. M









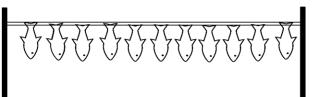
# **FISH PROCESSING METHODS**

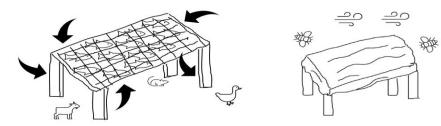
#### Sun-drying



Source: Internet

Do not dry fish on the ground. It increases the risk of contact with dirt, germs, insects, and animals.





Images by: Adegoye Grace A.

Dry fish by hanging or on a raised net tray to reduce exposure to germs, dirt, and stray animals. Cover with plastic or polythene nylon when necessary.









# **FISH PROCESSING METHODS**

#### Salting

- Salting is a very good method to keep food spoiling germs away from food.
- It can be combined with other methods like smoking and drying.
- It slows down the growth of food spoiling germs
- Drying and salting is a good way to keep fish or animal protein for a longer time where there is no refrigeration or electricity.
- Two types of salting are: Dry salting (rub or sprinkle salt directly on the fish) and wet salting (soak fish in salty water).



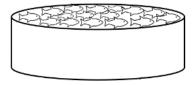
Images by: Adegoye Grace A.













# **FISH PROCESSING METHODS**

#### Smoking



Metallic smoking kiln Adegoye Grace. A



Traditional smoking mud kiln (Nigerian Smoked Fish Market Potential)



#### Three processes or stages of fish smoking

Cooking at a very high heat for 1-2 hours

Drying at a low heat for 2 hours

Smoking at a moderate heat for about 2 days







#### **MODERN METHODS OF FISH PROCESSING**



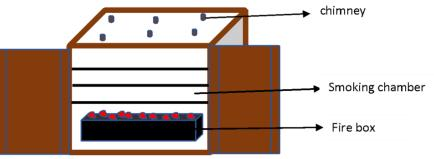
**Gas Griller** 



**Modernized Charcoal Griller** 



Modern or Electric Oven



Modern Fish-smoking Kiln

Photos by: Adegoye Grace A.





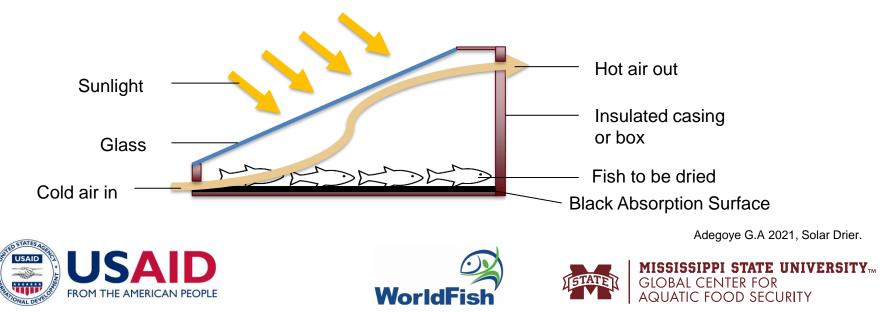




# **MODERN METHODS OF FISH PROCESSING**

#### Solar-drying

- Solar drying is a modern method of drying fish.
- Fish is placed and dried in a solar dryer and placed outside in the sun.
- It can be locally made and its easy to operate.
- It produces better quality dried fish product.

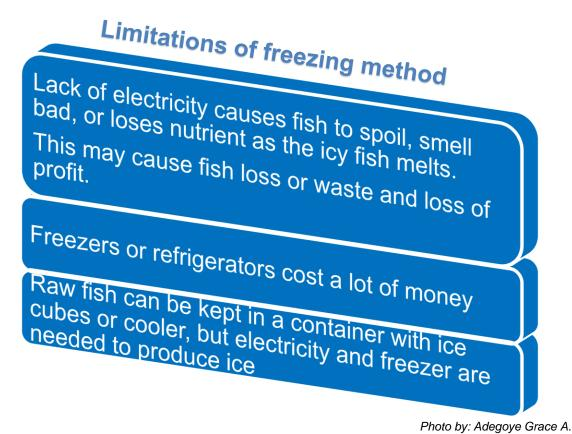




# **MODERN METHODS OF FISH PROCESSING**

#### **Freezing- chilling**













## LOCAL PROCESSED FISH PRODUCTS

**Smoked fish:** smoke can kill bacteria or germs and make fish stay in a safe condition longer.








Photo by: Adegoye Grace A.

Attract flies and rodents.

Smoke can cause poor vision, poor breathing, and certain types of cancer.

**Barbequed fish** are grilled. They look nice and tastes good.



https://www.jessicagavin.com/grilled-salmon/

Barbequed fish may be exposed to dust and smoke









# LOCAL PROCESSED FISH PRODUCTS

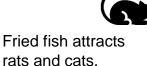
#### **Sundried fish**

Removes water content from the fish to make it last longer without going bad.



- Exposure to sand, dust, flies, pests, and rats
- Mold grows on dried fish when stored under wet (humid) conditions.

**Fried fish** has a nice taste, and smell. Some nutrients may be loss through frying.



Fried foods may increase the risk of heart disease and stroke. (American Heart Association)

Photos by Nuntah Joseph and Adegoye Grace A.



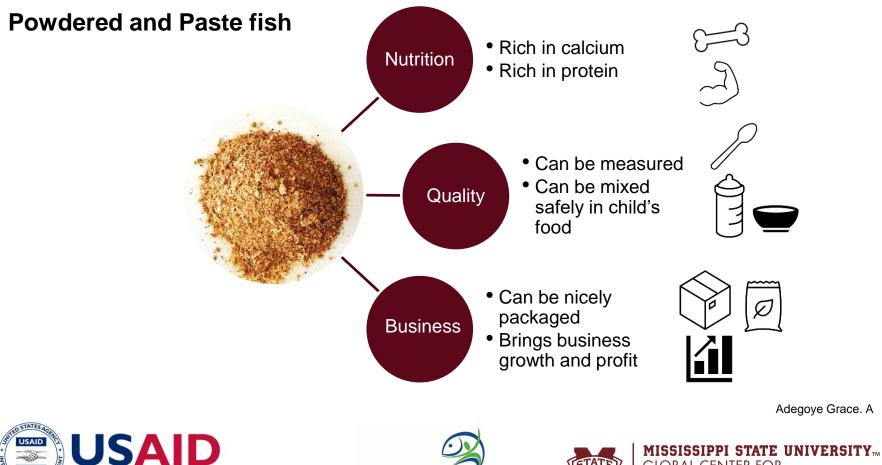






FROM THE AMERICAN PEOPLE

#### **MODERN PROCESSED FISH PRODUCTS**



WorldFis

GLOBAL CENTER FOR AQUATIC FOOD SECURITY



#### FISH PRODUCTS FROM MODERN METHODS



FROM THE AMERICAN PEOPLE






MISSISSIPPI STATE UNIVERSITY GLOBAL CENTER FOR AQUATIC FOOD SECURITY



#### FISH PROCESSING AND PROCEDURES



**Remove scale** 

**Remove fin** 

Remove intestine

**Remove gill** 

**Cleaning-remove slime** 

Photos by: Adegoye Grace A.









### **FISH PROCESSING-CUTTING**

Fish cutting: Cutting of the head, cutting into large or small pieces (chunks); splitting, filleting.

- 1. Fish splitting is cutting the fish open
- 2. Fish filleting: separating the flesh of the fish from the bone.



Cut the fish into sizes and shapes Photos by Dismuke Alaina



**Fish Splitting** 



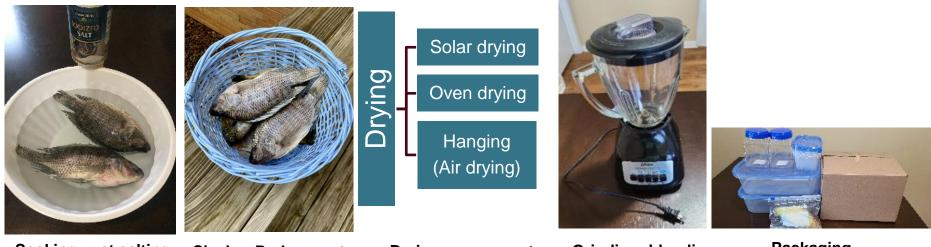
Fish fillet Photo by Adegoye Grace







#### FISH PROCESSING AND PREPARATION



Soaking- wet salting

Sieving-Reduce water

Drying-remove water

**Grinding- blending** 

Packaging

Photos by: Adegoye Grace A.









### FISH PROCESSING AND PROCEDURE

**1. Fermentation:** Raw fish is kept under a warm condition in the fermentation tank for a period ranging from a few hours to a week or weeks

- 2. Pasting: Fish paste can be produced by fermentation and by grinding
- After fermentation ->Rinse the fish with seawater or clean water- > Add salt as preservative-> Package
- ii. Rinse raw fish in clean water







Adegoye Grace A.









# **ADDITIONAL TIPS:**

Use quality wood for smoking to have a quality smoked fish product.

Use hard and dry woods.

Use quality charcoal for smoking

Do not use rubber-like and painted woods for smoking.

Do not use plastics, nylon, or rubbish for fish smoking









#### BIBLIOGRAPHY

FAO/PAHO-WHO course for food handlers. Food and Agriculture Organization of the United

Nations Regional Office for Asia and the Pacific Bangkok, 2014. Food Handler's Manual.

https://iris.paho.org/handle/10665.2/34129

- Diei Y., and O. Ndiaye., Guide to proper artisanal fish handling and processing practices. 1998. Programme for the Integrated Development of Artisanal Fisheries in West Africa Programme (IDAF), Cotonou, Benin, 35p. IDAF/WP/129. <u>http://www.fao.org/3/an685e/an685e.pdf</u>
- Some notes on fish handling and processing. FOA <u>http://www.fao.org/3/x5927e/x5927e01.htm</u>
- Nigerian Smoked Fish Market Potential. <u>https://www.meat-machinery.com/meat-processing-insight/Nigerian-smoked-fish-market-potential.html</u>

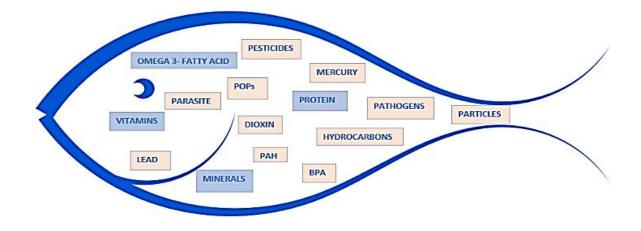






TE UNIVERSITY<sub>""</sub>





#### MODULE 5 FISH POISONING AND CONTAMINATION FISH CONTAMINATION

#### **Nourishing Nations Project**

August 2021/Delta State, Nigeria

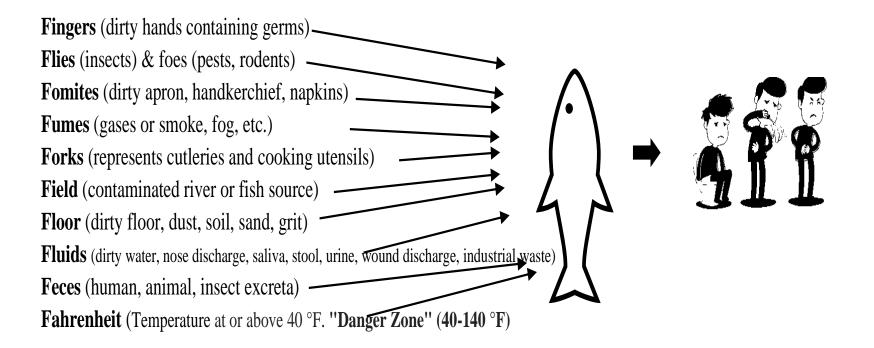








### **FISH CONTAMINATION**



Adegoye G.A. 2021, Sources of fish contamination



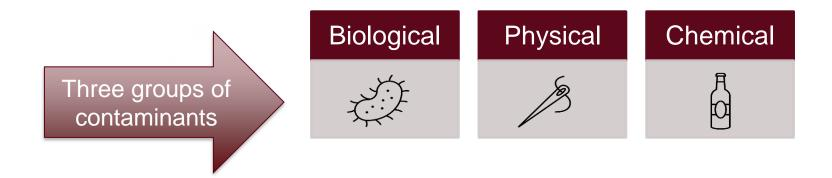






### WHAT ARE CONTAMINANTS

- Contaminants are any object, thing, or germs that can cause danger and harm us when present in our food or water.
- Contamination is when a harmful substance is present in food, drink, or water meant for \* eating or drinking.









PI STATE UNIVERSITY



#### **BIOLOGICAL CONTAMINANTS OR HAZARD**

**Biological contaminants or hazards** in food are pathogenic organisms capable of causing foodborne illnesses or diseases and food spoilage. Pathogens or germs include bacteria, fungi, viruses, protozoa, prions. Some plants and seafood also carry harmful toxins. Mold on dried fish containing aflatoxin is also included in this group.











#### **PHYSICAL CONTAMINANTS OR HAZARD**

*Physical contaminants* or hazards are harmful objects or materials that can be seen, touched or felt. Examples are a piece of glass, wood, dust, dirt, sand, metal shavings from knives, a piece of bone, or sharp part of fish like the fin, pieces of plastic, stones, bandages, bag ties, hair strand, and other items used by the fish processor.











### **CHEMICAL CONTAMINANTS OR HAZARDS**

**Chemical contaminants** or hazards are any substance in liquid, solid, or gaseous form that can cause danger or harm to humans when present in food. Examples are pesticides, sanitizers, cleaning substances, disinfectants, chemical (mercury, lead, detergents or soap), smoke, and gas.











#### **BIOLOGICAL CARRIERS OF DISEASES**

Animals; pests, and insects/ flies e.g., houseflies, cockroaches are biological carriers of germs.

GOB JA









# How do harmful agents get into fish products?

Dirty hands containing germs



Dirty plates, knives, buckets, or cutting slabs



Dirty and polluted water and ingredients

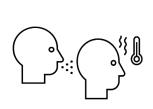


✤ Animals, insects, and birds



- Dirty floors and surroundings, uncovered waste
  bins
  bins
- Dirty clothes, napkins, handkerchief, and aprons

Sick person (fish handler)



Adegoye Grace A.









# **FISH TOXINS AND POISONS**

**Fish toxins:** Aflatoxin (mold growth on dried fish), Ciguatoxin (found in some marine algae.) **Chemicals poisons:** like polyaromatic hydrocarbons, mercury, and lead.

#### Common symptoms of toxins OR poisons:

Dizziness	Numbness	
Sweating	Vomiting	
Headache	Confusion or memory loss	
Tingling	Abdominal pain, coma, etc.	

Effect of fish contamination and poisoning- See Module 3; Food safety.









## SAFETY GUIDELINE ON PESTICIDE USE AND WARNINGS

Fish is contaminated by pesticide from containers that are dropped into rivers, lakes, and seas.	Large fish are more likely to have a high level of pesticides in their flesh	Pesticides can build up to a toxic level in the body of the consumer	Small fish may be safer for children to reduce the risk of poisoning
Do not spray pesticide directly on raw or processed fish to kill germs, flies, or insects	Keep fish products safe from pesticide exposure.	Spray your shop before going home, after the day's sales if you must.	Take pesticides away from children's reach

Adegoye G.A 2021.

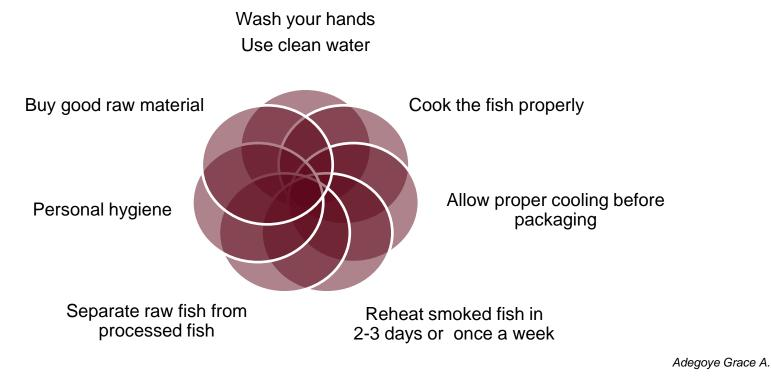








#### HOW TO STOP OR PREVENT HARMFUL SUBSTANCE FROM GETTING INTO FISH PRODUCTS











# HOW TO HANDLE AN OPEN WOUND

Open wounds and cuts are sources of biological contaminants. They can be very dangerous





- 1. Wash your hands immediately with clean water
- 2. Do not leak the blood or stop the flow by putting it in your mouth
- 3. Apply pressure on the site of the wound to stop the blood flow
- 4. Apply disinfectant like methylated spirit, or hydrogen peroxide
- 5. Cover all wounds with a waterproof bandage or adhesive (plaster)
- 6. Go to the hospital if the bleeding does not stop







MISSISSIPPI STATE UNIVERSITY GLOBAL CENTER FOR AQUATIC FOOD SECURITY

Photos by: Adegoye Grace A.



# **ADDITIONAL TIPS**



Check your body for fever, and stay at home if you are sick

Call or visit your nurse or health caregiver for checkup

Visit hospital for proper care if you did not feel better

Use your pills as directed by the doctor and complete the treatment to prevent sickness from recuring.

*If you have wounds use gloves while handling fish or spoons if possible* 

Adegoye Grace. A









## **BIBLIOGRAPHY**

- FAO/PAHO-WHO course for food handlers. Food and Agriculture Organization of the United Nations Regional Office for Asia and the Pacific Bangkok, 2014. Food Handler's Manual. <u>https://iris.paho.org/handle/10665.2/34129</u>
- Diei Y., and O. Ndiaye., Guide to proper artisanal fish handling and processing practices. 1998. Programme for the Integrated Development of Artisanal Fisheries in West Africa Programme (IDAF), Cotonou, Benin, 35p. IDAF/WP/129.

http://www.fao.org/3/an685e/an685e.pdf

- Some notes on fish handling and processing. FOA <u>http://www.fao.org/3/x5927e/x5927e01.htm</u>
- Federal Republic of Nigeria Official Gazette: No. 27 Lagos, 15<sup>th</sup> February 2016. Vol.103. Short Title: National Environmental Health Practice Regulations, 2016, Page B223-266.







ATE UNIVERSITY...





#### MODULE 6 HYGIENE RULES AND GOOD PRACTICES

#### **Nourishing Nations Project**

August 2021/Delta State, Nigeria









# SANITARY REQUIREMENTS OF FISH PROCESSING PREMISES

Clean fish processing environment (Sanitize and disinfect work area)



Clean water supply source for hand washing and fish processing.

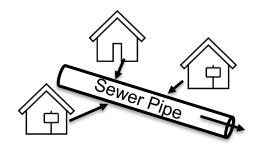




Clean toilet or sanitary improved latrine



Free flowing channel for waste waster







# SANITARY REQUIREMENTS OF FISH PROCESSING PREMISES

Fish processing site or kitchen must **NOT** be close to a latrine or a dumping sites.

A sanitary waste bin with a well-fitted lid. Raise it 4 inches or 10 cm above the ground to keep rats, rodents, and flies out.





Fish processing kitchen must have enough openings for fresh air and light.

Adegoye Grace. A









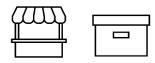
#### **OTHER SANITARY AND HEALTH** REQUIREMENTS

A cold room or a cold storage facility



Fish processors should attend food safety training at

Adequate space and equipment for storage.



Fish processors must check their state of health two times a year, even if they do not appear sick.

> A

\$ \$ \$ \$

Adegove Grace. A



least once a year.






**STATE UNIVERSITY GLOBAI** AQUATIC FOOD SECURITY





## **SANITARY RECOMMENDATIONS**

Use material that will not allow rats to get into your kitchen or store. Repair broken floors, walls, and cracks to keep rodents out of the kitchen or shop. Call a trained pest manager. Remove water-holding containers where mosquitoes can live.



Use insect nets on the windows and doors to prevent flies.

Remove cobwebs from the ceilings












# SANITARY RECOMMENDATIONS

Sanitary disposal of spoiled fish, fish waste, and other domestic waste generated during processing.



Diei, Y. and Ndiaye, O. (1998). Guide to proper artisanal fish handling and processing practices. FAO.

Always wash your hands after cleaning the waste bin and before handling fish.









MISSISSIPPI STATE UNIVERSITYGLOBAL CENTER FORAQUATIC FOOD SECURITY

#### Wash the waste bin with soap and disinfectant.





## **ENVIRONMENTAL SANITATION**



Photo by: Ayoola Babatunde. M

- Sweeping
- Mopping floors
- Wetting floors to prevent dust
- Washing floors and surfaces
- Picking trash
- Cleaning drainages
- Clearing dump sites
- Cutting overgrown weeds







MISSISSIPPI STATE UNIVERSITY

GLOBAL CENTER FOR

AQUATIC FOOD SECURITY



## **DISINFECTION (KILLING GERMS)**

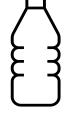
Disinfection is the act of killing germs or disease-causing agents in the environment,

processing equipment, material, and surfaces where fish may likely be placed.

Instruction: Always use clean water, add 1 teaspoon of bleach or chlorine to 10 liters of water.



1bucket= 10 liters



Chlorine 1 liter



1 glass of water =150 ml



1 teaspoon =

10 ml

Adegoye G.A. Adopted from Diei, Y. and Ndiaye, O. (1998). Guide to proper artisanal fish handling and processing practices. FAO









## **GOOD PRACTICES**

Good practices and a clean environment are required to have good result in the fish processing business.

**Good Practices includes:** 

- **1.** Good Hygiene Practices
- 2. Good Aquaculture Practice (in fisheries or aquatic food processing)
- **3.** Good Transport Practices
- **4.** Good Handling and Packaging Practices
- **5.** Good Storage Practices









## GOOD HYGIENE PRACTICES GOOD AQUACULTURE PRACTICE

#### 1. Good Hygiene practices (GHP)

- Hygiene and safety rules for fish handlers and processors (Module 3)
- Sanitary requirements of the fish processing premises

#### 2. Good Aquaculture Practices

Good practices in fish or seafood processing (Module 3 and 4)



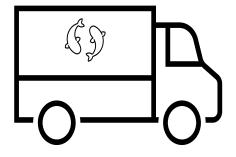






# **GOOD TRANSPORT PRACTICES**

- i. During transportation, keep fish in ice flakes or crushed block ice.
- ii. If transporting fish by road, it must be carried by protected and refrigerated trucks in good condition.
- iii. Always keep the truck neat and clean. Also disinfect the truck to kill germs if needed
- iV. Do not transport fish products in the same vehicle with:
  - ✓ Chemicals
  - ✓ Pesticides
  - ✓ Live animals
  - ✓ Humans











### GOOD HANDLING AND PACKAGING PRACTICES

Good handling and packaging practices will protect all fish products from harmful

#### substances and waste



- Fish products could be packed in carton, paper, or jute bags with plastic.
- It can also be packed in a recyclable or reusable plastic (BPA free) container with a tight lid cover.

Photo by: Adegoye Grace A









### **GOOD HANDLING AND PACKAGING PRACTICES**

#### Safe packaging tips:

- 1. Allow the processed fish to cool down before packaging.
- 2. Sort fish products before packaging
- 3. Handle them with care to avoid breaking them mistakenly.
- 4. Always place your packaging materials on the table or on a sanitized platform.
- 5. Use a solid, dry, clean, water -proof, and easy to handle material and stack.
- 6. Do not put too many fish or overload the packaging material.











# **GOOD STORAGE PRACTICES**

Storage of the final products is essential to prevent spoilage and waste. Good storage makes fish to last longer and stay safe in a good shape and form.

- 1. Store final products on shelves, wood planks, trays, trolleys, or in baskets.
- 2. Store in a dry, cool, well-aerated clean, and with natural lighting room.
- 3. Ensure a distance of **at least 15 cm (5.9 in) from the walls, ceiling, and ground level**.
- 4. Ensure the product is dry enough to prevent the growth of mold and keep fish product away from insects, rodents, or stray animals.









### **GOOD STORAGE PRACTICES**

**1.** Heat smoked fish regularly. During rainy season every 2-3 days, and once a week during the dry season

2 Always store in a clean condition free of dirt contacts or f

- 2. Always store in a clean condition, free of dirt, garbage or food waste.
- 3. Observe or check the products regularly and carefully.
- 4. Store finished fish products processed at different times or days separately and label.

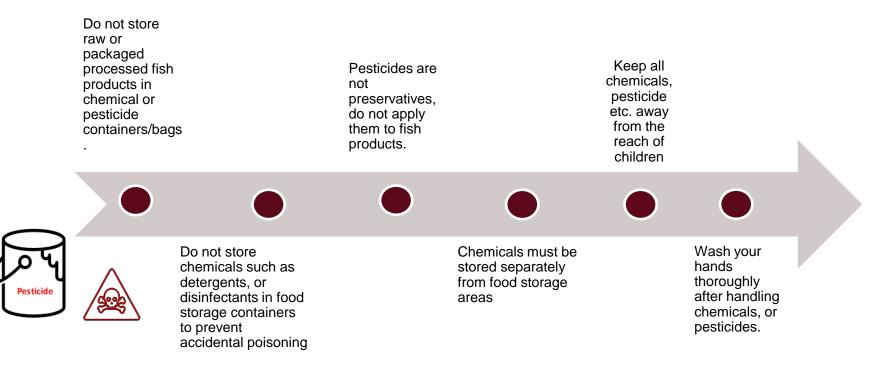








### SAFETY INSTRUCTIONS ON CHEMICAL HANDLING



Adegoye Grace. A









## BIBLIOGRAPHY

- FAO/PAHO-WHO course for food handlers. Food and Agriculture Organization of the United Nations Regional Office for Asia and the Pacific Bangkok, 2014. Food Handler's Manual. <u>https://iris.paho.org/handle/10665.2/34129</u>
- Diei Y., and O. Ndiaye., Guide to proper artisanal fish handling and processing practices. 1998. Programme for the Integrated Development of Artisanal Fisheries in West Africa Programme (IDAF), Cotonou, Benin, 35p. IDAF/WP/129.

http://www.fao.org/3/an685e/an685e.pdf

- 3. <u>http://www.fao.org/3/x5927e/x5927e01.htm</u>
- 4. Federal Republic of Nigeria Official Gazette: No. 27 Lagos, 15<sup>th</sup> February 2016. Vol.103. Short Title: National Environmental Health Practice Regulations, 2016, Page B223-266.











# MODULE 7 ECONOMIC AND NUTRITION BENEFITS OF QUALITY FISH PRODUCTS

#### **Nourishing Nations Project**

August 2021/Delta State, Nigeria











The better the quality, The better your income, The better your life.

Photo by: Ayoola, Babatunde M







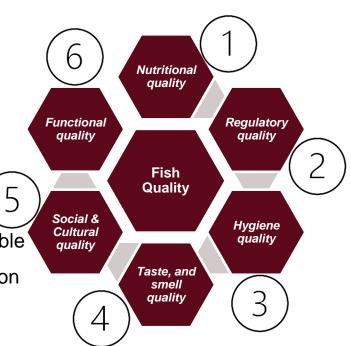


## **FISH QUALITY**

Quality fish can be described as a fish product that is free from any harmful materials, or germs, and meets customer's satisfaction.

#### How to know a quality fish product

- 1. Has or retains the nutrient after processing
- 2. Meets the processing procedures and standards
- 3. Prepared in a clean and hygienic condition
- 4. Tastes and smells good
- 5. Appeals to the customers and is attractive and acceptable
- 6. Stored and transported under the right and safe condition



Adegoye G.A 2021.

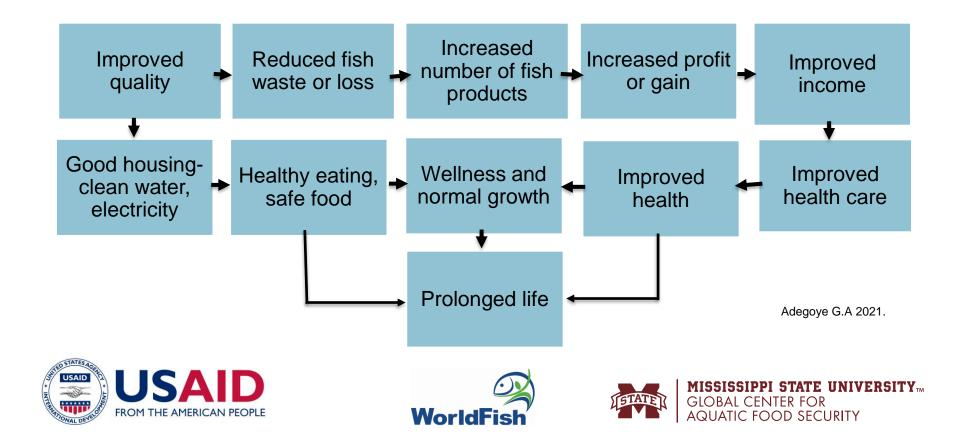








#### HOW CAN QUALITY FISH PRODUCT IMPACT YOUR INCOME AND WELLBEING





#### **HOW TO REDUCE FISH WASTE**

Reduce the price of the older fish products in stock.

First-in-first-out: Arrange the fish products with the closest best use by date in the front line of the shelf or desk.

Buy only the quantity you can process, preserve, and store.

Always use good packaging materials such as cartons, jute bags, and reusable plastics.

Ensure sanitary disposal of fish waste generated on daily basis.









#### NUTRITION AND HEALTH BENEFITS OF QUALITY AND SAFE FISH PRODUCT

Quality fish product:

- 1. Provide enough quantity and quality of nutrients needed for brain development and normal growth in children and pregnant women.
- 2. Lowers the risk of foodborne illnesses
- 3. Lowers the rate of visiting hospitals due to unsafe fish consumption.
- 4. Lowers the risk of food poisoning and foodborne illnesses
- 5. Reduces hospital bills due to foodborne illnesses
- 6. Lowers the risk of exposure to harmful substances
- 7. Improves nutrition and wellbeing.







TE UNIVERSITY...



## ECONOMIC BENEFITS OF QUALITY FISH PRODUCTS

Quality fish products
will attract more
buyers.

Reduction in postharvest and postfarmgate loss

Reduce fish waste and spoilage

Fish will be available to consumers year round

New business opportunity

Reduce the economic loss and hospital bills due to foodborne illness, food poisoning.

New job opportunity for youths and women – economic empowerment Canned fish can offer both nutrition and economic support.









#### HOW TO RECOGNIZE SPOILED OR POOR-QUALITY FISH TO AVOID ECONOMIC LOSS AND WASTE

- Dropped scale
- Presence of offensive odor
- Sunk eyes
- Dark brown gills
- Flabby skin
- Attract flies
- Presence of worms or insect larva, mold, and black spots

- Rodent bites and rat droppings
- Thawed fish
- Wound, injury, or bruise on fish
- Bad taste (cooked or processed product)
- For canned fish;
- check for leakages,
- expiration,
- dent, bulging, and rusting on the can

Photo source: internet









## BIBLIOGRAPHY

- WorldFish. (2018). WorldFish Nigeria Strategy 2018–2022. WorldFish. Strategy: 2018-09., 1–16.
- Jonell, M. (2019). The Beijer Institute of Ecological Economics Beijer Discussion Paper Series No. 266 The role of seafood for sustainable and healthy diets. August.
- Cailliau, B. (2013). Hygiene and food safety. Aide Soignante, 27(148), 25–29. <u>https://doi.org/10.1016/j.aidsoi.2013.04.009</u>
- Diei Y., and O. Ndiaye., Guide to proper artisanal fish handling and processing practices. 1998. Programme for the Integrated Development of Artisanal Fisheries in West Africa Programme (IDAF), Cotonou, Benin, 35p. IDAF/WP/129.

http://www.fao.org/3/an685e/an685e.pdf









# **AUTHORS**

Adegoye Grace Adeola, D.D, MEH, REHO, LEHO.
 Ph.D. Candidate,
 Department of Food Science, Nutrition, and Health Promotion.
 Mississippi State University.

Terezie Tolar-Peterson, EdD, RD, LD, FAND
 Associate Professor,
 Department of Food Science, Nutrition, and Health Promotion.

Mississippi State University.









## ACKNOWLEDGMENTS

We appreciate the contribution of all the experts from various field in validating this educational material. Thanks to Professor Moses. A. Omishakin; Bamidele.B. Oni, (M.Sc. REHO, LEHO); Nicole, Reeder (M.Sc., R.D); Jasmine, Hendrix (M.Sc.); Dr. Rahel Matthew; Professor Juan. L. Silva; Professor Henrietta, Ene-Obong; and Dr. Joseph, Nuntah.







TE UNIVERSITY...