



pubs.acs.org/acsaelm Article

Spinterface Effects in Hybrid La_{0.7}Sr_{0.3}MnO₃/SrTiO₃/C₆₀/Co Magnetic Tunnel Junctions

Ilaria Bergenti,* Takeshi Kamiya, Dongzhe Li, Alberto Riminucci, Patrizio Graziosi, Donald A. MacLaren, Rajib K. Rakshit, Manju Singh, Mattia Benini, Hirokazu Tada, Alexander Smogunov, and Valentin A. Dediu



Cite This: ACS Appl. Electron. Mater. 2022, 4, 4273-4279



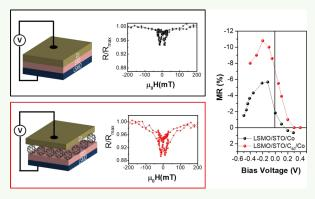
ACCESS

III Metrics & More

Article Recommendations

s Supporting Information

ABSTRACT: Orbital hybridization at the Co/C_{60} interface been has proved to strongly enhance the magnetic anisotropy of the cobalt layer, promoting such hybrid systems as appealing components for sensing and memory devices. Correspondingly, the same hybridization induces substantial variations in the ability of the Co/C_{60} interface to support spin-polarized currents and can bring out a spin-filtering effect. The knowledge of the effects at both sides allows for a better and more complete understanding of interfacial physics. In this paper we investigate the Co/C_{60} bilayer in the role of a spin-polarized electrode in the $La_{0.7}Sr_{0.3}MnO_3/SrTiO_3/C_{60}/Co$ configuration, thus substituting the bare Co electrode in the well-known $La_{0.7}Sr_{0.3}MnO_3/SrTiO_3/C_{60}/C_{60}$ magnetic tunnel junction. The study revealed that the spin polarization (SP) of the tunneling currents escaping from the Co/C_{60} electrode is



generally negative: i.e., inverted with respect to the expected SP of the Co electrode. The observed sign of the spin polarization was confirmed via DFT calculations by considering the hybridization between cobalt and molecular orbitals.

KEYWORDS: tunnel junction, spinterface, molecular spintronics, C₆₀, hybrid interface, spin-dependent density of states

INTRODUCTION

The formation of a hybridized layer at the interface between ferromagnetic metals and organic semiconductors has been proven to be efficient in the modulation of the magnetic and spin properties of both components.^{1,2} An illustrative example is represented by the interface between the pure carbon allotrope buckminsterfullerene (C₆₀) and ferromagnetic 3d metals,³⁻⁵ such as Co. Orbital hybridization at the interface between a C₆₀ overlayer and an epitaxial ultrathin film of Co(0001) leads to a considerable change in the magnetic anisotropy of the Co,6 able to induce a magnetization reorientation transition from in-plane to out-of-plane in the ferromagnetic layer and a magnetic hardening. Correspondingly, the nonmagnetic C₆₀ molecule is also modified,⁸ becoming spin active by acquiring a net magnetic moment as a consequence of coupling of the carbon atoms closest to the underlying Co.

These unusual features liven up the Co/C_{60} interface as a fascinating element for the modulation of the spin functionality in solid-state devices: the magnetic hardening of a FM layer, obtained by interfacing it with an organic molecule, is of technological interest in spintronic memories⁹ and also the induced spin selectivity at the interface is fundamental for the spin injection. ¹⁰ In this regards, spin transport has been proved

to depend on the coupling of C_{60} molecules on the magnetic surface in case of fcc-Co(111)/ $C_{60}^{}$ and Cr(001)/ $C_{60}^{}$.

Here we prove that $\mathrm{Co/C_{60}}$ interface can be integrated in the prototypical magnetic tunnel junction (MTJ) $\mathrm{La_{0.7}Sr_{0.3}MnO_3/SrTiO_3/Co}$ (LSMO/STO/Co), ¹³ resulting in a change of the spin tunneling current of the device. We address this issue by inserting an ultrathin $\mathrm{C_{60}}$ molecular layer at the interface with the ferromagnetic Co layer acting as a spin-polarized electrode and by comparing the magnetotransport properties of LSMO/STO/C₆₀/Co MTJ with those of the reference LSMO/STO/Co MTJ. Given that spin-polarized tunneling in an MTJ depends on the band structure of the insulating barrier, on the properties of ferromagnetic layers, and even more critically on those of their interfaces, an investigation of TMR values and sign together with a calculation of spin conductance in an MTJ thus provides a direct method to test the spin polarization at the $\mathrm{C_{60}/Co}$

Received: March 7, 2022 Accepted: August 10, 2022 Published: August 24, 2022






interface, allowing unlocking of potential applications of the Co/C_{60} interface in solid-state spintronic devices.

EXPERIMENTAL METHODS

Experiments. Cross-bar LSMO/STO/Co and LSMO/STO/C₆₀/ Co were obtained by a shadow-masking technique on single-crystal NdGaO₃ (NGO) (110) substrates. An LSMO layer that was 15 nm thick was deposited by a channel spark ablation method following the procedure described by Graziosi et al.¹⁴ The STO tunneling barrier (5 nm) was grown with the same CSA technique under an O2 atmosphere (10⁻² mbar), keeping the substrate at 700 °C. The Co top contact was obtained by e-gun evaporation under UHV ($P < 10^{-9}$ mbar) at room temperature. The 2 nm thick C₆₀ layer was deposited on STO by thermal evaporation with a ultralow flux MBKomponente cell with a growth rate of 0.15 Å/s. The Co top contact was obtained by e-gun evaporation under UHV (P < 10⁻⁹ mbar) at room temperature. C₆₀ was not damaged by the fabrication of the top Co electrode. 15 Metallic contacts were provided by gold pads evaporated on the LSMO and the Co electrodes. Junctions were 500 μ m \times 500 μ m in size. The overall structures are depicted in Figure 1.






Figure 1. Schematic drawings of MTJ junctions: (a) reference device La_{0.7}Sr_{0.3}MnO₃/SrTiO₃/Co; (b) C₆₀-seeded MTJ.

Transmission electron microscopy (TEM) was employed for structural characterization, using a probe-corrected JEOL ARM200cF instrument that was operated at 200 kV and was equipped with a cold field emission electron gun and a Gatan Quantum electron energy loss spectrometer. Cross-sectional samples were prepared using standard "lift-out" procedures on an FEI Nova Nanolab Focused Ion Beam instrument.

The topography of C₆₀ films was investigated by using an AFM Smena microscope (NT-MDT, Moscow, Russia) in noncontact mode (NCM) under ambient conditions. Silicon cantilevers were employed.

Spin transport measurements were performed using an exchange gas cryostat, equipped with an electromagnet. A van der Pauw configuration was adopted to minimize the contributions from the electrode resistances. The TMR was measured by sweeping the magnetic field in the plane of the device, while applying various constant biases through the junction by using a Keithley 2400 SMU in the temperature range 100-300 K, with a maximum applied field of μ_0H = 0.9 T. The LSMO electrode was biased, while the Co was grounded.

Density Functional Theory Calculations. We performed spinpolarized ab initio calculations using the plane wave electronic structure package Quantum ESPRESSO¹⁶ in the framework of density functional theory (DFT). We used Perdew-Burke-Ernzerhof parametrization (PBE) for exchange-correlation functionals and the ultrasoft pseudopotential formalism. Energy cutoffs of 30 and 300 Ry were employed for the wave functions and the charge density, respectively. The C₆₀/ferromagnetic interface was simulated using a seven-layer slab of hcp-Co (0001) and a 4 × 4 in-plane periodicity. The full system was first relaxed, fixing four Co bottom layers at their bulk positions and using a 2×2 k-point mesh; then the electronic properties of the relaxed structure were studied using a finer 6 × 6 mesh of k-points. The same computational parameters as in ref 17 were used.

RESULTS AND DISCUSSION

A high-resolution transmission electron microscopy (HR-TEM) cross-section image of LSMO (15 nm)/STO (5 nm)/ Co (50 nm) confirms the excellent morphology of the MTJ. Figure 2a clearly shows that LSMO is epitaxial with a (100)

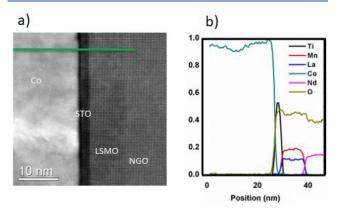


Figure 2. (a) TEM cross section image of the LSMO/STO/Co junction. The STO layer is completely crystalline, along with the LSMO and NGO. (b) EELS analysis of the LSMO/STO/Co junction along the green line.

orientation over the NGO (110) substrate, as well as over the epitaxial STO layer. The Co was polycrystalline, as expected for room-temperature deposition. Images revealed an abrupt epitaxial LSMO/STO interface and a less sharp STO/Co interface, as shown by an EELS scan performed along the cross-section of the sample (Figure 2b).

The insertion of a C₆₀ layer is obtained by depositing the organic layer onto the LSMO/STO. The STO tunnel barrier exhibits a smooth surface (RMS < 0.3 nm: i.e., STO lattice parameter, see section SI1 in the Supporting Information). After the growth of 2 nm C₆₀, the molecules form clusters distributed on the STO surface with an overall roughness of about 1 molecular layer (RMS = 0.7 ± 0.1 nm), as shown in Figure 3. On closer inspection, AFM height profiles (see section SI1) indicate a quite uniform coverage of the surface with an estimated coverage of 98%.

Subsequently, a Co deposition was performed. The partial intermixed layer between Co and C_{60} is unavoidable, given the RMS of the C₆₀ layer, but several works pointed out that the quite compact nature of the C_{60} molecule prevents the diffusion of the Co ion into the molecule. ^{15,18} Moreover, during the Co growth, the C₆₀ molecule maintains its integrity¹⁹ and molecular clusters tend to be incapsulated beneath the Co film. It is worth noting that, even in case of submonolayer deposition, ²⁰ a C₆₀ layer has been used as buffer layer in organic light-emitting diodes to efficiently improve the qualities of the interface with metals by changing the interfacial work functions and the energy level alignment.

Once the role of C₆₀ as decoupling layer between Co and STO was addressed, we addressed transport data measured in the current-perpendicular-to-plane (CPP) geometry. Conduction across the LSMO/STO/Co heterostructure exhibits the typical features expected for a tunneling conduction process (see section SI2), ruling out any possible Ohmic path. The magnetoresistance response at 100 K measured under a bias of V = -0.1 V corresponds to a typical MTJ butterfly curve (Figure 4a). The magnetic switching of both LSMO and Co

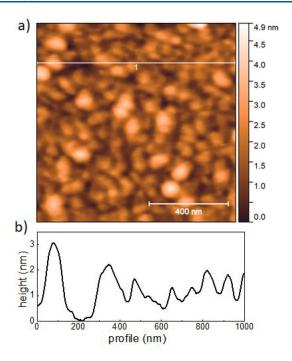


Figure 3. (a) Topography of a 2 nm C_{60} film grown on a STO substrate at room temperature. (b) Line profile measurement along the white line shown in (a).

layers is observed, showing coercive fields of around ± 85 Oe for LSMO and ± 200 Oe for Co. This difference allows for an antiparallel magnetic alignment between the two magnetic electrodes for intermediate magnetic fields. In agreement with previous studies, $^{22-24}$ a lower-resistance state is measured in the antiparallel magnetic configuration when the field is swept,

displaying a negative TMR value of 6%, where the TMR is defined as is defined as TMR = $\frac{R_{AP} - \dot{R}_{P}}{R_{P}}$, where R_{AP} is the resistance in the antiparallel alignment of magnetizations of the electrodes and R_p is the resistance in the parallel alignment. According to Julliere's model TMR is governed by the electron spin polarizations of two magnetic electrodes (P_1 and P_2) so that TMR = $\frac{2P_1P_2}{1-P_1P_2}$. This simplified picture does not consider the complexity of the electronic band structure of the ferromagnet, the nature of the tunnel barrier, and the formation of spin-dependent interfacial states²⁵ that turn out to be of fundamental importance in the description of tunneling phenomena included in the LSMO/STO/Co MTJ.13 Considering that the densities of states for Co and LSMO are both positive, 22 the inverse TMR at negative bias has been interpreted in terms of interfacial hybridization between Co atoms and the STO barrier, producing a change in the Co tunneling spin polarization. The hybridization at the Co/STO interface due to the formation of covalent bonding of Co and O atoms induces a magnetic moment on the interfacial Ti atoms which are aligned antiparallel to the magnetic moment of the Co layer.²⁶ This leads to a negative spin polarization of tunneling across the STO barrier from the Co electrode, inverting the spin polarization at the LSMO/STO interface and hence the TMR signal.

The insertion of a 2 nm thick C_{60} layer acting as a decoupling layer between Co and STO does not change the MR sign, as the hybrid LSMO/STO/ C_{60} /Co MTJ still has a negative TMR (Figure 4b). While the magnetic switching of LSMO is located at field values similar to those observed for the reference LSMO/STO/Co MTJ, i.e. ± 90 Oe, the switching of the Co layer is broader, as a result of the increased Co roughness due to the presence of a C_{60} layer

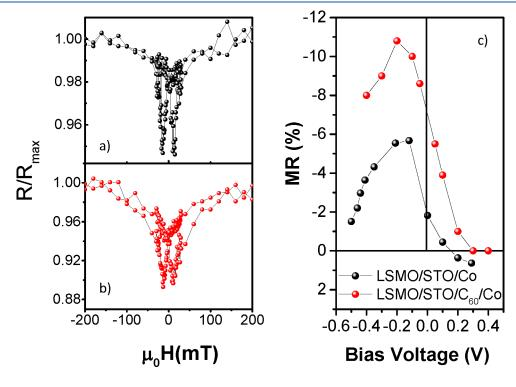


Figure 4. Negative tunneling magnetoresistance (TMR) as a function of applied field for the two junctions (a) LSMO/STO/Co and (b) LSMO/STO/Co $_{60}$ /Co measured with a voltage bias of 100 mV. (c) TMR ratio as a function of the applied dc bias for LSMO/STO/Co junctions (black balls) and LSMO/STO/C $_{60}$ /Co (red balls). Error bars are within the symbol size.

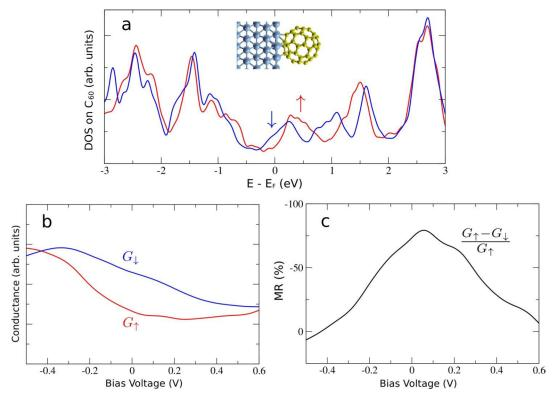


Figure 5. hcp-Co/ C_{60} interface with C_{60} in a (5:6)-bond adsorption geometry: (a) spin-resolved PDOS on the C_{60} molecule; (b) spin-resolved conductance calculated from the integrated PDOS; (c) calculated interface TMR $(G_{\uparrow} - G_{\downarrow})/G_{\uparrow}$. Spin-up and -down components in (a) and (b) are plotted in blue and red, respectively. In (b) and (c) a negative/positive voltage corresponds to probing occupied/unoccupied states.

underneath. We emphasize the role of the interfaces between the tunneling layer and the FM metals in favoring a particular spin polarization and electronic character of the tunneling current: the STO/C₆₀/Co interface results in a negative polarization in analogy to the STO/Co interface. Since the negative sign of the TMR in LSMO/STO/Co MTJs comes from the inversion of the spin polarization at the STO/Co interface, we conclude that the C₆₀/Co interface also features the inversion of the spin polarization and that the electronic structure at the Co surface is modified by the interaction with the C₆₀ molecule. This result is in agreement with Moorsoom et al.,8 who observed a charge transfer at the Co/C₆₀ interface associated with an induced moment in C₆₀ molecules antiferromagnetically aligned to the moment of the bulk cobalt and resulting in a behavior analogous to that of Ti atoms at the STO/Co interface. The inversion of polarization at the Co/C_{60} interface was demonstrated also in an AlO_x based MTJ¹¹ and in a Co/C₆₀/Co purely molecular junction,²⁷ in agreement with our findings. We also observed that in the case of the C_{60} layer, the TMR value is higher than the TMR reported for MTJs with STO only, reaching nearly 11%.

The TMR effect in both cases decreases with increasing temperature and disappears at nearly room temperature (section SI3), in agreement with most studies performed on other MTJs with LSMO and Co electrodes, ²⁸ which could be a result of either a decrease in the spin polarization of LSMO at the interface with STO²⁹ and/or spin-independent tunneling through impurity levels in the barrier activated upon increasing the temperature. ³⁰

In addition to the sign, interfaces were found to be critical for the definition of the bias dependence of TMR. In the reference LSMO/STO/Co MTJ, the maximum magneto-

resistance value is at a negative bias voltage ($V_b = -0.1 \text{ V}$) and the TMR features a crossover from negative to positive magnetoresistance above the $V_b = +0.2 \text{ V}$ threshold value, as we observed in Figure 4c (black balls). This TMR trend is in good agreement with previous works with some minor differences, possibly related to sample quality variations. This peculiar bias dependence of the reference MTJ has been ascribed to the structure of the DOS of the d band of Co as described by De Teresa et al. 22 and to the contribution of nonresonant tunneling events trough specific defect states induced by the O vacancies in the barrier. 24

The insertion of a C₆₀ layer results in a different voltage dependence of the TMR, showing only larger negative magnetoresistance over the whole measured bias interval, as shown in Figure 4c (red balls). The bias dependence remains asymmetrical with a maximum absolute value at $V_b = -0.2 \text{ V}$ and vanishing TMR for high positive biases. A clue for the interpretation of the bias-dependent behavior of LSMO/STO/ C₆₀/Co MTJ can be found in our previous ab initio calculations on the C₆₀ adsorbed on Co. 17 As was pointed out previously, a magnetic moment, antiferromagnetically aligned to the Co layer, is induced on the C₆₀ molecule and correspondingly a decrease of the spin moment of the surface Co atoms beneath the molecule is expected due to hybridization with molecular states. It is worth noting that such calculations refer to C₆₀ deposited on a single-crystal Co surface, while in our devices the geometry is reversed due to the deposition of polycrystalline Co on the molecular C_{60} layer. This may induce bias asymmetry effects, similar to those detected in Co/Al₂O₃/Co,³¹ where nonsymmetric bias dependence was ascribed to the different crystalline structures of the two electrodes.

To better clarify the role of Co/C_{60} in the MTJ, we now implement those calculations by evaluating the tunneling probability across the interface. Calculations are carried out using the most stable configuration corresponding to C₆₀ adsorbed on epitaxial Co layer in the pentagon-hexagon edge 5:6 bonding as was found in ref 12. Figure 5a presents the spin-resolved DOS projected on a C₆₀ molecule (see ref 17 for more details); it is clearly spin polarized at the E_F value, which would potentially lead to high TMR values due to spin-split hybridized states (coming mostly from the C₆₀ lowest unoccupied molecular orbital, LUMO) at the metalferromagnetic interface. This finding is in agreement with the experimental observation of a higher TMR signal for a C₆₀based MTJ. In order to better understand the transport properties of the C₆₀/Co interface and to make a better connection to the experiment, we compute the spin-resolved conductance (Figure 5b), defined as the corresponding projected DOS (PDOS) integrated over the energy interval $[E_{\rm F}, eU]$ divided by the bias voltage $U, G = \int_{E_{\rm E}}^{E_{\rm F}+e\bar{U}} {\rm PDOS}(E)$ dE/U. This simplified approach allowed is to make tractable our complex problem of spin-polarized transport across the full LSMO/STO/C₆₀/Co junction, assuming that all spin dependence comes from the Co/C_{60} interface. Two main assumptions were therefore made: (i) the DOS of LSMO was supposed to be constant in energy (and so could be taken out of the energy integral); (ii) similarly, the tunneling rate of all electronic states across the STO barrier is assumed to be the same and energy-independent. These assumptions, expected to work well at a small bias, can be less justified farther from the Fermi energy (where, for example, an additional minority spin DOS of LSMO appears³²), which may explain a worse agreement between experimental and theoretical results for increasing bias. Considering the LSMO/STO as a perfect spin-up injector, 13,22 the TMR of the full junction should depend on the ratio of spin up/down conductances, as represented in Figure 5c. Calculated this way, the TMR curve reproduces experimental data satisfactorily: the calculated TMR is essentially negative and slightly asymmetric with respect to the bias voltage and rapidly decreases with an increasing bias voltage (it is also predicted to become positive at voltages higher than those measured experimentally, U > 4 V). Nevertheless, this simulation does not reproduce the position of the TMR maximum, which has been experimentally found at V = -0.2 V while calculations place it at positive bias. These discrepancies can be ascribed to the approximations made in our calculations. Indeed, the employed LSMO/STO and Co/ C₆₀ band structures were based on ideal interfaces without defects and disorder, preventing a precise quantitative comparison with the experimental data collected in polycrystalline samples. Also, considering the absence of TMR inversion and the TMR intensity, the decoupling of STO and Co by the insertion of C₆₀ should limit the role of O vacancies in STO in the tunneling process. This could prevent the scattering and the loss of parallel angular momentum conservation²³ also observed in a defective amorphous STO barrier³³ and be plausibly responsible for the increase of TMR signal in our devices.

Note that the interfacial hybridization between Co and C_{60} is limited to the first molecular layer, and the derived effects and properties do not depend on the thickness of the organic layer when the devices operate in the tunneling regime.

CONCLUSIONS

In this work, we have shown that the insertion of an ultrathin layer of C₆₀ between Co and STO in MTJs strongly affects the TMR response. The substitution in LSMO/STO/Co/tunnel junctions of the Co spin injecting electrode by Co/C_{60} induces a negative sign of the TMR for the whole interval of measured voltage biases, eliminating the well-known effect of the sign change in the prototypical inorganic device, the latter confirmed also in this study on a reference sample. The DFT calculations, performed for an ideal case of C₆₀ adsorbed on an epitaxial Co layer, clearly revealed that the negative sign of TMR is induced by the spin-dependent electronic hybridization at the Co/C₆₀ interface, which is rather pronounced in the lowest energy adsorption geometry (with C₆₀ adsorbed by the pentagon-hexagon 5:6 edge). Notably, the differences between the shapes of calculated and measured voltage dependences of SP are expected to be at least partially caused by the polycrystalline and defective nature of the investigated interfaces, but the presence of more complex and still unknown interfacial effects cannot be ruled out.

Our results demonstrate that hybrid ferromagnetic/molecular interfaces offer versatile routes for tuning of the TMR strength and sign in MTJs, enhancing the choice of spintronic device solutions for logic and memory applications.

ASSOCIATED CONTENT

Solution Supporting Information

The Supporting Information is available free of charge at https://pubs.acs.org/doi/10.1021/acsaelm.2c00300.

AFM characterization of C_{60} molecules adsorbed on STO, temperature-dependent $I\!-\!V$ characteristics of the LSMO/STO/Co MTJ, and temperature dependence of the magnetoresistance (PDF)

AUTHOR INFORMATION

Corresponding Author

Ilaria Bergenti — Institute of Nanostructured Materials ISMN-CNR, Bologna 40129, Italy; ⊚ orcid.org/0000-0003-0628-9047; Email: ilaria.bergenti@cnr.it

Authors

Takeshi Kamiya — Department of Materials Engineering Science, Osaka University, Toyonaka, Osaka, Japan 560-8531

Dongzhe Li − CEMES, Université de Toulouse, CNRS, F-31055 Toulouse, France; orcid.org/0000-0003-0929-8125

Alberto Riminucci — Institute of Nanostructured Materials ISMN-CNR, Bologna 40129, Italy

Patrizio Graziosi — Institute of Nanostructured Materials ISMN-CNR, Bologna 40129, Italy

Donald A. MacLaren – SUPA, School of Physics and Astronomy, University of Glasgow, Glasgow G12 8QQ, U.K.

Rajib K. Rakshit — CSIR - National Physical Laboratory, New Delhi 110012, India

Manju Singh — CSIR - National Physical Laboratory, New Delhi 110012, India

Mattia Benini — Institute of Nanostructured Materials ISMN-CNR, Bologna 40129, Italy

Hirokazu Tada – Department of Materials Engineering Science, Osaka University, Toyonaka, Osaka, Japan 560-8531 Alexander Smogunov – Service de Physique de l'Etat Condensé (SPEC), CEA, CNRS, Université Paris-Saclay, 91191 Gif-sur-Yvette Cedex, France

Valentin A. Dediu – Institute of Nanostructured Materials ISMN-CNR, Bologna 40129, Italy

Complete contact information is available at: https://pubs.acs.org/10.1021/acsaelm.2c00300

Notes

The authors declare no competing financial interest.

ACKNOWLEDGMENTS

This work was supported by the European Union's Horizon 2020 Research and Innovation programme under grant agreement no. 965046, FET-Open project Interfast (Gated INTERfaces for FAST information processes), and no. 964396 FET-Open SINFONIA (Selectively activated INFOrmation technology by hybrid Organic Interfaces). R.K.R. and M.S. acknowledge the receipt of fellowships from the ICTP Programme for Training and Research in Italian Laboratories, Trieste, Italy. D.L. acknowledges the HPC resources from CALMIP (Grant 2021-P21008).

REFERENCES

- (1) Bergenti, I.; Dediu, V. Spinterface: A New Platform for Spintronics. *Nano Materials Science* **2019**, *1* (3), 149–155.
- (2) Cinchetti, M.; Dediu, V. A.; Hueso, L. E. Activating the Molecular Spinterface. *Nat. Mater.* **2017**, *16* (5), 507–515.
- (3) Sharangi, P.; Pandey, E.; Mohanty, S.; Nayak, S.; Bedanta, S. Spinterface-Induced Modification in Magnetic Properties in Co40Fe40B20/Fullerene Bilayers. *J. Phys. Chem. C* **2021**, *125* (45), 25350–25355.
- (4) Han, X.; Mi, W.; Wang, X. Spin Polarization and Magnetic Properties at the C60/Fe4N(001) Spinterface. *J. Mater. Chem. C* **2019**, 7 (27), 8325–8334.
- (5) Mallik, S.; Mohd, A. S.; Koutsioubas, A.; Mattauch, S.; Satpati, B.; Brückel, T.; Bedanta, S. Tuning Spinterface Properties in Iron/Fullerene Thin Films. *Nanotechnology* **2019**, *30* (43), 435705.
- (6) Bairagi, K.; Bellec, A.; Repain, V.; Chacon, C.; Girard, Y.; Garreau, Y.; Lagoute, J.; Rousset, S.; Breitwieser, R.; Hu, Y.-C.; Chao, Y. C.; Pai, W. W.; Li, D.; Smogunov, A.; Barreteau, C. Tuning the Magnetic Anisotropy at a Molecule-Metal Interface. *Phys. Rev. Lett.* 2015, 114 (24), 247203.
- (7) Bairagi, K.; Bellec, A.; Repain, V.; Fourmental, C.; Chacon, C.; Girard, Y.; Lagoute, J.; Rousset, S.; Le Laurent, L.; Smogunov, A.; Barreteau, C. Experimental and Theoretical Investigations of Magnetic Anisotropy and Magnetic Hardening at Molecule/Ferromagnet Interfaces. *Phys. Rev. B* **2018**, 98 (8), 085432.
- (8) Moorsom, T.; Wheeler, M.; Mohd Khan, T.; Al Ma'Mari, F.; Kinane, C.; Langridge, S.; Ciudad, D.; Bedoya-Pinto, A.; Hueso, L.; Teobaldi, G.; Lazarov, V. K.; Gilks, D.; Burnell, G.; Hickey, B. J.; Cespedes, O. Spin-Polarized Electron Transfer in C60 Interfaces. *Phys. Rev. B* **2014**, *90* (12), 125311.
- (9) Hirohata, A.; Yamada, K.; Nakatani, Y.; Prejbeanu, I.-L.; Diény, B.; Pirro, P.; Hillebrands, B. Review on Spintronics: Principles and Device Applications. *J. Magn. Magn. Mater.* **2020**, *509*, 166711.
- (10) Liang, S.; Geng, R.; Yang, B.; Zhao, W.; Chandra Subedi, R.; Li, X.; Han, X.; Nguyen, T. D. Curvature-Enhanced Spin-Orbit Coupling and Spinterface Effect in Fullerene-Based Spin Valves. *Sci. Rep* **2016**, *6* (1), 19461.
- (11) Wang, K.; Strambini, E.; Sanderink, J. G. M.; Bolhuis, T.; van der Wiel, W. G.; de Jong, M. P. Effect of Orbital Hybridization on Spin-Polarized Tunneling across Co/C60 Interfaces. ACS Appl. Mater. Interfaces 2016, 8 (42), 28349–28356.
- (12) Shao, Y.; Pang, R.; Pan, H.; Shi, X. Fullerene/Layered Antiferromagnetic Reconstructed Spinterface: Subsurface Layer

- Dominates Molecular Orbitals' Spin-Split and Large Induced Magnetic Moment. J. Chem. Phys. 2018, 148 (11), 114704.
- (13) De Teresa, J. M.; Barthélémy, A.; Fert, A.; Contour, J. P.; Montaigne, F.; Seneor, P. Role of Metal-Oxide Interface in Determining the Spin Polarization of Magnetic Tunnel Junctions. *Science* 1999, 286 (5439), 507–509.
- (14) Graziosi, P.; Prezioso, M.; Gambardella, A.; Kitts, C.; Rakshit, R. K.; Riminucci, A.; Bergenti, I.; Borgatti, F.; Pernechele, C.; Solzi, M.; Pullini, D.; Busquets-Mataix, D.; Dediu, V. A. Conditions for the Growth of Smooth La0.7Sr0.3MnO3 Thin Films by Pulsed Electron Ablation. *Thin Solid Films* **2013**, *534*, 83–89.
- (15) Gobbi, M.; Pascual, A.; Golmar, F.; Llopis, R.; Vavassori, P.; Casanova, F.; Hueso, L. E. C60/NiFe Combination as a Promising Platform for Molecular Spintronics. *Org. Electron.* **2012**, *13* (3), 366–372
- (16) Giannozzi, P.; Baroni, S.; Bonini, N.; Calandra, M.; Car, R.; Cavazzoni, C.; Ceresoli, D.; Chiarotti, G. L.; Cococcioni, M.; Dabo, I.; Corso, A. D.; Gironcoli, S. de; Fabris, S.; Fratesi, G.; Gebauer, R.; Gerstmann, U.; Gougoussis, C.; Kokalj, A.; Lazzeri, M.; Martin-Samos, L.; Marzari, N.; Mauri, F.; Mazzarello, R.; Paolini, S.; Pasquarello, A.; Paulatto, L.; Sbraccia, C.; Scandolo, S.; Sclauzero, G.; Seitsonen, A. P.; Smogunov, A.; Umari, P.; Wentzcovitch, R. M. QUANTUM ESPRESSO: A Modular and Open-Source Software Project for Quantum Simulations of Materials. *J. Phys.: Condens. Matter* 2009, 21 (39), 395502.
- (17) Li, D.; Barreteau, C.; Kawahara, S. L.; Lagoute, J.; Chacon, C.; Girard, Y.; Rousset, S.; Repain, V.; Smogunov, A. Symmetry-Selected Spin-Split Hybrid States in C60 Ferromagnetic Interfaces. *Phys. Rev. B* **2016**, 93 (8), 085425.
- (18) Ma'Mari, F. A.; Moorsom, T.; Teobaldi, G.; Deacon, W.; Prokscha, T.; Luetkens, H.; Lee, S.; Sterbinsky, G. E.; Arena, D. A.; MacLaren, D. A.; Flokstra, M.; Ali, M.; Wheeler, M. C.; Burnell, G.; Hickey, B. J.; Cespedes, O. Beating the Stoner Criterion Using Molecular Interfaces. *Nature* **2015**, *524* (7563), 69–73.
- (19) Cummings, M.; Gliga, S.; Lukanov, B.; Altman, E. I.; Bode, M.; Barrera, E. V. Surface Interactions of Molecular C60 and Impact on Ni(100) and Co(0001) Film Growth: A Scanning Tunneling Microscopy Study. *Surf. Sci.* **2011**, *605* (1), 72–80.
- (20) Zhao, Y.; Liu, X.; Lyu, L.; Li, L.; Tan, W.; Wang, S.; Wang, C.; Niu, D.; Xie, H.; Huang, H.; Gao, Y. Fullerene (C60) Interlayer Modification on the Electronic Structure and the Film Growth of 2,7-Diocty[1]Benzothieno-[3,2-b]Benzothiophene on SiO2. *Synth. Met.* **2017**, 229, 1–6.
- (21) Lee, J. Y. Efficient Hole Injection in Organic Light-Emitting Diodes Using C60 as a Buffer Layer for Al Reflective Anodes. *Appl. Phys. Lett.* **2006**, *88* (7), 073512.
- (22) De Teresa, J. M.; Barthélémy, A.; Fert, A.; Contour, J. P.; Lyonnet, R.; Montaigne, F.; Seneor, P.; Vaurès, A. Inverse Tunnel Magnetoresistance in Co/SrTiO3/La0.7Sr0.3MnO3: New Ideas on Spin-Polarized Tunneling. *Phys. Rev. Lett.* **1999**, 82 (21), 4288–4291.
- (23) Velev, J. P.; Belashchenko, K. D.; Stewart, D. A.; van Schilfgaarde, M.; Jaswal, S. S.; Tsymbal, E. Y. Negative Spin Polarization and Large Tunneling Magnetoresistance in Epitaxial Co \SrTiO3\Co Magnetic Tunnel Junctions. *Phys. Rev. Lett.* **2005**, 95 (21), 216601.
- (24) Vera Marún, I. J.; Postma, F. M.; Lodder, J. C.; Jansen, R. Tunneling Magnetoresistance with Positive and Negative Sign in La0.66Sr0.33MnO3/SrTiO3/Co Junctions. *Phys. Rev. B* **2007**, *76* (6), 064426.
- (25) Itoh, H.; Inoue, J. Interfacial Electronic States and Magnetoresistance in Tunnel Junctions. Surf. Sci. 2001, 493 (1), 748–756.
- (26) Tsymbal, E. Y.; Pettifor, D. G. Modelling of Spin-Polarized Electron Tunnelling from 3d Ferromagnets. *J. Phys.: Condens. Matter* 1997, 9 (30), L411–L417.
- (27) Fei, X.; Wu, G.; Lopez, V.; Lu, G.; Gao, H.-J.; Gao, L. Spin-Dependent Conductance in Co/C60/Co/Ni Single-Molecule Junctions in the Contact Regime. *J. Phys. Chem. C* **2015**, *119* (21), 11975–11981.

- (28) Liu, X.; Shi, J. Magnetic Tunnel Junctions with Al2O3 Tunnel Barriers Prepared by Atomic Layer Deposition. *Appl. Phys. Lett.* **2013**, 102 (20), 202401.
- (29) Garcia, V.; Bibes, M.; Barthélémy, A.; Bowen, M.; Jacquet, E.; Contour, J.-P.; Fert, A. Temperature Dependence of the Interfacial Spin Polarization of La2/3Sr1/3MnO. *Phys. Rev. B* **2004**, *69* (5), 052403
- (30) Schleicher, F.; Halisdemir, U.; Lacour, D.; Gallart, M.; Boukari, S.; Schmerber, G.; Davesne, V.; Panissod, P.; Halley, D.; Majjad, H.; Henry, Y.; Leconte, B.; Boulard, A.; Spor, D.; Beyer, N.; Kieber, C.; Sternitzky, E.; Cregut, O.; Ziegler, M.; Montaigne, F.; Beaurepaire, E.; Gilliot, P.; Hehn, M.; Bowen, M. Localized States in Advanced Dielectrics from the Vantage of Spin- and Symmetry-Polarized Tunnelling across MgO. *Nat. Commun.* **2014**, *5* (1), 4547.
- (31) LeClair, P.; Kohlhepp, J. T.; van de Vin, C. H.; Wieldraaijer, H.; Swagten, H. J. M.; de Jonge, W. J. M.; Davis, A. H.; MacLaren, J. M.; Moodera, J. S.; Jansen, R. Band Structure and Density of States Effects in Co-Based Magnetic Tunnel Junctions. *Phys. Rev. Lett.* **2002**, 88 (10), 107201.
- (32) Pruneda, J. M.; Ferrari, V.; Rurali, R.; Littlewood, P. B.; Spaldin, N. A.; Artacho, E. Ferrodistortive Instability at the (001) Surface of Half-Metallic Manganites. *Phys. Rev. Lett.* **2007**, *99* (22), 226101.
- (33) Thomas, A.; Moodera, J. S.; Satpati, B. Evidence for Positive Spin Polarization in Co with SrTiO3 Barriers. *J. Appl. Phys.* **2005**, *97* (10), 10C908.

☐ Recommended by ACS

Spinterface-Induced Modification in Magnetic Properties in $\rm Co_{40}Fe_{40}B_{20}$ Fullerene Bilayers

Purbasha Sharangi, Subhankar Bedanta, et al.

NOVEMBER 05, 2021

THE JOURNAL OF PHYSICAL CHEMISTRY C

READ 🗹

Effect of Disorder and Strain on Spin Polarization of a Co₂FeSi Heusler Alloy

Sajib Biswas, Amal Kumar Das, et al.

SEPTEMBER 24, 2021

ACS APPLIED ELECTRONIC MATERIALS

READ 🗹

Interlayer Coupling of a Two-Dimensional Kondo Lattice with a Ferromagnetic Surface in the Antiferromagnet CeCo_2P_2

Georg Poelchen, Denis V. Vyalikh, et al.

FEBRUARY 14, 2022

ACS NANO

READ 🗹

Tunable Magnetic Scattering Effects at the LaAlO₃/SrTiO₃ Interface by Ionic Liquid Gating

Chunhai Yin, Jan Aarts, et al.

NOVEMBER 19, 2020

ACS APPLIED ELECTRONIC MATERIALS

READ 🗹

Get More Suggestions >