

Python

Control Flow



Copyright © Software Carpentry 2010

This work is licensed under the Creative Commons Attribution License

See http://software-carpentry.org/license.html for more information.

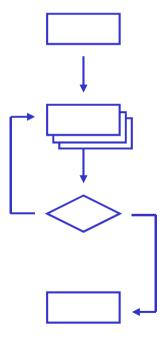




repetition



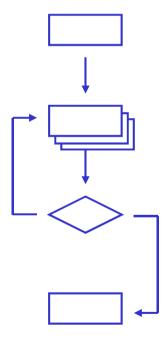
repetition





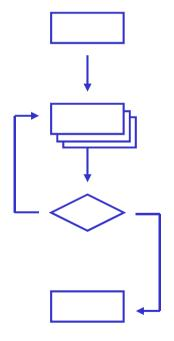
repetition

selection

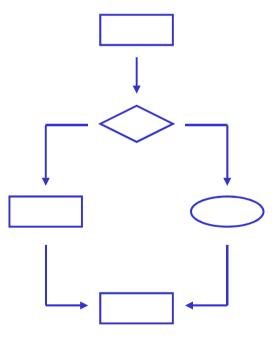




repetition



selection



Python





```
num_moons = 3
while num_moons > 0:
    print num_moons
    num_moons -= 1
```





```
num_moons = 3
while num_moons > 0:
    print num_moons
    num_moons -= 1
```



```
num_moons = 3
while num_moons > 0:
    print num_moons
    num_moons -= 1
3
```



```
num_moons = 3
while num_moons > 0: ← test again
    print num_moons
    num_moons -= 1
3
```



```
num_moons = 3
while num_moons > 0:
    print num_moons
    num_moons -= 1
3
2
```



```
num_moons = 3
while num_moons > 0:
    print num_moons
    num_moons -= 1
3
2
1
```





```
print 'before'
num_moons = -3
while num_moons > 0:
    print num_moons
    num_moons -= 1
print 'after'
```





```
print 'before'
num_moons = -3
while num_moons > 0:
    print num_moons
    num_moons -= 1
print 'after'
...so this is never executed
```



```
print 'before'
num_moons = -3
while num_moons > 0:
    print num_moons
    num_moons -= 1
print 'after'
before
after
```



```
print 'before'
num_moons = -3
while num_moons > 0:
    print num_moons
    num_moons -= 1
print 'after'
before
after
```

Important to consider this case when designing and testing code





```
print 'before'
num_moons = 3
while num_moons > 0:
    print num_moons
print 'after'
```



```
print 'before'
num_moons = 3
while num_moons > 0:
    print num_moons
print 'after'
before
```



```
print 'before'
num_moons = 3
while num_moons > 0:
    print num_moons
print 'after'
before
3
```



```
print 'before'
num_moons = 3
while num_moons > 0:
    print num_moons
print 'after'
before
3
3
3
```



```
print 'before'
num_moons = 3
while num_moons > 0:
    print num_moons
print 'after'
before
3
3
3
3
```



```
print 'before'
num_moons = 3
while num_moons > 0:
    print num_moons
print 'after'
before
3
3
3
:
```



```
print 'before'
num_moons = 3
while num_moons > 0:
    print num_moons } 			 Nothing in here changes
print 'after'
before
3
3
3
3
:
```



```
print 'before'
num_moons = 3
while num_moons > 0:
    print num_moons
print 'after'
before
3
3
3
:
```

Usually not the desired behavior...



```
print 'before'
num_moons = 3
while num_moons > 0:
    print num_moons
print 'after'
before
3
3
3
:
```

Usually not the desired behavior...

...but there *are* cases where it's useful





Studies show that's what people actually pay attention to



Studies show that's what people actually pay attention to

Every textbook on C or Java has examples where indentation and braces don't match



Studies show that's what people actually pay attention to

 Every textbook on C or Java has examples where indentation and braces don't match

Doesn't matter how much you use, but whole block must be consistent



Studies show that's what people actually pay attention to

 Every textbook on C or Java has examples where indentation and braces don't match

Doesn't matter how much you use, but whole block must be consistent

Python Style Guide (PEP 8) recommends 4 spaces



Studies show that's what people actually pay attention to

 Every textbook on C or Java has examples where indentation and braces don't match

Doesn't matter how much you use, but whole block must be consistent

Python Style Guide (PEP 8) recommends 4 spaces

And no tab characters





```
moons = 3
if moons < 0:
    print 'less'
elif moons == 0:
    print 'equal'
else:
    print 'greater'</pre>
```











```
moons = 3
if moons < 0:
    print 'less'
elif moons == 0:
    print 'equal'
else:
    print 'greater'</pre>
nothing else has executed...
```





```
moons = 3
if moons < 0:
    print 'less'
elif moons == 0:
    print 'equal'
else:
    print 'greater'
greater</pre>
```



```
moons = 3
if moons < 0:
    print 'less'
elif moons == 0:
    print 'equal'
else:
    print 'greater'
greater</pre>
```

Always start with if



```
moons = 3
if moons < 0:
    print 'less'
elif moons == 0:
    print 'equal'
else:
    print 'greater'
greater</pre>
```

Always start with if

Can have any number of elif clauses (including none)



```
moons = 3
if moons < 0:
    print 'less'
elif moons == 0:
    print 'equal'
else:
    print 'greater'
greater</pre>
```

Always start with if

Can have any number of elif clauses (including none)

And the else clause is optional



```
moons = 3
if moons < 0:
    print 'less'
elif moons == 0:
    print 'equal'
else:
    print 'greater'
greater</pre>
```

Always start with if

Can have any number of elif clauses (including none)

And the else clause is optional

Always tested in order

Python





```
num = 0
while num <= 10:
    if (num % 2) == 1:
        print num
    num += 1</pre>
```



```
num = 0
while num <= 10:
    if (num % 2) == 1:
        print num
    num += 1</pre>
Count from 0 to 10
```





```
num = 0
while num <= 10:
    if (num % 2) == 1:
        print num
    num += 1

1
3
5
7
9</pre>
```



A better way to do it



A better way to do it

```
num = 1
while num <= 10:
    print num
    num += 2</pre>
```



A better way to do it

```
num = 1
while num <= 10:
    print num
    num += 2
1
3
5
7
9</pre>
```







```
num = 2
while num <= 1000:
    ...figure out if num is prime...
    if is_prime:
        print num
    num += 1</pre>
```



```
num = 2
while num <= 1000:
    ...figure out if num is prime...
    if is_prime:
        print num
    num += 1</pre>
```

Cannot be evenly divided by any other integer



```
num = 2
while num <= 1000:
    ... figure out if num is prime...
    if is_prime:
        print num
    num += 1
                         is_prime = True
                         trial = 2
                         while trial < num:</pre>
                             if ...num divisible by trial...:
                                 is_prime = False
                             trial += 1
```



```
num = 2
while num <= 1000:
    ... figure out if num is prime...
    if is_prime:
        print num
                                       Remainder is zero
    num += 1
                         is_prime = True
                         trial = 2
                        while trial < num:</pre>
                             if ...num divisible by trial...:
                                 is_prime = False
                             trial += 1
```



```
num = 2
while num <= 1000:
    ...figure out if num is prime...
    if is_prime:
        print num
                                        (num % trial) == 0
    num += 1
                         is_prime = True
                         trial = 2
                         while trial < num:</pre>
                             if ...num divisible by trial...:
                                 is_prime = False
                             trial += 1
```



```
num = 2
while num <= 1000:
    is_prime = True
    trial = 2
    while trial < num:</pre>
        if (num % trial) == 0:
             is_prime = False
        trial += 1
    if is_prime:
        print num
    num += 1
```



A more efficient way to do it



A more efficient way to do it

```
num = 2
while num <= 1000:
    is_prime = True
    trial = 2
    while trial**2 < num:</pre>
        if (num % trial) == 0:
             is_prime = False
        trial += 1
    if is_prime:
        print num
    num += 1
```



A more efficient way to do it

```
num = 2
while num <= 1000:
    is_prime = True
    trial = 2
    while trial**2 < num: ←
        if (num % trial) == 0:
            is_prime = False
        trial += 1
    if is_prime:
       print num
    num += 1
```

N cannot be divided evenly by any number greater than sqrt(N)





```
num = 2
while num <= 10
    is_prime = True
    trial = 2
    while trial**2 < num:
        if (num % trial) == 0:
            is_prime = False
        trial += 1
    if is_prime:
        print num
    num += 1
```



```
num = 2
while num <= 10:</pre>
    is_prime = True
    trial = 2
    while trial**2 < num:
        if (num % trial) == 0:
             is_prime = False
        trial += 1
    if is_prime:
        print num
    num += 1
```



```
num = 2
while num <= 10:</pre>
    is_prime = True
    trial = 2
    while trial**2 < num:
        if (num % trial) == 0:
             is_prime = False
        trial += 1
    if is_prime:
        print num
    num += 1
```



```
num = 2
while num <= 10:</pre>
    is_prime = True
    trial = 2
    while trial**2 < num:
        if (num % trial) == 0:
             is_prime = False
        trial += 1
    if is_prime:
        print num
    num += 1
```

Where's the bug?





```
num = 2
while num <= 10:</pre>
    is_prime = True
    trial = 2
    while trial**2 < num:</pre>
         if (num % trial) == 0:
             is_prime = False
         trial += 1
    if is_prime:
        print num
    num += 1
```



```
num = 2
while num <= 10:</pre>
   is_prime = True
   trial = 2
   if (num % trial) == 0:
         is_prime = False
      trial += 1
   if is_prime:
      print num
   num += 1
```



```
num = 2
while num <= 10:</pre>
    is_prime = True
    trial = 2
                               ____ 2**2 == 4
    while trial**2 < num:</pre>
        if (num % trial) == 0:
                                     So never check to see
             is_prime = False
        trial += 1
                                     if 4 \% 2 == 0
    if is_prime:
        print num
    num += 1
```



```
num = 2
while num <= 10:
    is_prime = True
    trial = 2
                               ____ 2**2 == 4
    while trial**2 < num:</pre>
        if (num % trial) == 0:
                                     So never check to see
            is_prime = False
        trial += 1
                                     if 4 \% 2 == 0
    if is_prime:
        print num
                                     Or if 9 \% 3 == 0, etc.
    num += 1
```



created by

Greg Wilson

September 2010



Copyright © Software Carpentry 2010
This work is licensed under the Creative Commons Attribution License
See http://software-carpentry.org/license.html for more information.