



#### **Python basics**

#### Thanks to all contributors:

Alison Pamment, Sam Pepler, Ag Stephens, Stephen Pascoe, Kevin Marsh, Anabelle Guillory, Graham Parton, Esther Conway, Eduardo Damasio Da Costa, Wendy Garland, Alan Iwi and Matt Pritchard.





#### **BEFORE WE START (1)**

I cannot teach you Python in a few hours...

...but hopefully I can show you that it is:

- Human-readable (relatively)
- Useful (even if you only know a bit)
- Flexible (you can use it in many places/ways)





#### **BEFORE WE START (2)**

Teaching materials courtesy of:

http://www.software-carpentry.org/







#### Overview

- Introduction why we recommend Python
- Basics and control flow
- Lists, tuples and slicing
- Input/output
- Strings and text processing
- Functions, libraries and scripts
- Sets, dictionaries and OOP





### What is Python?

- A simple interpreted language
- Very human-readable with clean syntax
- Making it a very good "learn to programme" language





#### Why do we recommend Python?

- It is open source and free
- It is cross-platform (including Windows)
- It can be used for simple scripting through to writing full-blown complex applications
- Many libraries/tools to tackle all kinds of problems
- In the environmental science community it continues to grow in popularity...so we can share code!





### Python version?

Python has multiple personalities!

 Python 3 – new; differ But not used much yet & function...

**But what changes?** 

E.g. print changes from a statement to a

>>> **print "hello"** # in Python 2.\* to...

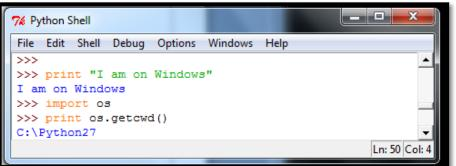
• Python 2.6+ — establis >>> print ("hello") # in Python 3.\*

Used extensively in our community.

Used in this course!







Interactive "shell": allows quick learning/testing/use.

Webprogramming: frameworks make this easy.







home | examples | gallery | contents | Iris examples »

Visualisation examples »

#### Loading a cube from a custom file format

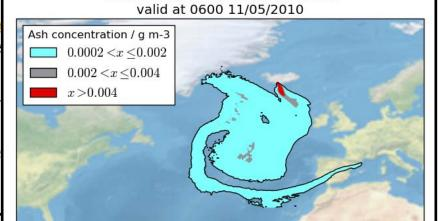
This example shows how a custom text file can be loa standard Iris load mechanism.

The first stage in the process is to define an Iris Format for the file format. To create a format specification we define the following:

- format\_name Some text that describes the for specification we are creating
- file\_element FileElement object describing the which identifies

this FormatSpecification.

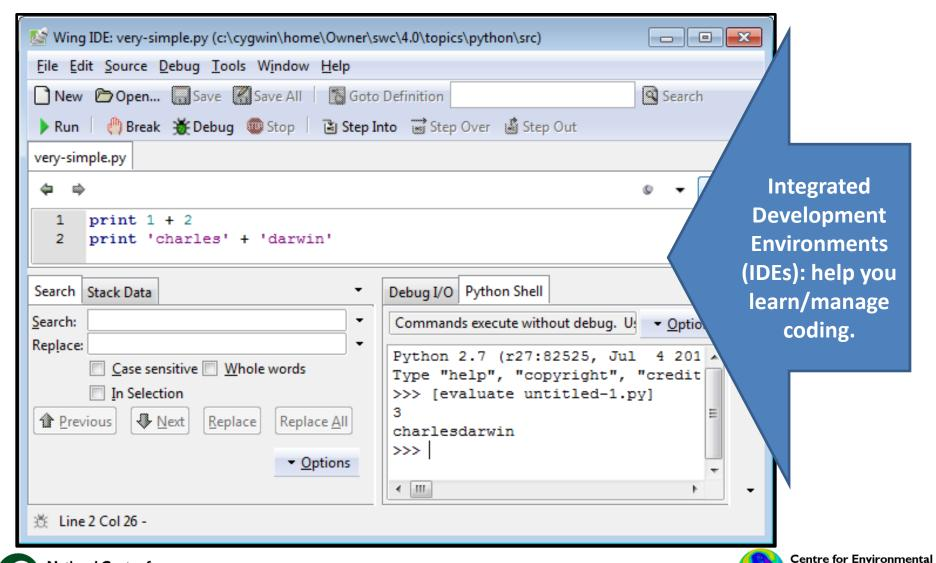
Open source packages for data analysis and visualisation.



Volcanic ash concentration forecast





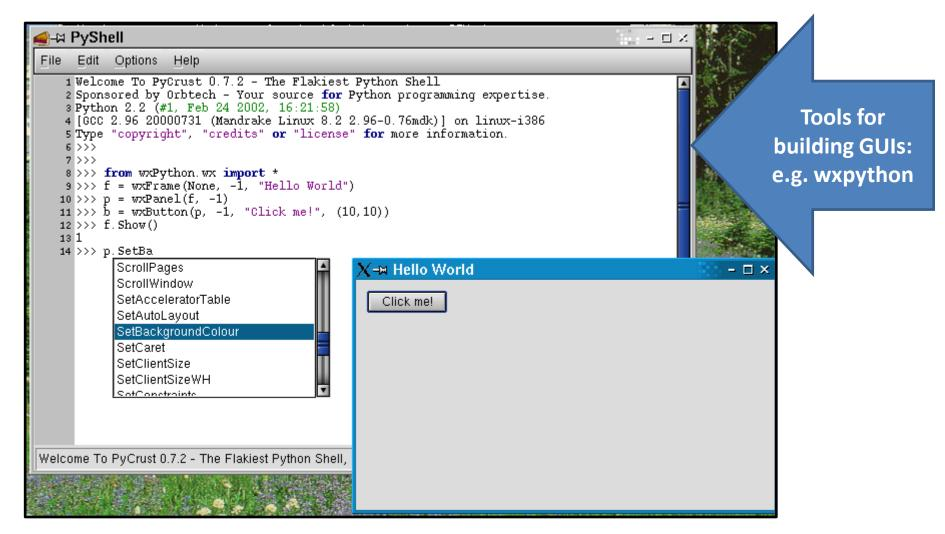


Data Archival

SCIENCE AND TECHNOLOGY FACILITIES COUNCIL

NATURAL ENVIRONMENT RESEARCH COUNCIL









# Let's get to work...



