THE EUROPEAN PHYSICAL JOURNAL C



Regular Article - Experimental Physics

Crystal-based pair production for a lepton collider positron source

L. Bandiera¹, L. Bomben^{2,3}, R. Camattari¹, G. Cavoto⁴, I. Chaikovska^{5,a}, R. Chehab⁵, D. De Salvador^{6,7}, V. Guidi^{1,8}, V. Haurylavets⁹, E. Lutsenko^{2,3}, V. Mascagna^{2,3}, A. Mazzolari¹, M. Prest^{2,3}, M. Romagnoni¹, F. Ronchetti^{2,3}, F. Sgarbossa^{6,7}, M. Soldani^{1,8}, A. Sytov^{1,10}, M. Tamisari^{1,8}, V. Tikhomirov⁹, E. Vallazza³

- ¹ INFN Ferrara, via Saragat 1, 44122 Ferrara, Italy
- ² Dipartimento di Scienza e Alta Tecnologia, Università degli Studi dell'Insubria, via Valleggio 11, 22100 Como, Italy
- ³ Istituto Nazionale di Fisica Nucleare, Sezione di Milano Bicocca, Piazza della Scienza 3, 20126 Milan, Italy
- ⁴ Dipartimento di Fisica, Sapienza Univ. Roma and INFN Roma, Piazzale A.Moro, 2, 00185 Rome, Italy
- ⁵ Université Paris-Saclay, CNRS/IN2P3, IJCLab, 91405 Orsay, France
- ⁶ Dipartimento di Fisica e Astronomia, Università degli Studi di Padova, Via Francesco Marzolo, 8, 35121 Padua, Italy
- ⁷ Istituto Nazionale di Fisica Nucleare, Laboratori Nazionali di Legnaro, Viale dell'Università, 2, 35020 Legnaro, Italy
- Dipartimento di Fisica e Scienze della Terra, Università degli Studi di Ferrara, via Saragat 1, 44122 Ferrara, Italy
- ⁹ Institute For Nuclear Problems, Belarusian State University, Bobruiskaya 11, 220030 Minsk, Belarus
- ¹⁰ Korea Institute of Science and Technology Information (KISTI), 245 Daehak-ro, Yuseong-gu, Daejeon 34141, Korea

Received: 26 April 2022 / Accepted: 1 August 2022 / Published online: 12 August 2022 © The Author(s) 2022

Abstract An intense positron sources is a demanding element in the design of future lepton colliders. A crystal-based hybrid positron source could be an alternative to a more conventional scheme based on the electron conversion into positron in a thick amorphous target. The conceptual idea of the hybrid source is to have two separate objects, a photon radiator and a photon-to-positron converter target. In such a scheme an electron beam crosses a thin axially oriented crystal with the emission of a channeling radiation, characterized by a considerably larger amount of photons if compared to Bremsstrahlung. The net result is an increase in the number of produced positrons at the converter target. In this paper we present the results of a beam test conducted at the DESY TB 21 with 5.6 GeV electron beam and a crystalline tungsten radiator. Experimental data clearly highlight an increased production of photons and they are critically compared with the outcomes of novel method to simulate the number of radiated photons, showing a very good agreement. Strong of this, the developed simulation tool has been exploited to design a simple scheme for a positron source based on oriented crystal, demonstrating the advantages in terms of reduction of both deposited energy and the peak energy deposition density if compared to conventional sources. The presented work opens the way for a realistic and detailed design of a hybrid crystal-based positron source for future lepton colliders.

1 Introduction

Linear and circular colliders are nowadays the most advanced instruments to study fundamental particle physics. Both the detailed study of the Standard Model (SM) of the fundamental interactions and the search for its possible extension (BSM) require future colliders that could be the successors of the present CERN Large Hadron Collider.

Electron-positron (e^+e^-) colliders offer a very clean collision environment compared to hadron-hadron colliders which, however, could reach more easily a higher center of mass energy [1,2]. High precision measurement of the SM processes might therefore prefer a e^+e^- collider while a direct observation of potential BSM particles requires higher colliding beam energies. A muon collider, despite the technical challenges to build it, might accelerate beams to multi-TeV energies with a relatively clean environment.

For all these future accelerators, however, luminosity is the key factor to reach the desired precision. For lepton colliders $-e^+e^-$ and $\mu^+\mu^-$ with muons produced by positrons [3–6] – the availability of intense and small emittance electron and positron beams is a crucial element to reach the required luminosity. In particular, a positron source represents a major challenge [7].

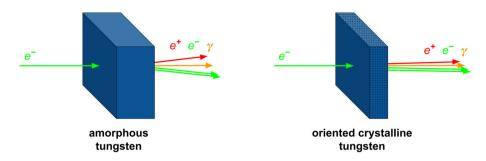
For many years a conventional way to realize a positron source consisted in using a target with a high atomic number Z(as tungsten) hit by a high-energy primary electron beam. As shown in Fig. 1 left, photons are produced by Bremsstrahlung within the target and are then converted in e^+e^- pairs.



^a e-mail: iryna.chaikovska@ijclab.in2p3.fr (corresponding author)

699 Page 2 of 13 Eur. Phys. J. C (2022) 82:699

Fig. 1 Single-target schemes for the positron-source: conventional one with an amorphous tungsten target (that with no alignment with the impinging beam) (left) and compact, crystal-based and oriented target (right). Given its relative compactness, the latter configuration allows to attain lower positron emittance



Incident electrons with high energy and rather thick targets are needed to reach a large positron yield. The ideal target thickness should correspond to the maximum of the transition curve, which represents the secondary particles yield as function of the target thickness. The SLAC linear collider, SLC, used such a conventional source with a 30 GeV incident electron beam and a 6 radiation length (X_0) thick target. As observed for the SLC target, important heat load and high density of energy deposited in the target represented a crucial problem [8].

A high rate of e^+e^- pairs produced in the target depends on the generated photon yield. Besides those based on the Bremsstrahlung process, others photon sources are considered for the positron sources necessary for e^+e^- colliders, such as undulator radiation and Compton backscattering radiation, which may provide polarized photons [9,10]. New kinds of photon sources have also been studied for unpolarized positrons, for example the planar undulator radiation for the unpolarized version of the TESLA project [11,12] and the channeling radiation. Here, we focus our attention on the possible development of a positron source for future colliders based on channeling and its main advantages.

1.1 Channeling radiation in crystals

Radiation processes in oriented crystals opened a vast and promising field for the photon production.

Indeed, light particles as e^+ or e^- penetrating a crystal with a small angle with respect to the atomic rows (crystal axes) or lattice planes are subject to very strong electric fields generated by the atoms of the crystal. They, therefore, emit a radiation that is defined as *coherent* since it is the result of the coherent interaction of the single e^+ or e^- with all the atoms in the crystal [13]. This radiation is particularly interesting when the particles are penetrating the crystal along one of its main symmetry axes. The particles with this orientation are said to be channeled or quasi-channeled. The most intense radiation arises from particles in the channeling condition, i.e. with angles smaller than the critical angle Ψ ,

$$\Psi = \sqrt{\frac{2U_0}{E}},\tag{1}$$



where U_0 is the atomic potential well depth and E the particle energy. For instance, Ψ is about 0.5 mrad in a tungsten crystal kept at normal temperature, oriented along its $\langle 111 \rangle$ axis and hit by a 10 GeV electron beam parallel to this axis.

Such radiation has a larger power than the radiation produced from the same crystal but with a random orientation with respect to the particle direction. In particular, at high enough incident particle energy, the energy radiated in channeling orientation is significantly enhanced if compared to standard Bethe–Heitler Bremsstrahlung. This enhancement depends on the type of the crystal, the axis of symmetry and on the particle (e^-) energy. As an example it appears at an energy larger than 0.7 GeV for tungsten, and larger for Si and Ge (1.3 and 1.9 GeV, respectively [14]).

It must be noted that for GeV energy photons the e^+e^- pairs production in crystals is well described by the Bethe–Heitler mechanism. However, for higher photon energies $(E>20\,\mathrm{GeV})$, for W crystal, $E>100\,\mathrm{GeV}$ for Ge, with both crystals kept at normal temperature) the on-set of another effect – the pair production in strong fields – appears, leading to very large enhancements. As an example, an order of magnitude larger pair production compared to the Bethe–Heitler mechanism has been observed at CERN with 150 GeV photons impinging on a Ge crystal cooled at 100 K [15]. In the application for positron sources described in this paper the most common value for the incident electrons energy is of few GeV, therefore well below the threshold for pair production in strong fields.

In any case, for the energy range of interest an effective radiation length can be introduced to describe the channeling radiation, representing the mean distance over which an electron loses all but $\frac{1}{e}$ of its initial energy by channeling radiation. This distance is in fact much shorter than the standard X_0 , which describes the typical length scale of the Bremsstrahlung production. In fact an electromagnetic shower development in a crystal deserve a specific description [16–18].

At the energies of interest, channeling radiation is composed essentially of soft photons [19]. These photons generate mainly soft e^+e^- pairs (from some MeV to some tens of MeV kinetic energy). It must be underlined that the soft positrons are the most useful for the positron sources as they

Eur. Phys. J. C (2022) 82:699 Page 3 of 13 699

are easily captured by existing capture systems [20] for particle accelerators.

1.2 Crystal-based positron sources

A positron source driven by channeling radiation (Fig. 1, right) was first proposed in 1989 [21]. Photons production in Ge and Si crystals and their subsequent conversion into pairs in a W amorphous target were studied. For a 20 GeV e^- beam impinging on a 1 cm thick Ge crystal the photon yield was above $20 \ \gamma/e^-$. A proof of principle experiment at the Orsay Linac (2 GeV) confirmed the relevance of this way to produce photons [22].

The investigations on this kind of source with the associated simulations rely on theoretical works developed at the Budker Institute (Baier-Katkov-Strakhovenko) and by a theoretician from LPT-Orsay and IPN-Lyon. Simulation programs were developed to describe more carefully the processes. These simulations were central to interpret the data collected by the experiments [16,17]. The simulation used to describe the channeling radiation relies on the Baier-Katkov formula for radiation in non-uniform fields [23,24] that considers the complete electron trajectory in the crystal. Another approach – instead of taking into account the whole trajectory - led to the FOT code developed by X. Artru, where the integration of the Baier-Katkov probability involves only parts of the trajectory avoiding excessive computing time [25]. Other simulation programs like SGC (Shower Generation in Crystal) developed by V.M. Strakhovenko are taking into account the electromagnetic interaction in axially oriented crystals. They are all able to describe also the shower development in amorphous targets [17].

Radiation and pair production methods have been developing in the Institute for Nuclear Problems (INP) in Minsk since 90-th [26–29] and, for the last decade, jointly with a Ferrara group [30], which developed its wide experimental verification. During the last decade a lot of different orientational effects in crystals have been simulated by the collaboration of the Ferrara and INP groups. Their results are in fair comparison with experiments [30–38].

An experiment at CERN (WA 103) was performed in 2000–2001 with the aim of finding the actual positron yield provided by the sources using channeling. This experiment used thick tungsten crystals (4 and 8 mm thick), where photon generation and pair production occurred in the same target. The experimental results were compared to the simulations and allowed their validation [39–41]. Positron source with the crystal converter was also investigated experimentally at KEK [42,43]. Though, as demonstrated by WA 103 experiment, the positron yield obtained with thick crystals corresponded to the requirements for a linear collider positron source [40], the problem of the heat load in crystals remained outstanding.

Using thick crystals may, in fact, lead to an important energy deposition in the crystal itself associated to the shower development. Besides the problem of the survival of the crystal for high deposited power, this has the consequence of reducing the channeling potentials in the crystal due to the increased thermal vibrations. Eventually, this results into a decrease of the expected enhancement. Simulations using Baier's formula for the potential [14] allowed estimation of the possible losses in positron yields [44].

Henceforth the positron source using channeling is better conceived as a compound or hybrid target with two elements, a crystal with the function of radiator followed downstream by an amorphous target acting as converter of photons into e^+e^- pairs [45], as sketched in Fig. 2. Studies and experiments, thus, enhanced the interest on such sources [46–54].

Rather thin crystals with a thickness of 1-2 mm in the considered energy range may provide a high rate of photons. In this way the heat load in the crystal itself is limited. The thick converters (few X_0) are subject to a much more important heat load and its level and the power density must be seriously studied.

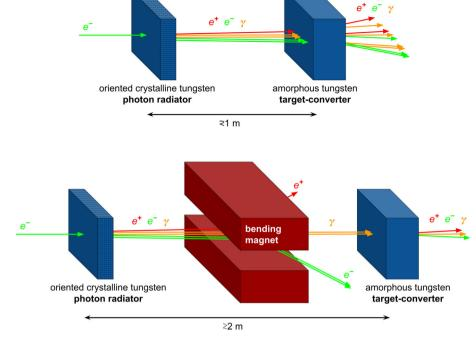
The energy deposition in the converter is far from being homogeneous, leading to possible thermal stresses. The stresses are particularly strong on the exit part of the converter, where the electromagnetic shower is at its maximum and presents a peak of the deposited power density. The breakdown of the SLC target due to the thermal stresses led to the systematic determination of the Peak Energy Deposition Density (PEDD). The studies undertaken at LANL and LLNL [55,56] concerning the SLC target showed that the PEDD of 35 J/g might not be exceeded. This is now considered as a maximum tolerated value of the PEDD in the tungsten targets for a positron source design. These problems have been reviewed in [57]. Investigations on hybrid positron sources have been also carried out by different groups [58]. In order to more accurately design a hybrid positron source further investigations are needed. Improvement in hybrid sources regarding the thermal stresses led to the choice of a granular converter, where the shock waves associated to the stresses can be considerably reduced [59,60].

In this paper we present the experimental investigation of the channeling radiation produced in an oriented 2 mm tungsten crystal by the passage of 5.6 GeV electrons. In particular, the total energy lost by each electron crossing the crystal in the form of radiation has been measured. At the same time a fraction of this radiation is converted into e^+e^- pairs by a thin copper converter and the e^+e^- pairs are directly detected and counted. The main goal of this experimental test was to validate our improved simulation toolkit that includes a better description of the number of photons composing the channeling radiation. The results of a simulation of the processes of radiation production under channeling condition are reported and validated with data along with a full Geant4 simulation



699 Page 4 of 13 Eur. Phys. J. C (2022) 82:699

Fig. 2 Hybrid schemes for the positron source. Simple two-stage version, which features a crystalline photon radiator followed by an amorphous converter (top), and optimized version, in which a bending magnet is placed downstream with respect to the photon converter to redirect all the e^+e^- generated in the first stage away (bottom)



of the experimental apparatus. In particular, the experimental signal of the photon conversion system to *count* the photons was well reproduced by full simulations. Strong of this, we exploit simulation to investigate the performance of a hybrid source and compare it with a conventional source. The energy case selected for this study was the one of interest for future colliders included in the European Strategy for High-Energy Physics.

2 Crystal characterization at the DESY T21 beamline

A study of the radiation emitted by a high-quality tungsten crystal was performed using the DESY beamtest facility T21 [61] where a 5.6 GeV electron beam was available.

2.1 Tungsten crystalline target

The tested W was 2.25 ± 0.05 mm thick (equivalent to $0.65X_0$), with a $\sim 7 \times 7$ mm² square transverse section. This crystal was manufactured by the Laboratory of Materials Science (LMS) in the Institute of Solid State Physics of the Russian Academy of Science (ISSP RAS). The crystal was installed with its $\langle 100 \rangle$ axial direction oriented along the beam axis. For this axial orientation $\Psi = 0.52$ mrad. The lattice quality of the sample was estimated via X-ray diffraction, in particular the mosaicity (i.e. the mean angular spread of crystallites within the sample) was assessed. Indeed, this is a critical quantity affecting the effective performance given the strong angular dependence of the axial effect. The measurements were performed at the synchrotron

facility ESRF (beamline BM05). The facility allowed both high spatial ($\approx 5\,\mu m)$ and angular ($\approx 1\,\mu rad$) resolution thanks to the high intensity and energy of the diffracting photons (20 keV). Analysis of x-rays diffraction intensity recorded as the crystal rotated in and out of Bragg diffraction condition allowed to define mosaicity on each position of the sample surface (as shown in Fig. 3) . The results show a remarkably low mosaicity, with most of the crystal showing values $\leq 60~\mu rad$. Region of largest mosaicity are still below 150 μrad , and are found in correspondence to small surface scratches, thus are most probably limited to surface of the sample. Ultimately, for the entire sample the mosaicity observed is well below the critical angle, hence the crystal is well suited for investigation of axial effects.

2.2 Experimental apparatus

Electron beams are obtained from the DESY II synchrotron by a double conversion: firstly, Bremsstrahlung photons are generated by a carbon fiber target positioned in the synchrotron beam orbit; then, these photons hit a secondary target generating e^+e^- pairs. From the latter, electrons with the chosen momentum are selected with a dipole magnet. The resulting electron beam comes in two 20–40 ms long (energy-dependent) bunches for each 160 ms long DESY II cycle. The DAQ (Data AcQuisition) exploited in this beamtest was set to work on ~ 10 s long cycles with the first ~ 5 s for the actual acquisition, the remaining time being exploited to write the data on disk. A 5.6 GeV beam was used for the studies described here, with a measured rate of ~ 2 –



Eur. Phys. J. C (2022) 82:699 Page 5 of 13 699

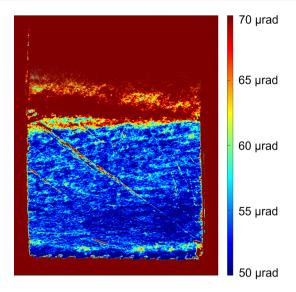


Fig. 3 Imaging of the sample mosaicity measured at BM05 beamline of ESRF (Grenoble, France). Color indicates the mosaicity of the sample

 5×10^3 particles/s at the upstream tracking detector. This rate allows a single particle tracking with our apparatus.

In Fig. 4, the experimental apparatus installed on T21 lines for the crystal studies is schematically outlined. The apparatus was composed of two sections – with a magnet in between the two.

In the first section two silicon double-sided microstrip detectors with a 2×2 cm² area and a spatial resolution of slightly more than $10 \,\mu m$ [62] at a relative distance of 41 cm along z were installed upstream of the crystalline targets. They were used to reconstruct the trajectories of the input particles, and hence their incident angle with respect to the crystal surface, and to monitor the transverse x-y size of the incoming beam and its angular divergence in both the x-z and y-z planes. In order to observe the channeling effect, the beam angular divergence should be at most of the order of the channeling critical angle Ψ . The beam had a width much larger than the sample size and a flat distribution at the target z position. The distribution of the electron track angles was

found to be approximately Gaussian with a standard deviation of 780 (720) μ rad in the x-z (y-z) plane.

The crystalline target was mounted on a high-precision goniometer equipped with two linear stages (vertical and horizontal) to move the crystal under test into the beam path and two rotational stages to orient its lattice planes or axes with respect to the average beam direction [63]. The crystal was mounted on a light plastic support that was built to guarantee a pre-alignment of the order of 1 mrad at the installation on the rotational stages.

Photons and secondary e^+e^- pairs were produced in the crystal by the passage of the 5.6 GeV electrons. Downstream the goniometer (at a 45.3 cm distance) a couple of silicon 10×10 cm² area layers with a double-hit resolving power of about 1 mm were used as charged track multiplicity counter. This detector was used to identify the condition of alignment with the target lattice planes or axes, which has the distinct feature of a secondary pair production enhancement with respect to random orientation. This alignment conditions were usually obtained by taking data while the goniometer angular positions are continuously changed (*angular scan*).

A dipole magnet was operated to generate a 1.339 T vertical (i.e., along y) magnetic field that was uniform over a 150 cm long span along z. When the dipole magnet was powered, the primary electron beam and all the smaller energy secondary charged particles generated inside the crystal were swept away from the z axis and thus separated from the emitted photons, which then were propagating down to the second section of the apparatus. This second section featured a series of scintillators, silicon trackers and – downstream to the whole apparatus – a crystal electromagnetic (e.m.) calorimeter.

A $10 \times 10 \text{ cm}^2$, 4 cm thick scintillating detector was installed right after the magnet to further suppress the possible background induced by charged particles entering the second section, mostly from photon conversion in the $\sim 7 \text{ m}$ of air and in other bulk layers across the photon path, within and at the exit of the magnet. Indeed, events with a signal in this scintillator were vetoed in the offline data analysis.

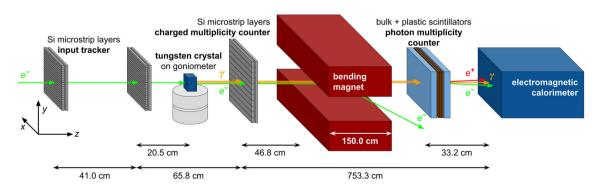


Fig. 4 Scheme of the DESY experimental apparatus



699 Page 6 of 13 Eur. Phys. J. C (2022) 82:699

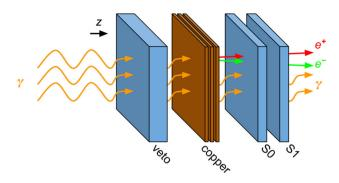


Fig. 5 Scheme of the active photon conversion system. The veto scintillator is also sketched

An active photon converter was used to estimate the average number of photons produced per electron interacting in the crystalline target at different angular orientations. A sketch of this detector is shown in Fig. 5. The copper layer enhances the probability of conversion into e^+e^- pairs. An overall thickness of 2.7 mm Cu $(0.2X_0)$ was chosen for these layers. The number N_{ee} of e^+e^- pairs generated inside the copper layer is then measured by a pair of $10 \times 10 \text{ cm}^2$, 1 cm thick scintillating detectors (S0 and S1 in Fig. 5).

Eventually, the full energy of the radiation exiting the crystalline target, E_{loss} , is absorbed and measured by the e.m. calorimeter, only a small fraction of it being lost in the upstream material. The calorimeter consists of a 3×3 matrix of tapered, $20.5X_0$ long BGO crystals with a square front transverse section of 2.1×2.1 cm² and a PMT-based readout – each crystal was coupled to a Photonis XP1912 PMT [64].

A calibration of the calorimeter response was performed by removing the target and switching off the dipole magnet. In this configuration, the electron beam directly impinged on the BGO calorimeter. Data were collected at various beam energies between 2 and 5.6 GeV. A full simulation was performed with the Geant4 toolkit [65] at all the energy points, from which the value of energy deposited in the calorimeter corresponding to each point was obtained. The signal equalization of the nine BGO crystals and the calibration of the total signal, performed with the aforementioned deposited energy values, led to a resolution on E_{loss} of ~ 800 MeV at 5.6 GeV.¹

The same beam configuration was exploited, at 5.6 GeV, to characterize the response of the active photon converter to the passage of a single electron (whose deposited energy is that of a Minimum Ionising Particle, or MIP), so that a relation between the energy deposited in it and N_{ee} could be established. Again, a comparison with the full simulation

¹ Better performance in terms of resolution could be attained by exploiting muons (unavailable in this experimental facility) for the channel equalization – details can be found, e.g., in [64].



was made, and an average energy deposit of 1.67 ± 0.01 MeV was estimated for a single MIP in both scintillators.

2.3 Results and comparison with simulation

The W crystal was probed with the particle beam for about 100 hours, at various orientations of the crystal with respect to the beam.

Figure 6 shows the spectra of E_{loss} obtained in two very different angular configurations, i.e., on axis (blue dots) and at 28 mrad away from the axis (orange dots). This is in fact an orientation sufficiently far from the crystal main axes to consider the atom in the crystal as randomly distributed. The latter (orange) distribution clearly shows the standard Bremsstrahlung spectrum, which populates the whole phase space continuously and decreases as E_{loss} grows. On the other hand, the axial curve (blue) shows a significant suppression of the low-energy component of the spectrum with respect to the random orientation condition and a strong enhancement at higher energies (i.e., at $\gtrsim 1.4 \, \text{GeV}$) reaching a maximum at $\sim 2.5 \, \text{GeV}$. The errors on the ordinates are statistical, whereas those on the abscissas are dominated by the calorimeter energy resolution.

The E_{loss} spectrum transition from the axial configuration to the random one was also studied by performing measurements at different angles. Figure 7 shows all the resulting spectra. It is clear that the strength of the coherent effects decreases only slightly up to ~ 8 mrad from the axis.

Since the W crystal thickness is comparable with its radiation length, a detailed simulations of the e.m. shower developing in the crystal, both when oriented and randomly aligned is necessary. E.m. shower in an oriented crystal can be simulated by using the Baier–Katkov quasiclassical method [24].

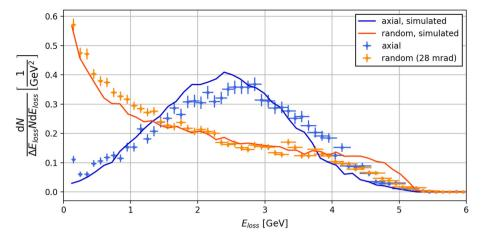
This method includes a multidimensional numerical integral over a simulated particle trajectory and over the angles of the radiation emission direction. It takes into account quantum recoil of e^+ and e^+ in the photon emission but is based on a classical trajectory.

Both radiation and pair production processes can be simulated by means of the Baier–Katkov method. The main difference is a necessity of detailed trajectory simulations for radiation, while for pair production one may use an energy-dependent cross-section. The simulations of classical trajectories of e^+ and e^- are valid down to 100–200 MeV, while below this energy domain threshold standard Bremsstrahlung cross-sections should be used.

All these features have been included in the simulation code [30,66,67]. In particular, to describe reliably the continuous process of soft photon formation in the field of multiple atomic strings, the Baier–Katkov formula integration has been extended to the trajectory parts of several dozens of micrometers, since soft radiated photons can be produced at a rather long formation length [68]. At the same time,

Eur. Phys. J. C (2022) 82:699 Page 7 of 13 699

Fig. 6 Spectrum of E_{loss} in the axial (blue) and random (orange) angular configurations. Both the experimental data collected at DESY and the corresponding simulated distributions are shown



since incoherent scattering, which is quite important in high-Z crystals, occurs with much shorter longitudinal separations, the simulation step was considerably shorter than the integration interval. Since the W crystal is thick enough for allowing multiple photon emission by primary electrons and pair production by emitted photons, in order to simulate a realistic photon yield one should continuously trace the radiation of all the low-energy electrons and positrons. Lots of such electrons are in the energy range of a few hundred MeV and will mostly move far from the channeling conditions. That is why, in order to speed up the simulation, these events can be generated by adopting the well verified and optimized procedures from the GEANT4 toolkit [65].

The code used here with W crystalline target has been already validated for e.m. shower in a lead tungstate crystal exposed to 120 GeV/c electrons at CERN [18].

In order to simulate the full experimental setup shown in Fig. 4, the Geant4 simulation toolkit [65] has been applied for both axial and random cases. For axial orientation the output of simulations of e.m. shower in oriented crystal containing coordinates and momenta of both primary and secondary particles at the crystal exit has been used as an input of Geant4. For the random case Geant4 has been also applied for e.m. shower simulations in the crystal.

The output of Geant4 simulations includes the deposited energy in the BGO calorimeter as well as in scintillators and this deposited energy is then considered to be proportional to the detector signal.

Figure 6 displays the simulated curves (continuous lines), obtained with a beamtest full simulation, in comparison with the experimental results. The overall agreement between simulation and data is in general satisfactory.

An investigation on the number of photons produced per interaction between the beam particles and the crystalline sample as a function of their relative orientation was also performed during the experiment. This was done using data from the active photon converter. Indeed, the signal in its downstream stage should be proportional to the number of charged particles originating in the Cu layer, and hence to

 N_{ee} . Although the pair production by photons is intrinsically stochastic and the selected copper layer had limited thickness $(0.2X_0 \text{ only})$ in order to minimize the contributions by low-energy particle stopping and secondary Bremsstrahlung emission (i.e., the start of an e.m. shower), this setup was expected to be highly sensitive to the variation in the distribution of the number of photons coming from the crystal, which is closely related to that of N_{ee} , at different lattice orientations. The idea was taken from a previous experiment [39] in which thick W crystals were tested in the Single-target scheme configuration (see Fig. 1) and where a qualitative enhancement of the signal at the preshower was measured in case of axial alignment. The main novelty here is given by the possibility to reproduce the experimental results with our optimized simulation tool and thereby to eventually extrapolate the radiation spectrum and use it to design a realistic positron source.

Figure 8 shows the results obtained with data from S0, i.e., the upstream scintillator in the active photon converter output stage (see Fig. 5). The results for the scintillator S1 are not presented since they lead to nearly identical outcome. As an example, the spectrum of energy deposited in the scintillator is shown for the random case (upper plot): the single-MIP (i.e., single-electron or -positron) peak is clearly visible and compatible with the reference value found in the singletrack calibration data described above (dashed red line), and higher-multiplicity quantization can be observed up to 4 MIPs (corresponding to ~ 7 MeV). The bottom plot in Fig. 8 shows the ratio between the distributions obtained on axis and in random orientation. As expected, when in axial configuration, the fraction of events with less than 3 MIPs is suppressed with respect to the random case, whereas the highermultiplicity component is boosted up, thereby demonstrating an increase in the number of photons. Such boost is observed to become ten-fold when the energy deposit reaches a value of ~ 16 MeV, corresponding to 9–10 MIPs and, hence, to $N_{ee} \sim 5$. We reasonably assume that the scintillator response stays linear up to several MIPs. Again, Fig. 8 highlights the good agreement with the Geant4 simulation. It has to be noted



699 Page 8 of 13 Eur. Phys. J. C (2022) 82:699

Fig. 7 Comparison between experimental spectra of E_{loss} at various angular configurations

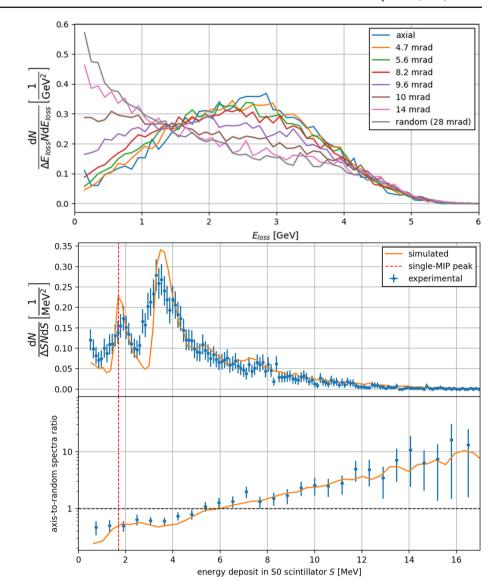


Fig. 8 Top: spectrum of the energy deposited in scintillator S0 (i.e., the upstream output scintillator of the active photon converter) when the crystalline sample is in random configuration. Bottom: ratio between the S0 signal spectra in axial and in random configuration. The experimental (simulated) distribution is shown in blue (orange), and the single-MIP signal peak value is indicated with a dashed red line

that the latter doesn't reproduce the error contribution of the finite detector resolution, which makes the peaks in the top plot higher and narrower than the experimental ones.

The results shown in Figs. 6 and 8 demonstrate the very good compatibility between the experimental data and the outputs of the beamtest simulation. This proves the reliability of the software tools that have been used to simulate the e.m. interactions in oriented crystals. These tools could therefore be exploited for the studies presented in Sect. 3.

3 Conventional and hybrid schemes for positron production

As illustrated in the previous section the developed simulation tool of coherent interactions leading to radiation emission in a crystal has been validated with data taken at the DESY TB facility with 5.6 GeV electrons interacting with a tungsten crystalline target, which is of great interest for

intense positron sources for future colliders. Therefore, to illustrate the advantages of a crystal-based source two scenarios using the conventional and the hybrid targets (see Figs. 1 and 2) have been studied. An electron beam of 6 GeV energy has been here considered for a hypothetical positron source, such configuration being interesting for the FCC-ee current design. The hybrid scheme involving two targets without magnet (Fig. 2 up) in between is studied due to potential applications at the circular colliders, where the beam power is considerably lower compared to linear colliders, where the use of the magnet to sweep away the charged particles is of greater importance (Fig. 2 bottom).

The first step is to optimize the crystal target for the hybrid scheme. The simulations for radiation and pair production in an oriented crystal and amorphous case (random orientation) were performed with the simulation code [30,66,67] and Geant4 code [65] respectively. In both cases the targets are made of tungsten W material. As previously stated, the



Eur. Phys. J. C (2022) 82:699

Page 9 of 13 699

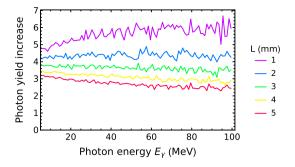


Fig. 9 Radiation enhancement in the tungsten (W) crystal aligned along (111) axes compared to the amorphous target having the same thickness (random orientation of the crystal). Electron beam energy is 6 GeV

W crystals provide a deep atomic potential due to the high value of atomic number Z. The orientation of the crystal is fixed to be along the $\langle 111 \rangle$ axis allowing for higher values of the atomic potential compared to the $\langle 100 \rangle$ axis described in previous chapter (and used for the DESY experiment).

Figure 9 shows the simulation of the enhancement of the photon yield in the oriented crystal with respect to an amorphous target (that is the crystal with random orientation) having the same thickness, considering only photons with energy lower than 100 MeV. This energy range has been selected since these photons are responsible for the production of positron within the typical capture system acceptance [20], i.e., few tens of MeV. For a 1 mm thick *W* crystal, the number of photons with energies lower than 100 MeV is 5.5 times higher compared to the photon production in the amorphous target. It can be also observed that the enhancement is higher for thinner crystals.

The number of photons produced for different crystal thicknesses is presented in Table 1. The results are given for

two energy domains: full energy spectrum and low-energy part (5 MeV < E < 100 MeV) of the spectrum. As shown in the Table 1, the enhancement in photon yield is higher for the low-energy part of the spectrum compared to that of the full spectrum case. This difference amounts for about 14 % and illustrates a higher ratio of soft photons produced in the oriented crystal. Based on these studies, a 2 mm thick crystal has been selected to be used as a radiator for the hybrid positron source. It provides a good photon yield and moderate values of photon divergence and energy deposition in the crystal.

The simulation of the positron production is performed using a Geant4 code. The simulated positron source is based on the target converter using a metal target in the conventional scheme or compound target consisting of a crystal which serves as a radiator of photons followed by the amorphous metal target used for positron generation in the hybrid scheme displayed in Fig. 2 up. The distance between the targets in hybrid scheme is kept 0.2 m allowing the installation of a collimator to clean up the halo of photon and charged particle distribution after the crystal. As the materials with high Z are preferable for the positron converters, tungsten (Z = 74) was chosen for the target-converter material in the simulations. The incident beam has been set up as a 6 GeV electron beam with the angular divergence 0.1 mrad and the r.m.s. transverse beam size of 0.5 mm. After the optimization studies regarding the positron yield at the target exit, a 17.6 mm thick target made of tungsten has been used to simulate the production of the positrons in the conventional scheme and 2 mm tungsten crystal followed by the 10 mm thick amorphous tungsten target in the hybrid scheme. This choice provides the maximum positron production rate for both schemes. In the real design of positron sources, the final target thicknesses are defined

Table 1 Simulated number of photons produced by one incident 6 GeV electron for two tungsten (W) crystal orientations: crystal aligned along (111) axes and random orientation of the crystal. Low energy cutoff used in simulations is 5 MeV

Crystal thickness (mm) N_{γ}	1	2	3	4	5
< 100 MeV, amorphous	1.1	2.6	4.6	7.4	10.9
$< 100 \text{ MeV}, \langle 111 \rangle \text{ axis}$	6.1	11.3	17.2	24.0	31.8
Full spectrum, amorphous	2.3	4.7	7.5	11.0	15.1
Full spectrum, (111) axis	11.0	17.6	24.0	31.0	38.8

 Table 2 Results for the positron production simulations

Scheme	Conventional	Hybrid ¹
Target thickness (mm)	17.6	2 + 10
e^+ production rate (N_{e^+}/N_{e^-})	14.4	15.1
Target deposited energy (GeV/e ⁻)	1.44	0.946
PEDD ($GeV/mm^3/e^-$)	0.0416	0.0156

¹The values are given for the amorphous target-converter installed after the crystal target



699 Page 10 of 13 Eur. Phys. J. C (2022) 82:699

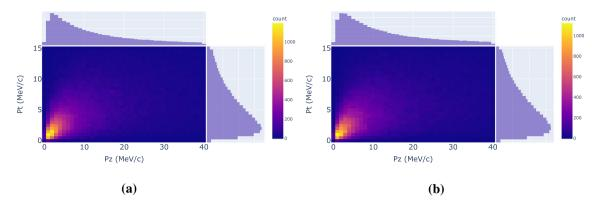


Fig. 10 (P_Z-P_t) Longitudinal-transverse momentum diagram for the positron produced for the conventional scheme (a) and hybrid scheme (b)

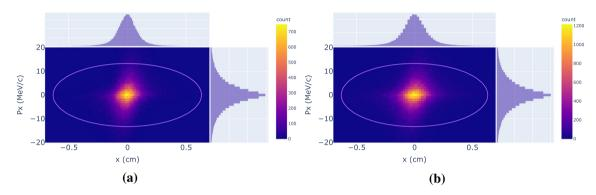
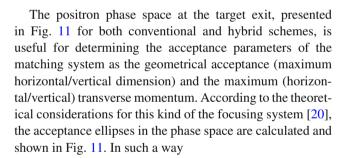


Fig. 11 Positron transverse phase space at the target exit and the acceptance boundary for the conventional scheme (a) and hybrid scheme (b). About 80% of the generated positrons are within the theoretical transverse acceptance in $x-P_x$ plane for both schemes

as the trade off between the positron production rate and the deposited power in the target. The summary of the obtained results is given in Table 2. For the comparable values of the positron yield, the deposited energy and the PEDD are lower for the hybrid scheme compared to the conventional one.

The PEDD with 2 bunches of electrons (3.5 nC/bunch) is expected to be 14.5 J/g and 5.5 J/g in the case of conventional and hybrid scheme, respectively. With these parameters, also considered for the FCC-ee positron source, the obtained values stay well below the 35 J/g, limit imposed by the SLC target breakdown. The energy deposited in the target and PEDD are, from Table 2, respectively 34% and 63% lower in the hybrid scheme case.

The created positrons are captured at the target exit by a magnetic matching device being part of the positron capture system. The chosen one is the Adiabatic Matching Device (AMD) [20], which exhibits a large momentum acceptance. The generated positrons can be observed in a (P_Z-P_t) diagram, as any matching device can be characterized by its acceptance in longitudinal (P_Z) and transverse (P_t) momenta. Figure 10 shows such diagrams for the conventional and hybrid schemes. The highest density for the created positrons are in some restricted area of the domains. It allows choosing the parameters of the capture system in order to collect a large number of positrons.



$$r_0^{max} = \sqrt{\frac{B_s}{B_0}} a \qquad P_x^{max} = e\sqrt{B_s B_0} a, \qquad (2)$$

where B_0 and B_s are the maximum and minimum values, respectively, of the AMD magnetic field and a is the aperture radius in the capture section. The maximum transverse momentum P_x^{max} corresponds to the configuration, when the target is placed in the focusing field of the AMD, while it is twice smaller if the target is placed in a zero-field region. For the chosen parameters of the AMD ($B_0 = 7$ Tesla, $B_s = 0.7$ Tesla and a = 20 mm), we get r_0^{max} to be 6.3 mm and P_x^{max} equals to 13.3 MeV/c. Taking into account the longitudinal acceptance, which is $P_Z \leq 34.9$ MeV/c with the current parameters, the capture efficiency (part of the transverse and longitudinal accepted phase space) represents about 60%



Eur. Phys. J. C (2022) 82:699 Page 11 of 13 699

for both schemes (conventional and hybrid). In such a way, given the same estimated value of the capture efficiency, the advantages of the hybrid scheme are well highlighted in Table 2 being lower values of the target deposited energy the PEDD.

4 Conclusions and outlook

The challenge of designing and building future lepton colliders requires to study in depth new solutions for positron sources. Positron sources are in fact complex devices, where each stage (production, capture, acceleration, and injection strategy) has an impact on the final efficiency of the system. Therefore, start-to-end simulations and an optimization have to be performed to evaluate the accepted positron yield, which will be delivered to the interaction point of main accelerator. In this paper we presented new results for the study of the radiation emitted by a *W* crystal in the condition of axial alignment with an impinging 5.6 GeV electron beam. This leads to the validation of a detailed simulation tool for radiation emission in channeling orientation.

Two schemes using a conventional and a hybrid target respectively are being considered in this paper implementing the channeling radiation simulation along with a Geant4 simulation. Our studies show that both schemes provide a comparable positron yield at production and capture efficiency. However, as far as reliability of the target is concerned, the hybrid scheme is more attractive allowing lower deposited power and PEDD in the production target. This results are of great interest for the positron source of future circular colliders, such as FCC-ee or CepC. Nevertheless, a detailed analysis of thermal load in the target including peak stress and fatigue caused by the heat cycling load from the pulsed operation are indispensable and need to be further investigated to make a real proposal for a future high-intensity positron source.

Acknowledgements We gratefully acknowledge the beamtime provided by the test beam facility at DESY Hamburg (Germany), a member of the Helmholtz Association (HGF). This work was partially supported by INFN CSN5 through the STORM experiment and the MC-INFN project. We also acknowledge financial support by the European Commission through the H2020-MSCA-RISE NLIGHT (G.A. 872196) and TECHNO-CLS (G.A. 101046458) projects. A. Sytov acknowledges support by the European Commission through the H2020-MSCA-IF TRILLION project (GA. 101032975). We acknowledge the CINECA award under the ISCRA initiative for the availability of high performance computing resources and support. Thu Nhi Tran Caliste is thankfully acknowledged for technical assistance at beamline BM05 of ESRF. We also thank the LNF-BTF and the PADME collaboration, especially Luca Foggetta, for giving us the BGO calorimeter, and the LNF-SPCM, where Tommaso Napolitano and Fabrizio Angeloni provided the mechanical support structure. I. Chaikovska wishes to acknowledge the support from ANR (Agence Nationale de la Recherche) under Grant No: ANR-21-CE31-0007 and the European Union's Horizon 2020 Research and Innovation programme under Grant Agreement No 101004730.

Data Availability Statement This manuscript has no associated data or the data will not be deposited. [Authors' comment: The datasets generated during and/or analysed during the current study are available from the corresponding author on reasonable request.]

Open Access This article is licensed under a Creative Commons Attribution 4.0 International License, which permits use, sharing, adaptation, distribution and reproduction in any medium or format, as long as you give appropriate credit to the original author(s) and the source, provide a link to the Creative Commons licence, and indicate if changes were made. The images or other third party material in this article are included in the article's Creative Commons licence, unless indicated otherwise in a credit line to the material. If material is not included in the article's Creative Commons licence and your intended use is not permitted by statutory regulation or exceeds the permitted use, you will need to obtain permission directly from the copyright holder. To view a copy of this licence, visit http://creativecommons.org/licenses/by/4.0/.

Funded by SCOAP³. SCOAP³ supports the goals of the International Year of Basic Sciences for Sustainable Development.

References

- 1. A.E.A. Abada, FCC-ee: the lepton collider. Eur. Phys. J. Spec. Top. **228**(2), 261–623 (2019)
- I. Chaikovska et al., Positron source for FCC-ee. In: 10th International Particle Accelerator Conference, p. 003 (2019). https://doi.org/10.18429/JACoW-IPAC2019-MOPMP003
- D. Alesini et al., Positron driven muon source for a muon collider (2019). arXiv:1905.05747 [physics.acc-ph]
- N. Amapane et al., Study of muon pair production from positron annihilation at threshold energy. JINST 15(01), 01036 (2020). https://doi.org/10.1088/1748-0221/15/01/P01036. arXiv:1909.13716 [hep-ex]
- N. Amapane et al., Muon detection in electron-positron annihilation for muon collider studies (2021). arXiv:2105.12624 [physics.ins-det]
- G. Cesarini, M. Antonelli, F. Anulli, M. Bauce, M.E. Biagini, O.R. Blanco-García, M. Boscolo, F. Casaburo, G. Cavoto, A. Ciarma, F. Collamati, C. Daout, R. Li Voti, A. Variola, Theoretical modeling for the thermal stability of solid targets in a positron-driven muon collider. Int. J. Thermophys. 42(12), 163 (2021). https://doi.org/10.1007/s10765-021-02913-x
- I. Chaikovska, R. Chehab, V. Kubytskyi, S. Ogur, A. Ushakov, A. Variola, P. Sievers, P. Musumeci, L. Bandiera, Y. Enomoto, M.J. Hogan, P. Martyshkin, Positron sources: from conventional to advanced accelerator concepts-based colliders. J. Instrum. 17(05), 05015 (2022). https://doi.org/10.1088/1748-0221/17/05/p05015
- J.C. Sheppard, Conventional positron target for a tesla formatted beam. LCC-0133,(SLACTN-03-072) (2003)
- V. Strakhovenko, X. Artru, R. Chehab, M. Chevallier, Generation of circularly polarized photons for a linear collider polarized positron source. Nucl. Instrum. Methods Phys. Res. Sect. A Accel. Spectrom. Detect. Assoc. Equip. 547(2), 320–333 (2005). https://doi. org/10.1016/j.nima.2005.03.168
- I. Chaikovska, Polarized positron sources for the future linear colliders. PhD thesis, Université Paris Sud-Paris XI (2012)
- K. Balewski, M. Bieler, W. Bothe, K. Bredehoeft, R. Brinkmann,
 S. Choroba, B. Dwersteg, M. Ebert, A. Febel, R. Fischer et al.,
 Status report of a 500 gev s-band linear collider study. Technical report, Deutsches Elektronen-Synchrotron (DESY) (1991)
- N. Holtkamp, The status of the s-band linear collider study. In: Proceedings Particle Accelerator Conference, vol. 1, pp. 683–685. IEEE (1995)



699 Page 12 of 13 Eur. Phys. J. C (2022) 82:699

 M.A. Kumakhov, On the theory of electromagnetic radiation of charged particles in a crystal. Phys. Lett. A 57(1), 17–18 (1976). https://doi.org/10.1016/0375-9601(76)90438-2

- V.N. Baier, V.M. Katkov, V.M. Strakhovenko, Radiation yield of high-energy electrons in thick crystals. Phys. Status Solidi (B) 133(2), 583–592 (1986). https://onlinelibrary.wiley.com/doi/pdf/10.1002/pssb.2221330219. https://doi.org/10.1002/pssb.2221330219
- A. Belkacem, G. Bologna, M. Chevallier, A. Clouvas, N. Cue, M.J. Gaillard, R. Genre, C.C. Kimball, R. Kirsch, B. Marsh, J.P. Peigneux, J.C. Poizat, J. Remillieux, D. Sillou, M. Spighel, C.R. Sun, Observation of enhanced pair creation for 50–110-GeV photons in an aligned Ge crystal. Phys. Rev. Lett. 53, 2371–2373 (1984). https://doi.org/10.1103/PhysRevLett.53.2371
- V.N. Baier, V.M. Katkov, V.M. Strakhovenko, Electromagnetic showers in crystals at GeV energies. Nucl. Instrum. Methods Phys. Res. Sect. B Beam Interact. Mater. Atoms 103(2), 147–155 (1995). https://doi.org/10.1016/0168-583X(95)00653-2
- V.N. Baier, V.M. Strakhovenko, Crystal assisted positron source efficiency in multi-GeV energy range. Nucl. Instrum. Methods Phys. Res. Sect. B Beam Interact. Mater. Atoms 155(4), 403–408 (1999). https://doi.org/10.1016/S0168-583X(99)00254-2
- L. Bandiera et al., Strong reduction of the effective radiation length in an axially oriented scintillator crystal. Phys. Rev. Lett. 121(2), 021603 (2018). https://doi.org/10.1103/physrevlett.121.021603
- X. Artru, V.N. Baier, R. Chehab, A. Jejcic, Positron source using channeling in a tungsten crystal. Nucl. Instrum. Methods Phys. Res. Sect. A Accel. Spectrom. Detect. Assoc. Equip. 344(3), 443–454 (1994). https://doi.org/10.1016/0168-9002(94)90865-6
- R. Chehab, Positron sources, 30 (1989). https://doi.org/10.5170/ CERN-1989-005.105
- R. Chehab, F. Couchot, A. Nyaiesh, F. Richard, X. Artru, Study of a positron source generated by photons from ultrarelativistic channeled particles. In: Proceedings of the 1989 IEEE Particle Accelerator Conference. Accelerator Science and Technology, pp. 283–285. IEEE (1989)
- X. Artru, V.N. Baier, T.V. Baier et al., Axial channeling of relativistic electrons in crystals as a source for positron production. Nucl. Instrum. Methods Phys. Res. Sect. B Beam Interact. Mater. Atoms 119(1), 246–252 (1996). https://doi.org/10.1016/0168-583X(96)00320-5
- V. Baier, V. Katkov, Processes involved in the motion of high energy particles in a magnetic field. Sov. Phys. JETP 26, 854 (1968)
- V.N. Baier, V.M. Katkov, V.M. Strakhovenko, Electromagnetic Processes at High Energies in Oriented Single Crystals (World Scientific, Singapore, 1998)
- X. Artru, A simulation code for channeling radiation by ultrarelativistic electrons or positrons. Nucl. Instrum. Methods Phys. Res. Sect. B Beam Interact. Mater. Atoms 48(1), 278–282 (1990). https://doi.org/10.1016/0168-583X(90)90122-B
- V.V. Tikhomirov, Polarization effects accompanying penetration of high-energy electrons, positrons and gamma-quanta through crystals. Radiat. Effects Defects Solids 117(1), 27 (1991). https://doi. org/10.1080/10420159108220589
- V.V. Tikhomirov, A new method to calculate the characteristics of radiation and pair production under high energies and arbitrary angles of particle incidence relative to the crystal planes. Nucl. Instrum. Methods Phys. Res. Sect. B 82, 409 (1993). https://doi. org/10.1016/0168-583X(93)95989-I
- 28. V.V. Tikhomirov, Possibility of observing radiative self-polarization and the production of polarized e+e- pairs in crystal at accessible energies. JETP Lett. **58**(3), 166 (1993)
- V.V. Tikhomirov, To the possibility to observe positron magnetic moment variation under the propagation through crystals. Sov. Yad. Phys. 57, 2302 (1994)

- V. Guidi, L. Bandiera, V. Tikhomirov, Radiation generated by single and multiple volume reflection of ultrarelativistic electrons and positrons in bent crystals. Phys. Rev. A 86, 042903 (2012). https:// doi.org/10.1103/PhysRevA.86.042903
- L. Bandiera, E. Bagli, V. Guidi, A. Mazzolari, A. Berra, D. Lietti, M. Prest, E. Vallazza, D. De Salvador, V. Tikhomirov, Broad and intense radiation accompanying multiple volume reflection of ultrarelativistic electrons in a bent crystal. Phys. Rev. Lett. 111, 255502 (2013). https://doi.org/10.1103/PhysRevLett.111.255502
- L. Bandiera, E. Bagli, G. Germogli, V. Guidi, A. Mazzolari, H. Backe, W. Lauth, A. Berra, D. Lietti, M. Prest, D. De Salvador, E. Vallazza, V. Tikhomirov, Investigation of the electromagnetic radiation emitted by sub-GeV electrons in a bent crystal. Phys. Rev. Lett. 115, 025504 (2015). https://doi.org/10.1103/PhysRevLett. 115, 025504
- L. Bandiera, E. Bagli, V. Guidi, V. Tikhomirov, RADCHARM++: a C++ routine to compute the electromagnetic radiation generated by relativistic charged particles in crystals and complex structures. Nucl. Instrum. Methods Phys. Res. Sect. B 355, 44 (2015). https://doi.org/10.1016/j.nimb.2015.03.031
- 34. L. Bandiera, A. Sytov, D. De Salvador, A. Mazzolari, E. Bagli, R. Camattari, S. Carturan, C. Durighello, G. Germogli, V. Guidi, P. Klag, W. Lauth, G. Maggioni, V. Mascagna, M. Prest, M. Romagnoni, M. Soldani, V.V. Tikhomirov, E. Vallazza, Investigation on radiation generated by sub-GeV electrons in ultrashort silicon and germanium bent crystals. Eur. Phys. J. C 81, 284 (2021). https://doi.org/10.1140/epjc/s10052-021-09071-2
- A. Sytov, V. Tikhomirov, L. Bandiera, Simulation code for modeling of coherent effects of radiation generation in oriented crystals. Phys. Rev. Accel. Beams 22, 064601 (2019). https://doi.org/10.1103/PhysRevAccelBeams.22.064601
- A. Mazzolari, E. Bagli, L. Bandiera, V. Guidi, H. Backe, W. Lauth, V. Tikhomirov, A. Berra, D. Lietti, M. Prest, E. Vallazza, D. De Salvador, Steering of a sub-GeV electron beam through planar channeling enhanced by rechanneling. Phys. Rev. Lett. 112, 135503 (2014). https://doi.org/10.1103/PhysRevLett.112.135503
- T.N. Wistisen, R.E. Mikkelsen, U.I. Uggerhøj, U. Wienands, T.W. Markiewicz, S. Gessner, M.J. Hogan, R.J. Noble, R. Holtzapple, S. Tucker, V. Guidi, A. Mazzolari, E. Bagli, L. Bandiera, A. Sytov, Observation of quasichanneling oscillations. Phys. Rev. Lett. 119, 024801 (2017). https://doi.org/10.1103/PhysRevLett.119.024801
- A.I. Sytov, L. Bandiera, D. De Salvador, A. Mazzolari, E. Bagli, A. Berra, S. Carturan, C. Durighello, G. Germogli, V. Guidi, P. Klag, W. Lauth, G. Maggioni, M. Prest, M. Romagnoni, V.V. Tikhomirov, E. Vallazza, Steering of sub-GeV electrons by ultrashort Si and Ge bent crystals. Eur. Phys. J. C 77, 901 (2017). https://doi.org/10.1140/epjc/s10052-017-5456-7
- R. Chehab, R. Cizeron, C. Sylvia et al., Experimental study of a crystal positron source. Phys. Lett. B 525(1), 41–48 (2002). https:// doi.org/10.1016/S0370-2693(01)01395-8
- X. Artru, V. Baier, K. Beloborodov et al., Summary of experimental studies, at Cern, on a positron source using crystal effects. Nucl. Instrum. Methods Phys. Res. Sect. B Beam Interact. Mater. Atoms 240(3), 762–776 (2005). https://doi.org/10.1016/j.nimb.2005.04. 134
- X. Artru, V. Baier, K. Beloborodov et al., Experiment with a crystal-assisted positron source using 6 and 10 GeV electrons. Nucl. Instrum. Methods Phys. Res. Sect. B Beam Interact. Mater. Atoms 201(1), 243–252 (2003). https://doi.org/10.1016/ S0168-583X(02)01180-1
- T. Suwada, S. Anami, R. Chehab et al., Measurement of positron production efficiency from a tungsten monocrystalline target using 4- and 8-GeV electrons. Phys. Rev. E 67, 016502 (2003). https:// doi.org/10.1103/PhysRevE.67.016502
- 43. T. Suwada, M. Satoh, K. Furukawa, T. Kamitani et al., First application of a tungsten single-crystal positron source at the KEKB



Eur. Phys. J. C (2022) 82:699 Page 13 of 13 699

factory. Phys. Rev. ST Accel. Beams **10**, 073501 (2007). https://doi.org/10.1103/PhysRevSTAB.10.073501

- X. Artru, V.N. Baier, R. Chehab, M. Chevallier, M.S. Dubrovin, A. Jejcic, J. Silva, Positron sources using channeling: a comparison with conventional targets. Part. Accel. 59, 19–41 (1998)
- X. Artru, R. Chehab, M. Chevallier, V.M. Strakhovenko, A. Variola, A. Vivoli, Polarized and unpolarized positron sources for electron– positron colliders. Nucl. Instrum. Meth. B 266, 3868–3875 (2008). https://doi.org/10.1016/j.nimb.2008.02.086
- O. Dadoun, I. Chaikovska, R. Chehab, F. Poirier, L. Rinolfi, V. Strakhovenko, A. Variola, A. Vivoli, Study of an hybrid positron source using channeling for CLIC. Technical report, CERN, Geneva (2009). https://cds.cern.ch/record/1248436
- 47. R. Chehab, Posipol: from polarized and unpolarized photons to positrons. Il Nuovo Cimento C **34**(4), 9–17 (2011)
- 48. X. Artru, I. Chaikovska, R. Chehab et al., Positron sources using channeling: a promising device for linear colliders. Il Nuovo Cimento C **34**(4), 141–148 (2011)
- M. Satoh, T. Suwada, K. Furukawa, T. Kamitani et al., Experimental study of positron production from silicon and diamond crystals by 8-GeV channeling electrons. Nucl. Instrum. Methods Phys. Res. Sect. B Beam Interact. Mater. Atoms 227(1), 3–10 (2005). https://doi.org/10.1016/j.nimb.2004.03.088
- T. Suwada, K. Furukawa, T. Kamitani et al., Experimental study of positron production from a 2.55-mm-thick silicon crystal target using 8-GeV electron beams with high-bunch charges. Nucl. Instrum. Methods Phys. Res. Sect. B Beam Interact. Mater. Atoms 252(1), 142–147 (2006). https://doi.org/10.1016/j.nimb.2006.04.
- O. Dadoun, G. Le Meur, F. Touze, A. Variola, X. Artru, R. Chehab, M. Chevallier, V. Strakhovenko, An event generator for crystal source application of the CLIC positron baseline. J. Phys. Conf. Ser. 357, 012024 (2012)
- Y. Uesugi, T. Akagi, R. Chehab et al., Development of an intense positron source using a crystal-amorphous hybrid target for linear colliders. Nucl. Instrum. Methods Phys. Res. Sect. B Beam Interact. Mater. Atoms 319, 17–23 (2014). https://doi.org/10.1016/j.nimb. 2013.10.025
- X. Artru, I. Chaikovska, R. Chehab, M. Chevallier et al., Investigations on a hybrid positron source with a granular converter. Nucl. Instrum. Methods Phys. Res. Sect. B Beam Interact. Mater. Atoms 355, 60–64 (2015). https://doi.org/10.1016/j.nimb.2015.02.027
- I. Chaikovska, R. Chehab, H. Guler, P. Sievers, X. Artru et al., Optimization of an hybrid positron source using channeling. Nucl. Instrum. Methods Phys. Res. Sect. B Beam Interact. Mater. Atoms 402, 58–62 (2017). https://doi.org/10.1016/j.nimb.2017.03.012
- S. Maloy et al., Slc target analysis. LANL LA UR-01-1913 72 (2001)

- W. Stein, A. Sunwoo, V. Bharadwaj, D. Schultz, D. Sheppard, Thermal shock structural analyses of a positron target. In: PACS2001. Proceedings of the 2001 Particle Accelerator Conference (Cat. No. 01CH37268), vol. 3, pp. 2111–2113. IEEE (2001)
- X. Artru, R. Chehab, M. Chevallier, V. Strakhovenko, Advantages of axially aligned crystals used in positron production at future linear colliders. Phys. Rev. ST Accel. Beams 6, 091003 (2003). https://doi.org/10.1103/PhysRevSTAB.6.091003
- B. Azadegan, A. Mahdipour, S. Dabagov, W. Wagner, Positron energy distributions from a hybrid positron source based on channeling radiation. Nucl. Instrum. Methods Phys. Res. Sect. B Beam Interact. Mater. Atoms 309, 56–58 (2013)
- X. Cheng-Hai, R. Chehab, P. Sievers, X. Artru et al., A positron source using an axially oriented crystal associated to a granular amorphous converter. Chin. Phys. C 36(9), 871 (2012)
- I. Chaikovska et al., Experimental activities on high intensity positron sources using channeling. In: Proc. 8th Int. Particle Accelerator Conf. (IPAC'17), pp. 2910–2913 (2017). https://doi.org/10. 18429/JACoW-IPAC2017-WEPIK002
- R. Diener et al., The DESY II test beam facility. Nucl. Instrum. Methods Phys. Res. Sect. A Accel. Spectrom. Detect. Assoc. Equip. 922, 265–286 (2019). https://doi.org/10.1016/j.nima.2018.11.133
- D. Lietti, A. Berra, M. Prest, E. Vallazza, A microstrip silicon telescope for high performance particle tracking. Nucl. Instrum. Meth. A 729, 527–536 (2013). https://doi.org/10.1016/j.nima.2013.07.066
- M. Soldani et al., Next-generation ultra-compact calorimeters based on oriented crystals. PoS ICHEP2020, 872 (2021). https://doi.org/10.22323/1.390.0872
- G. Abbiendi et al., A study of muon-electron elastic scattering in a test beam. J. Instrum. 16(06), 06005 (2021). https://doi.org/10. 1088/1748-0221/16/06/p06005
- S. Agostinelli et al., Geant4—a simulation toolkit. Nucl. Instrum. Methods Phys. Res. Sect. A Accel. Spectrom. Detect. Assoc. Equip. 506(3), 250–303 (2003). https://doi.org/10.1016/ S0168-9002(03)01368-8
- V. Tikhomirov, A benchmark construction of positron crystal undulator (2015). arXiv:1502.06588 [physics.acc-ph]
- V.G. Baryshevsky, V. Tikhomirov, Crystal undulators: from the prediction to the mature simulations. Nucl. Instrum. Methods Phys. Res. Sect. B 309, 30 (2013). https://doi.org/10.1016/j.nimb.2013. 03.013
- V.N. Baier, V.M. Katkov, Concept of formation length in radiation theory. Phys. Rep. 409(5), 261–359 (2005). https://doi.org/10.1016/j.physrep.2004.11.003

