

Open Research and Data Analysis: European Project Context

Antti Knutas Natasha Tylosky Tanvir Hasan

LUT University



Today's tutorial content

Briefly recap open science data, discussion of open data requirements from a research project perspective, and present a sample workflow that can assist you in opening up your both analysis process and data.

- Discussion of open data and presentation of workflow (now, Knutas)
- Demo of one workflow (next, Knutas)
- Tutorial of getting started (Tanvir Hasan)
- Testing of tools and Q&A
- Coffee break
- Demo of web visualization and getting your web content archived openly (Natasha Tylosky)
- Mapping of challenges, discussion of participants' research processes and conclusion (everyone)



Hoped key takeaways from this tutorial

- Recap of key open science concepts, if new to you
- Presentation of open data requirements, using a large funder as an example
- Providing sample workflows and examples that you can apply in future work

...all materials in the tutorial is Creative Commons 4.0 BY, so feel free to take and reuse. (except copyrighted / trademarked external materials)



What we don't cover? (but what one should be aware of)

- Engaging the public in science, participatory approaches
- Open access publishing
- Advanced or upcoming techniques, such as preregistering



Difficulty level: beginner?

If you are an open science publisher or a free & open source software developer, most of the content might be familiar to you.

...but if you stick around, we hope that you can share your own experiences or materials during discussion.



Get slides, schedule, and demo projects

https://parcos-project.eu/avi2022/



Pt. A: Open Science Definitions and Advantages



What is Open Science?

As defined by EC (https://ec.europa.eu/info/research-and-innovation/strategy/strategy-2020-2024/our-digital-future/open-science_en)

To improve quality, efficiency and responsiveness of research...

- "When researchers share knowledge and data as early as possible in the research process with all relevant actors it helps diffuse the latest knowledge."
- "And when partners from across academia, industry, public authorities and citizen groups are invited to participate in the research and innovation process, creativity and trust in science increases."
- Also: Transparency and reproducibility

Caveat: "The effective linking of open science practices to innovation and business models requires careful consideration of issues such as Intellectual Property Rights (IPR), licensing agreements, interoperability and reuse of data."



What is Open Science?

As defined by UNESCO (https://en.unesco.org/science-sustainable-future/open-science/recommendation)

To ensure science truly benefits the people and the planet, **Open Science** is a movement to make science more open, accessible, efficient, democratic and transparent.

- Open Access
- Open Data
- Open to Society



Pillars

As presented by UNESCO



<u>Open Scientific Knowledge</u>: scientific publications, research data, software, source code and hardware available in the public domain or under the copyright that has been released under an open license

<u>Open Science infrastructures</u>: scientific equipment or sets of instruments, knowledge-based resources such as collections, repositories, archives and scientific data, open computational and digital infrastructures, needed to support Open Science and serve the needs of different communities

<u>Open engagement of societal actors</u>: citizen and participatory science and other extended collaboration between scientists and societal actors beyond the scientific community, opening up practices and tools that are part of the research cycle and by making the scientific process more inclusive and accessible to the broader inquiring society

Open dialogue with other knowledge systems: recognition of complementarities between diverse epistemologies, including indigenous knowledge systems



Open science is not just open data – that's the minimum level

...but the open science data publishing process is the topic of this workshop.

Kindly catch me during a coffee break, lunch or dinner to hear more, if you're interested!



Why open science?

List of diverse reasons

Improving efficiency, access, and responsivity

- Transparency and replicability of science
- Reusability and knowledge transfer
- Accessibility to resources (public research, public access?)
- Productivity ("open innovation")
- Building trust with people (engaging science)

...or your funder made you do it!



Challenges or barriers?

- Cost in time and effort
- Copyright and other barriers => (software) sales related to long-term sustainability of research artefacts
- Fear of someone taking your results?
- GDPR and ethical aspects in quantitative data
- Difficulties in anonymizing qualitative data

Let's discuss these and try to address some at the end



Pt. B: Open data requirements found in research projects



Our case: ORDP in a Horizon 2020, EU funded project

Open Research Data Pilot

The conditions we adhere to, are:

- Develop (and keep up-to-date) a Data Management Plan (DMP).
- Deposit your data in a research data repository.
- Ensure third parties can freely access, mine, exploit, reproduce and disseminate your data.
- Provide related information and identify (or provide) the tools needed to use the raw data to validate your research.

Pilot applies to:

- The data (and metadata) needed to validate results in scientific publications.
- Other curated and/or raw data (and metadata) that you specify in the DMP.



Some further personal motivation

So, our funder has kindly requested us to both publish openly (open access publications) and the science data required to validate it.

Furthermore, our university counts publications towards your career advances (in certain categories) ONLY if they are published in an open preprint archive or better.

...and yours truly is committed to open & engaging science as a principle, but the previous two listed reasons listed above are great motivators.



Some considerations and standards

- Data quality and access ("FAIR" principles)
- Licensing
- How to document your decisions and practises? (Data Management Plan)
- Process & tools?



Open Data and FAIR principles

Findable, Accessible, Interoperable, Reusable (https://www.go-fair.org/fair-principles/)

• Findable – metadata, discovery

Example: Zenodo metadata (not just as a ZIP / PDF in website)

Accessible – openly available

Example: Web protocols, APIs

• Interoperable – data exchange, standards, vocabularies

Example: Standard data formats, description of fields

Reusable – licensed to permit reuse and rich documentation

Example: Creative Commons licensing, documenting the data



Licensing

Open science: Also open to reuse

- Licenses: A simple, standardised way to allow other people to share, modify and use the research outcomes
- Often allow reuse and modifying (free and open source), but require attribution
- It depends on the license type whether derivate works need to use same license or can be closed (CC BY-SA vs CC BY, MIT vs GPLv3)
- How to select a license? Creativecommons.org has a guide and a wizard
- (for software artefacts, MIT and GPLv3 are common)

Disclaimer: F/OSS as a topic raises a lot of passions. In this presentation, we approach it from an utilitarian fashion.



Documenting your choices: Data Management Plan

EC on FAIR data management - http://ec.europa.eu/research/participants/data/ref/h2020/grants_manual/hi/oa_pilot/h2020-hi-oa-data-mgt_en.pdf

Questions that we have addressed, briefly: What standards / licenses will be applied?

- (Creative Commons 4.0 BY, MIT and CDLA)
- How data will be exploited and/or shared/made accessible for verification and reuse?
 - ParCos platform as a key portal to open materials, including GitHub, Zenodo, and different media platforms
- How data will be curated and preserved?
 - ParCos platform during project, Zenodo as long-term storage

https://parcos-project.eu/wp-content/uploads/2021/03/D1.1-Data-Management-Plan.pdf



Pt. C: Sample workflow

Antti Knutas



Overview

Reviewing a sample (fictional) open science process and then demonstrating it

Sample workflow with...

- Helsinki Region Infoshare open data
- RStudio environment
- Rmarkdown documents
- Zenodo open access repository



Overview

Our fictional (positivist, quantitative) research process

Empirical / secondary research

Analysis, simultaneous with documentation

Publication, hopefully along with a paper (with DOI link to data in the paper)



Open science data workflow

How to create a unified process without too much undue work?

Use software that performs & documents both data analysis process and data (such as R)

Anonymize*, record metadata, and select license

Publish in an open science repository in a FAIR way (such as Zenodo)

Use permanent identifiers and link with your research publications



^{*} As open as possible, as closed as necessary (GDPR, commercial interests, vulnerable groups etc.)

Open science data workflow: Step 1

Use software that combines analysis and documentation

Use software that performs & documents both data analysis process and data (such as R)

Anonymize*, record metadata, and select license

Publish in an open science repository in a FAIR way (such as Zenodo)

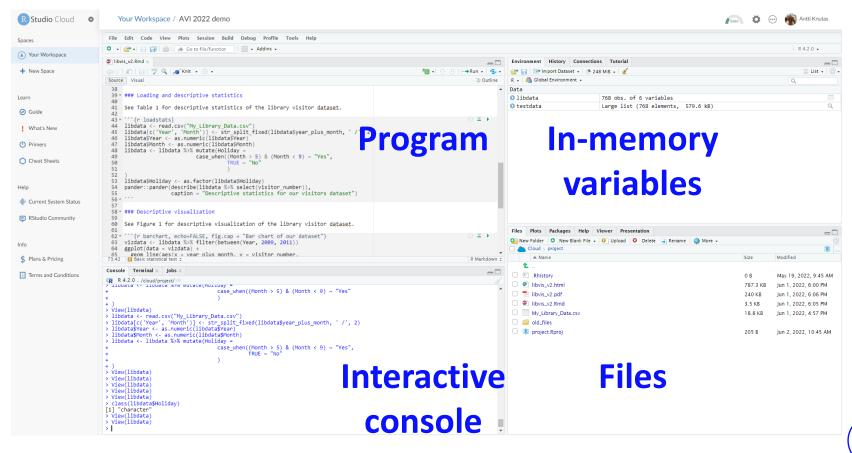
Use permanent identifiers and link with your research publications



^{*} As open as possible, as closed as necessary (GDPR, commercial interests, vulnerable groups etc.)

R and RStudio

Statistics programming environment





Rmarkdown projects

Combine data description, data analysis commands, and output

- Intertwines commands from...
 - R (language for statistical programming)
 - Markdown, a markup language
 - Data visualizers, such as ggplot

Why => combines documentation, analysis commands *and* the output, exportable as docx/PDF/HTML

Easy (?) to pick up of you have written out wiki or LaTeX documents



Rmarkdown demo

Let's have a look at our project

(link in workshop page)

...you could technically do the same in Jupyter & Python, JASP, PSPP (if you document commands & output)

...or even SPSS or Stata (but the execution environment wouldn't be open)



Our document structure

How did we document the data and analysis?

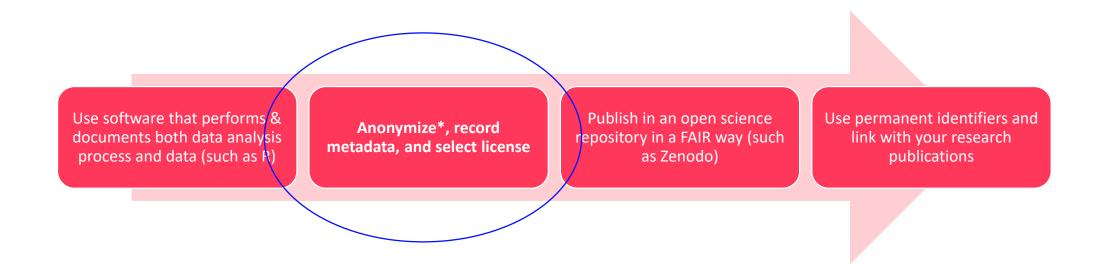
- 1. Metadata (authorship)
- 2. Introduction & hypotheses
- 3. Data description, fields and descriptive statistics
- 4. Data visualizations (charts)
- 5. Performing the statistical test
- 6. Licensing information

Zenodo, once uploaded, would contain further metadata.



Open science data workflow: Step 2

Select license and anonymize (full process out of scope – let's discuss, however)





^{*} As open as possible, as closed as necessary (GDPR, commercial interests, vulnerable groups etc.)

FAIR revisited

FAIR principles applied https://about.zenodo.org/principles/

• Findable – metadata, discovery

Example: Zenodo metadata, searchable, unique identifier (DOI)

Accessible – openly available

Example: Zenodo APIs, search exchanges

• Interoperable – data exchange, standards, vocabularies

Example: csv format, metadata follows standard schema & exportable to Dublin Core, data processing software openly available

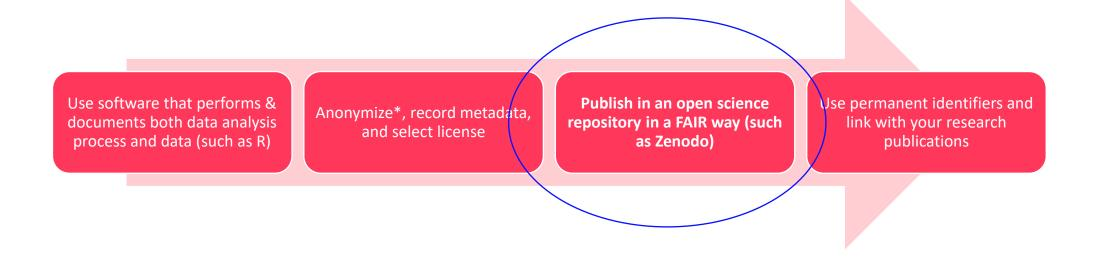
• Reusable – licensed to permit reuse and rich documentation

Example: RMarkdown documentation, creative commons license



Open science data workflow: Step 3

Rstudio export and Zenodo demo





^{*} As open as possible, as closed as necessary (GDPR, commercial interests, vulnerable groups etc.)

Rstudio export and Zenodo import demo

Combine data description, data analysis commands, and output

Two ways to do it:

- 1. Download as ZIP and upload to Zenodo ("bad" but efficient, good enough and workable for one-shot analysis)
- 2. Set up a Git repository (GitHub / GitLab), have versioning for your project, and use Zenodo connector to export versions (better, but... can be an overkill for solo or one-shot projects)

I will demo way 1 now and Natasha will demo way 2 later



Reminder

Zenodo is a permanent archive and does not support deleting materials.

For testing, please use https://sandbox.zenodo.org



Open science data workflow: Step 4

Zenodo demo

Use software that performs & documents both data analysis process and data (such as R)

Anonymize*, record metadata, and select license

Publish in an open science repository in a FAIR way (such as Zenodo)

Use permanent identifiers and link with your research publications

* As open as possible, as closed as necessary (GDPR, commercial interests, vulnerable groups etc.)

