

## FUTURE JOURNAL OF PHARMACEUTICALS AND HEALTH SCIENCES

Published by Pharma Springs Publication Journal Home Page: <u>https://pharmasprings.com/fjphs</u>

### A Glimpse of the Molecule Chalcone

Monapati Suchitra<sup>\*1</sup>, Sameera HR<sup>2</sup>, Basavarajaiah NM<sup>2</sup>

<sup>1</sup>Department of Pharmaceutical Chemistry, Bapuji Pharmacy College, Shamanur Road, S.S. Layout, Davanagere-577004, Karnataka, India

<sup>2</sup>Bapuji Pharmacy College, Shamanur Road, S.S. Layout, Davanagere-577004, Karnataka, India

Article History:	ABSTRACT
Received on: 03 Apr 2021 Revised on: 11 Apr 2021 Accepted on: 14 Apr 2021 <i>Keywords:</i>	The compound chalcone is very common which can available by synthetic means and naturally occurring from plant sources. These compounds have predominant value for their abundant properties with less adverse impacts on biological systems. The naturally occurring chalcone belongs to the flavonoid
Chalcone, Diseases, Synthesis, Isolations, Pharmacological Activities	family. Chalcones are structural with two aromatic rings connected with three carbon $\alpha \& \beta$ unsaturated carbonyl systems. They possess many pharma- cological activities like anti-inflammatory, antimalarial, antifungal, antileish- manial activities based on the substituents substituted on them. Benzene rings containing conjugated double bonds and completely delocalized $\pi$ elec- tron system, molecules possessing this system have low redox potential and greater electron transfer reactions. This review article covers the chemistry, synthesis, biological activities, Isolation of natural or synthesized derivatives of chalcone. The main entity of this article is to summarize the expansion of this molecule related to the structural entities and pharmacological actions.

#### \*Corresponding Author

Name: Monapati Suchitra Phone: 9052582816 Email: jajulasuchitra@gmail.com

eISSN: 2583-116X pISSN: DOI: <u>https://doi.org/10.26452/fjphs.v1i3.206</u>



Production and Hosted by

© 2021 | All rights reserved.

#### INTRODUCTION

Curing diseases has been an intensive research work in recent days. Natural components are one of the effective and traditionally fused and combined drug combinations used from ancient times. Consecutive researchers have found excellent methodologies and drug combination and extraction procedures which have got immense value for their practical and productive results, the extracted component chalcone that is obtained from plants and even that can be synthesized chemically, this naturally occurring component and there synthetically derived compo-

nent shows vast pharmacological activities and its important biological activities. This reason takes a turn towards this component from researches and among the great scientists because of the biological activities shown by this metabolite, the focus has been on this chalcones for its experiments and researches investigations [Figures 1 and 2]. Chalcones are a group of phenolic or flavonoid compounds, chemically chalcones contain an open-chain flavonoid where two aromatic benzene rings are joined by a three-carbonone moiety alpha ( $\alpha$ ), beta  $(\beta)$ , unsaturated carbonyl system [1]. The present study aims to the chemistry of chalcones and their pharmacological actions like antifungal [2], anticancer [3], Antioxidant [4], antiviral [5], antidiabetic, etc. [6].

#### **Chemistry of Chalcones**

Chalcones are aromatic ketone,  $\alpha$ ,  $\beta$  unsaturated consisting of two aromatic rings [Figures 3, 4 and 5] [7]. Where it possesses conjugated double bonds and delocalized  $\pi$  electrons on both the aromatic rings [8].

#### **General characteristics of Chalcones**

Boiling point - 345 to 348 °C (653 to 658 °F; 618 to

#### 621 K)

Melting point - 55 to 57 °C (131 to 135 °F; 328 to 330 K) [9].

#### **Synthesis of Chalcones**

Chalcones are metabolites that can be obtained naturally and synthesized chemically. There are even derivatives of chalcones that are used to mask the diseases that are found to be dangerous or found commonly. One of the methods to synthesize chalcone is aldol condensation.

# A general method to synthesis chalcone by aldol condensation

To the 1 mmol aldehyde added an equivalent amount of the ketone and 1 ml of 95 % ethanol in the beaker with vigorous stirring using a magnetic stirrer. After 15 min of stirring added 0.10 ml of a 15 M aqueous sodium hydroxide solution to the beaker, and stir at room temperature until it solidifies [10]. Chalcone products will precipitate out and collect the solids with a spatula and dilute with 2 ml of ice water. Stir thoroughly, then suction filter, wash with cold water, and allow to air dry to get the crude product [Figures 6 and 7] [11]. The obtained compound was subjected to recrystallization with ethanol.

#### Synthesis of 2-hydroxy-3, 5, 5trimethoxychalcone

2-hydroxy-3', 5, 5'-trimethoxychalcone is a synthetic derivative of chalcone which has anti-inflammatory, anti-tumor, and endoplasmic reticulum mediated The derivative is syntheapoptosis activity. sized using equimolar 2-hydroxy-5-methoxy-1-acetophenone and 3, 5-dimethoxy-benzaldehyde is taken and dissolved in 15 ml of ethanol and the temperature of the reaction mixture is adjusted to  $5^{\circ}$ C in an ice bath [Figure 8]. And the cooled reaction mixture is added with 50% KOH solution, followed by stirring at room temperature [21]. The reaction mixture is acidified by the addition of 6 N HCl and extracted twice with dichloromethane. The combined organic layers are dried over MgSO4. Filtration and evaporation of the solvent gave a residue, which is purified by flash chromatography (ethyl acetate: hexane = 1:4) to give 217 mg (69%) of product yield.

#### Synthesis of chalcone derivative adamantyl chalcone

Skin diseases are one of the most seen diseases. Fungal infections are one of the widely commonly most seen diseases. Antifungal drugs are the drug substance which is given for the treatment of fungal infection. There is a wide variety or range of drugs for the treatment of fungal disease. One of the derivatives of chalcone is effective for the treatment of fungal infection.

#### Procedure for synthesis of adamant chalcone

For the preparation of this adamant chalcone derivative, 0.0028 mol of 1-adamantyl methyl ketone is added to an ethanolic solution (0.0028 mol of KOH in 40 ml ethanol 96%) and stirred for 15 min. A total of 0.0028 mol of pyridine-2-carboxaldehyde is added to the solution and stirred at room temperature for 48 h. The adamant chalcone is obtained; the reaction mixture is poured into ice water until solid yellow crystals are formed. Then, the system is filtered and washed with a mixture of ethyl acetate: hexane (2:5) several times and dried at room temperature [22]. The progress of the reaction and the extent of purity is monitored by the process of the TLC method.

#### **Isolation of Chalcone From Natural Plants**

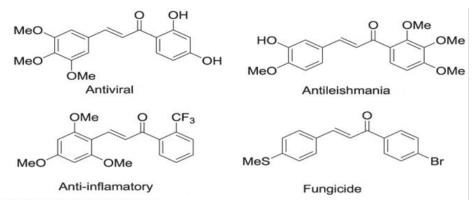
Many chalcones can be considered as flavonoids that are available naturally in plant sources [Table 1]. Here we are discussing few naturally available chalcones and isolation of the same. *Indigofera pulchra* is a plant from the family Papilionaceae where chalcone derivate can be extracted. Column chromatography is a technique where extractions can be done, this method was used here for the extraction procedure to extract the 2,4-dihydroxy-4-prenyloxy compound, which is a derivative of chalcone. With the help of NMR and mass spectroscopy, the extraction can be elucidated [23]. The elucidated extraction shows synergistic antimicrobial activity when combined with antifungal antibiotics.

#### Confirmatory test for naturally available chalcones

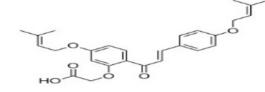
An observable halochromic effect is produced when chalcones are wetted with conc  $H_2SO_4$ . When the chalcones are combined with  $H_2SO_4$  they produce colored carbonium ions. The colors which they exhibit are usually transient [24].

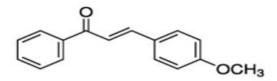
#### Pharmacological Activities of Chalcone Derivatives

As various literature has reported chalcones provide vast pharmacological actions on the body, it also provides anti-inflammatory and antileishmanial activity in an individual. The plant extract Isobavachalcone, Bavachalcone are the naturally obtained chalcones that are extracted from plants, studies have found that these derivatives reduce the levels of PGE 2 that are responsible for inflammation [25]. Bavachalcone isolated from Psoralea corylifolia inhibits osteoclast formation from their precursor cells with IC (50). Apart from many phar-



**Figure 1: Structures of Chalcone** 

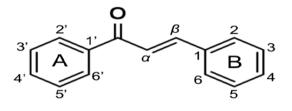




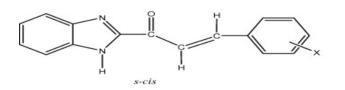
В

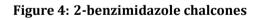
Ĭ

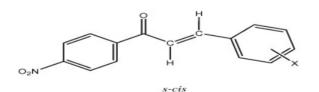
Figure 2: Sulfacone Methoxychalcone

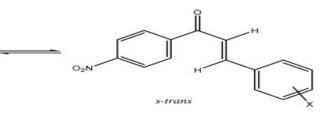


(**1**) Trans (*E*) Figure 3: Stereoisomers of Chalcone









s-trans

(2) Cis (Z)

Figure 5: 4'-Nitro chalcones

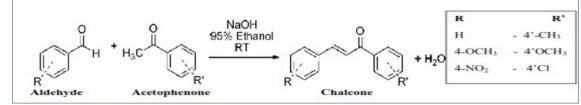
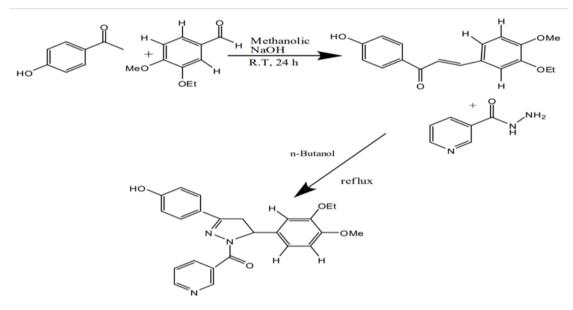


Figure 6: Synthesis chalcone by aldol condensation



#### Figure 7: Synthesis of 1, 3, 5-tri substituted pyrazoline

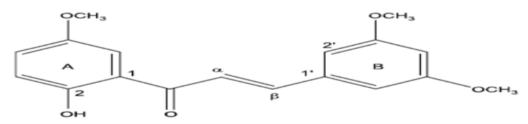


Figure 8: 2-Hydroxy-3, 5, 5-trimethoxychalcone

Name of Compound	Pharmacological Activity	Source of Plant
Bavachalcone	Anti bacterial	Psoralea corylifolia [12]
Isoliqiritigenin	Anti cancer	Nepalese propolis [13]
Sappanchalcone	Anti inflammation	Sappan lignum [14]
Kamalachalcone E	Anti Fungal	Mallotus philippinensis [15]
Elatadihydrochalcone	Anti plasmodial	Tephrosia elata [16]
flemiphilippinone	Anti proliferative	Flemingia philippinensis [17]
Millepachine	Anti cancer	Millettia pachycarpa [18]
Broussochalcone A	Protein Kinase C inhibitor	Broussonetia papyrifera [19]
2',3'-furano-4-hydroxy-4'- methoxychalcone	Heatshock proteinpromoter	Angelica keiskei [20]

macological activities one of the naturally extracted chalcone 2, 6-dihydroxy-4-methoxychalcone provides the antileishmanial activity. The extract 2, 6-dihydroxy-4-methoxychalcone is active against the *L. amazonensis* promastigotes parasite [25]. Other naturally extracted chalcone derivatives even chemically synthesized chalcones provide anti-inflammatory and even also show the antileishmanial property.

Trimethoxy-chalcone is a synthesized chalcone derivative it provides anti-inflammatory activity. The derivative inhibits cyclooxygenase, the derivative which inhibits 90% of the edema formed. This 5-chloro-2-hydroxy-4, 6-dimethyl-3,4,5-Trimethoxy-chalcone derivative inhibits COX -1 enzyme and COX-2 enzymes and even acts on TNF- $\alpha$  cytokines [25]. 3, 4, 5-Trimethoxy-4-flurochalcone is another synthesized chalcone derivative that has shown potent anti-inflammatory activity, the

5-chloro-2-hydroxy-4; 6-dimethyl-3, 4, 5-

derivative reduces the increased levels of PGE-2 that is responsible for inflammation. The synthesized derivatives 2, 4-dihydrochalcone, Methoxy chalcones are effective against the *L. braziliensis* promastigote parasite [12]. Here we reported few naturally available chalcones along with the pharmacological actions and plant names and from which they have been isolated.

#### Conclusion

Chalcones are aromatic ketones with  $\alpha$ ,  $\beta$  unsaturation on both rings; having conjugated double bonds and delocalized  $\pi$  electrons, with this property the chalcone shows effective pharmacological activities. The above review article discloses with properties and chemistry of chalcones and their derivatives with their numerous pharmacological activities. This article is expected to be helpful in future studies concerning in vivo and in vitro studies for clinical and surgical studies.

#### ACKNOWLEDGMENT

I would like to thank the Principal and faculties of Bapuji Pharmacy College, Shamanur Road, S.S. Layout, Davanagere-577004, Karnataka, India.

#### **Funding Support**

The authors declare that they have no funding support for this study.

#### **Conflict of Interest**

The authors declare that there is no conflict of interest.

#### REFERENCES

- B B Chavan, A S Gadekar, P P Mehta1, P K Vawhal, A K Kolsure, and A R Chabukswar. Synthesis and Medicinal Significance of Chalcones
  A Review. Asian Journal of Biomedical and Pharmaceutical Sciences, 6(56):01–07, 2016.
- [2] Y Zheng, X Wang, S Gao, M Ma, G Ren, H Liu, and X Chen. Synthesis and antifungal activity of chalcone derivatives. *Natural Product Research*, 29(19):1804–1810, 2015.
- [3] Mamdouh F. A. Mohamed and Gamal El-Din A. Abuo-Rahma. Molecular targets and anticancer activity of quinoline–chalcone hybrids: literature review. *Royal Society of Chemistry Advances*, 10:31139–31155, 2020.
- [4] Siham Abdelrahmane Lahsasni, Faeza Hamad Al Korbi, and Nabilah Abdel-Aziz Aljaber. Synthesis, characterization and evaluation of antioxidant activities of some novel chalcones analogues. *Chemistry Central*

Journal, 8(1):32, 2014.

- [5] Dana Elkhalifa, Israa Al-Hashimi, Ala-Eddin Al Moustafa, and Ashraf Khalil. A comprehensive review on the antiviral activities of chalcones. *Journal of Drug Targeting*, 29(4):403– 419, 2021.
- [6] Sonia Rocha, Daniela Ribeiro, Eduarda Fernandes, and Marisa Freitas. A Systematic Review on Anti-diabetic Properties of Chalcones. *Current Medicinal Chemistry*, 27(14):2257–2321, 2020.
- [7] Marcelo Gomes, Eugene Muratov, Maristela Pereira, Josana Peixoto, Lucimar Rosseto, Pedro Cravo, Carolina Andrade, and Bruno Neves. Chalcone Derivatives: Promising Starting Points for Drug Design. *Molecules*, 22(8):1210, 2017.
- [8] Koneni V. Sashidhara, Srinivasa Rao Avula, Vaibhav Mishra, Gopal Reddy Palnati, L. Ravithej Singh, Neetu Singh, Yashpal S. Chhonker, Priyanka Swami, R. S. Bhatta, and Gautam palit. Identification of quinolinechalcone hybrids as potential antiulcer agents. *European Journal of Medicinal Chemistry*, 89:638–653, 2015.
- [9] P Jaiswal, D P Pathak, H Bansal, and U Agarwal. Chalcone and their heterocyclic analogue: A review article. *Journal of Chemical and Pharmaceutical Research*, 10(4):160–173, 2018.
- [10] Jacob C. Lutter, Lillian V. A. Hale, and Ginger V. Shultz. Unpacking graduate students' knowledge for teaching solution chemistry concepts. *Chemistry Education Research and Practice*, 20(1):258–269, 2019.
- [11] Sara M. Delgado-Rivera, Giovanny E. Pérez-Ortiz, Andrés Molina-Villarino, Fabiel Morales-Fontán, Lyannis M. García-Santos, Alma M. González-Albó, Ana R. Guadalupe, and Ingrid Montes-González. Synthesis and characterization of novel ferrocenyl chalcone ammonium and pyridinium salt derivatives. *Inorganica Chimica Acta*, 468:245–251, 2017.
- [12] A Jain and D K Jain. Docking, Synthesis and Evaluation of Novel Derivatives of Substituted Chalcones as Antihyperglycemic Agents. *Journal of Drug Delivery and Therapeutics*, 7(7):154–157, 2017.
- [13] Mohammed Rayees Ahmad, V. Girija Sastry, Nasreen Bano, and Syed Anwar. Synthesis of novel chalcone derivatives by conventional and microwave irradiation methods and their pharmacological activities. *Arabian Journal of Chemistry*, 9:S931–S935, 2016.

- [14] H Prashar, A Chawla, A K Sharma, and R Kharb. Chalcone as a versatile moiety for diverse pharmacological activities. *International Journal of Pharmaceutical Sciences and Research*, 3(7):1913–1927, 2012.
- [15] Roshan R. Kulkarni, Santosh G. Tupe, Suwarna P. Gample, Macchindra G. Chandgude, Dhiman Sarkar, Mukund V. Deshpande, and Swati P. Joshi. Antifungal dimeric chalcone derivative kamalachalcone E fromMallotus philippinensis. *Natural Product Research*, 28(4):245–250, 2014.
- [16] Jacqui M. McRae, Qi Yang, Russell J. Crawford, and Enzo A. Palombo. Acylated flavonoid tetraglycoside from Planchonia careya leaves. *Phytochemistry Letters*, 1(2):99–102, 2008.
- [17] W. J Kang, D. H Li, T Han, L Sun, Y. B Fu, C. M Sai, Z. L Li, and H. M Hua. New chalcone and pterocarpoid derivatives from the roots of Flemingia philippinensis with antiproliferative activity and apoptosis-inducing property. *Fitoterapia*, 112:222–228, 2016.
- [18] Satheeshvarma Vanaparthi, Rajashaker Bantu, Nishant Jain, Sridhara Janardhan, and Lingaiah Nagarapu. Synthesis and anti-proliferative activity of a novel 1,2,3-triazole tethered chalcone acetamide derivatives. *Bioorganic & Medicinal Chemistry Letters*, 30(16):127–304, 2020.
- [19] Jih-Pyang Wang, Lo-Ti Tsao, Shue-Ling Raung, and Chun-Nan Lin. Investigation of the inhibitory effect of broussochalcone A on respiratory burst in neutrophils. *European Journal of Pharmacology*, 320(2-3):201–208, 1997.
- [20] Y. S Kil, S. K Choi, Y. S Lee, M Jafari, and E. K Seo. Chalcones from Angelica keiskei : Evaluation of Their Heat Shock Protein Inducing Activities. *Journal of Natural Products*, 78(10):2481– 2487, 2015.
- [21] Y H Lee, S. H Jeon, S H Kim, C Kim, S. J Lee, D Koh, Y Lim, K Ha, and S Y Shin. A new synthetic chalcone derivative, 2-hydroxy-3',5,5'trimethoxychalcone (DK-139), suppresses the Toll-like receptor 4-mediated inflammatory response through inhibition of the Akt/NF-κB pathway in BV2 microglial cells. *Experimental* & Molecular Medicine, 44(6):369–377, 2012.
- [22] Rawan Al-Saheb, Sami Makharza, Feras Albattah, Rajab Abu-El-Halawa, Tawfeq Kaimari, and Omar S. Abu Abed. Synthesis of new pyrazolone and pyrazole-based adamantyl chalcones and antimicrobial activity. *Bioscience Reports*, 40(9):40, 2020.

- [23] G. Brusotti, I. Cesari, A. Dentamaro, G. Caccialanza, and G. Massolini. Isolation and characterization of bioactive compounds from plant resources: The role of analysis in the ethnopharmacological approach. *Journal of Pharmaceutical and Biomedical Analysis*, 87:218–228, 2014.
- [24] Ramakrishna Chintakunta and Venkata Subbareddy Gopireddy. Synthesis, Characterization and Evaluation of Anti-tubercular Activity of Ofloxacin Chalcone Conjugates. *Journal of Pharmaceutical Research International*, 33(16):22–30, 2021.
- [25] Bahare Salehi, Cristina Quispe, Imane Chamkhi, Nasreddine El Omari, Abdelaali Balahbib, Javad Sharifi-Rad, Abdelhakim Bouyahya, Muhammad Akram, Mehwish Iqbal, Anca Oana Docea, Constantin Caruntu, Gerardo Leyva-Gómez, Abhijit Dey, Miquel Martorell, Daniela Calina, Víctor López, and Francisco Les. Pharmacological Properties of Chalcones: A Review of Preclinical Including Molecular Mechanisms and Clinical Evidence. *Frontiers in Pharmacology*, 11:1–21, 2021.

**Copyright:** This is an open access article distributed under the terms of the Creative Commons Attribution-NonCommercial-ShareAlike 4.0 License, which allows others to remix, tweak, and build upon the work non-commercially, as long as the author is credited and the new creations are licensed under the identical terms.

**Cite this article:** Monapati Suchitra, Sameera HR, Basavarajaiah NM. A Glimpse of the Molecule Chalcone. Future J. Pharm. Health. Sci. 2021; 1(3): 79-84.



© 2021 Pharma Springs Publication.