Vol. 1, No. 1, September 2022, pp. 1~10

DOI: 10.5281/zenodo.7093881



# Feature Extraction in Music information retrival using Machine Learning Algorithms

# Karthik V1, Dr Savita Chaudhary2, Radhika A D3

<sup>1</sup>Department of Information Science, M S Ramaiah Institute of Technology, Bengaluru, India <sup>2</sup>Department of Computer Science and Engineering, Sir M Visvesvaraya Institute of Technology, Bengaluru, India <sup>3</sup> Department of Computer Science and Engineering, Vidyavardhaka college of Engineering, Mysuru, India

### **Article Info**

## Article history:

Received August 13, 2022 Revised August 26, 2022 Accepted September 02, 2022

### Keywords:

Feature Extraction Genre Classification Music Similarity Cross-Correlation Machine Learning

### **ABSTRACT**

Music classification is essential for faster Music record recovery. Separating the ideal arrangement of highlights and selecting the best investigation technique are critical for obtaining the best results from sound grouping. The extraction of sound elements could be viewed as an exceptional case of information sound information being transformed into sound instances. Music division and order can provide a rich dataset for the analysis of sight and sound substances. Because of the great dimensionality of sound highlights as well as the variable length of sound fragments, Music layout is dependent on the overpowering computation. By focusing on rhythmic aspects of different songs, this article provides an introduction of some of the possibilities for computing music similarity. Almost every MIR toolkit includes a method for extracting the beats per minute (BPM) and consequently the tempo of each music. The simplest method of computing very low-level rhythmic similarities is to sort and compare songs solely by their tempo There are undoubtedly far better and more precise solutions. work discusses some of the most promising ways for computing rhythm similarities in a Big Data framework using machine Learning algorithms.

This is an open access article under the CC BY-SA license.



## Corresponding Author:

Karthik V Department of Information science and Engineering M S Ramaiah Institute of Technology, Bengaluru India

Email: karthikv@msrit.edu

## 1. INTRODUCTION

Today, whether for entertainment, education, or journalism, Music data plays an essential role. The volume of Music data is growing dramatically. Accordingly, it is essential to categorise the Music data into groups like discourse, music, cacophony, calm, or instrument savvy or speaker savvy for easier and more accurate information access. Sound data is a crucial component of many cutting edge PC and blended media applications. With the proliferation of PDAs, tablet computers, and PCs—all of which are computationally significant and becoming progressively more mainstream—the enthusiasm for the innovation and improvement of media data has been growing quickly in recent years. Clear access to information is essential to every intuitive media structure in this age of clever devices. There will be a lot of activity in the visual and aural structures in this track. We have set out to create a power structure that appears to be a Songs Search Engine as it has previously appeared. The song of inquiry is played. The request tune's MFCC issues are fixed. By that point, the Euclidian partition between the MFCC features of the key song and those of the songs in the database has been overcome using machine learning. In the following sections, we discuss how

to choose which songs to include in the partition tally. The tracks are bundled together while creating the database. Instead of searching the entire database as soon as a model is entered into the interest box, only the document where the music is grouped is looked at. In this way, the familiar tune is recovered. Here, the overhead of scanning the entire database is eliminated by realising, accumulating, and requesting methods. The precision of the recovery is increased by using the Sort-Merge process.

#### 2. RELATED WORK

In contrast to discourse acknowledgment, content-based sound order and recovery is often a new area, according to the author Trisiladevi C et al. In this study, they put forth a method for creating a professional framework to more quickly sort and retrieve sound materials. This can be implemented in natural sound recovery, music data recovery, and programmed discourse acknowledgment. This framework can be used by musicians to compare their work to that of others. It may very well be accepted for both mobile and web clients. To increase the time complexity, a few other component extraction techniques can be incorporated into the present architecture. With the existing architecture, an efficient ordering method can also be added, allowing for the entry of tune tests of the desired length. The structure can also be raised and used for observation. Similar to how it was done for image retrieval, this method can be used for video retrieval[1].



Figure 1. Process of Music feature extraction

One of the challenges in the astute administration of sight and Music data and content interpretation, according to the authors Roman Jarina et. al., is the identification of key Music data, such as applause, laughter, music, environmental noise, etc. The development of a reference content-based sound order computation that relies on a well-known and widely accepted methodology, specifically signal definition by MFCC followed by GMM arrangement, is reported here. They established a marked sound database, which should serve as a source of perspective for evaluating fresh, alternative, or advanced methodologies in sound substance study[2].

The authors Xiao-Li Li et. al claim that a method for Music portrayal is presented in this research. The system in this study makes advantage of the benefits of the VPRSM and the Gaussian Fisher component so that moving ahead, it will be able to manage sound. The insignificant representation of sound is the cultivated reduct. They talked about a device that can collect sound captures or fragments without considering their length. In contrast, the example provided by the paper has a better level of representation accuracy than traditional tactics and is indifferent to noise. Because sound parts of varying lengths are frequently encountered, it is essential to know how to assess and balance them using sound methodology. The process for switching the variable-length pieces to the fixed-length ones is based on the Gaussian Fisher component.

The change basically reduces the dimensionality of the sound segment by translating the data from the principal space to the boundary space. Additionally, as a result of the alteration, the non-handled problem becomes solvable and the non-linear headway is changed to a guided one. A significant portion of the time spent using VPRSM is dealing with hazy, incorrect, and incomplete information. It is misused to isolate the modified components. Given that their focus is on generalisations of sound rather than specifics, the VPRSM is established in order to eliminate sound reduction[3].

The author Jessie Xin Zhang et. al claim that this method is an essential tool for Music division, game plans, and new class aspirations. The structure can process single sounds, like in previous systems, as well as different sound reports by fusing a prior request partition. A innovative approach to managing the acknowledgment of new classes from the information request tests is also examined by the structure. The framework is provided to anticipate whether an inquiry test will fit with the current class or a different class. Questions that could potentially belong in another class are marked as "uncertain." When additional "faulty" sound records are discovered, they can be re-examined with consumer input and similarly assembled to new classes. In general, this structure overcomes the limitations of the current request systems and, after all is said

and done, provides vital flexibility and power through the integration of new class acknowledgment and division[4].

According to the paper's author Naoki Nitanda, it uses fuzzy suggest gathering to provide an exact Music cut recognition proof and an Music bit categorization methodology. The suggested method may accurately detect the Music cut even if a few sound effects are used, such as obscure in, becoming diminish, etc. This method may be used easily to the extensive media requests that MPEG compresses since it can accurately handle the MPEG Music sign[5].

#### 3. METHODS

### 3.1 Feature extraction for Music

The process of extracting features involves reducing the number of items needed to represent a complex arrangement of statistics. One of the biggest problems when researching complex information comes from the sheer number of components involved. Research involving a lot of variables calls for a lot of memory and computation resources. It would also make an order calculation unsuitable for exam preparation and sum up insufficiently for new examples. A generic name for methods for creating mixtures of the elements to get around these issues while still presenting the facts with acceptable accuracy is highlight extraction. The consensus among many AI experts is that accurately enhanced object extraction is the key to effective version development. Music information frequently plays a crucial role in comprehending the semantic content of virtual media. In recent times, content-based absolutely media ordering and recovery have been done using sound realities[6].

Mel-recurrence coefficients for cepstral (MFCC) The MFCC A/D change analyses the Music signals and digitises the content, for example, converting the primary sign into a discrete space. Regularly used is a gazing at repeats of 8 or 16 kHz[7].

#### 3.1.1 Pre-accentuation

The proportion of imperativeness in the high frequencies is supported by pre-accentuation[8]. There is more imperativeness at lower frequencies than at higher frequencies for voiced areas like vowels. This is referred to as supernatural tilt, and it has to do with the glottal source (how vocal folds produce sound). The acoustic model logically has access to information in higher formants by increasing the high-repeat imperativeness. It also increases phone location accuracy. When we are unable to hear these high-repetition noises, we begin to have hearing problems. Similar to uproar, uproar has a high repetition rate. Pre-highlight is used in the structure sector to reduce the system's exposure to later-added racket. We essentially need to fix the boosting in the end for certain applications. A channel is used for pre-accentuation in order to support higher frequencies[9].

### 3.1.2 Windowing

Cutting the sound waveform into sliding edges is a component of windowing. But we can't just cut it off at the casing's edge. There will be a lot of commotion caused by the unexpected decline in abundance, which frequently occurs. The abundance should gradually decrease close to a casing's edge in order to reduce noise. Assume that the first sound clasp in the temporal space has the window w applied to it.[10-11] The outline that follows demonstrates how a sinusoidal waveform will be created using these windows. The abundance declines close to termination, as shown in Hann window in Figure 2. Flow of Execution.

In AI, structure attestation and image arranging, fuse extraction starts from a fundamental process of surveyed data and compiles highlighted characteristics (highlights) that are supposed to be engaging and non-repetitive, facilitating the following learning and hypothesis steps and occasionally inspiring better human understandings. Diminished dimensions indicate highlight extraction[12].

when a calculation's information is too vast to ever be completed and is assumed to be complete, it can be turned into a scaled-back method of highlights (in addition named a section vector). Consolidate decision refers to choosing a portion of the significant highlights. With the intention that the ideal task can be completed by using this condensed delineation rather than the entire basic information, the selected highlights are necessary to have the appropriate data from the information. Feature evaluation an Music[13] analyser is a test and estimating tool used to objectively assess how well electrical and electro-acoustical devices produce sound. Level, gain, clamour, consonant and intermodulation contortion, recurrence reaction, relative period of signs, inter-channel crosstalk, and that's just the tip of the iceberg is just a few of the factors that may be measured to determine sound quality[14]. Additionally, many manufacturers have guidelines for behaviour and the network of Music devices that demand precise confirmations and tests.

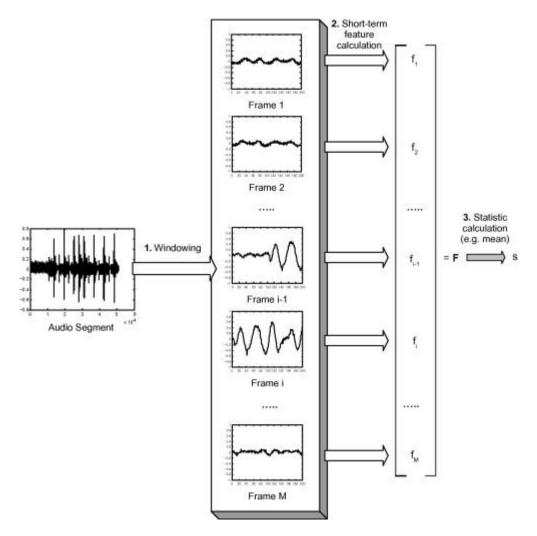


Figure 2. Flow of Execution

Sound analysis requires that the device being tested receive a boost signal of known characteristics so that the analyser may compare the yield signal (response) with it overall and determine contrasts that are communicated in the specific estimates. As long as characteristics that are compared with the ideal estimation are described, this sign may be generated or constrained by the analyzer itself or may come from another source (such as an account)[15]. The performance of sound analyzers as test and estimation equipment must be far above that of the typical test gadgets. To be useful, sound analyzers must display vanishingly low levels of commotion, bending, and impedance, and they must do so consistently and dependably in order to be believed by experts and designers. The extracted features will appear in a notepad or as a CSS file format in the output section.

### 3.2 Design of Systems

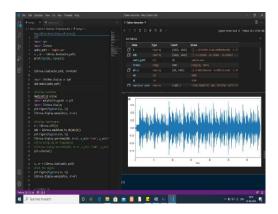
Finding relationships between various things and conducting analysis depend greatly on feature extraction. In order to transform the provided Music data into a format that the models can understand, feature extraction is used. It is a method that provides a clear explanation for the majority of the data. For classification, prediction, and recommendation algorithms, feature extraction is necessary. In order to categorise music files into different genres or to make music recommendations depending on your

preferences, we will extract features from music files. We will study various methods for obtaining musical features. The three axes of the Music signal—time, amplitude, and frequency—represent its three dimensions. Music categorization using kernels[16].

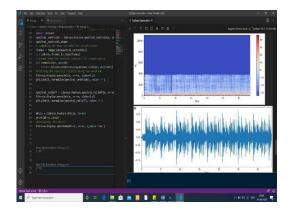
The methods of endpoint recognition, sound element evaluation, portion alteration, and depletion drawing out are all included in part-based sound grouping. When parts are dispensed in an end site, clamour and silence are attracted to the area. End location recognition can be developed via a programmed method or a homemade one. It is challenging to apply a programmed method for every form of sound, and false identifications quickly occur. To avoid this, this study physically cuts the silence fragments.

Subordinates are initially chosen for their acoustic characteristics. The model frame is a 1millisecond frame with a 10% coverage. refers to the collection of educational materials manufactured from edge I x, where I x is 25 in length. The model bit in a piece change employs three reference model assignments, each of which is exclusively represented by the letters I, I, and I. The part's dimension is 9. Six Eigen-values are selected as the edge incorporate after the SVD approach is used to survey the gramme cross section of each edge. Sound reduction is created using all of the packaging's features and serves as a minimal representation of sound. Additionally, it is employed for sound reduction. Here, we forecast two investigations to evaluate whether the projected calculation was scaled back as planned. The tests for sound recovery are used to make assessments. For the purpose of objectively evaluating the record outcome, we define the ordering accuracy as the ratio of the number of precisely ordered casings to the overall number of casings. The sound is freely cut into sounds of varied lengths prior to the trials. The main effort is to evaluate the accumulation of examples that have been found. For ordering, the found reduct from various clasps is used. The extricated reduct becomes more complete as the sound edge number increases when more edges are used to find reduct for the same test sound information. The next test evaluates the general accuracy of sound ordering. The readiness of examination is like trial 1, although done with first round, ordering is done, all analysis of information is recoup with diverse distance. When fewer documents are used in the assessment process during the initial trial, it is determined that the ordering exactness is approximately 0.7–0.8. When more records are used, the ordering precision increases, and the expansion may then be estimated [17].

First of all, the regularisation limit makes the buyer think twice about over-fitting. Second, it employs a bit stunt to let customers to input accurate information regarding the problem using bit planning techniques. Thirdly, an SVM is defined by an improvement issue that has been raised (no area minima) and for which advantageous approaches exist.







b. Spectral Centroid and Spectral Roll Off

## 3.3 The beat histogram

For instance, the use of beat histograms, as suggested by Tsanetakis and Cook, is one potential similarity measurement. There are ways to obtain the beat histogram from the Essentia toolbox. The various BPMs discovered are standardised to 1. Multiple peaks can be seen when a song changes tempo. The beat histograms of are displayed in Figure 3.1.

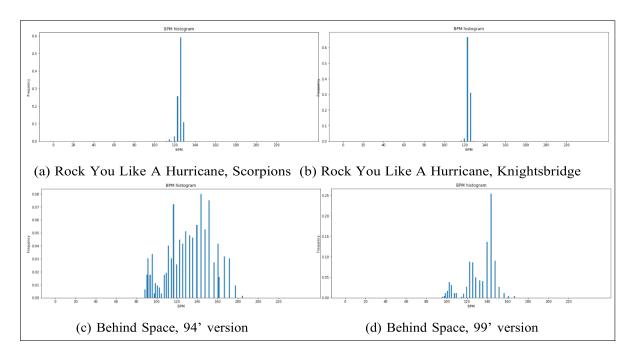


Figure 3. Beat Histogram

Figure 3(a) and Figure 3(b) show the Scorpions' song "Rock you like a hurricane" and Knightsbridge's cover of it, respectively, as well as Figure 3(c) and Figure 3(d) shows two versions of the Swedish metal band In Flames' song "Behind Space," the latter of which features Anders Friden as the vocalist. (Figure 3(d)) in 1999. The song's outro in the 1994 version has a different pace, which can be seen in the histogram in Figure 3(c) as a second significant peak at about 120 BPM. The Euclidean distance can be used to calculate the similarities between two beat histograms. considerably enhanced beat histograms and proposed an extra post-processing step prior to calculating the Euclidean distance across songs. They discovered that further optimising the efficiency of this similarity measurement involves logarithmic resampling of the lag axis of the histogram and cross-correlation with an artificial rhythmic grid. The extra sampling is not used in this thesis. The beat spectrum is used as a feature to compute similarities in a different work that was just referenced here (one of the older ones from 2002).

A more advanced aspect is the so-called rhythm pattern, also known as fluctuation patterns, as analysed by Lidy and Rauber, for example. The TU Vienna made the rp extractor library for Python publicly available in order to extract these properties. Figure 4depicts the derived rhythmic patterns from the songs "Rock You Like a Hurricane" and "Behind Space." The commonalities between different renditions of the same song are extremely obvious, yet significant variances between the different songs are discernible[18].

The x-axis depicts the frequency bands converted to the Bark-scale and the y-axis represents the modulation frequency index, which represents modulation frequencies up to 10Hz (around 600 BPM). The Bark of a frequency f can be calculated.

Figure 5 depicts the algorithm for extracting rhythm patterns, a rhythm histogram, and statistical spectrum descriptors that measure variances across the essential frequency ranges.

Finally, the rhythm patterns essentially indicate the BPM of different frequency bands. The Euclidean distance between the vectorized rhythm pattern matrices can be determined to compare two different songs. further modified fluctuation patterns into onset patterns, for example, by employing semitone bands to detect onsets rather than fewer essential bands. However, the focus of this thesis is on fluctuation-rhythm patterns retrieved using the rp extractor package.

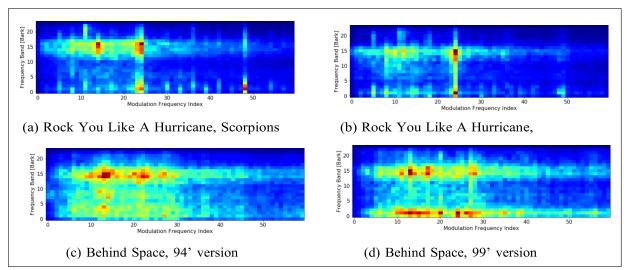


Figure 4. rhythmic patterns from the songs




Figure 5. Rhythm pattern extraction

## 3.4 Histogram of Rhythm

The rhythm histogram is a simpler and lower-dimensional feature included with the rp extract toolbox. The Rhythm Histogram attributes we use are a generic rhythmic description in an Music document. Information is not stored each critical band, as opposed to the Rhythm Patterns and the Statistical Spectrum Descriptor. Rather, the magnitudes of each modulation frequency bin in each of the 24 essential bands are added together.

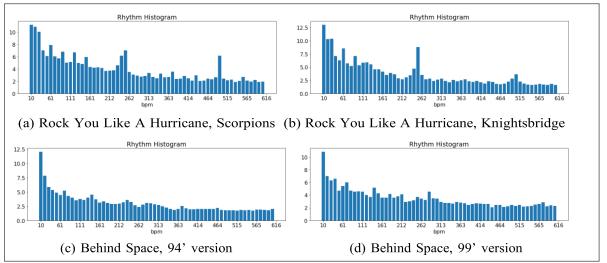


Figure 6. Rhythm histogram examples

To create a histogram of "rhythmic energy" per modulation frequency The histogram has 60 bins that represent modulation frequencies ranging from 0 to 10 Hz. "The difference between the rhythm histogram and the previously mentioned beat histogram appears to be that the beat histogram focuses on the basic tempo of the entire song, whereas the rhythm histogram takes into account all frequency bands and thus the subrhythms of single instruments. Figure 6 depicts the rhythm histograms of four different songs.

## 3.5 Cross-Correlation using Machine Learning

The cross-correlation [19] of these discrete-time onset features, like the chroma features, could be employed as a similarity assessment, In Figure 7 show that the quality of these signals is highly dependent on the underlying beat extraction and onset detection techniques. For example, the librosa toolbox struggles to detect beats in the first 10 seconds of the 1999 song "Behind Space." Furthermore, in comparison to fluctuation patterns, this representation appears to include far less relevant and similar information. In conclusion, this approach is abandoned and will not be studied or evaluated further in this thesis.

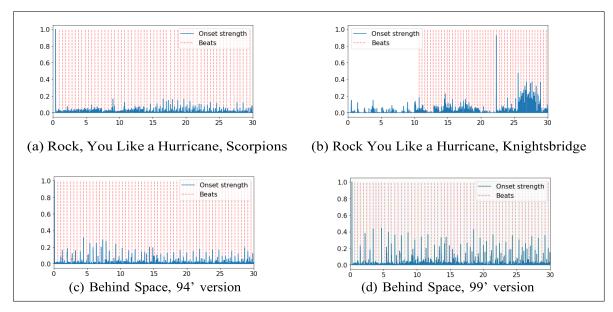


Figure 7. Detected onset examples

### CONCLUSION

Music Feature depicts various viewpoints and features of sound and structures a flexible set of techniques with no inherent structure. We have separated Music features; the volume of Music information is growing exponentially on open networks such as the Internet. This increases the difficulty in obtaining that auditory information. As a result, it is critical to include comment instruments in productive ordering. The problem of Music sign division and order is exacerbated by liveness-stationarity and intermittent presence in the Music sign. This study covers Music order and recovery framework areas such as music sort characterization, condition Music grouping, and so on. This extricated element can be used in a variety of ways.

### REFERENCES

- P. Aravamudhan and T. Kanimozhi, "A Robust Adaptive Intrusion Detection System using Hybrid Deep Learning," 2022 Conference on Computer Communication and Informatics (ICCCI), 2022, 10.1109/ICCCI54379.2022.9741046.
- [2] B. Nithya and J. Jeyachidra, "Hybrid Approach of Genetic Algorithm and Differential Evolution in WSN Localization," 2021 International Conference on Innovative Computing, Intelligent Communication and Smart Electrical Systems (ICSES), 2021, pp. 1-6, doi: 10.1109/ICSES52305.2021.9633962.
- Ramesh, S., Gomathi, S., Sasikala, S. et al. Automatic speech emotion detection using hybrid of gray wolf optimizer and naïve Bayes. Int J Speech Technol (2021). https://doi.org/10.1007/s10772-021-09870-8
- [4] Sivagami, P., Jothiswaroopan, N.M. RETRACTED ARTICLE: IOT based statistical performance improvement technique on the power output of photovoltaic system. J Ambient Intell Human Comput 12, 5029-5043 (2021). https://doi.org/10.1007/s12652-020-
- [5] Karthik, and Savita Choudharyb. "Feature extraction and genre-classification using customized kernel for music information retrieval." Turkish Journal of Computer and Mathematics Education 12.14 (2021): 1039-1046.
- Lee, Chang-Hsing, et al." Automatic music genre classification based on modulation spectral analysis of spectral and cepstral features." IEEE Transactions on Multimedia 11.4 (2009): 670-682.
- Schindler, Alexander, and Andreas Rauber." A Music-visual approach to music genre classification through affective color features." European Conference on Information Retrieval. Springer International Publishing, 2015.
- Howard, Sam, Carlos N. Silla Jr, and Colin G. Johnson." Automatic lyrics-based music genre classificatiaon in a multilingual setting." Proceedings of the Thirteenth Brazilian Symposium on Computer Music. Vol. 34.2011.

  Maaten, Laurens van der, and Geoffrey Hinton." Visualizing data using t-SNE." Journal of Machine Learning Research 9. Nov
- (2008): 2579-2605.
- [10] Rajesh N.,, Irudayasamy, A., Mohideen, M. S., & Ranjith, C. P. (2022). Classification of Vital Genetic Syndromes Associated With Diabetes Using ANN-Based CapsNet Approach. International Journal of e-Collaboration (IJeC), 18(3), 1-18. http://doi.org/10.4018/IJeC.307133
- [11] Muthukumaran, V., Natarajan, R., Kaladevi, A.C. et al. Traffic flow prediction in inland waterways of Assam region using uncertain spatiotemporal correlative features. Acta Geophys. (2022). https://doi.org/10.1007/s11600-022-00875-8
- [12] Irudayasamy, A., Ganesh, D., Natesh, M. et al. Big data analytics on the impact of OMICRON and its influence on unvaccinated community through advanced machine learning concepts. Int J Syst Assur Eng Manag (2022). https://doi.org/10.1007/s13198-022-
- [13] Christodoss, P. R., & Natarajan, R. (2022). Deep-CNN Model for Acute Lymphocytic Leukemia (ALL) Classification Using Microscopic Blood Images: Global Research. In J. Zhao, & V. Kumar (Ed.), Handbook of Research on Technologies and Systems for E-Collaboration During Global Crises (pp. 1-14). IGI Global. https://doi.org/10.4018/978-1-7998-9640-1.ch001
- [14] Irudayasamy, A., Christotodoss, P. R., & Natarajan, R. (2022). Multilingual Novel Summarizer for Visually Challenged Peoples. In J. Zhao, & V. Kumar (Ed.), Handbook of Research on Technologies and Systems for E-Collaboration During Global Crises (pp. 27-46). IGI Global. https://doi.org/10.4018/978-1-7998-9640-1.ch003
- [15] Kijsirikul, B. & Ussivakul, N. (2002) Multiclass support vector machines using adaptive directed acyclic graph. Proceedings of International Joint Conference on Neural Networks (IJCNN 2002), 980-985.
- [16] Madhurya, T., and V. Karthik. "A Survey on the Implementation of Reinforcement Learning on Shared Taxi System." AIJR Proceedings (2018): 241-152.
- [17] V.Karthik and S. Choudhary, "TaCbF-"Trending Architecture for Content based Filtering using Data Mining", 2017 International Conference on Current Trends in Computer, Electrical, Electronics and Communication (CTCEEC), 2017, pp. 417-420, doi: 10.1109/CTCEEC.2017.8455036.
- [18] S R Mani Sekhar, Gaurav Kashyap, Akshay Bhansali, Andrew Abishek A., Kushan Singh, "Dysarthric-speech detection using transfer learning with convolutional neural networks", ICT Express, 2022, https://doi.org/10.1016/j.icte.2021.07.004.
- [19] PM, Krishna Raj. "Sentiment analysis, opinion mining and topic modelling of epics and novels using machine learning techniques." Materials Today: Proceedings 51 (2022): 576-584.

### **BIOGRAPHIES OF AUTHORS**



**Karthik V** Received BE(computer Science and engineering) from Visveshwaraya Techological University,India, MTech(computer Science and engineering) from Visveshwaraya Techological University,India. after completion of my Post Graduation joined as Assiatant Professor in the department of CSE at Vidyavardhaka college of Engineering, India. Currently Working as Assiatant Professor in Department of ISE, M S Ramaiah Institute if Technology, India. Published many papers in various national, international conferences and Journals and Certified iOS Developer.



**Dr Savita Chaudhary** Associate. Professor Department of CSE, Sir MVIT, Bengaluru obtained PhD Bhagwanth University, Ajmer. Published many papers in various national, international conferences and Journals.



Radhika A D M.Tech in Computer Science and Engineering from St. Joseph's College of Engineering, Mangalore, Karnataka, B.E in Computer Science and Engineering from Canara Engineering College, Mangalore Karnataka, Assistant Professor Department of Computer Science and Engineering, Vidyavardhaka college of engineering, Mysuru. Published many papers in various national, international conferences and Journals, pursing PhD in computer science stream at Visveshwaraya Techological University, India