

Journal Homepage: -www.journalijar.com

INTERNATIONAL JOURNAL OF ADVANCED RESEARCH (IJAR)



Article DOI:10.21474/IJAR01/15183 **DOI URL:** http://dx.doi.org/10.21474/IJAR01/15183

RESEARCH ARTICLE

SUBCLINICAL HYPOTHYROIDISM AND ITS ASSOCIATED COMPLICATIONS IN TYPE 2 DIABETES MELLITUS PATIENTS

Gurpreet Singh Walia¹ and Dr. Anju Bala²

.....

- 1. MBBS Undergraduate, S.D. Asfendiyarov Kazakh National Medical University, Almaty, KAZ.
- 2. Assistant Professor, Rama Medical College, Hapur, UP.

Manuscript Info

Manuscript History

Received: 06 June 2022 Final Accepted: 10 July 2022 Published: August 2022

Key words:-

Type 2 Diabetes, Subclinical hypothyroidism, Diabetic pheripheral Neuropathy, Diabetic Nephropathy, Cardiovascular Diseases

Abstract

This study assessed the relationship between subclinical hypothyroidism (SCH) and its associated complications in type 2 diabetic (T2D) patients. We aimed to conduct a systematic review and meta-analysis on published literature extracted from PubMed/Medline, Google scholar, and Cochrane library. A random effect model metaanalysis was used to find the odd ratio (OR) with a 95% confidence interval (CI). The heterogeneity was assessed with I2. Egger's test and funnel plot was used to assess publication bias. A total of 62 studies were included involving 36500 patients. The patients who suffered from type 2 diabetes mellitus were seen at increased risk of subclinical hypothyroidism (OR= 1.88, 95% CI= 1.33-2.66). Furthermore, SCH was also associated with increased complications in type 2 diabetic patients with an estimated (OR= 3.31, 95% CI= 1.56-7.02) for Diabetic nephropathy (DN). Although, complications like Diabetic peripheral neuropathy (DPN) and Cardiovascular diseases (CVD) were not seen at an increased risk in type 2 diabetic (T2D) patients as their estimate odd ratio with 95% CI came out to be (OR= 1.11, 95% CI= 0.62-2.00) for Diabetic peripheral neuropathy (DPN) and (OR= 1.68, 95% CI= 0.95-2.97) for Cardiovascular diseases (CVD). The study shows that subclinical hypothyroidism (SCH) and some of its associated complications, like Diabetic nephropathy (DN), is more prevalent in type 2 diabetic (T2D) patients.

Copy Right, IJAR, 2022,. All rights reserved.

Introduction:-

Diabetes mellitus (DM) is a chronic metabolic disorder characterized by hyperglycaemia due to insulin section, insulin action abnormalities, or both [1]. The number of cases of diabetes mellitus is increasing daily because of the increasing population growth, aging, lifestyle changes, obesity, and lack of physical activity. Thyroid disorders are also commonly observed in diabetes mellitus type 2 patients [2, 3]. Both type 2 DM and thyroid disorders are the most common endocrine disorders seen in clinical practice and becoming the primary reason for morbidity and premature mortality. Many alterations in thyroid functions are observed in DM type 2 patients [4-6]. The association between type 2 DM and subclinical hypothyroidism is well known, which could be genetic, biochemical, or hormonal changes (Talwalker et al.) [7].

Subclinical hypothyroidism (SCH) is a condition in which serum free thyroxin (fT4) and triiodothyronine (T3)

331

concentrations are standard in the presence of an elevated serum thyrotropin (TSH) concentration [8, 9]. Its prevalence increases with age, higher in females than males and higher in whites than in blacks [10]. Often, SCH is asymptomatic; however, approximately 30% of patients have symptoms similar to hypothyroidism [11].

Globally, the number of people with DM is excepted to rise by 300 million in 2025 [12, 13]. Numerous studies showed that thyroid disorders are more common in type 1 and type 2 diabetes patients than in normal individuals [5]. The most common disorder is subclinical hypothyroidism [14, 15]. SCH is an influential factor in causing atherosclerosis and MI in older women, diabetes, previous smoking, and hypertension [16]. In addition, patients with type 2 DM with SCH have an increased risk of nephropathy, cardiovascular diseases, and sight-threatening diabetic retinopathy. Hence screening of subclinical hypothyroidism in type 2 DM patients will be helpful in early detection and better management of hypothyroidism [17].

Review

Materials & Methods:-

Search Strategy

Full-text articles were obtained for the relevant studies satisfying the inclusion criteria, and their data were extracted independently by authors GP and AB. Extracted data were cross-checked independently by the author (AB). Any disagreement between the authors was resolved by consensus. We searched electronic databases like PubMed/Medline, Google Scholar, and Cochrane library. Most of the data were extracted from PubMed. We used the advance search option on PubMed for our search strategy and follow-ups. We used various filters to filter out and refine our search for publications that fit according to inclusion criteria. The terms used to search for the relevant articles were "Subclinical hypothyroidism," "Type 2 Diabetes", "Diabetic Nephropathy," "Diabetic peripheral neuropathy," "Cardiovascular diseases," and "Thyroid dysfunction." Inclusion criteria were a) Age range 18-75, b) CC, CSS, Cohort studies, RCTs, c) Thyroid dysfunction must include subclinical hypothyroidism, and d) Type 2 diabetic studies. The exclusion criteria were a) Age below 18, b) Type 1 Diabetic studies, c) No Thyroid dysfunction, and d) Meta-analysis, literature reviews, case reports, and articles.

Data Extraction & Collection

A total of 62 complete text studies were included in the analysis. They were put in a citation manager software Zotero using their PMID/DOI to keep the final data separated. The overall selection process is shown in (figure 1). There was no disagreement or doubt between the authors. The following data were extracted from the studies: author, year of publication, country, sample size, design of the studies, disease status, and outcome OR (95% CI) of each study included. The summary for characterization of the studies included is given in table 1.

Statistical analysis

For conducting our study and writing a systematic review, we followed the Preferred Reporting Items for Systematic Reviews and Meta-Analyses (PRISMA) [18]. The PRISMA flow diagram is shown in figure 1. The statistical analyses of the data extracted from the studies were carried out using Review Manager Software (RevMan version 5.3; The Nordic Cochrane Center, The Cochrane Collaboration, Copenhagen, Denmark) [19]. We used unadjusted estimates for meta-analysis and the Inverse variance method to combine data on dichotomous outcomes, and measures of effect are presented as odds ratios (ORs) with 95% confidence intervals (CIs). The heterogeneity between studies was assessed with I² statistics. The presence of substantial heterogeneity was adjudged using the I² statistic ($I^2 \ge 50\%$). The prevalence estimates from individual studies were pooled with a random-effects model because of marked heterogeneity among studies. When the value of p<0.05, we considered it significant for metaanalysis. Newcastle-Ottawa Scale (NOS) was used to assess the quality of included studies. Sample representativeness, Comparability of the study, and Exposure of the study were included to evaluate the quality of the study. It was done manually through an assessment scale obtained from NCBI and other sources. The Newcastle-Ottawa Scale quality instrument is scored by awarding a point for each answer. Possible total points are 4 points for Selection, 2 points for Comparability, and 3 points for Outcomes. The maximum number of points a study can score is 9 [20]. All the included studies scored an excellent score of a minimum of 5. Therefore, we did not exclude any of the studies included.

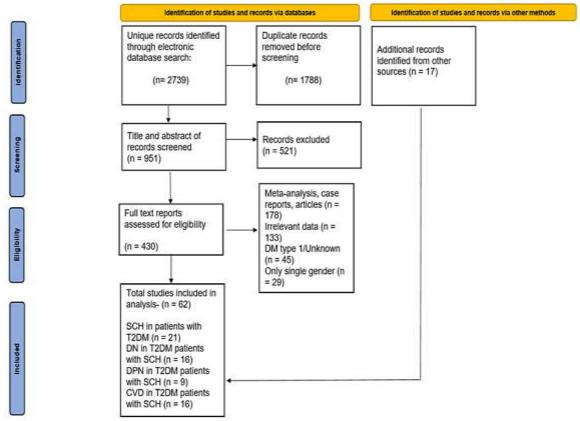


Figure 1:- PRISMA flow diagram of study selection.

PRISMA: Preferred Reporting Items for Systematic Reviews and Meta-Analyses. SCH: Subclinical hypothyroidism; T2DM: Type 2 diabetes mellitus; DN: Diabetic nephropathy; DPN: Diabetic peripheral neuropathy; CVD: Cardiovascular diseases; DM: Diabetes mellitus.

Author, year	Country	Sample	Disease Status	Study	OR (95% CI)
		Size		design	
Talwalkar et al. 2019 [7]	India	999	T2DM, SCH	CSS	0.61[0.37, 1.02]
H Chen et al. 2014 [15]	Taiwan	556	T2DM, SCH, CVD	CSS	5.04 [2.26, 11.21]
Al-Rubaye et al. 2019 [21]	Iraq	500	T2DM, SCH	CSS	3.41[1.02, 11.46]
Cho et al. 2016 [22]	South Korea	7966	T2DM, SCH	CSS	0.92[0.68, 1.25]
Diez et al. 2012 [23]	Spain	2023	T2DM, SCH	CSS	4.11[2.52, 6.72]
Elgazar et al. 2019 [24]	Egypt	400	T2DM, SCH	CSS	4.93[1.94, 12.01]
Ghazali SM et al. 2010 [25]	Nigeria	100	T2DM, SCH	CC	4.15[0.21, 82.73]
Gopinath B et al. 2008 [26]	Australia	1063	T2DM, SCH	Cohort	2.01[0.67, 6.09]
Xiutung Huang et al. 2020 [27]	China	2918	T2DM, SCH	CSS	1.72[1.01, 2.93]
Jalal et al. 2019 [28]	India	100	T2DM, SCH	CC	5.44[0.61, 48.40]
Jimoh et al. 2022 [29]	Nigeria	78	T2DM, SCH	CSS	2.94[0.15, 59.36]
Khassawneh et al. 2020 [30]	Jordan	1341	T2DM, SCH	CC	1.68[1.08, 2.59]
Yanli Li et al. 2021 [31]	China	460	T2DM, SCH	CC	1.78[0.08, 37.34]
Menon et al. 2018 [32]	India	892	T2DM, SCH	Cohort	0.97[0.59, 1.61]
Radaideh et al. 2004 [33]	Jordan	1212	T2DM, SCH	CC	0.82[0.44, 1.51]
Raghuwanshi et al. 2004 [34]	India	80	T2DM, SCH	CC	2.18[0.50, 9.39]
Reddy et al. 2020 [35]	India	496	T2DM, SCH	CSS	2.38[1.26, 4.51]
Telwani et al. 2017 [36]	India	200	T2DM, SCH	CC	3.62[1.27, 10.30]
Uppal et al. 2013 [37]	India	237	T2DM, SCH	CC	22.33[1.29, 385.62]

Vamshidhar et al. 2020 [38]	India	100	T2DM, SCH	CSS	3.13[0.31, 31.14]
Tiwari et al. 2019 [39]	India	200	T2DM, SCH	CC	6.16[1.73, 21.87]
Kashyap et al. 2020 [40]	India	200	T2DM, SCH	CSS	0.65[0.22, 1.89]
Alsolami et al. 2018 [41]	Saudi Arabia	234	T2DM, SCH, DN	CC	25.10 [1.45, 433.51]
Alsolami et al. 2018 [41]	Saudi Arabia	240	T2DM, SCH, CVD	CC	9.63 [0.51, 180.84]
Furukawa et al. 2014 [42]	Japan	415	T2DM, SCH, DN	Cohort	3.10 [1.17, 8.19]
Furukawa et al. 2014 [42]	Japan	414	T2DM, SCH, CVD	Cohort	0.56 [0.13, 2.42]
Golwalkar et al. 2020 [43]	India	96	T2DM, SCH, DN	CSS	57.40 [9.37, 351.57]
Kim et al. 2011 [44]	South Korea	489	T2DM, SCH, DN	Cohort	1.13 [0.38, 3.37]
Molla et al. 2022 [45]	Ethopia	273	T2DM, SCH, DN	CC	1.00 [0.54, 1.86]
Molla et al. 2022 [45]	Ethiopia	174	T2DM, SCH, CVD	CC	0.63 [0.34, 1.19]
Ogbonna et al. 2019 [46]	Nigeria	308	T2DM, SCH, DN	CSS	30.41 [11.35, 81.47]
Zhao et al. 2018 [47]	China	242	T2DM, SCH, DN	CC	2.99 [0.96, 9.31]
H Chen et al. 2007 [48]	Taiwan	519	T2DM, SCH, DN	CSS	2.76 [1.38, 5.54]
Mansournia et al. 2017 [49]	Iran	255	T2DM, SCH, DN	CSS	2.99 [1.54, 5.79]
Mansournia et al. 2017 [49]	Iran	255	T2DM, SCH, CVD	CSS	1.29 [0.66, 2.54]
Jose et al. 2020 [50]	India	384	T2DM, SCH, DN	CSS	0.13 [0.08, 0.20]
Ozair et al. 2017 [51]	India	194	T2DM, SCH, DN	CSS	35.54 [7.52, 168.04]
Zhang Lin et al. 2016 [52]	China	483	T2DM, SCH, DN	CC	4.58 [2.52, 8.32]
Wang M et al. 2012 [53]	China	121	T2DM, SCH, DN	CC	2.35 [1.08, 5.09]
Tang JD et al. 2012 [54]	China	1136	T2DM, SCH, DN	CC	1.48 [1.05, 2.09]
Abd-Elrahman et al. 2018 [55]	Egypt	72	T2DM, SCH, DN	CSS	74.13 [4.25, 1291.53]
Lv B et al. 2014 [56]	China	253	T2DM, SCH, DN	CSS	0.49 [0.25, 0.98]
Allam et al. 2021 [57]	Egypt	300	T2DM, SCH, DPN	CSS	0.75 [0.34, 1.69]
Anjum et al. 2022 [58]	Pakistan	10	T2DM, SCH, DPN	CC	0.27 [0.01, 8.46]
Gao & Feng et al. 2014 [59]	China	133	T2DM, SCH, DPN	Cohort	0.53 [0.18, 1.56]
Ghada A et al. 2017 [60]	Kuwait	110	T2DM, SCH, DPN	CSS	1.52 [0.55, 4.25]
Nageeb et al. 2021 [61]	Egypt	133	T2DM, SCH, DPN	CSS	3.93 [0.83, 18.50]
Nageeb et al. 2021 [61]	Egypt	133	T2DM, SCH, CVD	CSS	0.11 [0.01, 1.99]
Reshdat et al. 2022 [62]	Iran	154	T2DM, SCH, DPN	Cohort	0.22 [0.10, 0.51]
Shen YJ et al. 2012 [63]	China	448	T2DM, SCH, DPN	CC	1.17 [0.77, 1.78]
Zhang DM et al. 2014 [64]	China	1170	T2DM, SCH, DPN	CC	2.51 [1.86, 3.38]
Shao F et al. 2012 [65]	China	92	T2DM, SCH, DPN	CC	2.33 [0.99, 5.49]
Cappola et al. 2015 [66]	England	435	T2DM, SCH, CVD	Cohort	1.14 [0.61, 2.13]
Imaizumi et al. 2003 [67]	Japan	160	T2DM, SCH, CVD	Cohort	3.63 [0.31, 42.00]
Park et al. 2011 [68]	South Korea	322	T2DM, SCH, CVD	Cohort	2.45 [0.58, 10.45]
Rodondi et al. 2005 [69]	USA	408	T2DM, SCH, CVD	Cohort	0.89 [0.33, 2.36]
Kantanka et al. 2018 [70]	Ghana	742	T2DM, SCH, CVD	CSS	10.64 [6.06, 18.67]
Sathyapalan et al. 2010 [71]	United Kingdom	944	T2DM, SCH, CVD	CC	0.52 [0.39, 0.70]
Walsh et al. 2005 [72]	Australia	59	T2DM, SCH, CVD	CSS	3.33 [0.29, 38.35]
Drechsler et al. 2014 [73]	Germany	797	T2DM, SCH, CVD	Cohort	2.56 [0.88, 7.44]
Jia F et al. 2015 [74]	China	933	T2DM, SCH, CVD	CSS	1.62 [1.02, 2.57]
Hong T et al. 2007 [75]	China	339	T2DM, SCH, CVD	Cohort	2.57 [1.27, 5.21]

Table 1:- Characteristics of the studies included.

SCH: Subclinical hypothyroidism; T2DM: Type 2 diabetes mellitus; DN: Diabetic nephropathy; DPN: Diabetic peripheral neuropathy; CVD: Cardiovascular diseases; CC: Case Control; CSS: Cross Sectional Study; OR: Odd ratio; CI: Confidence interval.

Results:-

Association between Subclinical hypothyroidism and Type 2 Diabetes Mellitus

The analysis included data from 21[7, 21-40] different individual studies, which included 7140 cases of patients who had diabetes, and 14425 controls were the subjects who did not have diabetes. Prevalence rates of subclinical hypothyroidism across these studies were 49.49%. The patients who had type 2 diabetes mellitus were seen at

increased risk of suffering from subclinical hypothyroidism P<0.05 (P=0.0004). The pooled OR with inverse variance random effect model was ($OR=1.88\ 95\%\ CI\ 1.33-2.66$; $I^2=72\%$; 21 studies). According to Cochrane, the study variation produces significant heterogeneity as it falls between 75%-100%. The forest plot for the pooled OR is shown in figure 2. A funnel plot was plotted, and Egger's test was done to find the presence of potential publication bias. We found no publication bias. The funnel plot is shown in figure 3. Egger's test is shown in table 2.

	T20)	Non-T	2D	-	Odds Ratio	Odds Ratio
Study or Subgroup	Events	Total	Events	Total	Weight	IV, Random, 95% CI	IV, Random, 95% CI
Al-Rubaye 2019, Iraq	26	364	3	136	4.3%	3.41 [1.02, 11.46]	-
Diez 2012, Spain	94	1112	20	911	7.6%	4.11 [2.52, 6.72]	-
Elgazar 2019, Egypt	26	200	6	200	5.5%	4.83 [1.94, 12.01]	
Ghazali SM 2010, Nigeria	3	64	0	36	1.2%	4.15 [0.21, 82.73]	"
Gopinath B 2008, Australia	4	113	17	950	4.7%	2.01 [0.67, 6.09]	+-
Jae Ho Cho 2016, South Korea	50	678	578	7288	8.3%	0.92 [0.68, 1.25]	+
Jalal 2019, India	5	50	1	50	2.0%	5.44 [0.61, 48.40]	
Jimoh 2022, Nigeria	3	56	0	22	1.2%	2.94 [0.15, 59.36]	
Kashyap 2020, India	6	100	9	100	4.8%	0.65 [0.22, 1.89]	
Khassawneh 2020, Jordan	125	998	27	343	7.8%	1.68 [1.08, 2.59]	-
Menon 2018, India	23	258	58	634	7.5%	0.97 [0.59, 1.61]	+
Radaideh 2004, Jordan	37	908	15	304	7.0%	0.82 [0.44, 1.51]	-
Raghuwanshi 2014, India	6	40	3	40	3.4%	2.18 [0.50, 9.39]	
Reddy 2020, India	33	248	15	248	6.8%	2.38 [1.26, 4.51]	-
Falwalkar 2019, India	26	500	41	499	7.5%	0.61 [0.37, 1.02]	-
Felwani 2017, India	16	100	5	100	4.9%	3.62 [1.27, 10.30]	
liwari 2019, India	16	100	3	100	4.1%	6.16 [1.73, 21.87]	
Jppal 2013, India	10	120	0	117	1.3%	22.33 [1.29, 385.62]	-
/amshidhar 2020, India	3	50	1	50	1.8%	3.13 [0.31, 31.14]	-
Gutung Huang 2020, China	22	741	38	2177	7.4%	1.72 [1.01, 2.93]	-
/anli Li 2021, China	2	340	0	120	1.1%	1.78 [0.08, 37.34]	
Total (95% CI)		7140		14425	100.0%	1.88 [1.33, 2.66]	*
Total events	536		840				
Heterogeneity: Tau ² = 0.35; Chi ²	= 71.37, d	f= 20 (P < 0.000	01); =	72%		toos of the second
est for overall effect: Z = 3.57 (P				**			0.005 0.1 1 10 2 Favours [T2D] Favours [Non-T2D]

Figure 2:- Forest plot of SCH- T2DM vs Non-T2DM.

T2D: Type 2 diabetes; Non-T2D: Non-Type 2 diabetes; IV: Inverse variance; CI: Confidence interval; df: Degrees of freedom; P: P-value; I²: Heterogeneity; Z: Z-value.

Egger's test	
Intercept	1.5333
95% CI	0.1171 to 2.9496
Significance level	P = 0.0353

Table 2:- Egger's test for publication bias in SCH- T2DM vs Non-T2DM.

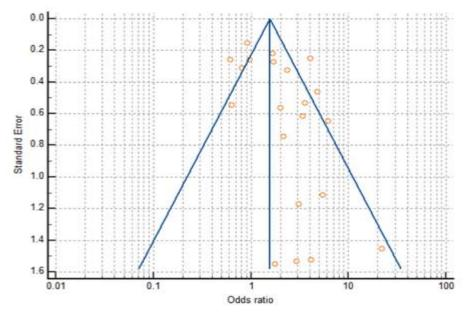


Figure 3:- Funnel plot for publication bias of SCH- T2DM vs Non-T2DM.

Association between Subclinical hypothyroidism and Diabetic nephropathy in T2DM patients

The analysis included data from 16[41-56] individual studies, which included 1343 cases and 4131 controls. Prevalence rates of Diabetic nephropathy across these studies were 32.52%. Type 2 diabetes mellitus patients with subclinical hypothyroidism were also at increased risk of suffering from diabetic nephropathy P<0.05 (P=0.002). The pooled OR with inverse variance random effect model was (OR= 3.31 95% CI 1.56-7.02; I² = 93%; 16 studies). According to Cochrane, the study variation produces significant heterogeneity as it falls between 75%-100%. The forest plot for the pooled OR is shown in figure 4. The forest plot for the pooled OR is shown in figure 4. A funnel plot was plotted, and Egger's test was done to find the presence of potential publication bias. We found no publication bias. The funnel plot is shown in figure 5. Egger's test is shown in table 3.

	SCI	1	Euthyr	oid		Odds Ratio	Odds Ratio
Study or Subgroup	Events	Total	Events	Total	Weight	IV, Random, 95% CI	IV, Random, 95% CI
Abd-Elrahman 2018, Egypt	24	24	19	48	3.6%	74.13 [4.25, 1291.53]	
Alsolami 2018, Saudi arabia	10	112	0	122	3.6%	25.10 [1.45, 433.51]	
Furukawa 2014, Japan	6	36	23	379	6.6%	3.10 [1.17, 8.19]	
Golwalkar 2020, India	7	12	2	84	5.2%	57.40 [9.37, 351.57]	
H Chen 2007, Taiwan	29	252	12	267	6.9%	2.76 [1.38, 5.54]	
Jose 2020, India	36	192	124	192	7.2%	0.13 [0.08, 0.20]	
Kim 2011, South Korea	4	61	25	428	6.4%	1.13 [0.38, 3.37]	
Lv B 2014, China	16	42	117	211	7.0%	0.49 [0.25, 0.98]	
Mansournia 2017, Iran	29	46	76	209	7.0%	2.99 [1.54, 5.79]	
Molla 2022, Ethopia	19	91	38	182	7.0%	1.00 [0.54, 1.86]	10 to
Ogbonna 2019, Nigeria	21	27	29	281	6.5%	30.41 [11.35, 81.47]	
Ozair 2017, India	12	14	26	180	5.6%	35.54 [7.52, 168.04]	· ·
Tang JD, 2012	106	164	537	972	7.3%	1.48 [1.05, 2.09]	-
Wang M 2012, China	26	60	15	61	6.8%	2.35 [1.08, 5.09]	
Zhang Lin 2016, China	23	71	39	412	7.1%	4.58 [2.52, 8.32]	(A
Zhao 2018, China	15	139	4	103	6.3%	2.99 [0.96, 9.31]	
Total (95% CI)		1343		4131	100.0%	3.31 [1.56, 7.02]	•
Total events	383		1086				
Heterogeneity: Tau2 = 1.99; Ct	ni= 223.0	7, df=	15 (P < 0	.00001); P= 939	6	to de de
Test for overall effect Z = 3.12		100					0.01 0.1 i i'0 100 Favours [SCH] Favours [Euthyroid]

Figure 4:- Forest plot of DN with SCH in T2DM.

SCH: Subclinical hypothyroidism; IV: Inverse variance; CI: Confidence interval; df: Degrees of freedom; P: P-value; I²: Heterogeneity; Z: Z-value.

Egger's test	
Intercept	4.3701
95% CI	0.5314 to 8.2087
Significance level	P = 0.0285

Table 3:- Egger's test for publication bias in DN with SCH in T2DM.

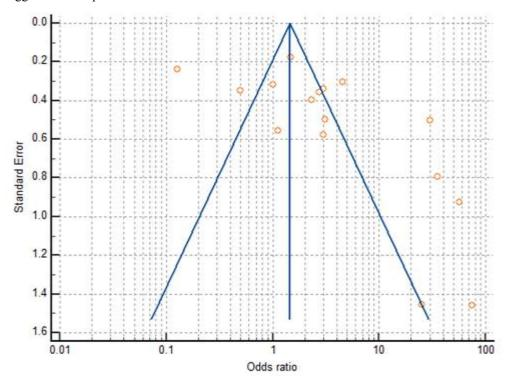


Figure 5:- Funnel plot of DN with SCH in T2DM.

Association between Subclinical hypothyroidism and Diabetic peripheral neuropathy in T2DM patients

The analysis included data from 9[57-65] individual studies, which included 633 cases and 1917 controls. Prevalence rates of Diabetic peripheral neuropathy across these studies were found to be 33%. Type 2 diabetes mellitus patients with subclinical hypothyroidism were not seen at increased risk of suffering from diabetic peripheral neuropathy P<0.05 (P=0.73). The pooled OR with inverse variance random effect model was (OR= 1.11 95% CI 0.62- 2.00; I² = 81%; 9 studies). According to Cochrane, the study variation produces significant heterogeneity as it falls between 75%-100%. The forest plot for the pooled OR is shown in figure 6. A funnel plot was plotted, and Egger's test was done to find the presence of potential publication bias. We found no significant publication bias. The funnel plot is shown in figure 7. Egger's test is shown in table 4.

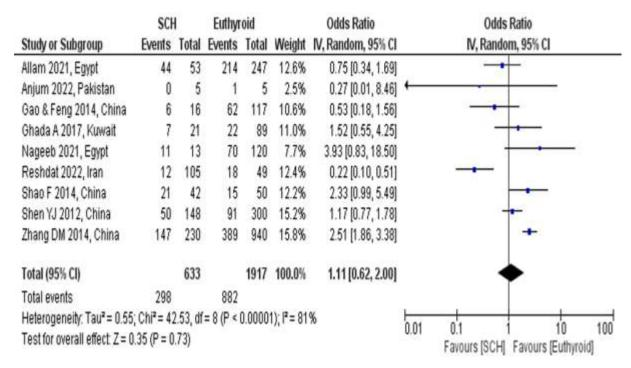


Figure 6:- Forest plot of DPN with SCH in T2DM.

SCH: Subclinical hypothyroidism; IV: Inverse variance; CI: Confidence interval; df: Degrees of freedom; P: P-value; I²: Heterogeneity; Z: Z-value.

Egger's test	
Intercept	-1.8855
95% CI	-5.0078 to 1.2369
Significance level	P = 0.1964

Table 4:- Egger's test for publication bias in DPN with SCH in T2DM.

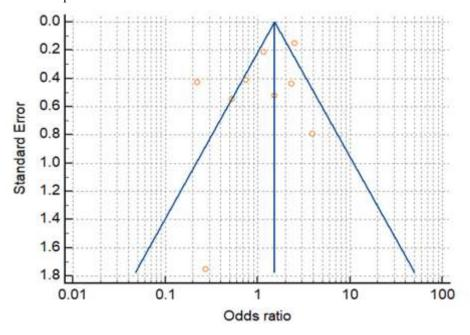


Figure 7:- Funnel plot of DPN with SCH in T2DM.

Association between Subclinical hypothyroidism and cardiovascular diseases in T2DM patients

The analysis included data from 16[41, 42, 45, 48, 49, 61, 66-75] studies, including 1195 cases and 5716 controls. Prevalence rates of cardiovascular diseases across these studies were 20%. Type 2 diabetes mellitus patients with subclinical hypothyroidism were not seen at increased risk of suffering from diabetic peripheral neuropathy P<0.05 (P=0.08). The pooled OR with inverse variance random effect model was (OR= 1.68 95% CI 0.95- 2.97; I² = 88%; 16 studies). According to Cochrane, the study variation produces significant heterogeneity as it falls between 75%-100%. The forest plot for the pooled OR is shown in figure 8. A funnel plot was plotted, and Egger's test was done to find the presence of potential publication bias. We found no significant publication bias. The funnel plot is shown in figure 9. Egger's test is shown in table 5.

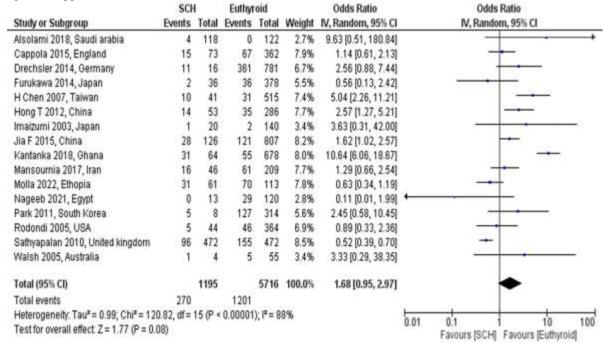


Figure 8:- Forest plot of CVD with SCH in T2DM.

SCH: Subclinical hypothyroidism; IV: Inverse variance; CI: Confidence interval; df: Degrees of freedom; P: P-value; I²: Heterogeneity; Z: Z-value.

Egger's test	
Intercept	1.5943
95% CI	-1.1715 to 4.3602
Significance level	P = 0.2367

Table 5:- Egger's test for publication bias in CVD with SCH in T2DM.

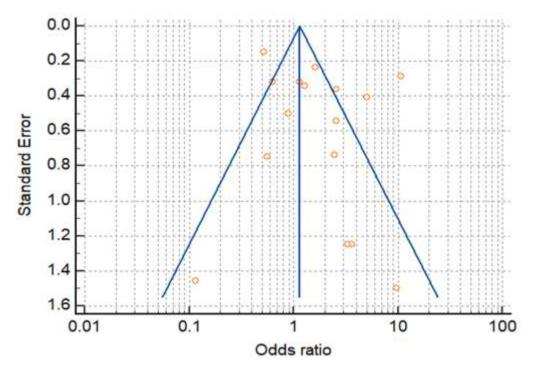


Figure 9:- Funnel plot of CVD with SCH in T2DM.

Discussion:-

The present study and meta-analysis were conducted based on 62 complete text studies that included a wide range of characteristics in terms of study design and patients to evaluate hypothyroidism's prognostic role in type 2 diabetic patients. Meta-analysis of the present study found that high TSH and low FT3/T4 are associated with a higher risk of T2DM, and the risk of dose-dependently T2DM rises as TSH rises and thyroid hormones decrease. In addition, the present study observed that patients with type 2 DM had an increased risk of having sub-clinical hypothyroidism. A meta-analysis conducted by Han et al. found that type-2 DM patients were more likely to have an excess risk of hypothyroidism. Hypothyroidism in diabetic patients results in excess risk of diabetic nephropathy (DN), diabetic retinopathy (DR), peripheral arterial disease, and diabetic peripheral neuropathy complications compared to the general population.

In the present study, type 2 DM with subclinical hypothyroidism did not show any association with diabetic nephropathy, diabetic peripheral neuropathy, or cardiovascular diseases, similar to the findings of Zang et al. [76] which revealed no significant association between hypothyroidism and major cardiovascular events in diabetic patients. However, Han et al., Jia et al., and Wu et al. observed an association between DM type 2 patients with subclinical hypothyroidism with an excess risk of DN, Diabetic neuropathy, and other cardiovascular diseases. In addition, Kim et al. also revealed that hypothyroidism was associated with an increased risk of severe diabetic retinopathy (DR) in type 2 DM patients [17, 77]. This study included the patients who had undergone a comprehensive evaluation for DR based on dilated study eye examination and fluorescein angiography.

A study conducted by Zhou et al. also described the association of patients with hypothyroidism in type 2 DM with an increased risk of CK. This association may be due to thyroid hormone affecting kidney growth and function, correlation of hypothyroidism with endothelial dysfunction, low cardiac output associated with hypothyroidism, and increased peripheral vascular resistance caused by intrarenalvaso-constriction and autoimmune thyroiditis are significantly associated with chronic inflammation [78].

Limitations

Our study had some limitations. Firstly, in our study, some cross-sectional and retrospective studies were included, which had potential uncontrolled biases and caused an overestimation of the effect estimates. Secondly, only a few studies were available to pool results for cardiac death, stroke, and DN; thus, they were calculated from smaller

numbers of included studies, making results unreliable. Hence significant numbers of studies should be included. Thirdly, most of the studies included in our analysis were hospital-based, affecting the significance of the results and the study's quality. Therefore, we need to assess well-designed community or population-based studies. Lastly, publication biases might exist as the analysis was based on published articles.

Conclusions:-

In our study, the prevalence of subclinical hypothyroidism is higher in patients with type 2 DM; thus, type 2 DM patients are associated with an increased risk of subclinical hypothyroidism. Furthermore, subclinical hypothyroidism might also be associated with an increased risk of diabetic nephropathy in type 2 diabetes mellitus patients. On the other hand, there was no significant risk of diabetic peripheral neuropathy and cardiovascular diseases associated with subclinical hypothyroidism in type 2 diabetes mellitus patients. Therefore, type 2 DM patients should be screened for subclinical hypothyroidism and its associated complications to intervene early to prevent complications and progression of hypothyroidism.

Credit Authorship Contribution Statement

GP: concept, data extraction, manuscript writing, and critical revision; AB: concept, data extraction, manuscript writing, and critical revision.

Funding Information

None.

Ethical Committee Approval

Not needed.

Acknowledgement:-

None.

References:-

- 1. Wild S, Roglic G, Green A, Sicree R, King H: Global prevalence of diabetes: estimates for the year 2000 and projections for 2030. Diabetes Care. 2004, 27:1047-53. 10.2337/diacare.27.5.1047
- 2. Wu Y, Ding Y, Tanaka Y, Zhang W: Risk factors contributing to type 2 diabetes and recent advances in the treatment and prevention. Int J Med Sci. 2014, 6:1185-200. 10.7150/ijms.10001
- 3. Hamasaki H: Daily physical activity and type 2 diabetes: A review. World J Diabetes. 2016, 25:243-51. 10.4239/wid.v7.i12.243
- 4. Kalra S, Aggarwal S, Khandelwal D: Thyroid Dysfunction and Type 2 Diabetes Mellitus: Screening Strategies and Implications for Management. Diabetes Ther. 2019, 10:2035-2044. 10.1007/s13300-019-00700-4
- 5. Biondi B, Kahaly GJ, Robertson RP: Thyroid Dysfunction and Diabetes Mellitus: Two Closely Associated Disorders. Endocr Rev. 2019, 1:789-824. 10.1210/er.2018-00163
- 6. Rai S, Kumar JA, K P, et al.: Thyroid function in type 2 diabetes mellitus and in diabetic nephropathy. J ClinDiagn Res. 2013, 7:1583-5. 10.7860/JCDR/2013/6216.3299
- 7. Talwalkar P, Deshmukh V, Bhole M: Prevalence of hypothyroidism in patients with type 2 diabetes mellitus and hypertension in India: a cross-sectional observational study. Diabetes MetabSyndrObes. 2019, 20:369-376. 10.2147/DMSO.S181470
- 8. Fatourechi V: Subclinical hypothyroidism: an update for primary care physicians. Mayo Clin Proc. 2009:65-71.
- 9. Badiu C MD, PhD. WILLIAMS TEXTBOOK OF ENDOCRINOLOGY: ActaEndocrinol (Buchar. 2019, 15:3. 10.4183/aeb.2019.416
- 10. Signorello LB, Schlundt DG, Cohen SS, et al.: Comparing diabetes prevalence between African Americans and Whites of similar socioeconomic status. Am J Public Health. 2007, 12:2260-7. 10.2105/AJPH.2006.094482
- 11. Birtwhistle R, Morissette K, Dickinson JA, et al.: Canadian Task Force on Preventive Health Care. Recommendation on screening adults for asymptomatic thyroid dysfunction in primary care. CMAJ. 2019, 18:1274-1280. 10.1503/cmaj.190395
- 12. King H, Aubert RE, Herman WH: Global burden of diabetes, 1995-2025: prevalence, numerical estimates, and projections. Diabetes Care. 1998, 21:1414-31. 10.2337/diacare.21.9.1414
- 13. Tabish SA: Is Diabetes Becoming the Biggest Epidemic of the Twenty-first Century?.Int J Health Sci (Qassim. 2007, 1:2.

- 14. Hage M, Zantout MS, Azar ST: Thyroid disorders and diabetes mellitus. J Thyroid Res. 2011;2011: 439463. 10.4061/2011/439463. Epub. 2011, 12:3139205. 10.4061/2011/439463
- 15. Chen, Rong-Hsing MD, Huey-Yi MD, et al.: Thyroid diseases increased the risk of type 2 diabetes mellitus: A nation-wide cohort study. Medicine: May. 2019, 98:20. 10.1097/MD.000000000015631
- 16. Mathur RK: Role of diabetes, hypertension, and cigarette smoking on atherosclerosis. J Cardiovasc Dis Res. 2010, 1:64-8.
- 17. Wu J, Yue, S, et al.: Relationship between Diabetic Retinopathy and Subclinical Hypothyroidism: a meta-analysis. Sci Rep. 5:12212. 10.1038/srep12212
- 18. Liberati A, Altman DG, Tetzlaff J, et al.: The PRISMA statement for reporting systematic reviews and metaanalyses of studies that evaluate health care interventions: explanation and elaboration. PLoS Med. 2009, 21:1000100. 10.1371/journal.pmed.1000100
- 19. Bax L, Yu LM, Ikeda N, Moons KG: A systematic comparison of software dedicated to meta-analysis of causal studies. BMC Med Res Methodol. 2007, 10:40-10. 10.1186/1471-2288-7-40
- 20. Lo CK, Mertz D, Loeb M: Newcastle-Ottawa Scale: comparing reviewers' to authors' assessments. BMC Med Res Methodol. 2014114, 45. 10.1186/1471-2288-14-45
- 21. Al-Rubaye HF: Thyroid dysfunction in patients with uncontrolled type 2 diabetes mellitus. Mustansiriya Med J [serial online. 20192022, 11:16-9. 10.4103/MJ.MJ_4_18
- 22. Cho JH, Kim HJ, Lee JH, et al.: Poor glycemic control is associated with the risk of subclinical hypothyroidism in patients with type 2 diabetes mellitus. Korean J Intern Med. 2016, 31:703-11.
- 23. Díez JJ, Iglesias P: An analysis of the relative risk for hypothyroidism in patients with Type 2 diabetes. Diabet Med. 2012, 29:1510-4. 10.1111/j.1464-5491.2012.03687.x
- 24. Elgazar EH, Esheba NE, Shalaby SA, Mohamed WF: Thyroid dysfunction prevalence and relation to glycemic control in patients with type 2 diabetes mellitus. Diabetes MetabSyndr. 2019, 13:2513-2517. 10.1016/j.dsx.2019.07.020
- 25. Ghazali SM, Abbiyesuku FM: Thyroid dysfunction in type 2 diabetics seen at the University College Hospital. Ibadan, Nigeria. Niger J Physiol Sci. 2010, 28:173-9.
- 26. Gopinath B, Wang JJ, Kifley A, Wall JR, Leeder SR, Mitchell P: Type 2 diabetes does not predict incident thyroid dysfunction in the elderly. Diabetes Res ClinPract. 2008, 82:11-3. 10.1016/j.diabres.2008.08.017
- 27. Huang X, Zhang X, Zhou X, Han X, Fu Z, Li Y, Ji L: Prevalence of Thyroid Dysfunction in a Chinese Population with Different Glucose Intolerance Status: A Community-Based Cross-Sectional Study. Diabetes MetabSyndrObes. 2020, 16:4361-4368. 10.2147/DMSO.S271328
- 28. Jalal MJ, Riyas B, Kumar A P: Thyroid dysfunction in patients with Type-2 diabetes mellitus in Kerala: A case-control study. Thyroid Res Pract [serial online. 20192022, 16:3-5. 10.4103/trp.trp 47 18
- 29. Jimoh AK, Ghazali MS, Ogundeji OA, et al.: Spectrum of thyroid function test among type 2 diabetic patients attending a rural health facility, southwest Nigeria: A hospital-based study. SAGE Open Med. 2022, 13:20503121221097625-10. 10.1177/20503121221097625
- 30. Khassawneh AH, Al-Mistarehi AH, ZeinAlaabdin AM, et al.: Prevalence and Predictors of Thyroid Dysfunction Among Type 2 Diabetic Patients: A Case-Control Study. Int J Gen Med. 2020, 12:803-816. 10.2147/IJGM.S273900
- 31. Li Y, Yi M, Deng X, Li W, Chen Y, Zhang X: Evaluation of the Thyroid Characteristics and Correlated Factors in Hospitalized Patients with Newly Diagnosed Type 2. Diabetes. Diabetes MetabSyndrObes. 2022, 20:873-884. 10.2147/DMSO.S355727
- 32. Menon, U.V., Bhavani, et al.: Prevalence of thyroid disorders is not different in type 2 diabetes mellitus compared to nondiabetics in South India. Int J Diabetes Dev Ctries. 39:262-267. 10.1007/s13410-018-0672-8
- 33. Radaideh AR, Nusier MK, Amari FL, Bateiha AE, El-Khateeb MS, Naser AS, Ajlouni KM: Thyroid dysfunction in patients with type 2 diabetes mellitus in Jordan. Saudi Med J. 2004, 25:1046-50.
- 34. Raghuwanshi, P. K., Rajput, et al.: Evaluation of thyroid dysfunction among type 2 diabetic patients. Asian Journal of Medical Sciences. 6:33-37.
- 35. Reddy, M &Seshadri, Shubha. (2020: A Study of Thyroid Dysfunction in Type 2 Diabetes Mellitus in Tertiary Care Center. International Journal of Contemporary Medical Research [IJCMR. 7:10.21276/ijcmr.2020.7.1.48
- 36. Telwani, Ajaz Ahmad: Prevalence of thyroid dysfunction in type 2 diabetes mellitus: a case control study. International Journal of Research in Medical Sciences, [S.l.], v. 5, n. 10, p. 4527-4531, sep. 2017232060123836, 10:18203/2320. 10.18203/2320-6012.ijrms20174590
- 37. Uppal V, Vij C, Bedi GK, Vij A, Banerjee BD: Thyroid disorders in patients of type 2 diabetes mellitus. Indian J ClinBiochem. 2013, 28:336-41. 10.1007/s12291-012-0293-9

- 38. Vamshidhar IS, Rani SSS: A Study of Association of Thyroid Dysfunctions in Patients with Type 2 Diabetes Mellitus. Maedica (Bucur. 2020, 15:169-173.
- 39. Unnikrishnan AG, Kalra S, Sahay RK, Bantwal G, John M, Tewari N: Prevalence of hypothyroidism in adults: An epidemiological study in eight cities of India. Indian J EndocrinolMetab. 2013, 17:647-52. 10.4103/2230-8210.113755
- 40. Kashyap S, Khan MS, Khan AA, Idris MZ, Ahmad A, Verma S.: Burden of hypothyroidism amongst type 2 diabetics and hypertensives in Lucknow: A cross sectional study. Indian J Comm Health. 2020, 32:643-646. 10.47203/IJCH.2020.v32i04.006
- 41. Alsolami AA, Alshali KZ, Albeshri MA, et al.: Association between type 2 diabetes mellitus and hypothyroidism: a case-control study. Int J Gen Med. 2018, 4:457-461. 10.2147/IJGM.S179205
- 42. Furukawa S, Yamamoto S, Todo Y, et al.: Association between subclinical hypothyroidism and diabetic nephropathy in patients with type 2 diabetes mellitus. Endocr J. 2014;61(10): 1011-8. 10.1507/endocrj.ej14-0206. Epub. 2014, 7:25100149. 10.1507/endocrj.ej14-0206
- 43. GOLWALKAR, Jayant K: GUDGE, Sachin. Effect of hypothyroidism on glycemic control in type 2 diabetics. International Journal of Advances in Medicine, [S.l.], v. 8, n. 1, p. 81-86, dec. 2020234939332606, 10:18203/2349. 10.18203/2349-3933.ijam20205477
- 44. Kim BY, Kim CH, Jung CH, Mok JO, Suh KI, Kang SK: Association between subclinical hypothyroidism and severe diabetic retinopathy in Korean patients with type 2 diabetes. Endocr J. 2011;58(12): 1065-70. 10.1507/endocrj.ej11-0199. Epub. 2011, 17:21931224. 10.1507/endocrj.ej11-0199
- 45. AlemayehuMolla, FitsumBerhane Habte, Robel MekonnenYimer: Determinants of Thyroid Dysfunction among Type 2 Diabetes Patients Attending Private Hospitals in Dire Dawa, Eastern Ethiopia. medRxiv. 2022020322270379, 10.1101/2022.02.03.22270379
- 46. Ogbonna SU, Ezeani IU, Okafor CI, Chinenye S: Association between glycemic status and thyroid dysfunction in patients with type 2 diabetes mellitus. Diabetes MetabSyndrObes. 2019, 12:1113-1122. 10.2147/DMSO.S204836
- 47. Zhao, Wei & Li, Xinyu& Liu, Xuhan& Lu, Lu &Gao, Zhengnan. (2018: Thyroid Function in Patients with Type 2 Diabetes Mellitus and Diabetic Nephropathy: A Single Center Study. Journal of Thyroid Research. 201817, 10.1155/2018/9507028
- 48. Chen HS, Wu TE, Jap TS, Lu RA, Wang ML, Chen RL, Lin HD: Subclinical hypothyroidism is a risk factor for nephropathy and cardiovascular diseases in Type 2 diabetic patients. Diabet Med. 2007, 24:1336-44. 10.1111/j.1464-5491.2007.02270.x
- 49. Mansournia N, Riyahi S, Tofangchiha S, Mansournia MA, Riahi M, Heidari Z, Hazrati E: Subclinical hypothyroidism and diabetic nephropathy in Iranian patients with type 2 diabetes. J Endocrinol Invest. 2017, 40:289-295. 10.1007/s40618-016-0560-3
- 50. ASSOCIATION OF HYPOTHYROIDISM IN TYPE 2 DIABETES MELLITUS AND DIABETIC KIDNEY DISEASE, Anjana Jose, J.K: 922020. 10.36106/ijsr/8018613
- 51. Ozair M, Noor S, Raghav A, Siddiqi SS, Chugtai AM, Ahmad J: Prevalence of thyroid disorders in North Indian Type 2 diabetic subjects: A cross sectional study. Diabetes MetabSyndr. 2018, 12:301-304. 10.1016/j.dsx.2017.12.016
- 52. Zhang L, Yang G, Su Z, Yang J: Correlation between subclinical hypothyroidism and renal function in patients with diabetes mellitus. Nephrology (Carlton. 2017, 22:790-795. 10.1111/nep.12852
- 53. Wang M, Ren A, Wang D: Study on the correlation between type 2 diabetes complicating subclinical hypothyroidism and diabetic vascular complications(Article in Chinese). China Journal of Modern Medicine. 2012, 22:66-70.
- 54. Tang J, Kang Z, Li Q, Lei L, He L, Luo F: Clinical parameters analysis of type 2 diabetes mellitus patients with subclinical hypothyroidism(Article in Chinese). Chinese Journal of Prevention and Control of Chronic Non-Communicable Diseases. 2012, 20:591-2.
- 55. Abdel-Rahman, Tahia&Helaly, Mohamed & El-Arman, et al.: Characteristics of type 2 Diabetes mellitus in Egyptian Elderly Population.. Mansoura Medical Journal. 2018, 50:1-13. 10.21608/mjmu.2021.93162.1037
- 56. Lv B, Liu H: Clinical analysis of type 2 diabetes patients with subclinical hypothyroidism(Article in Chinese).. Guide of China Medicine. 2014, 12:135-6.
- 57. Allam MA, Nassar YA, Shabana HS, et al.: Prevalence and Clinical Significance of Subclinical Hypothyroidism in Diabetic Peripheral Neuropathy. Int J Gen Med. 2021, 6:7755-7761. 10.2147/IJGM.S337779

- 58. Dr. NisarHaiderAnjum, Dr. Sana Musaddiq, Dr. Mariam ZakiaChaudhari, Dr. Sana Iqbal Bokhari. STUDY TO KNOW THE PREVALENCE OF THYROID DYSFUNCTION IN PATIENTS OF DIABETES MELLITUS. 10.5281/zenodo.2575687: 10.5281/zenodo.2575687
- 59. Gao, Feng &Poullé, Nelvina& Zafar, Mohammad Ishraq&Shafqat, Raja. (2014: Association among subclinical hypothyroidism, TSH levels and microvascular complications in Type 2 diabetic patients. IOSR Journal of Dental and Medical Sciences. 13:01-06. 10.9790/0853-13360106
- 60. Ghada A. Mohamed, Amira M Elsayed: Subclinical hypothyroidism ups the risk of vascular complications in type 2 diabetes, Alexandria. Journal of Medicine, Volume 53, Issue 3, 2017, Pages 285-288, ISSN 2090-5068. 10.1016/j.ajme.2016.10.003
- 61. Nageeb, Rania &Azmy, Amr &Tantawy, Heba&Nageeb, Ghada&Omran, Alaa. (2022: Subclinical thyroid dysfunction and autoantibodies in acute ischemic and hemorrhagic stroke patients: relation to long term stroke outcome. The. Egyptian Journal of Neurology, Psychiatry and Neurosurgery. 58. 10.1186/s41983-021-00439-5
- 62. Reshdat S, Mehri M, Pourkalhor S, Najmaldin A, Foroutan M: Relationship between subclinical hypothyroidism and distal-symmetric diabetic polyneuropathy in type 2 diabetes mellitus referred to Kosar Hospital in Semnan and related indicators in 2019-2020. J Family Med Prim Care. 2022, 11:1361-1368. 10.4103/jfmpc.jfmpc_1262_21
- 63. Shen Y, Bi H: Impact of subclinical hypothyroidism on chronic complications of type 2 diabetes(Article in Chinese). Wuhan University Journal. 2012, 33:415-9.
- 64. Zhang D, Zhang L, Zhang Y, Zeng Y, Li L, Lei M: Association of subclinical hypothyroidism with diabetic chronic complications in type 2 diabetic patients(Article in Chinese). Chin J Diabetes. 2014, 22:25-9.
- 65. Shao F, Li X, Zhang Z, Luo Y: Study of the impact of subclinical hypothyroidism on chronic complications of type 2 diabetes mellitus(Article in Chinese). Journal of Clinical Research. 2014, 31:1291-3.
- 66. Cappola AR, Fried LP, Arnold AM, et al.: Thyroid status, cardiovascular risk, and mortality in older adults. JAMA. 2006, 1:1033-41. 10.1001/jama.295.9.1033
- 67. Imaizumi M, Akahoshi M, Ichimaru S, et al.: Risk for ischemic heart disease and all-cause mortality in subclinical hypothyroidism. J ClinEndocrinolMetab. 2004, 89:3365-70. 10.1210/jc.2003-031089
- 68. Park YJ, Lee YJ, Choi SI, Chun EJ, Jang HC, Chang HJ: Impact of subclinical hypothyroidism on the coronary artery disease in apparently healthy subjects. Eur J Endocrinol. 2011, 165:115-21. 10.1530/EJE-11-0014
- 69. Rodondi N, Newman AB, Vittinghoff E, de Rekeneire N, Satterfield S, Harris TB, Bauer DC: Subclinical hypothyroidism and the risk of heart failure, other cardiovascular events, and death. Arch Intern Med. 2005, 28:2460-6. 10.1001/archinte.165.21.2460
- 70. Sarfo-Kantanka O, Sarfo FS, Ansah EO, Kyei I: The Effect of Thyroid Dysfunction on the Cardiovascular Risk of Type 2 Diabetes Mellitus Patients in Ghana. J Diabetes Res. 2018, 1:4783093. 10.1155/2018/4783093
- 71. Sathyapalan T, Manuchehri AM, Rigby AS, Atkin SL: Subclinical hypothyroidism is associated with reduced all-cause mortality in patients with type 2 diabetes. Diabetes Care. 2010, 33:37-10. 10.2337/dc09-1555
- 72. Walsh JP, Bremner AP, Bulsara MK, O'Leary P, Leedman PJ, Feddema P, Michelangeli V: Subclinical thyroid dysfunction as a risk factor for cardiovascular disease. Arch Intern Med. 2005, 28:2467-72. 10.1001/archinte.165.21.2467
- 73. Drechsler C, Schneider A, Gutjahr-Lengsfeld L, et al.: Thyroid function, cardiovascular events, and mortality in diabetic hemodialysis patients. Am J Kidney Dis. 2014, 63:988-96. 10.1053/j.ajkd.2013.10.009
- 74. Jia F, Tian J, Deng F, et al.: Subclinical hypothyroidism and the associations with macrovascular complications and chronic kidney disease in patients with Type 2 diabetes. Diabet Med. 2015, 32:1097-103. 10.1111/dme.12724
- 75. Hong T, Zhao S, Mao H, Wang Z: Effects of type 2 diabetes mellitus coexisted with subclinical hypothyroidism on the incidence of diabetic foot(Article in Chinese). Chinese Journal of Gerontology. 2012, 32:3909-11.
- 76. Zhang S, Feng G, Kang F, et al.: Hypothyroidism and Adverse Endpoints in Diabetic Patients: A Systematic Review and Meta-Analysis. Front Endocrinol (Lausanne. 2020, 10:889-10. 10.3389/fendo.2019.00889
- 77. Han C, He X, Xia X, et al.: Subclinical Hypothyroidism and Type 2 Diabetes: A Systematic Review and Meta-Analysis. PLoS ONE. 10:0135233-10. 10.1371/journal.pone.0135233
- 78. Basu G, Mohapatra A.: Interactions between thyroid disorders and kidney disease. Indian J EndocrinolMetab. 2012, 2:204-13. 10.4103/2230-8210.93737.