# Removing Barriers to Reproducible Research in Archaeology

3 4

5

8

## Emma Karoune<sup>1</sup> and Esther Plomp<sup>2</sup>

6 <sup>1</sup>The Alan Turing Institute & Historic England, ORCID: 0000-0002-6576-6053,

7 ekaroune@turing.ac.uk

<sup>2</sup>Delft University of Technology, Faculty of Applied Sciences, ORCID: 0000-0003-3625-1357,
e.plomp@tudelft.nl

11

12 Authors in alphabetical order

## 13 Abstract

Reproducible research is being implemented at different speeds in different 14 15 disciplines, and Archaeology is at the start of this journey. Reproducibility is the practice of reanalysing data by taking the same steps and producing the same or 16 similar results. Enabling reproducibility is an important step to ensure research 17 18 quality and validate interpretations. There are currently many barriers to moving 19 towards reproducible research such as upskilling researchers in the practices, 20 software and infrastructure needed to do reproducible research and concerns 21 relating to opening up research such as how to share sensitive data. 22 In this article, we seek to introduce reproducible research in an 23 understandable manner so that archaeologists can learn where and how to start 24 improving the reproducibility of their research. We describe what reproducible 25 archaeological research can look like and suggest three different computational skill 26 levels of reproducible workflows with examples. Finally, in an extensive appendix, we 27 address common questions about reproducible research to remove the stigma about 28 these issues and suggest ways to overcome them.

29

## 30 Lay summary

31 Reproducible research (Reproducible research is when data can be reanalysed

32 taking the same steps and producing the same or similar result) is being

33 implemented at different speeds in different disciplines, and Archaeology, as a

34 discipline that sits at the intersection of the sciences and humanities, is at the start of

this journey. Enabling reproducibility of your work by others is an important step in

36 ensuring research quality. There are currently many barriers to moving towards

37 reproducible research such as upskilling researchers in the practices, software and

infrastructure needed to do reproducible research and also the need to address howwe can, as a discipline, deal with issues like sensitive data.

40 In this article, we seek to introduce reproducible research in an 41 understandable manner so that archaeological researchers can learn where and how 42 to start with this approach. We describe what reproducible archaeological research 43 can look like and suggest three different computational skill levels of constructing 44 reproducible research workflows (a research workflow is the different parts of a 45 research lifecycle such as data collection, data analysis, data archiving, etc, and 46 making all stages reproducible by using a history tracking system (version control) and transparent documation). Finally, in an extensive appendix, we address common 47 questions about reproducible research to remove the stigma about these issues and 48 49 suggest ways to overcome them.

50

## 51 Introduction

52

53 The move towards reproducible research has been accelerating in recent years in all research disciplines. Developments such as the UNESCO recommendation on open 54 science are driving forward open science practices including reproducibility 55 (UNESCO 2021). The adoption of open science practices has been happening even 56 57 faster since the COVID-19 pandemic because researchers have had to work out how 58 to conduct research in distributed teams and move research activities online. These 59 online research activities have adopted the collaborative and computational methods 60 common in open science communities, pushing this approach further into the mainstream of research. 61

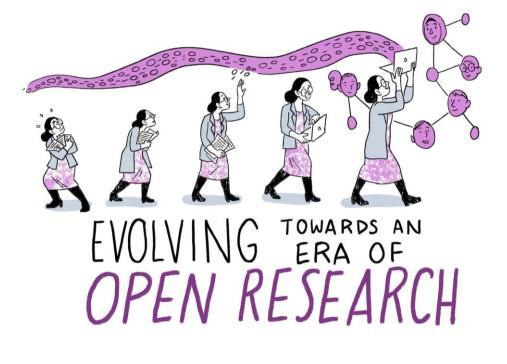
62

63 Nevertheless, there is still a long way to go for all archaeological research to be reproducible and there are many barriers that archaeological researchers face when 64 65 trying to implement reproducible research (Carney & Davies 2020, Marwick 2017, 66 Marwick et al. 2017, Strupler 2021, Strupler & Wilkinson 2017). Often researchers do not know where to start as reproducible research is currently not common practice in 67 68 archaeology, and is not actively taught in educational programmes. In this article, we 69 are therefore seeking to remove some of the barriers to reproducible research by 70 explaining what we mean by *reproducible* (with terms that are bold and italicised in 71 the main text explicitly described in the glossary), describing why reproducible research is important for archaeological research, giving some examples of what 72 73 *reproducible workflows* look like, and answering common concerns and questions about reproducible research (Appendix A). 74 75

- 76 We are also proposing that researchers take a small-steps approach to
- 77 implementing a reproducible workflow: start by applying open science practices to
- one aspect of your research and then keep adding another skill or practice.

Conducting reproducible research involves learning knowledge and skills about
many different open science practices and this can take time. By taking small steps
in your learning of new skills, reproducible research and open science practices
seem less daunting and archaeologists can gradually move towards fully
reproducible workflows (Figure 1).





85

86

87 Figure 1: Taking incremental steps to improve your reproducible workflow will help you to

Scriberia

88 increase your skills in transparently sharing your research. The Turing Way project

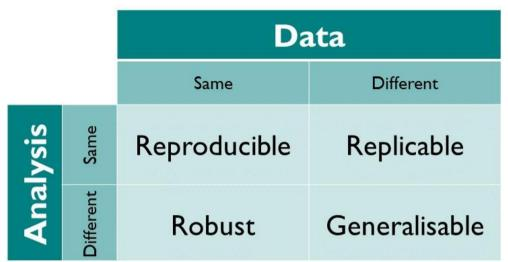
89 illustration by Scriberia. Used under a CC-BY 4.0 licence. DOI: <u>10.5281/zenodo.3332807</u>.

#### 90 What is reproducible research?

91

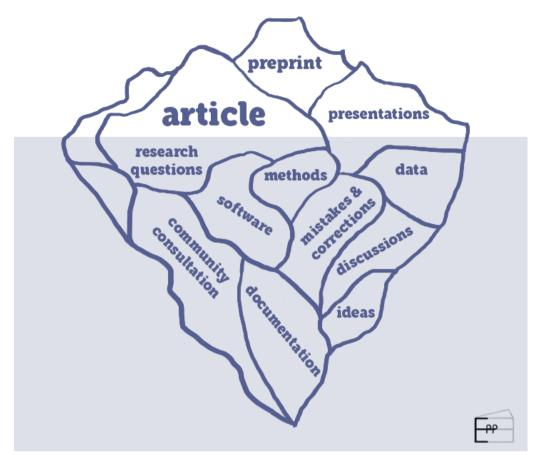
92 Reproducible research is when data from the original study can be reanalysed taking 93 the same steps and producing the same or similar results (Figure 2). This can only be achieved with a transparent record of the research, also known as a reproducible 94 95 workflow. Therefore, the data, methods, and analysis have to be made available to allow other researchers to review and reproduce the study. This increases the quality 96 97 of research as it can be validated and reused more easily. Research that is not 98 reproducible, or not shared in a transparent manner, is not representative of the full 99 extent of the research that has been conducted. It is much like Figure 3: when we 100 just look at publications and presentations, we are only able to see the tip of the 101 'Research Iceberg', and we may not understand the entire nature of the conducted research. Next to reproducible research the term computational reproducibility is 102

- 103 used more specifically for obtaining the same results despite different hardware or
- 104 compiler set ups (see for example Marwick *et al.* 2018 and Strupler & Wilkinson105 2017).
- 106



- 107
- 108 **Figure 2**: Reproducibility and replicability terminology explained. Image by The Turing Way
- 109 Community (2021) under CC-BY 4.0.

## **Research Iceberg**



111

Figure 3: The Research Iceberg, where only the article, *preprint*, and presentations on
research are visible. The components of the research on which these visible outputs are
based remain invisible (research questions, methods, data, mistakes and corrections,
discussions, community consultation, documentation and ideas).

116

Reproducibility is distinct from *replication* (or repeatability Figure 2), where a study 117 is conducted independently using the same analysis from the first one to produce 118 119 different data that produces the same or similar answers. In archaeology, direct 120 replication of results (from the same samples) is very unlikely due to the limited 121 availability of remains to investigate. As Strupler (2021) suggests, replication of 122 archaeological investigations does take place by returning to earlier excavated sites and carrying out further investigations, re-analysing museum collections, or revisiting 123 124 earlier publications. A result is *robust* when a dataset is analysed using different 125 analysis approaches that provide similar answers. *Replicable* and robust findings then allow us to establish generalisable results, where the result is not dependent 126 127 on a particular dataset or specific workflow (The Turing Way Community 2021). 128 129

- 131 To learn more about the differences between reproducibility and replication see
- 132 Graham and Huffer (2020). See Marwick et al. 2020b for more details on how to
- 133 organise replications as a part of undergraduate courses.
- 134

### 135 Why is reproducible archaeology important?

Archaeology is the scientific study of the materials of past human life and activities (Daniel 2021). Archaeological research is extremely varied involving many different sub-disciplines and crossing the humanities and the sciences. It produces many types of data, both quantitative and qualitative, and as a discipline we are just coming to grips with what this means in terms of open data sharing and other transparent practices that enable reproducible research (Marwick *et al.* 2017).

142

143 There are several reasons for moving towards reproducible research in archaeology:

- 144 1) the limited remains available for study (limited by the destructive nature of
- archaeological research, financial, location and ownership limitations); 2) equal
- access to knowledge generated by these remains; and 3) the sensitive remains thatwe study.
- 148

149 The majority of archaeological research involves the destruction of materials (Harris 150 2006) - whether this is during excavations or scientific investigations. The data and 151 metadata [paradata] collected during excavations is often all that is left of the in-situ 152 archaeological remains. We use the stratigraphic method to record information about 153 archaeological sites. The artefacts and ecofacts removed from archaeological sites are changed during the process of our studies through sampling, cleaning, 154 155 conservation and analysis. Hence, we need to implement ways of working to 156 preserve the data and metadata of these processes in the most sustainable manner possible to allow future generations to reuse this information for reinterpretation of 157 158 archaeological remains. Kansa & Kansa (2021) very rightly suggest that broadening 159 data literacy skills in archaeology will result in realising the full potential of archaeological data such as data reuse across projects and large-scale data 160 161 integrations. We must therefore concentrate on facilitating reuse of physical and 162 digital artefacts, data and metadata, with as much care as we do with recording sites 163 stratigraphically to preserve the archaeological record. 164 165 Compounding this destructive methodology is the finite remains that we study. Archaeological excavations are limited by the amount of funding for archaeological 166 research and the limited locations that can be excavated. Many excavations happen 167 as part of rescue or commercial work, which limits the time allowed for excavations 168 and often the areas on archaeological sites that can be excavated. Therefore, we 169 don't get to excavate the whole surface of archaeological sites and the process of 170

- 171 excavation requires destruction of the specific locations that we do excavate.
- 172

- 173 The artefacts and ecofacts that we sample are altered or destroyed through analysis 174 and often only studied in a limited way - limited by restraints on money for the
- 175 specialists' time and also limited by restricting the number of people who can study
- the material. Often only one or very few specialists examine each type of material
- 177 from one site. Consequently, it is of paramount importance that our research is
- 178 reproducible to enable (re)assessments of archaeological research.
- 179
- We therefore also need reproducible research practices to ensure equitable accessto archaeological research. Transparent recording makes research more accessible
- to anyone, allowing them to participate in the research process. Transparent
- recording also allows credit to be given fairly for the work that is done in the whole
- research project. To move to a more sustainable and inclusive future for
- archaeological research, we need to move away from the idea of sole ownership of
- 186 research kept on our local computers that only benefits ourselves or few
- researchers. We must move to a more altruistic way of working for collective benefit
  by opening up our data (when possible) and processes for increased validation and
  reuse.
- 190
- 191 A third reason to move to reproducible ways of working is that some types of
- 192 archaeological data and research focuses are sensitive. For example, studies
- 193 involving human skeletal remains and also excavations conducted on sites belonging
- to Indigenous groups. We therefore need to consider carefully who owns the remains
- and the data we produce from these studies (Carroll *et al.* 2020). We need to
- 196 consider questions such as who should have access to these resources for research
- and also how they are best preserved in the long term. It is also imperative to work
- 198 out how the physical artefacts and the digital outputs can be stored to make them
- accessible to the appropriate audiences and for sustainable future use.
- 200 Sensitive data does not preclude reproducibility. In fact, it is more important to
- establish validation processes as there may be limitations with sharing data.

## 202 What does reproducible research look like?

- Most published research articles are currently not reproducible they are not transparent records of research. They are stand-alone papers that contain brief methods, limited data and are mostly filled with interpretations and discussions of results. Validation through peer-review and the reuse potential of these pieces of research is therefore rather limited.
- 208
- 209 The differences between stand-alone articles and articles that contain the details for
- full reproducibility can be found in Peng's (2011: figure 1) reproducibility spectrum
- 211 (Figure 3). This diagram shows the addition of data, code and *computational*
- 212 *environment* to the paper to move towards full reproducibility of the research. In
- fact, more detail is needed than stated in Peng's spectrum because the full
- 214 methodological details (protocols) used for data collection would be required for

- replication of any experimental work included in the article (**Figure 4**). These
- 216 methodological details could also be called *metadata* or *paradata*. Large meta-
- 217 analysis studies need computational reproducibility to enable merging and reuse of
- 218 datasets as well as studies that want to reuse the same methods for additional
- analysis of samples from the same or similar archaeological sites.
- 220

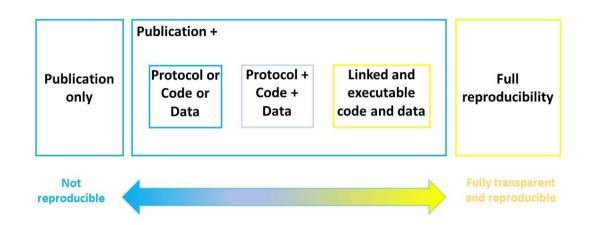


Figure 4: An adapted reproducible spectrum (Peng 2011) with the addition of protocols.

224 It is recommended practice, for greatest sustainability and findability, to deposit 225 these files (data, code and methods) in an open repository (such as Zenodo, Open Science Framework, or Figshare - see Appendix A for more information on how to 226 227 make your data accessible). If you are using GitHub, you can link your account with a repository for archiving. Using open repositories will give you a Digital Object 228 Identifier (DOI) for your files as a whole, or for each research output, depending on 229 230 where and how you choose to archive. It is then important to use your DOI(s) to write 231 a data and code availability statement at the end of your article - this links your article with the rest of your research outputs. Thanks to the DOI assigned to your 232 233 research outputs the transparency of the research record is improved and benefits such as increased visibility and citation are obtained (Piwowar et al. 2007; Piwowar 234 235 & Vision 2013; Christensen et al. 2019; Colavizza et al. 2020).

236

Computational tools can facilitate transparency of research by: 1) enabling version 237 control, and 2) using open source software for analysis. Version control is a 238 systematic approach to record changes made in a file, or set of files, over time. It 239 creates a history of the changes made to the file(s) that can be transparently 240 reported. Version control can be achieved simply by using naming conventions, such 241 as file-v0.1 and file-v0.2, to name your files. You can also use software such as 242 Google Drive that automatically tracks the history of your files. There are more 243 advanced version control systems such as GitHub or GitLab, which use the 244 computer code Git. These computational tools create a much more detailed history 245 of your research files that can even be used to assign credit for each individual 246

researcher's work during the project. Please see <u>The Turing Way for an example of</u>
 <u>how contributors can be recognised</u>.

249

250 Open source software is software released under a license in which re-users have 251 the rights to use, study, change, and distribute the software and its source code to 252 anyone and for any purpose. Commonly used open source software languages are **R** and **Python**. When analysis scripts are written in R and Python, all of the steps 253 254 taken in the data analysis are transparent and traceable and can be shared with 255 others. Other researchers are able to reuse the code for their own needs and it could potentially allow others to reproduce your analysis, if accompanied with other 256 257 research outputs (method, data and computational environment). *Proprietary* 258 software (software that requires a paid license to be able to use it) may in some cases be more user friendly, but using these tools prohibits the examination and 259 260 reproduction of methods if not accompanied with written documentation of analysis steps, due to the inability to examine the analysis code. Furthermore, others may not 261 262 have access to the paid software that you have used (see Nust & Pebesma 2020 for 263 a more detailed discussion).

264

265 Although advanced version control systems and open-source software help you to 266 create a transparent reproducible workflow, they often have a steep learning curve creating a barrier to some researchers. However, you don't have to have advanced 267 268 computational skills to achieve reproducibility and there are many levels of reproducible workflows. We describe three different ways to create a reproducible 269 270 workflow here, listed in order of least computational skill to most computational skill 271 (Table 1). Following one of the skill levels of reproducible workflows proposed here 272 will produce a transparent record of your research that you can publish linked to your 273 research article. This creates a fully reproducible research article.

274

Table 1: Three levels of reproducible workflows based on computational skills (least skilledto most skilled).

Method	Needed	Computational skill required	Examples	Tools
1. Transparent recording	<ul> <li>Documentation of data collection and analysis steps</li> <li>Raw data</li> <li>Analysis output file</li> </ul>	Yes, basic (non-coding)	Karoune (2021, 2022); Strupler & Wilkinson (2017)	Excel, Google docs and sheets, SPSS, Repository
2. Research Compendium	- Documentation (README) - Data	Yes, intermediate	Plomp (2021)	GitHub, GitLab, R, Repository

	- Code			
3. Executable Article	-Documentation (README) -Data -Code -Computational environment	Yes, advanced	Wang & Marwick (2020)	GitHub, GitLab, R, Binder, Repository

279 280

## 1. Transparent recording of all sampling, laboratory methods, data and analysis through documentation.

281 282

293

294

295

296 297

Transparent recording requires the least computational skills but produces a full transparent record of what you have done. It does not include any computational code, as the analysis steps you take could all be written down in a simple document and linked to an open dataset. This means you can use any type of analysis software such as Excel, Google sheets, SPSS, etc. Just remember to write down all the analysis steps that you took in a document in a way that another person could understand and reproduce what you have done.

Files to include with your article can be deposited in a *repository* and referred to in the text of the article, the data availability statement and the references, such as:

- Document file that has clearly written data collection methods (sampling and laboratory methods) and analysis steps.
- Raw data file csv format is the best for reuse.
- Analysis output file SPSS output file or analysis version of Excel file.

You can version control all of your work using a file naming system or choose a
software that contains a simple history tracking system such as using Google Docs
and sheets. This will help you to document your data collection and analysis steps
fully.

302303 Examples of transparent recording from articles:

- Karoune, E. (2022) Assessing open science practices in phytolith research linked to a research compendium for Assessing open science practices in
   phytolith research. <a href="https://doi.org/10.17605/OSF.IO/9WA2F">https://doi.org/10.17605/OSF.IO/9WA2F</a>.
- 307 <u>Record of fieldwork project</u> Project Panormos including data and 308 documentation (Strupler & Wilkinson 2017).
- 310311 2. A research compendium linked to your article
- 312

313 314 315 316 317	A research compendium contains extensive documentation about the methodologies used, code files, details of the computational environment and raw data files. A set of folders can be set up from the beginning of your research project and continually added to throughout the project.
318 319 320	Files and folders to include in your research compendium, deposited in a repository and linked to using a DOI in your article (in the text and in the data/code availability statement):
321 322	• README file - contains clearly written data collection methods (sampling and laboratory methods), information about the computational environment.
323 324 325	<ul> <li>Data - raw data, cleaned data, analysis data.</li> <li>Code - scripts used to analyse your data.</li> </ul>
326 327 328	You might also want to include an outputs folder for the final article tables and figures.
329	Examples of research compendium folder structures:
330	<ul> <li>Project Tier.</li> </ul>
331	<ul> <li><u>Research compendium chapter</u> from <i>The Turing Way</i>.</li> </ul>
332	
333	Example of research compendia in an archaeological article:
334	• Plomp, E. (2021a). Neodymium isotopes in modern human dental enamel: An
335	exploratory dataset for human provenancing. Data in Brief, 38. DOI:
336	https://doi.org/10.1016/j.dib.2021.107375
337	<ul> <li>Link to research compendium -</li> </ul>
338	https://doi.org/10.5281/zenodo.5150521 (code) &
339	https://doi.org/10.48530/isoarch.2021.011 (data)
340	
341	Plomp (2021a) provided a detailed description of the dataset in the article (Plomp
342	2021b), with links to the dataset on the disciplinary specific data repository, IsoArcH
343	(Salesse et al. 2018), and scripts used in data analysis are publicly available on
344	GitHub/Zenodo. The dataset on IsoArcH is available in .xlsx format and includes
345	more detailed geographical information of the samples (latitude, longitude, altitude
346	and distance from sea) as well as a .ris file containing the relevant research articles
347	(Plomp 2021b). The figures in the data article were produced using R, and the
348	scripts (with documentation and installation instructions) are shared on GitHub and
349	archived on Zenodo (Plomp & Peterson 2021).
350	
351	
352	3. An executable research compendium
353	

In an executable research compendium, the figures are enabled to be reproduced
using your data making it easy for others, such as peer reviewers, to reproduce your
results.

357 358 359 360 361 362 363 364 365	<ul> <li>The files and folders to include with your article are the same as with a research compendium but you need to package them up to run the code:</li> <li>README file - contains data collection methods (sampling and laboratory methods), information about the computational environment.</li> <li>Data - raw data, cleaned data, analysis data.</li> <li>Code - scripts used to analyse your data.</li> <li>Container - using a tool such as <i>Binder</i>.</li> </ul>
366	Again, you would deposit these files in a repository and then add the DOI link within
367	your article's data and code availability statement (and in the text of the methods
368	section if needed).
369	
370	Here are some links to using Binder:
371	• Gibson, Sarah. (2021, December 8). From Zero to Binder. AGU Fall Meeting,
372	New Orleans, LA, USA and Online. Zenodo.
373	https://doi.org/10.5281/zenodo.5767616.
374	<u>Using Binder with R Studio</u> .
375	
376	Example of executable research compendium:
377	<ul> <li>Wang, LY., Marwick, B., (2020). Standardization of ceramic shape: A case</li> </ul>
378	study of Iron Age pottery from northeastern Taiwan. Journal of Archaeological
379	Science: Reports 33, https://doi.org/10.1016/j.jasrep.2020.102554.
380	<ul> <li><u>GitHub repository</u> - with Binder badge</li> </ul>

# Confronting your barriers to starting implementing reproducible workflow

To be able to start with one of these steps in setting up your reproducible workflow you may still have questions or need more information. We have provided a glossary for keywords used in this article and **Appendix A** is a compilation of answers to frequently asked questions about working reproducibly.

- Below follow two of the frequently asked questions about reproducible workflows toget you started:
- 390 1. How do I decide if I should publish my data and/or code openly?
- 3912. Where do I start training myself in open science skills and reproducibility?392

## 393 How do I decide if I should publish my data and/or code openly?

There may be several reasons that you cannot share your data or code publicly. The data you work with may belong to a community you are collaborating with, you may

- be dealing with personal data, sharing the data may have consequences on
- biodiversity, you might not be sure if you have any data to begin with, you may not
- have the rights to share the data or software, or you may be concerned about people
- 399 'scooping' your results.

#### 400 I collaborate with a community

To ensure that you do not harm the community that the data belongs to, it is
important to follow the CARE principles. The CARE principles facilitate Indigenous
control in data governance and reuse, promoting equitable participation (Carroll et al.
2020). They address historical inequities and ensure that value from Indigenous data
is created in a way that is grounded in Indigenous worldviews and by creating
opportunities for Indigenous Peoples.

- Collective benefit' for Indigenous Peoples must be facilitated when
   Indigenous data is used, to achieve inclusive and equitable innovation, as well
   as to improve governance and citizen engagement.
- 'Authority to control' and govern data is the right of Indigenous People.
- 411 'Responsibility' is achieved through nurturing respectful relationships with
   412 Indigenous peoples when working with their data.
- 413 'Ethics' in data practices is representation and participation of Indigenous
  414 Peoples, who must be the ones to assess benefits, harms, and potential
  415 future uses based on community values and ethics.
- 416

The CARE principles require engagement with people and purpose to address the cultural, ethical, legal, and social dimensions associated with the intended uses of the dataset (Carroll *et al.* 2020; 2021, see also Marwick *et al.* 2020a). The CARE principles address issues of relevance for many populations (such as privacy, future use, reuse, stewardship) and can be used as a standard in crafting policies on data acquired about communities or populations (Carroll *et al.* 2020).

423 I work with personal data

The CARE principles are also aligned with privacy laws, which can also place
requirements on the public sharing of personal data. This may be less relevant for
archaeological remains, but can play a role in more recent cases or when your
research is based on interviews such as ethnographic studies. These privacy laws
differ per country and it is important to check which laws apply. If you are based at a
larger institution there are generally experts available that can provide advice.
When following the CARE principles, or privacy laws, it may not always be possible
to make the data publicly available, which could hamper reproducibility. The CARE

to make the data publicly available, which could hamper reproducibility. The CAREprinciples and privacy laws should be prioritised in these cases but this does not

434 mean you should not try to work reproducibly. There are alternative methods to fully

- open data that you could take: restricting data access by providing private repository
- 436 links, providing access to synthetic data (synthetic data is a fake dataset produced to

- 437 have the same qualities as your real dataset and therefore would produce similar
- results using your analysis see Shannon and Walker 2018; for a case study in
- 439 geographic research), or anonymising/generalising datasets by erasing
- 440 personal/location data. Sharing part of your data or a dataset that is very similar to
- the original allows others to understand, evaluate and verify the used methods.

#### 442 I work with sensitive location data

It might be harmful to share certain types of locational data and you should weigh the
risks versus the benefits of sharing these types of data. Freely releasing GIS
coordinates online as part of your dataset could potentially help looters and illegal
excavators find sites (Strupler & Wilkinson 2017). This could lead to destruction of
archaeological sites. Location data can always be omitted from a dataset if you think
this is a potential problem.

449

The biodiversity community has similar potential problems with sharing the location

451 data of endangered plant and animal species. However, the majority of this

452 community feel there is more benefit using open data as its future reuse could lead

to greater conservation opportunities, promote community engagement and reduce

- 454 duplication of survey efforts (Tulloch *et al.* 2018).
- 455 I work with qualitative or theoretical data

456 If your research is more theoretically focused or based on other resources you may

457 not have a dataset to share. Reproducibility may not directly translate to qualitative

data given the unique importance of interpretation and subjective nature of

459 qualitative data collection (Tsai *et al.* 2016). Instead, you can focus on providing

460 information about the context of these resources and make your publications and/or

461 books openly available.

## 462 I do not have the rights to share the data/code

463 When reusing the materials that others have created, or when you are using

464 *proprietary software* or hardware, it is important to check if you have the right to 465 share the resulting data and code. It may not always be possible to share your

results if license restrictions are in place (see Appendix A: 'What about

467 licenses/copyright?'). In these cases you should be as transparent as possible about

468 the procedures or processes followed and about the limitations of making your

469 outputs available. In the long term you can consider moving away from proprietary

software, if possible, towards open source software such as R or Python so that you

471 can make your code publicly available.

### 472 What if people will 'scoop' me?

473 You may wonder what will happen to your data once it is openly available and fear 474 that someone will use the data for their next publication. This is something which has

474 that someone will use the data for their next publication. This is something which has 475 not yet been reported and there are several reasons for this. Generally, when you

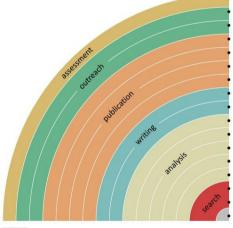
- share your data through a repository, there is a timestamp associated with the work
- 477 (similar to *preprints* or published articles). With *version control* on platforms such
- as GitHub it is even clearer who contributed what to the work as there are
- timestamps and records of all contributions. As you are the expert of the data and/or
- 480 code, it will also be easier for others to collaborate with you instead of trying to
- reinvent the wheel themselves, so it's a good idea to make your contact details
- available to enable collaborators to contact you. Making your data available sets you
- 483 up for these collaborations because your work is more easy to find and having
- 484 access to the data/code facilitates collaboration.

## 485 Where do I start training myself in open science skills and 486 reproducibility?

- 487 Upskilling yourself can be time consuming so take it a step at a time and remember it
  488 does not have to be costly. There are lots of free and open educational resources for
  489 you to use.
- 490
- 491 Start by looking in these places:
- Your own institution: Investigate what courses your own institution offers.
   This could be through your own department, student services, a research
   software engineering group or library services.
- 495
  496
  496
  496
  497
  497 knowledge for open science that can then be applied to your own research.
  498
  498 There are dedicated open science online training platforms that have courses
  499 you can work through at your own speed such as <u>FOSTER</u>, <u>Open Science</u>
  500 MOOC and <u>Open Scholarship Knowledge Base</u>.
- 3. Attend an online course or workshop: This has the benefit of providing you 501 502 with training materials but also an instructor you can ask for help. For 503 computational skills courses, The Carpentries runs lots of different courses on data, library and software skills. There are also many open science focused 504 505 workshops some of which are archaeology focused such as recent efforts by the Association for Environmental Archaeology that ran an open science 506 507 focused conference and a workshop (Karoune et al. 2021) and a workshop on 508 Reproducible Archaeology held at Durham University (Clarke et al. 2021).
- 509 4. Apply to join a training programme: For a more in-depth training experience, you could join an open science training and mentoring 510 511 programme such as Open Life Science or Open Hardware Makers. These programmes are a mix of seminars, hands on training and mentorship to allow 512 you to gain the skills and support to start or complete an open science 513 focused project related to your own research. There have been a number of 514 515 archaeological projects within the Open Life Science programme such as "FAIR Phytoliths" and "Intellectual Property, Indigenous Knowledges, and the 516 Rise of Open Data in Australian Environmental Archaeology". 517

518	5.	Join a community or association - There are a number of archaeological
519		associations focused on this way of working such as Computer Applications
520		and Quantitative Methods in Archaeology. There are also online communities
521		such as <u>Rchaeology</u> ( <u>https://rchaeology.github.io/</u> ). The Software
522		Sustainability Institute (SSI) is a large community of Research Software
523		Engineers and researchers that use software. They run a fellowship
524		programme for those using computational methods in their research and also
525		offer lots of great resources for those wanting to learn computational skills.
526		Examples of SSI blogs for beginner codes are: Resources for using
527		spreadsheets in research and moving to other tools and Training resources
528		for researchers who want to code.
529		
530	More	free educational resources:
530 531	More <sup>∙</sup>	free educational resources: Teaching Reproducible Collaborative Data Analysis to Undergraduates Using
	More <sup>∙</sup>	
531	More •	Teaching Reproducible Collaborative Data Analysis to Undergraduates Using
531 532	More •	Teaching Reproducible Collaborative Data Analysis to Undergraduates Using Compendia <a href="https://osf.io/zpcn4/">https://osf.io/zpcn4/</a>
531 532 533	More •	Teaching Reproducible Collaborative Data Analysis to Undergraduates Using Compendia <u>https://osf.io/zpcn4/</u> Introduction to R Programming for Historical Archaeologists
531 532 533 534	More •	Teaching Reproducible Collaborative Data Analysis to Undergraduates Using Compendia <u>https://osf.io/zpcn4/</u> <u>Introduction to R Programming for Historical Archaeologists</u> ( <u>https://github.com/DAACS-Research-Consortium/DAACS-Open-</u>
531 532 533 534 535	•	Teaching Reproducible Collaborative Data Analysis to Undergraduates Using Compendia <u>https://osf.io/zpcn4/</u> <u>Introduction to R Programming for Historical Archaeologists</u> ( <u>https://github.com/DAACS-Research-Consortium/DAACS-Open-AcademyThe</u> )
531 532 533 534 535 536	•	Teaching Reproducible Collaborative Data Analysis to Undergraduates Using Compendia <u>https://osf.io/zpcn4/</u> Introduction to R Programming for Historical Archaeologists ( <u>https://github.com/DAACS-Research-Consortium/DAACS-Open-AcademyThe)</u> Tidyverse for Archaeologists - A Guide for Beginners
531 532 533 534 535 536 537	•	Teaching Reproducible Collaborative Data Analysis to Undergraduates Using Compendia <u>https://osf.io/zpcn4/</u> <u>Introduction to R Programming for Historical Archaeologists</u> ( <u>https://github.com/DAACS-Research-Consortium/DAACS-Open-AcademyThe)</u> <u>Tidyverse for Archaeologists - A Guide for Beginners</u> There are also many free e-books on R - such as <u>Big Book of R</u> and <u>R for</u>
531 532 533 534 535 536 537 538	•	Teaching Reproducible Collaborative Data Analysis to Undergraduates Using Compendia <u>https://osf.io/zpcn4/</u> Introduction to R Programming for Historical Archaeologists ( <u>https://github.com/DAACS-Research-Consortium/DAACS-Open-</u> <u>AcademyThe</u> ) <u>Tidyverse for Archaeologists - A Guide for Beginners</u> There are also many free e-books on R - such as <u>Big Book of R</u> and <u>R for</u> <u>Data Science</u> .

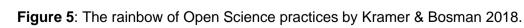
## You can make your workflow more open by ...



adding alternative evaluation, e.g. with altmetrics communicating through social media, e.g. Twitter sharing posters & presentations, e.g. at FigShare using open licenses, e.g. CCO or CC-BY publishing open access, 'green' or 'gold' using open peer review, e.g. at journals or PubPeer sharing preprints, e.g. at OSF, arXiv or bioRxiv using actionable formats, e.g. with Jupyter or CoCalc open XML-drafting, e.g. at Overleaf or Authorea sharing protocols & workfl., e.g. at Protocols.io sharing notebooks, e.g. at OpenNotebookScience sharing code, e.g. at GitHub with GNU/MIT license sharing data, e.g. at Dryad, Zenodo or Dataverse pre-registering, e.g. at OSF or AsPredicted commenting openly, e.g. with Hypothes.is using shared reference libraries, e.g. with Zotero sharing (grant) proposals, e.g. at RIO



Bianca Kramer & Jeroen Bosman <u>https://101innovations.wordpress.com</u>



543 544

542

545 You could take a look at the rainbow of open science practices to get some ideas

546 (Kramer & Bosman 2018, **Figure 5**).

## 548 Conclusions

We hope we have motivated you to start your reproducibility journey and we have 549 550 also managed to remove some barriers that previously prevented you from starting. 551 Remember that you do not have to start with a fully computational reproducible workflow as done in the executable research compendium. The most important thing 552 is to start making your materials available in a transparent manner, which can be 553 554 achieved by transparent recording and documentation. Each time you have obtained more experience with making your research available in a more transparent way, 555 556 you can then take a further step to improve the computational reproducibility of your work. 557

558 559

## 560 Data and Code availability statement

561 There is no new data or code used for this article.

#### 562 Conflict of Interest

- 563 Emma is on the managing board of Peer Community in Archaeology. Esther is the
- 564 Secretary General and Open Research Ambassador of IsoArcH.

#### 565 Acknowledgements

566 Thanks to *The Turing Way* community. Many thanks to Yo Yehudi for her work on 567 indexing references on data science and to Ben Marwick for his list of reproducible 568 archaeological articles. Thank you to Bjorn Bartholdy and Celine Kerfant for 569 comments on the drafts of this article.

- 570
- 571 Emma's FAIR Phytolith Project is funded through EOSC-Life from the European
- 572 Union's Horizon 2020 research and innovation programme under grant agreement 573 No 824087.

### 574 **References**

- 575 Borer, E.T. et al. (2009) 'Some Simple Guidelines for Effective Data Management',
- 576 Bulletin of the Ecological Society of America, 90(2), pp. 205–214. doi:<u>10.1890/0012-</u>
- 577 <u>9623-90.2.205</u>.
- 578 Briney, K., Coates, H. and Goben, A. (2020) 'Foundational Practices of Research
- 579 Data Management', *Research Ideas and Outcomes*, 6, p. e56508.
- 580 doi:<u>10.3897/rio.6.e56508</u>.

- 581 Broman, K.W. and Woo, K.H. (2018) 'Data Organization in Spreadsheets', *The*582 *American Statistician*, 72(1), pp. 2–10. doi:<u>10.1080/00031305.2017.1375989</u>.
- Brown, S. and et al. (2021) *Identifying ZooMS Spectra (mammals) using mMass v1*.
  preprint. doi:10.17504/protocols.io.bzscp6aw.
- 585 Buchanan, E.M. *et al.* (2021) 'Getting Started Creating Data Dictionaries: How to
- 586 Create a Shareable Data Set', *Advances in Methods and Practices in Psychological* 587 *Science*, 4(1), p. 251524592092800. doi:<u>10.1177/2515245920928007</u>.
- 588 Carney, M. and Davies, B. (2020) 'Agent-Based Modeling, Scientific Reproducibility,
- 589 and Taphonomy: A Successful Model Implementation Case Study', *Journal of*
- 590 Computer Applications in Archaeology, 3(1), pp. 182–196. doi:10.5334/jcaa.52.
- 591 Carroll, S.R. *et al.* (2020) 'The CARE Principles for Indigenous Data Governance',
  592 Data Science Journal, 19, p. 43. doi:<u>10.5334/dsj-2020-043</u>.
- 593 Carroll, S.R. *et al.* (2021) 'Operationalizing the CARE and FAIR Principles for
- Indigenous data futures', *Scientific Data*, 8(1), p. 108. doi:<u>10.1038/s41597-021-</u>
  <u>00892-0</u>.
- Cerasoni, J.N. (2021a) 'Vectorial application for the illustration of archaeological lithic
  artefacts using the "Stone Tools Illustrations with Vector Art" (STIVA) Method', *PLOS*
- 598 ONE. Edited by P.F. Biehl, 16(5), p. e0251466. doi:<u>10.1371/journal.pone.0251466</u>.
- 599 Cerasoni, J.N. (2021b) 'Stone Tools Illustrations with Vector Art: The
- 600 'STIVA' Method v2'. doi:<u>10.17504/protocols.io.bubqnsmw</u>.
- 601 Christensen, G. et al. (2019) 'A study of the impact of data sharing on article citations
- using journal policies as a natural experiment', *PLOS ONE*. Edited by F. Naudet,
- 603 14(12), p. e0225883. doi:<u>10.1371/journal.pone.0225883</u>.
- 604 Clarke, Alison *et al.* (2021) 'Reproducible Research in Archaeology'.
  605 doi:<u>10.5281/ZENODO.5615561</u>.
- 606 Colavizza, G. et al. (2020) 'The citation advantage of linking publications to research
- 607 data', *PLOS ONE*. Edited by J.M. Wicherts, 15(4), p. e0230416.
- 608 doi:<u>10.1371/journal.pone.0230416</u>.
- Daniel, G.E. (2021) 'Archaeology', *Encyclopedia Britannia*. Available at:
- 610 <u>https://www.britannica.com/science/archaeology</u> (Accessed: 1 January 2022).

- 611 Earnaud et al. (2022) earnaud/MetaShARK-v2: Winter production 2022. Zenodo.
- 612 doi:<u>10.5281/ZENODO.3648148</u>.
- Ebersole, C.R., Axt, J.R. and Nosek, B.A. (2016) 'Scientists' Reputations Are Based
- on Getting It Right, Not Being Right', *PLOS Biology*, 14(5), p. e1002460.
- 615 doi:<u>10.1371/journal.pbio.1002460</u>.
- 616 FAIRsharing Team (1987) 'FAIRsharing record for: Thesaurus of Geographic
- 617 Names'. FAIRsharing. doi:<u>10.25504/FAIRSHARING.1413B5</u>.
- 618 FAIRsharing Team (2018a) 'FAIRsharing record for: Art and Archaeology
- 619 Vocabulary'. FAIRsharing. doi:<u>10.25504/FAIRSHARING.NIVBZ9</u>.
- 620 FAIRsharing Team (2018b) 'FAIRsharing record for: FISH Archaeological Sciences
- 621 Thesaurus'. FAIRsharing. doi:<u>10.25504/FAIRSHARING.4YRCBC</u>.
- 622 FAIRsharing Team (2018c) 'FAIRsharing record for: Monument Inventory DAta
- 623 Standard Heritage'. FAIRsharing. doi:<u>10.25504/FAIRSHARING.Q0HGQ</u>.
- FAIRsharing Team (2022) 'FAIRsharing record for: CARARE Metadata Schema'.
  FAIRsharing. doi:10.25504/FAIRSHARING.BA7C93.
- 626 Falcucci, A. (2022) MicroStone: Exploring the capabilities of the Artec Micro in
- 627 scanning stone tools v1. preprint. doi:<u>10.17504/protocols.io.81wgb6781lpk/v1</u>.
- 628 Fitzpatrick, K. (2020) 'Not All Networks: Toward Open, Sustainable Research
- 629 Communities', in Eve, M.P. and Gray, J. (eds) *Reassembling Scholarly*
- 630 Communications: Histories, Infrastructures, and Global Politics of Open Access. The
- 631 MIT Press, p. 0. doi:<u>10.7551/mitpress/11885.003.0035</u>.
- 632 Fuchs, S. and Kuusniemi, M.E. (2018) 'Making a research project understandable -
- 633 Guide for data documentation'. Zenodo. Available at:
- 634 <u>https://doi.org/10.5281/zenodo.1914401</u>.
- Gibson, Sarah (2021) 'From Zero to Binder'. doi:<u>10.5281/ZENODO.5767616</u>.
- 636 Göldner, D., Alexandros Karakostis, F. and Falcucci, A. (2022) StyroStone: A
- 637 protocol for scanning and extracting three-dimensional meshes of stone artefacts
- 638 *using Micro-CT scanners v2.* preprint. doi:<u>10.17504/protocols.io.4r3l24d9qg1y/v2</u>.

- 639 Graham, S. and Huffer, D. (2020) 'Reproducibility, Replicability, and Revisiting the
- 640 Insta-Dead and the Human Remains Trade', Internet Archaeology [Preprint].
- 641 doi:<u>10.11141/ia.55.11</u>.
- de Haas, T. and van Leusen, M. (2020) 'FAIR survey: Improving documentation and
- archiving practices in archaeological field survey through CIDOC CRM.', *Fasti Online*
- 644 Documents and Research, 12. Available at:
- 645 <u>https://research.rug.nl/en/publications/fair-survey-improving-documentation-and-</u>
- 646 <u>archiving-practices-in-ar</u>.
- Harris, E.C. (2006) 'Archaeology and the Ethics of Scientific Destruction', in Archer,
- 648 S.N. and Bartoy, K.M. (eds) *Between Dirt and Discussion*. Boston, MA: Springer US,
- 649 pp. 141–150. doi:<u>10.1007/978-0-387-34219-1\_7</u>.
- Hart, E.M. et al. (2016) 'Ten Simple Rules for Digital Data Storage', PLOS
- 651 *Computational Biology*. Edited by S. Markel, 12(10), p. e1005097.
- 652 doi:<u>10.1371/journal.pcbi.1005097</u>.
- 653 Hrynaszkiewicz, I. (2019) 'Publishers' Responsibilities in Promoting Data Quality and
- Reproducibility', in Bespalov, A., Michel, M.C., and Steckler, T. (eds) *Good Research*
- 655 *Practice in Non-Clinical Pharmacology and Biomedicine*. Cham: Springer
- 656 International Publishing (Handbook of Experimental Pharmacology), pp. 319–348.
- 657 doi:<u>10.1007/164\_2019\_290</u>.
- 658 Kansa, E. and Kansa, S.W. (2021) 'Digital Data and Data Literacy in Archaeology
- Now and in the New Decade', *Advances in Archaeological Practice*, 9(1), pp. 81–85.
  doi:<u>10.1017/aap.2020.55</u>.
- Kansa, E., Kansa, S.W. and Goldstein, L. (2013) 'On Ethics, Sustainability, and
- 662 Open Access in Archaeology', *The SAA Archaeological Record*, 13(4), pp. 15–22.
- 663 Karoune, E. (2021) 'Research compendium for Assessing open science practices in
- 664 phytolith research 2021'. Open Science Framework. Available at:
- 665 <u>https://doi.org/10.17605/OSF.IO/9WA2F</u>.
- Karoune, E. (2022) 'Assessing Open Science Practices in Phytolith Research', *Open Quaternary*, 8, p. 3. doi:<u>10.5334/oq.88</u>.
- Karoune, Emma *et al.* (2021) 'Open Science Skills Workshop for the Association for
  Environmental Archaeology'. doi:<u>10.5281/ZENODO.5717154</u>.

- Kim, M. et al. (2018) 'Data Scientists in Software Teams: State of the Art and
- 671 Challenges', *IEEE Transactions on Software Engineering*, 44(11), pp. 1024–1038.
- 672 doi:<u>10.1109/TSE.2017.2754374</u>.
- 673 Krafczyk, M.S. *et al.* (2021) 'Learning from reproducing computational results:
- 674 introducing three principles and the *Reproduction Package'*, *Philosophical*
- 675 Transactions of the Royal Society A: Mathematical, Physical and Engineering
- 676 *Sciences*, 379(2197), p. rsta.2020.0069, 20200069. doi:<u>10.1098/rsta.2020.0069</u>.
- Kramer, B. and Bosman, J. (2018) 'Rainbow Of Open Science Practices'.
  doi:<u>10.5281/ZENODO.1147025</u>.
- 679 Krystalli, A. (2021) Reproducible research data and project management in R.
- 680 Available at: <u>https://annakrystalli.me/rrresearchACCE20/</u>.
- 681 Kwon, D. (2022) 'ResearchGate dealt a blow in copyright lawsuit', Nature,
- 682 603(7901), pp. 375–376. doi:<u>10.1038/d41586-022-00513-9</u>.
- Lamprecht, A.-L. *et al.* (2020) 'Towards FAIR principles for research software', *Data Science*. Edited by P. Groth, P. Groth, and M. Dumontier, 3(1), pp. 37–59.
  doi:10.3233/DS-190026.
- Langham-Putrow, A., Bakker, C. and Riegelman, A. (2021) 'Is the open access

687 citation advantage real? A systematic review of the citation of open access and

subscription-based articles', *PLOS ONE*. Edited by S. Lozano, 16(6), p. e0253129.

- 689 doi:<u>10.1371/journal.pone.0253129</u>.
- Markowetz, F. (2015) 'Five selfish reasons to work reproducibly', *Genome Biology*,
  16(1), p. 274. doi:10.1186/s13059-015-0850-7.
- 692 Marwick, B. (2017) 'Computational Reproducibility in Archaeological Research: Basic
- 693 Principles and a Case Study of Their Implementation', *Journal of Archaeological*
- 694 *Method and Theory*, 24(2), pp. 424–450. doi:<u>10.1007/s10816-015-9272-9</u>.
- 695 Marwick, B. et al. (2020) 'How to Use Replication Assignments for Teaching Integrity
- in Empirical Archaeology', *Advances in Archaeological Practice*, 8(1), pp. 78–86.
  doi:<u>10.1017/aap.2019.38</u>.
- Marwick, B., Boettiger, C. and Mullen, L. (2018) 'Packaging Data Analytical Work
- Reproducibly Using R (and Friends)', *The American Statistician*, 72(1), pp. 80–88.
  doi:10.1080/00031305.2017.1375986.

- 701 Marwick, B. and et al. (2017) 'Open Science in Archaeology', The SAA
- 702 Archaeological Record, 17(4), pp. 8–14.
- 703 Marwick, B., Pham, T.S. and Ko, M.S. (2020) 'Over-research and ethics dumping in
- 704 international archaeology | Nghiên cứu mang tính lối mòn và sự tha hóa về mặt đạo
- 705 đức trong khảo cổ học quốc tế | ိုင်ငံတကာေရူးေဟာင်းသုေတသနပညာရပ်မှ
- 706 မဆီေလုဂ်ေသာ သုေတသနများုင့် မသင့်ေလုဂ်ေသာ ကျင့်ဝတ်များ', SPAFA Journal,
- 707 4. doi:<u>10.26721/spafajournal.v4i0.625</u>.
- 708 Matzig, D.N. (2021) *outlineR: Artefact Processing and Extraction Protocol v1*.
- 709 preprint. doi:<u>10.17504/protocols.io.bygaptse</u>.
- 710 Navarro, D. (2021) 'Project structure part 1'. Available at:
- 711 <u>https://www.youtube.com/watch?v=u6MiDFvAs9w&list=PLRPB0ZzEYegPiBteC2dRn</u>
- 712 <u>95TX9YefYFyy&index=3</u>.
- 713 Nüst, D. and Pebesma, E. (2021) 'Practical Reproducibility in Geography and
- Geosciences', Annals of the American Association of Geographers, 111(5), pp.
- 715 1300–1310. doi:<u>10.1080/24694452.2020.1806028</u>.
- Orfanou, E. *et al.* (2020) 'Minimally-invasive sampling of pars petrosa (os temporale)
  for ancient DNA extraction v2'. doi: <u>10.17504/protocols.io.bqd8ms9w</u>.
- Peng, R.D. (2011) 'Reproducible Research in Computational Science', *Science*,
  334(6060), pp. 1226–1227. doi:10.1126/science.1213847.
- 720 Perez-Riverol, Y. et al. (2016) 'Ten Simple Rules for Taking Advantage of Git and
- GitHub', *PLOS Computational Biology*. Edited by S. Markel, 12(7), p. e1004947.
- 722 doi:<u>10.1371/journal.pcbi.1004947</u>.
- Piwowar, H.A., Day, R.S. and Fridsma, D.B. (2007) 'Sharing Detailed Research Data
- 724 Is Associated with Increased Citation Rate', *PLoS ONE*. Edited by J. Ioannidis, 2(3),
- p. e308. doi:<u>10.1371/journal.pone.0000308</u>.
- Piwowar, H.A. and Vision, T.J. (2013) 'Data reuse and the open data citation
- 727 advantage', *PeerJ*, 1, p. e175. doi:<u>10.7717/peerj.175</u>.
- 728 Plomp, E. (2021a) 'Neodymium isotopes in modern human dental enamel: An
- exploratory dataset for human provenancing', *Data in Brief*, 38, p. 107375.
- 730 doi:<u>10.1016/j.dib.2021.107375</u>.

- Plomp, E. (2021b) 'Neodymium isotopes in modern human dental enamel: an
  exploratory dataset'. IsoArcH. doi:10.48530/ISOARCH.2021.011.
- Plomp, E. and Peterson, J.C. (2021) *EstherPlomp/Figures-Nd-data*. Zenodo.
  doi:10.5281/ZENODO.5150521.
- 735 Plomp, E. Smeets, R., Koornneef, J. and Davies, G. (2019) 'Chromatographic
- 736 separation of neodymium isotopes in human dental enamel for Thermal Ionisation
- 737 Mass Spectrometry (TIMS) analysis v1'. doi:<u>10.17504/protocols.io.xzmfp46</u>.
- 738 Plomp, E., Smeets, R. and Davies, G. (2020) 'Chromatographic separation of
- 739 strontium isotopes in human dental enamel for Thermal Ionisation Mass
- 740 Spectrometry (TIMS) analysis v1'. doi:<u>10.17504/protocols.io.37dgri6</u>.
- Ram, K. (2019) 'A guide to making your data analysis more reproducible.' *Rstudio*
- 742 *Conference 2019.* Available at: <u>https://github.com/karthik/rstudio2019</u> (Accessed: 1
- 743 May 2022).
- Reimer, C.B. et al. (2019) 'Open Up the Mission Statement of the Control of
- 745 Impulsive Action (Ctrl-ImpAct) Lab on Open Science', *Psychologica Belgica*, 59(1),
  746 p. 321. doi:<u>10.5334/pb.494</u>.
- Ross, S.A. and Ballsun-Stanton, B. (2021) *Introducing Preregistration of Research Design to Archaeology*. preprint. SocArXiv. doi:<u>10.31235/osf.io/sbwcq</u>.
- Sabin, S. and A Fellows Yates, J. (2020) 'Dental Calculus Field-Sampling Protocol
  (Sabin version) v2'. doi:<u>10.17504/protocols.io.bqecmtaw</u>.
- 751 Salesse, K. et al. (2018) 'IsoArcH.eu: An open-access and collaborative isotope
- 752 database for bioarchaeological samples from the Graeco-Roman world and its
- margins', *Journal of Archaeological Science: Reports*, 19, pp. 1050–1055.
- 754 doi:<u>10.1016/j.jasrep.2017.07.030</u>.
- 755 Sandve, G.K. *et al.* (2013) 'Ten Simple Rules for Reproducible Computational
- Research', *PLoS Computational Biology*. Edited by P.E. Bourne, 9(10), p. e1003285.
- 757 doi:<u>10.1371/journal.pcbi.1003285</u>.
- 758 Schönbrodt, Felix (2022) 'Academic job offers that mentioned open science'.
- 759 doi:<u>10.17605/OSF.IO/7JBNT</u>.

- 760 Shannon, J. and Walker, K. (2018) 'Opening GIScience: A process-based approach',
- *International Journal of Geographical Information Science*, 32(10), pp. 1911–1926.
  doi:10.1080/13658816.2018.1464167.
- 762 doi.<u>10.1060/13656616.2016.1464167</u>.
- 763 Somer, J. (2018) 'The Scientific Paper is Obsolete', The Atlantic, 5 April. Available
- 764 at: <u>https://www.theatlantic.com/science/archive/2018/04/the-scientific-paper-is-</u>
   765 <u>obsolete/556676/</u>.
- Stark, P.B. (2018) 'Before reproducibility must come preproducibility', *Nature*,
  557(7707), pp. 613–613. doi:10.1038/d41586-018-05256-0.
- Strand, J.F. (2021) *Error Tight: Exercises for Lab Groups to Prevent Research Mistakes*. preprint. PsyArXiv. doi:10.31234/osf.io/rsn5y.
- 770 Strupler, N. (2021) 'Re-discovering Archaeological Discoveries. Experiments with
- reproducing archaeological survey analysis', *Internet Archaeology* [Preprint].
- 772 doi:<u>10.11141/ia.56.6</u>.
- 573 Strupler, N. and Wilkinson, T.C. (2017) 'Reproducibility in the Field: Transparency,
- 774 Version Control and Collaboration on the Project Panormos Survey', *Open*
- 775 Archaeology, 3(1). doi:<u>10.1515/opar-2017-0019</u>.
- Tang, Y., Niccolo Cerasoni, J. and Yuko Hallett, E. (2022) High Resolution
- 777 "DIY" Photogrammetry 'HRP' Protocol v2. preprint.
- 778 doi:<u>10.17504/protocols.io.b53xq8pn</u>.
- 779 Thaler, U. and Gneisinger, W. (2021) Workflow for wooden contact samples in use-
- 780 wear experiments with bronze axe replicas (MAP-protocol\_B) v1. preprint.
- 781 doi:10.17504/protocols.io.bv2gn8bw.
- The Turing Way Community (2021) *The Turing Way: A handbook for reproducible, ethical and collaborative research.* Zenodo. doi:<u>10.5281/ZENODO.6533831</u>.
- Tsai, A.C. *et al.* (2016) 'Promises and pitfalls of data sharing in qualitative research', *Social Science & Medicine*, 169, pp. 191–198. doi:10.1016/j.socscimed.2016.08.004.
- Tulloch, A.I.T. *et al.* (2018) 'A decision tree for assessing the risks and benefits of
- publishing biodiversity data', *Nature Ecology & Evolution*, 2(8), pp. 1209–1217.
- 788 doi:<u>10.1038/s41559-018-0608-1</u>.

- 789 Turner, T.R. and Mulligan, C.J. (2019) 'Data sharing in biological anthropology:
- Guiding principles and best practices', American Journal of Physical Anthropology,
- 791 170(1), pp. 3–4. doi:<u>10.1002/ajpa.23909</u>.
- 792 UNESCO (2021) 'UNESCO Recommendation on Open Science'. Available at:
- 793 <u>https://unesdoc.unesco.org/ark:/48223/pf0000379949.locale=en</u>.
- Wang, L.-Y. and Marwick, B. (2020) 'Standardization of ceramic shape: A case study
- of Iron Age pottery from northeastern Taiwan', *Journal of Archaeological Science:*
- 796 *Reports*, 33, p. 102554. doi:<u>10.1016/j.jasrep.2020.102554</u>.
- 797 Warinner, C., Velsko, I. and A Fellows Yates, J. (2020) 'Dental Calculus Field-
- 798 Sampling Protocol (Warinner Version) v1'. doi:<u>10.17504/protocols.io.7hphj5n</u>.
- Wickham, H. (2014) 'Tidy Data', *Journal of Statistical Software*, 59(10).
  doi:<u>10.18637/jss.v059.i10</u>.
- 801 Wilkin, S. *et al.* (2021) 'SP3 (Single-Pot, Solid-Phase, Sample-Preparation) Protein
- 802 Extraction for Dental Calculus v1'. doi:<u>10.17504/protocols.io.bfgrjjv6</u>.
- 803 Wilkinson, M.D. et al. (2016) 'The FAIR Guiding Principles for scientific data
- management and stewardship', *Scientific Data*, 3(1), p. 160018.
- 805 doi:<u>10.1038/sdata.2016.18</u>.
- Ye, H. (2020) 'Data Organization in Spreadsheets'. doi: <u>10.5281/ZENODO.3892183</u>.

808

#### 810 Glossary of terms used in this paper (some definitions are adapted from <u>*The*</u> 811 Turing Way Glossary):

- 812
- Binder The Binder Project is a software project to package and share
   interactive, reproducible environments. A *Binder* or "Binder-ready repository"
   is a code repository that contains both code and content to run, and
   configuration files for the environment needed to run it.
- Computational environment Features of a computer which can impact the
   behaviour of work done on it, such as its operating system, what software it
   has installed, and what versions of software packages are installed.
- **Container** A container is a standard unit of software that packages up code and all its dependencies so the application runs quickly and reliably from one computing environment to another.
- Data availability statement A data availability statement (also sometimes called a 'data access statement') tells the reader where the research data associated with a paper is available, and under what conditions the data can be accessed. They also include links using a DOI (where applicable) to the data set, code and other documentation.
- 828 Digital Object Identifier - A digital object identifier (DOI) is a persistent identifier or handle used to identify objects uniquely, standardized by the 829 International Organization for Standardization (ISO). An implementation of the 830 831 Handle System, DOIs are in wide use mainly to identify academic, professional, and government information, such as journal articles, research 832 reports, data sets, and official publications. However, they also have been 833 834 used to identify other types of information resources, such as commercial videos. 835
- Generalisable Combining replicable and robust findings allow us to form generalisable results. Note that running an analysis on a different software implementation and with a different dataset does not provide generalised results. There will be many more steps to know how well the work applies to all the different aspects of the research question. Generalisation is an important step towards understanding that the result is not dependent on a particular dataset nor a particular version of the analysis pipeline.
- Gold open access the publisher makes all articles and related content
   available for free immediately on the journal's website. In such publications,
   articles are licensed for sharing and reuse via creative commons licenses or
   similar. An article processing charge (APC) is paid by the authors.
- Green open access Independently from publication by a publisher, the
   author posts the work to a website controlled by the author, the research
   institution that funded or hosted the work, or to an independent central open
   repository, where people can download the work without paying. This can be
   a pre-print (version of article prior to peer preview) or post-print (version that
   has been peer reviewed). This is free for the author.

- Metadata the data/information about the data. This can include information about who collected the data and when, and also the methods used for data collection.
- Paradata Paradata of a data set or survey are data about the process by
   which the data were collected.
- Persistent Identifier A long-lived method for identifying a resource that is
   unique, and widely understandable by a community. This includes ORCIDs as
   an identifier of researchers and digital object identifiers (DOI) as identifiers of
   research objects.
- Postprint is the version of an article that incorporated changes from the
   peer review process, but does not yet have publication formatting or layout
   applied. It is usually uploaded by the authors to a public or institutional server
   where it is available openly.
- Preprint is a version of an article that precedes formal peer review and
   publication in a peer-reviewed journal. Like postprints, authors generally
   upload this version of the article themselves using a public/institutional server
   where it is available openly.
- Preregistration is the practice of registering the research design of the
   research project before it is conducted. This includes details of hypotheses,
   methods and proposed analysis steps. For more details see the <u>Wikipedia</u>
   page on preregistration.
- Proprietary software is software that requires a paid license to be able to
   use it and it is closed-source (the code behind the software and the code that
   you produce in your analysis is not available to see).
- Python is a high-level, interpreted, general-purpose programming language.
   Its design philosophy emphasises code readability with the use of significant
   indentation.
- **R** is a programming language for statistical computing and graphics
   supported by the R Core Team and the R Foundation for Statistical
   Computing.

- Registered report is a type of publication that is written before the research is conducted and includes the research question/s, methodology and proposed analysis steps. It is then peer reviewed prior to data collection.
  - **Replicable/Replication** A result is replicable when the same analysis performed on different datasets produces qualitatively similar answers.
- Repository A long-lived place on the internet where resources (be they data, software, publications or anything else) can be stored and accessed.
   This keyword is often shortened to 'repo'.
- Reproducible A result is reproducible when the same analysis steps
   performed on the same dataset consistently produces the same answer.
- Reproducible workflow a transparent record of the research that includes data, methods, and analysis to allow other researchers to review, reproduce and replicate the study.

- Robust A result is robust when the same dataset is subjected to different analysis workflows to answer the same research question and a qualitatively similar or identical answer is produced. Robust results show that the work is not dependent on the specificities of the programming language chosen to perform the analysis.
   Version Control - is a systematic approach to record changes made in a file.
- Version Control is a systematic approach to record changes made in a file,
   or set of files, over time.

## Appendix A: Frequently asked questions about reproducible research in archaeology

908 You probably have many questions about different aspects of reproducible research. 909 Therefore, we want to discuss the most frequently asked questions that we hear from archaeologists about reproducibility to try to remove barriers and help you make 910 progress along your reproducible research journey. The easiest way to use this 911 912 Appendix is to go to the question that is currently on your mind: 913 How do I share data to make it more accessible to others? 914 -How do I clean up the data and code before sharing this publicly? 915 -916 How do I share my research methods more openly? -What is metadata? 917 -What about licenses/copyright? 918 -Isn't reproducible archaeology more expensive? 919 What if people misinterpret my data or find a mistake? 920 -921 Is archaeology suitable for preregistration? -My supervisor won't let me work reproducibility, how do I convince them? 922 -Will reproducible research be taken into account when looking for a next job? 923 -Do platforms like SciHub, ResearchGate, Academia.edu count as Open 924 Access? 925 926

## 927 How do I share data to make it more accessible to others?

To make your data accessible and reusable you should share your data according to
the FAIR principles. The FAIR principles (Wilkinson *et al.* 2016; Lamprecht et al.
2020) facilitate the reproducibility of the research undertaken. The principles
recommend that scientific data and software are:

- 'Findable' thanks to their *persistent identifier* that is assigned to the dataset
   via a data repository or through a data article.
- 'Accessible' so that the data and metadata can be examined. Note that for
   data to be Accessible it does not necessarily need to be open: if only the
   metadata about the dataset is available, the data is still considered to follow
   the FAIR principles.
- Interoperable' so that data can be analysed and integrated with other data
   through the use of common vocabulary and formats.
- **'R**eusable' data is appropriately documented and licensed. A license defines
   what others may or may not do with your data. Open licenses, such as those
   of the <u>Creative Commons</u> or the <u>Open Data Commons</u>, allow others to reuse
   the data without limiting restrictions (see for more detail: <u>What about</u>
   <u>licenses/copyright</u> below).
- 945



Figure S1: The FAIR principles. The Turing Way project illustration by Scriberia. Used under
a CC-BY 4.0 licence. DOI: <u>10.5281/zenodo.3332807</u>.

949

When choosing where to disseminate your data or code you can choose between 950 two routes: 1) choose one platform or 2) use multiple platforms based on their 951 different functionalities and link the persistent identifiers in the documentation. For 952 953 example, you could share your data and code on Zenodo and your research protocol 954 on protocols.io. Both Zenodo and protocols.io allow you to add the persistent identifiers to other research outputs in the metadata, making it easy for others to find 955 956 the related outputs. Note that it is not recommended to share the same outputs multiple times on different platforms, as it will be difficult for reusers to interpret which 957 958 version they should use and cite. 959

## 960 How do I clean up the data and code before sharing this publicly?

Before you share your data or code you want to make sure that the dataset is complete and that variables are explained (**Figure S2**). Similarly, for code it will be needed to remove unnecessary parts and make sure functions and variables are adequately documented.



Figure S2: Cleaning up your data and code using research Data Management practices is
recommended before sharing your data and code. The Turing Way project illustration by
Scriberia. Used under a CC-BY 4.0 licence. DOI: <u>10.5281/zenodo.3332807</u>.

970

For both data and code, it can help to have a colleague or collaborator review your
work (see Reimer *et al.* 2019 for an example on how to set this up). They can
provide you with feedback on the readability and completeness, and reproduce your
results. Any feedback on where your collaborators get stuck or struggle will benefit
the outputs that you will eventually share with a wider public.

976

There are several resources that delve deeper in how you can structure and
document your data (Borer *et al.* 2009; Briney *et al.* 2020; Hart *et al.* 2016; Fuchs
and Kuusniemi 2018) or code (Sandve *et al.* 2013; Ram 2019). Some of them go
deeper into the specifics of a programming language, such as R (Wickham 2014;
Krystalli 2021; Navarro 2021).

982

It can be helpful to have a folder structure set up and explained in a README file if
your dataset/code is very complex. For folder structure examples, see templates set
up by <u>Nikola Vukovic</u>, <u>Chelsea Beck</u> and <u>Barbara Vreede</u>. You can structure folders
based on the person that has generated the data/folder, chronologically (month,
year, sessions), per project, or based on analysis method/equipment/type of data.

In data management it is important to stay consistent, avoid leaving empty values
 (use NA instead) as it is not always clear what an empty cell actually means (no

value, a value of zero, not measured?). If you use consistent file naming it is easier

- 992 for you to find your files (see Jenny Bryan's work and Caltech's guide). For example,
- you can include the date in the format YYYMMDD in your file name so that your files

994 order chronologically. This also makes it easier to see if you have any duplicate files. 995 In spreadsheets, put as little information as possible in a single cell and only one 996 observation per row (Broman and Woo 2018). You can share additional information in a README file or in a data dictionary (Buchanan et al. 2021) or code book that 997 998 describes the spreadsheet and any cleaning steps you took. In your data, avoid 999 formatting to describe the data (colours, font, bolding). Instead, add additional cells for the information that this formatting should be conveying. You can also use data 1000 1001 validation to avoid errors. Excel and OpenRefine have several options that you can use. For more spreadsheet tips see the Carpentries curriculum on spreadsheets for 1002 ecologists and social scientists, Hao Ye's work (Ye 2020) and information on The 1003 Turing Wav. 1004

1005

1006 To manage your code it can be helpful to use Git/GitHub to keep better track of any 1007 modifications made (and by whom) (Perez-Riverol et al. 2016). If you share your 1008 research software from the start you will also structure it differently and more readable to others than you would if you would if you kept it closed. For software it 1009 1010 should be clear what language and environment you are using, and if there are any 1011 dependencies and/or packages needed to process the data in a similar fashion as 1012 the analysis conducted for the study. See 'Make sure that your code is in a sharable state' and Krafczyk et al. (2021, p5-11) for more details about how to ensure your 1013 1014 code is ready to be shared.

1015

Add a README file to your dataset or your software repository. README text files should describe the methods used for data collection and analysis and include data/software-specific information (parameters, variables, column headings, symbols used, etc.). See <u>Make a README</u> for more information on why README files are important and how you can set up your own. You can use README files from existing projects and datasets as examples or inspiration (for <u>example for data</u> and a <u>general</u> and <u>archaeological example</u> for code).

1023

## 1024 How do I share my research methods more openly?

1025 Research methods are the processes that generate research data. Using different 1026 methods, or adapting certain steps of a procedure, can affect the resulting research data. To increase the reproducibility of your work it is therefore crucial to make 1027 1028 methods more openly available. Methods can include wet lab protocols, software 1029 analyses, strategies for surveys (see Strupler & Wilkinson 2017) and may involve various types of equipment. Methods shared on platforms such as protocols.io can 1030 facilitate reuse of the data or the method you used, as these platforms allow anyone 1031 1032 to set up a copy of the method (forking).

1033

1034 Examples are

1035 Article by Cerasoni (2021a) and accompanying protocol (Cerasoni 2021b) on 1036 stone tool illustrations and Matzig (2021) on an R-package for artefact 1037 processing. • Protocol by Thaler and Gneisinger (2021) on use-wear experiments 1038 1039 • Protocols by Brown et al. (2021) on ZooMS Spectra 1040 • Protocols by Plomp et al. (2019 and 2020) on isotope analysis (neodymium 1041 and strontium respectively). 1042 • Protocols on dental calculus sampling by Warinner et al. (2020), Sabin and Fellows Yates (2020), Wilkin et al. (2021). 1043 • Protocols on **3D models** by Tang et al. (2022), Falcucci (2022) and Göldner 1044 1045 et al. (2022). • Protocol on **DNA** sampling by Orfanou et al. (2020). 1046 1047

## 1048 What is metadata?

1049 Metadata is information about the data. These could range from your notes about data collection and processing to the information that you are required to fill in when 1050 1051 you deposit data in a data repository. The last type of metadata is machine readable and will facilitate data discovery (see FAIR). Most data repositories, such as Zenodo 1052 1053 and Figshare, will use standardised schemes of these information fields (such as 1054 Dublin Core). Standardised metadata, or a metadata standard, will enhance the interoperability of information as similar descriptions are used which should make it 1055 1056 easier to integrate data. The integration of studies would allow archaeologists to address research questions on a larger scale. You can start small by searching for 1057 1058 metadata standards using FAIRsharing.org or start discussions in your subfield 1059 about how to standardise data documentation.

1060

1061 To our knowledge, archaeology has these specific metadata standards:

- 1062 CIDOC CRM for **field surveys** (de Haas and van Leusen 2020)
- Monument Inventory DAta Standard Heritage (MIDAS Heritage), for recording
   heritage information on buildings, archaeological sites, shipwrecks, parks and
   gardens, battlefields, areas of interest and artefacts (FAIRsharing Team
   2018c).
- Art and Archaeology Vocabulary employed for indexing bibliographical
   records for the "Art and Archaeology" FRANCIS database (FAIRsharing
   Team 2018a).
- FISH Archaeological Sciences Thesaurus (FISH-AST) for recording
   techniques, recovery methods and materials (FAIRsharing Team 2018b).
- CARARE Metadata Schema for an organisation's online collections,
   heritage assets and their digital resources (FAIRsharing Team 2022).
- 1074 Thesaurus of Geographic Names (TGN) terminology that focuses on
- 1075 recording names, relationships, place types, dates, notes, and coordinates for

1076 1077 1078 1079 1080 1081 1082 1083	<ul> <li>current and historical cities, nations, empires, archaeological sites, lost settlements, and physical features (FAIRsharing Team 1987).</li> <li>MetaShARK for ecological data (Earnaud <i>et al.</i> 2021).</li> <li>Other metadata standards that could be useful are: <ul> <li>The <u>RFC-3339</u> or ISO 8601 standards, which specify the order in which dates are written: YYYY-MM-DD.</li> <li>ISO 19115 for geographic information.</li> </ul> </li> </ul>
1084 1085 1086	To learn more about Metadata, visit the <u>Archaeology Data Services</u> website.
1087	What about licenses and copyright?
1088 1089 1090 1091	Licenses govern what someone else can do with data and software that you share. The various licenses have different criteria about what is allowed when the data/software is reused, and there are different types of licenses available for data and software.
1092 1093 1094 1095 1096 1097 1098	<ul> <li>For data the <u>Creative Commons Licenses</u> or <u>Open Data Licenses</u> are most often used. For example, the CC-BY license for data requires that the reuser provides attribution for data re-use through, for example, citation.</li> <li>For software the <u>Choose a License</u> website provides an overview of the available licenses. An often used license for software is the MIT license, that similarly to the CC-BY licence, requires attribution for reuse.</li> </ul>
1099 1100 1101 1102 1103 1104 1105 1106 1107 1108	For both data and software it is important to follow the license requirements. Sometimes these requirements are in conflict, or incompatible. Incompatible licenses can get especially complex when you want to reuse software created by others. This makes combining datasets or software difficult, which is something to keep in mind when you choose a more restrictive license for your outputs. The fewer restrictions a license has, the easier it is for others to reuse your work (for data CC0 or CC-BY, for software MIT). If you are unsure whether you are complying with license requirements, check if your institution provides any advice on this. Generally this type of support is available from the Library or a copyright support desk.
1109	Isn't reproducible archaeology more expensive?
1110 1111 1112 1113 1114 1115	It is a misconception that working with an open science approach is more expensive. This idea of higher cost stems from the well known high costs of <b>gold open access</b> journal articles and also dedicated archaeological data repositories being commercial businesses that charge for data deposition. See this blog for more information about this misconception - <u>Getting started with open repositories - part 1</u> <u>- what you might think</u> .

- 1116 In fact, everything that you would want to do openly with your research can be done 1117 for free using free open-source software, free tools and apps such as GitHub and
- 1118 Google Drive, and free open repositories such as Zenodo, Open Science
- 1119 Framework, Figshare and Dataverse.
- 1120
- 1121
- Depositing data and other research outputs: There is a wide choice of free • and open repositories for depositing data and other research outputs. This 1122 1123 might be through your own institution or one of the large public infrastructure 1124 repositories such as Zenodo, Open Science Framework, Dataverse or Figshare. 1125
- 1126 • **Software for open analysis:** To use the R coding language for analysis, you can use Rstudio. It is free to download and there are many packages that 1127 allow you to do the types of statistical analysis, which you would have done in 1128 1129 expensive proprietary software such as SPSS.
- Publishing open access: You can make your articles open access for free 1130 using the green or diamond open access route. Green open access is where 1131 you deposit a version of your article (not the final formatted version that will be 1132 1133 in the journal but a preprint or postprint version) on an open repository such as a *preprint* server (some examples are arXiv, bioRxiv, or EarthArXiv) or 1134 one of the open repositories mentioned above. This can be done at no cost to 1135 you or the reader. The majority of journals allow you to do this, but do be 1136 1137 careful to read the journal's guidelines on doing this (see details of these policies on Sherpa Romeo). 1138
- You can also use diamond open access, which is free for authors to 1139 publish and free for readers type of open access that some journals 1140 offer such as those paid for by societies, associations or communities 1141 1142 such as Peer Community in Archaeology.
- Version control for open reproducible workflows: For simple version 1143 • control, you can use Google Drive. There are free advanced version control 1144 1145 tools that you can use based on Git - GitHub or GitLab. An alternative to Git is 1146 Subversion - also a free and open-source software.
- 1147

#### What if people misinterpret my data or find a mistake? 1148

1149 To avoid misinterpretation of the data you should provide sufficient information about 1150 your dataset and all the data required for appropriate reuse (Figure S3). You can 1151 also list your contact details in the documentation or readme file so that reusers can contact you with questions or concerns. You could, for example, set up an ORCID, a 1152 persistent identifier for researchers that you own and control, with your contact 1153 1154 details to ensure that reusers are able to find you. ORCIDs are particularly beneficial 1155 if you have a common name or if you expect to switch between institutions in the 1156 future. 1157

## DOCUMENTATION



1158

Scriberia\_

- Figure S3: Clearly written and available documentation will allow others to follow the steps
  you took in the research process, preventing misinterpretation. The Turing Way project
  illustration by Scriberia. Used under a CC-BY 4.0 licence. DOI: <u>10.5281/zenodo.3332807</u>.
- 1162 1163 As you ar
- As you are only human it is entirely possible that there is a mistake in your data or script. Keep in mind that if anyone would find an error in your data that this means that your dataset is engaging and relevant (Strupler 2021). To prevent errors you can use the guidance from Error Tight to set up a workflow in the lab that makes it more likely that mistakes made in the lab are caught early (Strand 2021). You can also minimise mistakes in your own research outputs by asking someone from your lab to check your data or code before making it more widely available, for example, by trying to reproduce your work (a co-pilot, see Reimer *et al.* 2019).
- 1171
- 1172 Even after close scrutiny by a colleague it could be that someone discovers a 1173 mistake after you shared the data or code publicly. Most data repositories allow you
- 1174 to upload a new version of the data/code where you can explain in the
- 1175 documentation what has changed in this new version and why. Correcting this
- 1176 mistake may save the re-users of your data and code, and yourself, a lot of time and
- 1177 may increase the trustworthiness of your data and code as you facilitate the self-
- 1178 correcting nature of the scientific process. Research shows that improving the
- 1179 original work can have a beneficial effect on your reputation (Ebersole *et al.* 2016).

## 1180 Is archaeology suitable for preregistration?

- 1181 A *preregistration* is a document in which the research design, and sometimes
- 1182 hypotheses, is specified before research is carried out. This could also be done

- 1183 through a *registered report*. Preregistering your research may structure your data
- 1184 collection, management and analysis which can result in more robust research,
- 1185 reusable datasets and reduce the time spent managing problems and data cleaning
- on a more ad hoc manner (Ross and Ballsun-Stanton 2021). Ross and Ballsun-
- 1187 Stanton (2021) argue that preregistration is beneficial for archaeologists.
- 1188 Preregistration encourages a more thoughtful approach to research design, better
- 1189 management of biases through making approaches and assumptions more explicit,
- and it encourages good practices in research transparency (Ross and Ballsun-
- 1191 Stanton 2021). Good practice around archaeological preregistration is still emerging,
- but Ross and Ballsun-Stanton (2021) offer some helpful pointers.
- 1193

# My supervisor won't let me work reproducibility, how do I convince them?

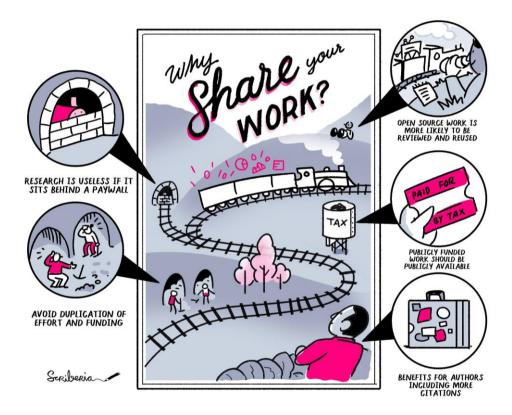
- 1196 There are several strong arguments to make for moving to a reproducible research
- 1197 workflow (Figure S4). Many funders are now requiring more open practices. The UK
- 1198 <u>Research and Innovation</u> and the <u>European Research Council</u> both have policies
- 1199 requiring immediate open access publishing through *Gold or Green Open access*
- for all grant holders. These publications must be linked to all research outputs to
  validate research. This means that your supervisor will have to start opening up their
  work to some extent and it would be good to learn how to do this well now.
- 1203

Similarly to changing funding requirements, the importance of the published research articles is likely to change in the upcoming years. Several individuals have already called the stand-alone scientific paper outdated (Marwick *et al.* 2017), obsolete (Somers 2018), or dead (Robert Terry during the second UNESCO Conference on Open Science - Link to video). While the scientific paper has not yet died, the journals have requirements that your work should fulfil before it will be published.

- 1210 Increasingly, this includes making the underlying data and code available
- 1211 (Hrynaszkiewicz 2019), see for example the American Journal of Physical
- 1212 <u>Anthropology requirements</u> (Turner & Mulligan 2019). Even if journals do not have
- 1213 these requirements, it may be that your reviewers ask to see the underlying code
- and data (Stark 2018). Sharing the data/code during the peer review process may
- 1215 thus result in improvements of your work or faster acceptance as the reviewer does
- 1216 not have to wait for access (Markowetz 2015).
- 1217

Having a reproducible workflow, which is transparent and open, has greater research
impact. This has now been proven in a number of ways. Open access publications
are known to have a citation advantage over publications behind paywalls
(Langham-Putrow *et al.* 2021). It has also been found that linking open data to your
article increases citations significantly (Piwowar *et al.* 2007; Piwowar & Vision 2013;
Christensen *et al.* 2019; Colavizza *et al.* 2020).

- You could also consider publishing more articles by writing a data paper or software
  paper for your project. This would give you credit for the extra work that you are
  doing to produce a reproducible workflow and also increase the overall outputs of the
  project therefore increasing the impact.
- 1229
- 1230 Moving to reproducible workflows is going to take time and it will help to talk about
- the benefits within your research group to encourage others to follow your example.
- 1232 Find allies within your department or other people within your subfield that do work
- 1233 reproducible to convince the supervisor that this is a good thing.
- 1234 1235



**Figure S4**: Benefits of sharing your work openly. Research is useless if it is not accessible and sitting behind a paywall. Through sharing your work you can avoid duplication of effort and waste of funding. Publicly funded work should be publicly available as it is paid for by taxpayers. Open source work is more likely to be reviewed and reused and can generate more citations. The Turing Way project illustration by Scriberia. Used under a CC-BY 4.0 licence. DOI: <u>10.5281/zenodo.3332807</u>.

1243

# Will reproducible research be taken into account when looking for anext job?

1246

Academic institutes are changing the focus of research evaluations, moving away from the impact factor of articles to a more broader evaluation that also takes into

- account education, open science practices and leadership. Examples are the
   <u>TRIPLE model at Utrecht University</u> in the Netherlands.
- 1251

Making your work openly available will help build your reputation for being an honest and careful researcher (Markowetz 2015). Experience with Open Science practises is also increasingly asked for in vacancies (Schönbrodt *et al.* 2021).

1255

Increasingly funding bodies are asking about data and software management and
the sharing of these research outputs. Moving towards sharing these outputs will
therefore outweigh the costs in the long term by increasing your chances for funding
and by improving your sharing workflows earlier rather than later.

1260

1261 Next to improving your chances on the academic job market, open data and code 1262 can also be useful in positions elsewhere, such as in industry where the demand for 1263 computational skills is high (<u>Anaconda The State of Data Science 2020</u>; Kim *et al.* 1264 2018).

# Do platforms like SciHub, ResearchGate, Academia.edu count as Open Access?

Platforms such as SciHub, ResearchGate, and Academia.edu do not count as
sustainable Open Access. SciHub, while providing access to research more widely,
is not a legal platform and is hosted by a single individual. This makes long term
sustainability questionable, and the founder, Alexandra Elbakyan, is dealing with
multiple lawsuits.

1272

1273 Academia.edu is not an educationally-affiliated organisation and instead monetising 1274 scholarly outputs. By agreeing to their privacy policy Academia.edu is furthermore 1275 able to sell your information to other companies (Tóth Czifra 2020). ResearchGate 1276 has been subjected to lawsuits that determined that the platform is responsible for copyright infringement, which can result in the removal of the papers that they made 1277 1278 openly available (Kwon 2022). ResearchGate and Academia.edu are also not open about their business and sustainability models, or interoperable with other services 1279 1280 (Fitzpatrick 2020).

1281

1282 While Academia.edu and ResearchGate are good for advertising your research and 1283 networking like other social media platforms, you might be illegally sharing 1284 copyrighted work through these platforms. If your article has a CC-BY-NC-ND license, you are not allowed to share it on Academia.edu and ResearchGate as 1285 1286 these are commercial platforms which are excluded by the NC part of the license 1287 (Non-Commercial). This can be circumvented by choosing a CC-BY license so that 1288 you are allowed to share it on these platforms, as you retain the rights to your work 1289 and there are no commercial reuse restrictions. 1290

- You can also share your work via a *preprint* or *postprint* version under an open license through more sustainable solutions such as data repositories and preprint servers. Institutions can also play a role here by retaining control of the infrastructures that provide access to research outputs.
- 1295
- 1296 An example of scholarly communities retaining control of all the infrastructure
- 1297 involved in making research available is the <u>Peer Community in Archaeology</u>
- 1298 platform and IsoArcH database (Salesse et al. 2018). The Peer Community in
- Archaeology are openly reviewing and recommending preprints therefore increasing the transparency of quality control processes. Disciplinary specific repositories such as IsoArcH (for bioarchaeological isotope data) increase the impact of datasets, as they are curated by specialists and accompanied by the relevant metadata, which makes the data more reusable.
- 1304
- 1305 If you would like to learn more about Open Access in archaeology, read the article by 1306 Kansa *et al.* (2013).
- 1307