Challenges in Data Quality and Complexity of Managing Data Quality Assessment in Big Data

D.B.Shanmugam, J.Dhilipan, A.Vignesh, T.Prabhu

High Quality Data are the precondition for Abstract: examining and making use of enormous facts and for making sure the estimation of the facts. As of now, far reaching exam and research of price gauges and satisfactory appraisal strategies for massive records are inadequate. To begin with, this paper abridges audits of Data excellent studies. Second, this paper examines the records attributes of the enormous records condition, presents high-quality difficulties appeared by large data, and defines a progressive facts exceptional shape from the point of view of records clients. This system accommodates of big records best measurements, best attributes, and best files. At long last, primarily based on this system, this paper builds a dynamic appraisal technique for records exceptional. This technique has excellent expansibility and versatility and can address the troubles of enormous facts fine appraisal. A few explores have verified that preserving up the character of statistics is regularly recognized as hazardous, however at the equal time is considered as simple to effective basic leadership in building aid the executives. Enormous data sources are exceptionally wide and statistics structures are thoughts boggling. The facts got may additionally have satisfactory troubles, for example, facts mistakes, lacking data, irregularities, commotion, and so forth. The motivation behind facts cleansing (facts scouring) is to pick out and expel mistakes and irregularities from facts so as to decorate their quality. Information cleansing may be separated into 4 examples dependent on usage techniques and degrees manual execution, composing of splendid software programs, records cleaning inconsequential to specific software fields, and taking care of the difficulty of a kind of explicit software area. In these 4 methodologies, the 1/3 has terrific down to earth esteem and may be connected effectively.

Keywords: Total Data Quality Management, Data Quality Metrics, Data Quality Assessment,

I. INTRODUCTION

Different researchers have attempted to portray data quality and to recognize its estimations. By and large, data quality has been depicted from the perspective of exactness. In any case, various investigates have indicated that DQ should be portrayed as past precision and is recognized as encompassing different estimations. Through composition, various scholars have endeavored to explain the hugeness of each and every significant estimation from a couple.

Revised Manuscript Received on September 25, 2020.

D.B.Shanmugam, Asst.Prof , Department of Computer Applications,SRM Institute of Science & Technology, Ramapuram Campus, Chennai. dbshanmugam@gmail.com

Dr.J.Dhilipan, Professor & Head, Department of Computer Applications, SRM Institute of Science and Technology,Ramapuram Campus, Chennai. **hod.mca.rmp@srmist.edu.in**

A.Vignesh, Asst.Prof , Department of Computer Applications,SRM Institute of Science & Technology, Ramapuram Campus, Chennai.vigneshraaj87@gmail.com

T.Prabhu, Associate Professor, Department of Computer Applications, Dr.MGR Educational & Research Institute, Chennai.prabhu.cse@drmgrdu.ac.in

Without a doubt, any of them have attempted to recognize a standard game plan of DO estimations genuine for any data thing; yet as Huang, Lee and Wang state, it is about unbelievable due to different nature of different data condition. Four practically once in a while referenced data quality estimations in the composing are precision, climax, accommodation and consistency. Disastrously, a great deal of data may be absolutely appealing on most estimations anyway lacking on an essential few. Also, upgrading one DQ estimation can hinder estimation. For example, it may be possible to upgrade the propitiousness of data to the weakness of accuracy. It may be done to the detriment of brief depiction. Also, novel accomplices in an affiliation may have particular DQ necessities and concerns. Data whose quality is reasonable for one may not be sufficient for another. The DQ estimations considered appropriate for one decision may not be sufficient for various types of decisions. In like manner, Wang and Solid by and large recognized importance of data "quality data are data that are fit for use by the data purchaser" is grasped in this assessment. Keeping up the idea of data is consistently perceived as hazardous, yet then again is seen as essential to fruitful fundamental administration. Occasions of the various parts that can impede data quality are perceived inside various segments of the data quality composition. These include: inadequate organization structures for ensuring absolute, advantageous and definite uncovering of data; lacking standards, getting ready, and procedural guidelines for those with data amassing; connected brokenness abnormalities among the organizations related with data gathering; and the essential for new organization systems which utilize exact and relevant data to enable the dynamic organization to condition. Clearly, work power the administrators and progressive segments, similarly as convincing imaginative instruments, impact the ability to keep up data quality. Wang clear up this relationship by delineation a similitude among collecting and the formation of data. Thusly they decide a request for DQ obligations, going from the officials frames down to particular methodologies and frameworks. Their framework (Figure 1) decides a best organization work for DO game plan, for instance all around point and heading related to DQ, and a DQ the board ability to choose how that approach is to be executed. This, therefore, should bring about a DQ structure for realizing DQ the officials, inside which DQ control is approved through operational techniques and activities. DQ certification by then includes most of the masterminded and exact exercises required to give sureness that data meet the quality necessities.



Challenges in Data Quality and Complexity of Managing Data Quality Assessment in Big Data

With the purpose of improving DQ, Wang furthermore suggests an All out Information Quality Administration (TDQM) framework (portray, measure, separate and upgrade) for constantly directing data qualityissues.

| Framework Element | Description | | |
|----------------------------------|---|--|--|
| Management Responsibilities | Development of a corporate data quality policy Establishment of a data quality system | | |
| Operation and Assurance Costs | Operating costs include prevention, appraisal, and failure costs Assurance costs relate to the demonstration and proof of quality as required by customers and management | | |
| Research and Development | Definition of the dimensions of data quality and measurement of their values Analysis and design of the quality aspects of data products Design of data manufacturing systems that incorporate data quality aspects | | |
| Production | Quality requirements in the procurement of raw data, components, and assemblies needed for the production of data products Quality verification of raw data, work-in-progress, and final data products | | |
| | Identification of non-conforming data items and specifications of corrective actions | | |
| Distribution | Storage, identification, packaging, installation, delivery, and after sales servicing of data products | | |
| 10000 | Quality documentation and records for data products | | |
| Personnel Management | Employee awareness of issues related to data quality | | |
| | Motivation of employees to produce high-quality data products | | |
| | Measurement of employee's data quality achievement | | |
| Legal Function | Data product safety and liability | | |

Figure 1: A Framework for DO Research

II. REVIEW ON DATA QUALITY

During the 1950s, analysts started to ponder quality issues, particularly for the nature of items, and a progression of definitions, for instance, quality is "how much a lot of inborn attributes satisfy the necessities" (General Organization of Value Supervision, 2008); "readiness for use" (Wang and Solid, 1996); "conformance to prerequisites" (Crosby, 1988) were distributed. Afterward, with the quick improvement of data innovation, investigate went to the investigation of the information quality.

Research on statistics pleasant commenced abroad for the length of the Nineteen Nineties, and various researchers projected various meanings of facts best and division ways for best measurements. The All out info Quality Administration accumulating of Massachusetts Institute of Technology faculty drove with the help of professional person Richard Y. Wang has done within and out analysis within the records wonderful region. They characterised "statistics pleasant" as "readiness for use" (Wang and Solid, 1996) and advised that records fine judgment is based upon info consumers. at the same time, they characterised AN "facts first-rate measurement" as voluminous records high-quality traits that talk over with a solitary viewpoint or build of statistics high-quality. They applied a two-organize assessment to acknowledge four classifications containing fifteen records wonderful measurements. Some writing viewed internet info as analysis protests and projected singular facts fantabulous principles and pleasant measures. Alexander and critic (1999) represented six assessment criteria - authority,

precision, judgement, cash, inclusion/goal cluster, and connection/change highlights for net records. Katerattanakul ANdSiau (1999) created four categories for the facts nature of an person website and a survey to check the importance of each this type of late created records nice classifications and the way net customers decide the data nature of person destinations. For facts recovery, Gauch (2000) projected six pleasant measurements, which has money, accessibility, info to-clamor proportion, authority, notoriety, and cohesiveness, to explore. From the position of society and culture, Shanks ANd Corbitt (1999) thought of records fantabulous and installation an emiotic-primarily primarily based structure for info pleasant with four ranges and an combination of eleven exceptional measurements. Knight and Consume (2005) potted the foremost wide known measurements and therefore the repetition with that they'll be remembered for the varied knowledge nice/records nice structures. At that time they exhibited the IQIP (Recognize, Evaluate, Actualize, and Great) version as the simplest way to influence dealing with the choice and usage of price associated calculations of a web slippery internet crawler. As per the U.S. National Foundation of Factual Sciences (NISS) (2001), the wants of records first-rate are: one. facts are AN item, with purchasers, to whom they need every value and worth; a pair of. As an item, info have best, happening because of the method by suggests that of that info are produced; three, info quality depends upon severa components, like (at any rate) the motive that the statistics are applied, the client, the time, and so on. Aanalysis in China on statistics wonderful started later than check out abroad. The 63rd Exploration Organization of the PLA staff Base camp created AN facts nice studies bunch in 2008. They talked concerning elementary troubles with info fine, as an example, definition, mistake sources, rising methodologies, and so on. (Cao, Diao, Wang, et al., 2010). In 2011, Xi'an Jiaotong faculty got wind of an enquiry amassing of information satisfactory that compound the issues and significance of guaranteeing the character of huge statistics and reaction gauges within the components of procedure, innovation, and therefore the board (Zong and Wu, 2013). The computer System knowledge Focal issue of the Chinese Foundation of Sciences projected AN facts fine analysis methodology and report framework (Information Application Condition Development and Administration of the Chinese Institute of Sciences, 2009) within which statistics high-quality is remoted into 3 coaching as well as outside structure satisfactory, content wonderful, and therefore the software system of import. each class is divided into nice attributes ANd an assessment file.

III. BIG DATA CHALLENGES

By rapidly picking up and separating huge data from various sources and with various usages, experts and pioneers have bit by bit comprehended that this enormous proportion of information has benefits for understanding customer needs, improving organization quality, and anticipating and deflecting perils.



In any case, the usage and examination of enormous data must be established on exact and astounding data, which is a crucial condition for delivering a motivator from tremendous data. In this manner, we separated the troubles looked by enormous data and proposed a quality assessment structure and examination process for it.

- 1. Insufficient understanding and reputation of big statistics.
- 2. Confusing range of huge records technologies.
- 3. Paving loads of money.
- 4. Complexity of managing statistics quality.
- 5. Dangerous huge information security holes.
- 6. Tricky system of converting big information into treasured insights.
- 7. Troubles of up scaling.

IV. ILLUSTRATION OF THE DATA QUALITY MANAGEMENT METHOD

In the time of Enormous Information, affiliations are overseeing tremendous proportions of data. These data are snappy moving and can begin from various sources, for instance, relational associations, unstructured data from different destinations and sight and sound records, or rough data reinforces from sensors. Gigantic Information courses of action are used to propel business structures and lessening fundamental initiative time, so as to improve operational sufficiency. Regardless, Enormous Information specialists are experiencing endless quality issues, which can be dull to understand, or can even provoke wrong data examination.

Administering quality in Huge Information has ended up being amazingly trying, and the investigation conveyed so far can simply address compelled perspectives. In particular, given the astounding idea of Enormous Information, one can't simply apply standard data quality organization models to Huge Information organization on account of their adaptability cutoff indicates or absence of capacity manage data streams. Thusly, it makes new challenges for researchers and specialists to address quality organization in Enormous Information.

This region depicts how we imagine the gadget based parts will be used before long information executives. We imagine the usage of the instruments in an advancing methodology of tenacious data quality organization through evaluation of the data quality criteria framework.

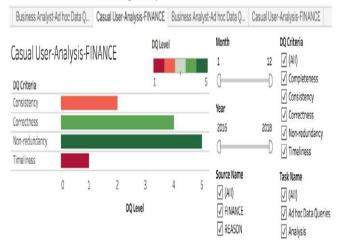


Figure 2. Prototype of the data quality Visualization tool. (1) Introductory Arrangement.

The main undertaking is to set up the mappings of data frameworks clients, assignments and frameworks with the criteria from the information quality system. This requires recognizable proof of delegate clients from every partner bunch who are eager to focus on progressing investment in information quality assessments. This procedure will be overseen and executed by the data supervisors answerable for information quality oversight.

(2) Gather Information Quality Measurements.

Data chiefs will group information that estimates the information quality criteria for every framework. The information quality system characterizes an estimation procedure for every standard, and these ought to be estimated in to illuminate stage three. These estimations perhaps quantitative (and potentially naturally inferred) or subjective.

(3) Direct Information Quality Evaluation Workshops.

Data chiefs will gather and encourage workshops with every one of the client bunch delegates, conceivably sorted out on a for every information source premise. The workshop will experience every one of the appropriate structure criteria, as mapped in stage one, and look to accomplish an agreement with regards to the worthiness of the deliberate degree of information quality for every measure. Like Friday Evening Estimation proposed by Redman (2016), drove by the data chiefs, the client bunch delegates should check through an example of records in the information source significant to their undertaking. They at that point decide if those records conform to the estimating strategy of every structure foundation they pick, and choose the degree of agreeableness as needs be. Note that this evaluation is an appraisal of worthiness, and it is this which is recorded in the information quality stockroom for announcing. The explanation behind this is for a given degree of information quality estimated, various clients with various assignments (or even similar clients at various occasions) may respect similar information quality level with various degrees of worthiness. Accord results will be recorded in the stockroom utilizing the information quality administration interface.

(4) Vital making arrangements for information quality activities.

Utilizing the information quality perception instrument, data administrators will have the option to get an outline of information quality over the association. Issue territories would then be able to be recognized, and information quality activities proposed. In the wake of arranging new information quality activities and executing them, stages two-four can be rehashed to assess the impact of these activities extra time. Information quality is an unpredictable issue confronting all associations. The proposed antique, after further refinement, offers a chance to deal with this multifaceted nature. The plan standards will permit us, after further work, to propose a summed up structure hypothesis for tending to complex information quality administration issues in other industry hierarchical settings.



Challenges in Data Quality and Complexity of Managing Data Quality Assessment in Big Data

The system enters the statistics extremely good assessment and looking at stages. The middle of records exceptional appraisal is the means via which to assess each measurement. The present technique has classifications: subjective and quantitative techniques. The subjective evaluation method relies upon on certain evaluation standards and prerequisites, as per evaluation functions and patron requests, from the aspect of view of subjective exam to depict and survey records assets. Subjective examination need to be carried out by means of manner of challenge professionals or experts. The quantitative method is a formal, objective, and orderly process wherein numerical data are used to get information. Accordingly, objectivity, generalizability, and numbers are includes regularly related with this strategy, whose assessment effects are increasingly instinctive and concrete. After appraisal, the information can be contrasted and the same antique for the facts outstanding evaluation set up above. On the off risk that the information satisfactory accords with the pattern standard, a subsequent information examination stage can be entered, and an statistics fine document may be created. Something else, if the statistics fine neglects to meet the gauge standard, it is crucial you bought new records. Carefully, statistics exam and data mining do not have a place with the volume of large records awesome appraisal, yet they expect a large job in the dynamic alternate and grievance of statistics pleasant evaluation. We can make use of these strategies to discover whether excellent information or records exists in big records and whether or not the records may be beneficial for affiliation recommendations, enterprise choices, logical disclosures, disorder medicines, and so forth. In the occasion that the investigation results meet the objective, at that element the results are yielded and recommended returned to the fantastic assessment framework to give higher assist the following round of appraisal. to

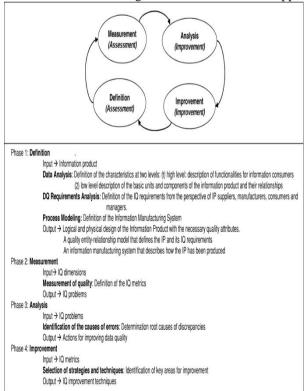


Figure 3. Methodologies for Data Quality Assessment and Improvement

V. UNRELIABLE DATA

Nobody is concealing the truth that giant info isn't one hundred pc correct. and every one altogether, it's not that vital. however it doesn't mean that you just shouldn't in the least manipulate however reliable your statistics is. Not simplest will it comprise cant, but conjointly replica itself, in addition as contain contradictions. And it's not going that info of extraordinarily inferior fine will convey any helpful insights or shiny opportunities to your precision-traumatic enterprise tasks.

VI. HYPOTHESIS SOLUTION

There is an entire bunch of ways committed to cleansing statistics. however 1st matters first. Your large records needs to possess a correct model. solely once growing that, you will move and do different matters, like: Compare knowledge to the unmated issue of truth (for instance, compare versions of addresses to their spellings at intervals the communication system database). Match facts and merge them, if they relate to the identical entity. however thoughts that giant statistics isn't 100 percent correct.

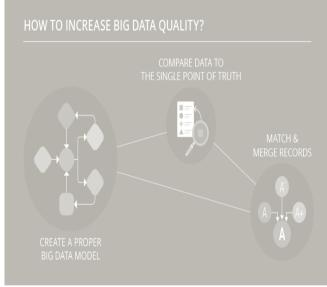


Figure 4. Increase Big Data Quality.

VII. RESULT FRAMEWORK

An output nice framework need to be relevant to reporting, dissemination and transparency. It's miles statistics approximately the great of the statistical product that a purchaser of that product could preferably have. In phrases of the overall statistical enterprise system version, 'output' is equivalent to the disseminate and examine tiers of the gsbpm. The following table provides a summary overview. New dimensions are bolded.



Table 1. Dimensional Structure of the Output Phase of the Big Data Quality Framework

| Hyperdimension | Quality dimensions | Factors to consider |
|---------------------------|------------------------|---------------------------------------|
| Source | Institutional/business | Type of data source |
| | environment | Arrangements and quality assurance |
| | | Type of use of the BD source |
| Privacy and security | | Legislation |
| | | Actual limitations in the use of data |
| | | Actions undertaken |
| Metadata | Complexity | Data treatment; output limitations |
| Accessibility and Clarity | | Data and metadata accessibility |
| | | Clear definitions, explanations |
| | | Conformity to standards |
| Relevance | | Extent to which the data measures the |
| | | concepts meant to be measured for its |
| | | intended uses |
| Data | Accuracy and | Traditional measures of accuracy |
| | Selectivity | Selectivity |
| Validity | | Correlation with similar metrics |
| | | Utility |
| | | Conceptual soundness |
| Coherence - linkability | | l |
| Coherence - Consistency | | |
| Time-related factors | | Timeliness |
| | | Periodicity |
| | | |

Output first-rate dimensions have a tendency to be extra holistic than the dimensions of input or throughput first-class. As a end result, specific signs for huge information output pleasant aren't constantly relevant or useful. It should also be stated that the factors and signs defined here are meant to have a big facts cognizance. Exceptional signs advanced for statistical outputs may be implemented as nicely to big records and have not been mentioned on this framework for the sake of simplicity.

VIII. CONCLUSION

The look of the large records length makes records in one of a kind venture and fields gift hazardous development. The simplest method to guarantee enormous statistics first-rate and a way to dissect and mine data and statistics taken cover in the back of the records become considerable problems for industry and the scholarly world. Poor records nice will activate low facts use talent and in any event, bring genuine basic management botches. We broke down the difficulties looked by massive information satisfactory and proposed the inspiration and diverse leveled structure of an facts fine system. At that point, we planned a powerful enormous facts nice evaluation manner with a complaint system, which has hooked up a decent framework for in addition research of the appraisal model. Our point with this paper is at last to infer a whole lot of plan rules that together structure a shape speculation for a method and devices to oversee information best in a complex.

FUTURE SCOPE

The volume of our paper at this stage is constrained, henceforth the utilization of an pastime case rather than a full structure technological know-how exam. The underlying plan rules that we infer following the assessment and enter from our examination individuals will

train a continuous studies motivation wherein these standards can be additionally refined thru structure science cycles of plan and evaluation.

REFERENCES

- Almutiry, O., Wills, G., &Alwabel, A. (2013, June 24–26). Toward a framework for data quality in cloudbased health information system. Paper presented at the International Conference on Information Society (i-Society 2013).
- Batini, C., &Scannapieco, M. (2016). Data and information quality: Dimensions, principles and techniques. Cham: Springer.
- Eppler, M. J. (2006). Managing information quality: Increasing the value of information in knowledge intensive products and processes (2nd ed.). Berlin: Springer.
- Katal, A., Wazid, M., &Goudar, R. (2013) Big Data: Issues, Challenges, Tools and Good Practices. Procedures of the 2013 Sixth International Conference on Contemporary Computing, Noida: IEEE, pp 404–409.
- McGilvray, D. (2008) Executing Data Quality Projects: Ten Steps to Quality Data and Trusted Information, California: Morgan Kaufmann.
- McGilvray, D. (2010) Executing Data Quality Projects: Ten Steps to Quality Data and Trusted Information, Beijing: Publishing House of Electronics Industry.
- Meng, X. F., & Ci, X. (2013) Big Data Management: Concepts, Techniques and Challenges. Journal of Computer Research and Development 50(1), pp 146–169.
- 8. Nature (2008) Big Data. Retrieved November 5, 2013 from the www.http://www.nature.com/ news/specials/bigdata/index.html.
- 9. Song, M., & Qin, Z. (2007) Reviews of Foreign Studies on Data Quality Management. Journal of Information2, pp 7–9.
- Wang, H., & Zhu, W. M. (2007) Quality of Audit Data: A Perspective of Evidence. Journal of Nanjing University(Natural Sciences) 43(1), pp 29–34.
- Wang, J. L., Li, H., & Wang, Q. (2010) Research on ISO 8000 Series Standards for Data Quality. Standard Science12, pp 44–46.
- 12. LavanyaBandla,Rajkumar Rajasekaran,JollyMasih,Twitter sentimental Analysis using Hadoop Eco System (2020), Xi'an JianzhuKejiDaxueXuebao/Journal of Xi'an University of Architecture & Technology, 10.37896/JXAT12.08/2747
- Rajkumar Rajasekaran, Govinda k, Ashrith Reddy, Uday Sai Reddy, Yashwanth Reddy: Visual Analysis of Temperature Time Series and Rainfall Using Big Data. DOI:10.36872/LEPI/V50I3/201023
- Rajasekaran Rajkumar, Jolly Masih, K.Govinda: An analysis of mobile pass-codes in case of criminal investigations through social network data. International Journal of Computers and Applications 09/2019, DOI:10.1080/1206212X.2019.1662169

