Seismic Assessment of R.C.C Frame Building using Pushover Analysis

Mohammed Salahuddin, R G Nauman Khan, Mohammed Moiz, Mohammed Tosif Ahmed

Abstract: India is a making country with an arrangement of structure practices and social and money related structure, which needs to build up its own special strategies for seismic danger appraisal. The latest decade has shown our lack in peril decline programs, during the couple of hurting seismic quakes. In view of this quake alone in India there was massive loss of life and property. After this troublesome adversity thought is by and by being given to the appraisal of the adequacy of solidarity in structures to contradict strong ground developments. After Bhuj seismic quake IS-1893 was revised and appropriated in the year 2002, going before this scene it was refreshed in 1984. The code was first conveyed in 1962 as 'Recommendations for Earthquake Resistant Design of Structure'. The central reason behind the loss of life and property was inadequacy of learning of direct of structures during ground developments. The frailty of the structures against seismic development must be fundamentally inspected. The most preferred strategy for seismic evaluation is Inelastic static assessment or Pushover examination in view of its straightforwardness. Inelastic static examination frameworks join Capacity Spectrum Method, Displacement Coefficient Method and the Secant Method. In this examination we are looking over seismic execution of G+17 standard RCC structure. The structure has been surveyed using Pushover Analysis.

Keywords : Pushover Analysis, Nonlinear Static investigation, Performance point, Capacity bend, Displacement, Drift of stories, seismic zone, Etabs programming.

I. INTRODUCTION

This nonlinear examination of a structure is an iterative methodology. It depends upon the last evacuating, as the reasonable damping depends upon the hysteretic essentialness setback due to inelastic mutilations, which along these lines depends upon the last expulsion. This makes the examination method iterative. Inconvenience in the plan is looked near a conclusive weight, as the robustness cross section presently winds up negative obvious due to weakness of the structure transforming into an instrument .Software open to perform nonlinear static (sucker) examination are ETABS, SAP, ADINA, SC-Push3D Extended Three Dimensional Buildings Systems (ETABS) and Structural Analysis Program restricted segment program that works with complex math and screens distortion at all turns to choose outrageous bending. It has

Revised Manuscript Received on September 25, 2020.

* Correspondence Author

Mohammed Salahuddin *, Civil Engineering, Lords College of Engineering , Hyderabad, India. Email: <u>mdsalahuddin4567@gmail.com</u>

R G Nauman Khan, Civil Engineering, Lords College of Engineering , Hyderabad, India. Email: <u>mdnaumankhan97@gmail.com</u>

Mohammed Moiz, Civil Engineering, Lords college of Engineering, Hyderabad, India. Email: <u>moizmohammed93@gmail.com</u>

Mohammed Tosif Ahmed, Civil Engineering, K.C.T college of Engineering, Kalaburagi, India. Email: tosif7776@gmail.com

worked in defaults for ACI 318 material properties and ATC-40 and FEMA 273 turn properties. Furthermore, it has capacity for contributing any material or rotate property. ETABS 9.7 courses of action with the structures as it were. The examination in ETABS 9.7 incorporates the going with four phase.

(i)Modeling (ii) static examination (iii) designing (iv) push over investigation.

Steps used in playing out a weakling examination of a fundamental three-dimensional structure[2].

1. Making the fundamental PC model (without the sucker data) in the standard way.2. Describe properties and affirmation standards for the weakling turns. The program fuses a couple of natural default rotate properties that depend overall characteristics from ATC-40 for strong people and typical characteristics from FEMA 273 for steel people. These intrinsic properties can be important for preliminary assessments, yet customer described properties are proposed for positive investigations.3.Find the sucker relies upon the model by picking in any event one packaging people and giving out them at any rate one rotate properties and turn areas.4.Characterize the sucker trouble cases. In ETABS 9.7 more than one weakling trouble case can be continued running in a comparable examination. Also a sucker trouble case can start from the last conditions of another weakling trouble case that was as of late continued running in a comparable examination.5.Run the basic static assessment and, at whatever point needed, one of a kind examination. By then run the static nonlinear sucker examination.6.Show the sucker twist and the table.7.Audit the weakling unstuck shape and progression of rotate game plan on an all around requested reason.

II. REVIEW OF LITERATURE

Diminish Fajfar (2000) has managed A Nonlinear Analysis Method for Performance Based Seismic Design. A respectably fundamental nonlinear procedure for the seismic examination of structures (the N2 strategy) is shown. It combines the sucker examination of a multi level of-opportunity (MDOF) model with the response extend assessment of a proportionate single-level of-chance (SDOF) system. The strategy is planned in the speeding up - migration position, which engages the visual understanding of the technique and of the relations between the principal amounts controlling the seismic response. Inelastic spectra, rather than adaptable spectra with indistinguishable damping and period, are associated. This component addresses the significant qualification concerning the breaking point extend procedure.

Additionally, request sums can be gotten without cycle.

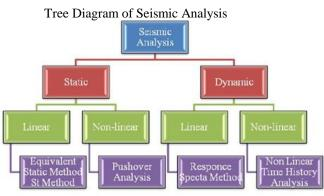


630

Erol Kalkan (2010) Practical Guidelines to Select and Scale Earthquake Records for Nonlinear Response time History Analysis of Structures. Seismic quake building practice is continuously using nonlinear response history investigation (RHA) to show execution of structures. This careful system for examination requires choice and scaling of ground developments appropriate to design hazard levels. Shown in this is a secluded sucker based scaling (MPS) system to scale ground developments for use in non straight (RHA) of structures and augmentations. The EC8 arrangements seem to help the use of range planning records, gained either by reenactment or control of veritable records. The assessment presented in this exploration the European Strong-Motion Database to assess whether it is possible to find veritable accelerogram sets consenting to the EC8 spectra.

III. METHEDOLOGY

Over the foremost recent thirty years TABS and ETABS have set the planet benchmarks in auxiliary examination and structure. They at first meditated the trademark properties of a structure's scientific model, on these lines permitting the graphical formation of a structure's model during a} terribly similar grouping which will very be developed (section by chunk, floor by floor). around the world, ETABS is viewed as a result of the foremost rife examination and structure programming. The "Top unstable Product of the twentieth Century" (2006) and "Respect Award in Engineering Software" (2002) grants, created it as a result of the trailblazer in basic investigation and structure and conjointly the indicator for the total market. the foremost recent variant of ETABS issue in that convention, consolidating basic half phrasing that is used once daily (Columns, Beams, Bracings, Shear Walls thus forth.), in spite of the everyday basic coming up with ventures that usage terms, as associate example, centers, people, etc. Likewise, it offers various modified capacities with relation to the course of action, examination and discovered of the essential structure during a} very profitable, brisk and straightforward methodology. The shopper can whereas not lots of a stretch causes a model, to use any moderately weight to that and after journey the favored capacities of ETABS over play out a begin or attainment examination and discovered. ETABS is that the course of action, paying little relation to whether or not or not you are organizing a necessary second packaging or enjoying out a robust examination of a unclear high rise that utilizations non-straight damper for between story buoy controls. unstable analysis is also a group of structural analysis and is that the calculation of the response of a building (or non-building) structure to earthquakes. it is a a part of the strategy of structural vogue, earthquake engineering or structural assessment and retrofit (see structural engineering) in regions where earthquakes unit of measurement rife.



Pushover Analysis^[5] :-

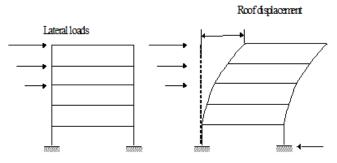
Among the regular perils, tremors have the potential for causing the best harms. Since seismic tremor powers are irregular in nature and erratic, the designing devices should be honed for dissecting structures under the activity of these powers. Tremor loads are to be painstakingly demonstrated in order to survey the genuine conduct of structure with an unmistakable understanding that harm is normal yet it ought to be controlled. In this setting sucker examination which is an iterative methodology is viewed as an option for the traditional investigation techniques. Sucker examination of multi-story RCC surrounded structures exposed to expanding parallel powers is completed until the preset presentation level (target removal) is reached. The guarantee of execution based seismic building (PBSE) is to deliver structures with unsurprising seismic execution. The ongoing coming of execution based plan has brought the nonlinear static push over investigation technique to the front line. Sucker investigation is a static nonlinear method wherein the greatness of the auxiliary stacking along the sidelong heading of the structure is steadily expanded as per a certain pre-characterized design. It is commonly expected that the conduct of the structure is constrained by its essential mode and the predefined design is communicated either as far as story shear or as far as crucial mode shape. With the expansion in greatness of sidelong stacking, the dynamic non-direct conduct of different basic components is caught, and powerless connections and disappointment methods of the structure are recognized. What's more, weakling investigation is likewise used to determine the capacity of a structure to withstand a specific degree of information movement characterized as far as a reaction range. As of late, adjustments to push over methods have likewise been proposed in order to catch commitment of higher methods of vibration of structure, change in conveyance of story shear resulting to yielding of auxiliary individuals, and so forth. Push over methodology is picking up prominence during the most recent couple of years as proper investigative instruments are presently accessible (SAP-2000, ETABS). Weakling examination is of two kinds, (I) power controlled or (ii) removal controlled. In the power control, the complete parallel power is applied to the structure in little augmentations. In the relocation control, the dislodging of the popular narrative of the structure is augmented bit by bit, with the end goal that the necessary even power pushes the structure along the side. The separation through which the structure is pushed, is relative to the basic level interpretation.



Retrieval Number: 100.1/ijrte.C4523099320 DOI:10.35940/ijrte.C4523.099320

631

In the two kinds of sucker investigation, for e the heap or uprooting, the solidness network of the structure may must be changed, when the structure goes from the flexible state to the inelastic state. The dislodging controlled sucker examination is commonly favored over the force controlled one because the analysis could be carried out up to the desired level of the displacement (refer Figure below).



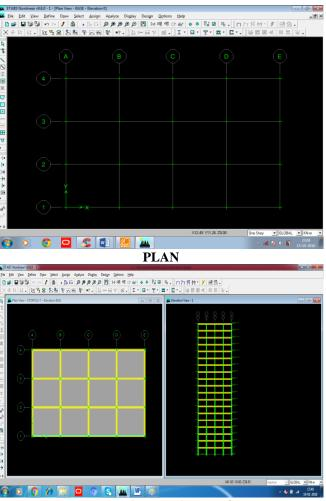
(Structural Model) Base Shear Static Approximations in the Pushover Analysis.

IV. ANALYTICAL MODELLING OF STRUCTURE

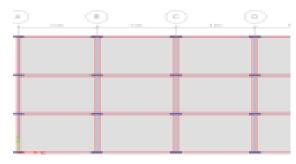
R.C moment restricting edge structure having G+17 story is analyzed for gravity and lateral load (earth shake and wind loads). The effect of time period ,story drift and displacement have checked using ETABS and push over analysis have carry out to see the nonlinear hinges in structures.

SL	VARIABLE	DATA
1	Type Of Structure	Multi-Story Fixed Jointed Plane Edge
2	Number Of Stories	G+17
3	Floor Stature	3.2 m.
4	Imposed Burden On Each Floor	2 kn/m2
5	Imposed Burden On Each On Roof Top	2 kn/m2
6	Concrete	(M 25)
7	Reinforcement	(Fe415).
8	Size Of Segment	0.6m×0.6m
9	Size Of Column	0.23m×0.75m
10	Depth Of Section	125 mm thick
11	Specific Load Of RCC	25kn/m3
12	Specific Load Of Infill	19 kn/m3
13	Type Of Soil	Medium soil

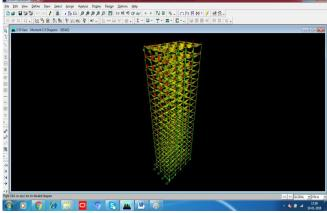
In these present examination G+17 standard structures is considered. The narrowing Technology is R.C.C edge structure and areas. The exhibiting is done in ETABS .in this research work examine the bare frame model with infill wall modeled. The effect of behavior of structure has been observed. The same model analysis by push over method and time history analysis.



Moderl 1: BARE FRAME MODEL

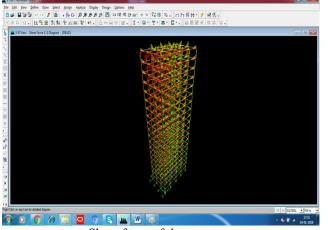


Model 2: INFILL MODEL



Bending moment of the structure





Shear force of the structure

V. RESULTS AND DISCUSSION

Design Parameters

1.Time period 2. Base shear

3. Story displacement 4. Story drift

5. Pushover curve 6. Capacity curve

7. Capacity spectrum 8. Performance point value

9. Plastic Hinge Formation

(1) Time period

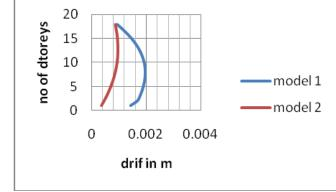
Model 1 : 3.42328 sec

Model 2 : 1.711 sec

It is observed that the values of time period obtained from ETABS analysis for infill panel as compared with values of time period obtained by the bare frame is quite higher

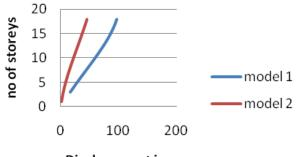
(2) Base shear

base shear for the model 1 is less than the base shear for model 2 due to presence of infill wall in the model.



(3) Displacement

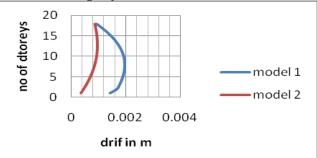
from the above chart it has been observed that the displacement is lesser for model 2 as compare to the model 1. infill panels are increase the rigidity of the structure.



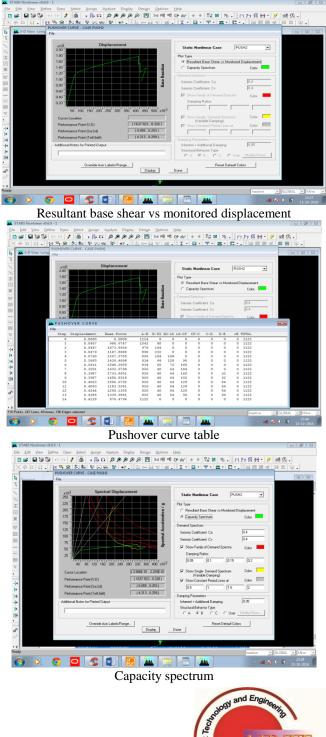
Displacement in mm

(4) Storey Drift

from the above chart it has been observed that the story drift is lesser for model 2 as compare to the model 1. infill panels are increase the rigidity of the structure.



(5) Pushover curve




Published By: Blue Eyes Intelligence Engineering and Sciences Publication

nor jeuc

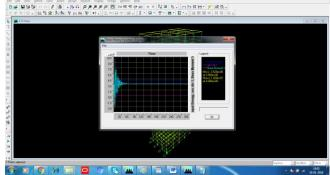
Exploring Innovation

International Journal of Recent Technology and Engineering (IJRTE) ISSN: 2277-3878, Volume-9 Issue-3, September 2020

(9) Plastic hinge formation fig



plastic hinge formation



Time history plot

VI. CONCLUSION

From the correlation of results, utilizing Shell component as the block essential property gave the greatest estimation of Base shear and least estimations of displacement. Subsequently, shell component is nearly ideal. As the quantity of story was expanded, there was a steady increment in the Base shear and Displacement esteems. Utilizing Plate and Thick Plate as block natural property gave littler estimations of Base shear and henceforth is relatively insufficient. Weakling investigation is non-direct static examination in which there are valid justifications for upholding the utilization for request forecast since as a rule it will give considerably more important data that a versatile static or even powerful investigation, yet it is counterproductive to advocate this strategy as an overall arrangement method for all cases. Weakling investigation is a valuable apparatus for evaluating inelastic quality and miss happening requests and for uncovering plan shortcomings. The after effects of the nonlinear static sucker investigation quantitatively build up that the seismic presentation of workmanship infill R/C unfavorably and altogether influenced with fluctuating thickness.

REFERENCES

- FEMA. NEHRP guidelines for the seismic rehabilitation of buildings (FEMA 273).Washington (DC): Building Seismic Safety Council; 1997.
- 2. FEMA 356 NEHRP Pre standard and commentary for the seismic rehabilitation of buildings. (2000).

- 3. Chopra AK. Dynamics of structures: theory and applications to earthquake engineering. Englewood Cliffs, NJ. 1995.
- R.Hasan (2002), "Push-over analysis for performance-based seismic design" Computers and Structures 80 (2002) 2483-2493.
- Erolkalkan (2007), "Assessment of current nonlinear static procedures for seismic evaluation of buildings", Engineering Structures 29 (2007) 305-316.
- Dynamics of structures Third edition Anil k Chopra, Pearson Press. Earthquake resistance design of structure – Second Edition – S.K Duggal, Oxford University press, New Delhi



AUTHORS PROFILE

Mr. Mohammed salahuddin Student M.Tech (structures) in Lords college of Engineering Hyderabad ,Telangana, India. mail: <u>mdsalauddin4567@gmail.com</u> mobile no: 7995698744



Mr.RG Nauman Khan working as a assistant professor in civil engineering department, Lords college of engineering Hyderabad, India. having 4 year teaching experience. mail: <u>mdnaumankhan97@gmail.com</u> mobile no: 9182124489



Mr. Mohammed Moiz working as assistant professor in civil engineering department, Lords college of engineering Hyderabad, India. having 8 year teaching experience. mail: <u>moizmohammed93@gmail.com</u> mobile no: 8801089875



Mr. Mohammed Tosif Ahmed working as assistant professor in civil engineering department, K.C.T college of engineering Kalaburagi , India. having 6 year teaching experience, field of interest Earthquake engineering. mail: tosif7776@gmail.com

mobile no: 9972089059



Retrieval Number: 100.1/ijrte.C4523099320 DOI:10.35940/ijrte.C4523.099320