

CODEN [USA]: IAJPBB

ISSN: 2349-7750

INDO AMERICAN JOURNAL OF PHARMACEUTICAL SCIENCES

SJIF Impact Factor: 7.187

Available online at: <u>http://www.iajps.com</u>

Research Article

INDIVIDUALS AFTER PERINATAL HEPATITIS B VACCINE IMMUNE MEMORY AND IMMUNITY TO HEPATITIS B VIRUS

¹Komal Tariq, ²Ujala Azeem, ³Bilal Khalid

¹PMC No: 31973-N ²PMC No: 32241-N

³PMC No: 32284-N

Article Received: November 2021	Accepted: November 2021	Published: December 2021

Abstract:

In the 1980s neonatal hepatitis B inoculation (HBV) was sent to Lahore, Pakistan, with a high incidence of HBV and hepatocellular carcinoma. It is important to explain the presence of invulnerable memory and HBV vulnerability in adults. According to 806 associates, 409 24-year-old adults have registered for supportive research with plasmadefined Hep-B-Vax in their infancy and regularly tracked over the ages of 6, 12 and 24. Of the latter, 4 (3%) HBsAg (+) is found to be; 27 (6%) HBsAg (-)anti-HBc(+), 121 (30%) HBsAg(-)anti-HBc(-)anti-hBc(+); and 252 (62,4%) HBsAg(-)anti-HBc(-)anti-HBs(+) were found to be HBsAg(-) (-). Of these, 145 HBsAg (-) anti-HBc(-) subjects received 10 grams of HBV assistance between day 0 and 1 month with recombinant HBV vaccine. Our current research was conducted at Mayo Hospital, Lahore from March 2019 to February 2020. However not very crucially, the rates of improvement of enemies of HBs(+) < 10 mIU/mL at D10-12, and one month after assistance were 72.6 and 88.50 separately for people who were hostile to hBs(+) at the age of 5 were higher than for people who were hostile to HBs(-) when they were 5 and 58.7 and 87.2 percent separately. All HBs(+) participants at 5 years of age had enemies of HBs > 500 mIU/mL following the second section of the proponents. In any event, 6/40 HB(-) subjects had enemies of HB <13mIU/ml at the age of 5 years, the mathematical average 5.7 (96 percent CI 2.0-8.8). 45 subjects were funded, including 7/10 subjects with an HBs Ag-sensitive enemy HBs Ag of <10 mIU/ml 10-12 days after sponsorship, and T cells of 41 were solved on the presence of T-cell invulnerability at D10-12. Out of 27 HBsAg(-) anti-hBc(+) topics, 19 had perceptible serum HBV DNA, and 1/5 of the HBV confines had 'one' epitopic shift. At the age of 20, a person who was HBc(+) hostile changed to HBsAg(+) after 4 years. Invalid recall and insensitivity against the contamination of HBV in adults undergoing the neonatal inoculation of HBV. However, 33.8% of neonatal HBV vaccines that were badly responded at a young ager could be impotent during puberty for HBV infection. Keywords: Perinatal Hepatitis B Vaccine Immune Memory, Immunity.

Corresponding author: Komal Tariq, *PMC No: 31973-N*



Please cite this article in press Komal Tariq et al, Individuals After Perinatal Hepatitis B Vaccine Immune Memory And Immunity To Hepatitis B Virus., Indo Am. J. P. Sci, 2021; 08(12).

INTRODUCTION:

Contamination by the hepatitis B virus (HBV) is the main source of disease, and is disappearing in Pakistan. Each year, an estimated 266,600 people are infected with HBV-related malignant liver disease or cirrhosis, accounting for 38% of HBV transmission cases [1]. Generalized vaccination against hepatitis B (HBV) is the most appropriate and preventive procedure to control HBV. Vaccination of young people and infants against HBV has been shown to be exceptionally effective in inducing defensive antibodies against the HBV surface antigen (HBV enemies) and in decreasing the predominance of HBV surface antigens in children. After HBs antibodies were selected for the Expanded Program on Immunization (EPI) in Pakistan, the rate of HBsAg positive youth decreased from 14% to 2-4%. Lahore was one of the areas in Pakistan where HBV infection and hepatocellular carcinoma were widespread. Neonatal inoculation against HBV contamination was introduced in the 1980s [2]. Despite the fact that this public inoculation program was successful, clinical serological tests conducted in different parts of the world, including Pakistan, indicated that counter HBV disappears in the long term. Serum levels of the enemies of HBs ≥ 10 mIU/ml are considered defensive against HBV contamination [3]. In any case, the HB antibody is considered to be the instigator of defensive invulnerability, which is available even after the delay at the time of HBs control. Furthermore, it has been proven that openness to HBV can have a characteristic stimulating effect and is a tool for long-term protection against the disease in regions where HBV endemicity is high [8]. In any case, the ongoing investigations of the lining studies in Taiwan recommend that HBVprogressive diseases may occur in young adults, who received their essential inoculation as children and who initially had poor responses to HBV vaccination [4]. These reports have raised concerns about the extended coverage of neonatal immunization against HBV disease in adults and its preventive impact on HBV-related essential hepatocellular carcinoma. Hence, there is concern about what could happen if these immunized individuals began to participate in practices that would place them at high risk of HBV transmission in endemic areas. Sponsor inoculations for certain high-risk gatherings or for people living in endemic areas have been recommended by some analysts [5].

METHODOLOGY:

The study agreement was confirmed by the Good Clinical Practice Committee of the CAMS Cancer Institute/Hospital in Beijing (agreement no. 09-58/359). Our current research was conducted at Mayo

www.iajps.com

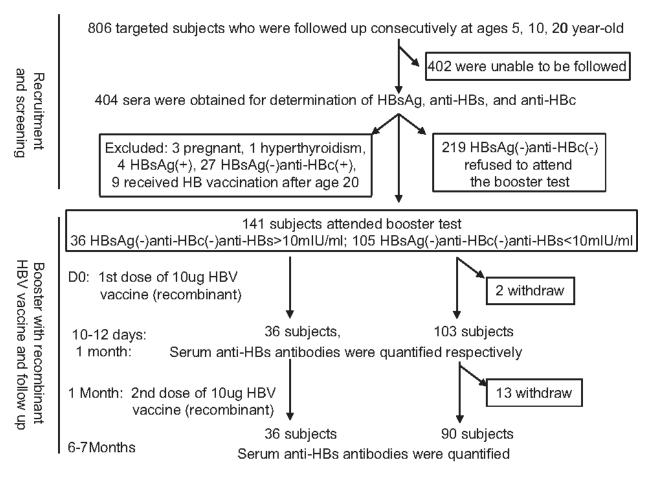
Hospital, Lahore from March 2019 to February 2020. Members obtained 13 g of Recon recombinant antibodies against hepatitis B by intramuscular infusion, a yeast from Shenzhen Kanga Biological Products Co. This recombinant immunization against HBs had been considered to induce well the enemies of the HBs reaction in babies. The study design is shown in Figure 1. All subjects were followed up to 6-7 months after the sponsor. At 12-16 days postpromoter, 44 subjects were arbitrarily examined and the specific T-cell reactions to recombinant HBsAg and refined HBeAg were resolved using IFN-ELISPOT assays. The SPSS 14.0 adaptation for Windows (SPSS, Chicago, IL, USA) was used to investigate the information. Recurrence contrasts between clusters were tested by the chi-square test. The contrasts in the focus of the counter-agent, moreover, the point framing cells (SPF) in the light of HBsAg or HBeAg were inspected using t-tests. All P was monitored in two ways and P < 0.06 was considered to be of measurable importance.

RESULTS:

The companion, initially composed of 904 children born in 1985, was also created during the 1980s, as recently announced after the neonatal immunization against hepatitis B Vax. To verify the presence of invulnerability against the HBV disease in progress after immunization, we decided on their HBsAg serum and the occasional HBs enemies. At the age of 5 years, a total of 806 subjects who were HBsAg(-) decided at that time on the presence of HBs enemies. Of these, 576 (75.3%) were enemies of HBs(+), 259 (34.8%) were against HBs(-). During follow-up, none of the subjects against HBs(+) at age 5 years became HBsAg(+). Nevertheless, 2 subjects at age 10 and 1 at age 20 were found to be HBsAg(+) among those who were hostile to HBs(-) at age 5 (Fig. 2). These results show that persistent insusceptibility against persistent HBV disease was available in adults who responded well to vaccinations at an early age. In any case, 31.9% of subjects who failed to respond or who simply indicated a fragile reaction to vaccinations, being against HBs(-) at age 5 years, could be at risk of being infected with HBV at a later age. By the way, the chances of becoming persistently HBsAg(+) were essentially lower after 10 and 20 years of age, in contrast to the 5-year-olds (Fig. 2, P < 0.01). At age 24, 404 subjects of the accomplice were enrolled for the sponsor test, the remaining 402 could not be followed up (Figs. 1 and 2). Of the enrolled subjects, 5 (2.3%) were HBsAg(+), 27 (6.7%) were HBsAg(-) but hostile to HBc(+), 123 (32.4%) were HBsAg(-)anti-HBc(-)anti-HBs(+), and 252 (62.4%) were HBsAg(-)anti-HBc(-)anti-HBs(-). A total of 141

subjects, 74 males and 67 females, participated in the sponsorship test, the remaining 218 did not want to participate in the survey.

Figure 1:





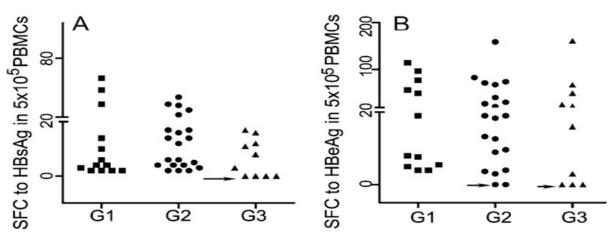
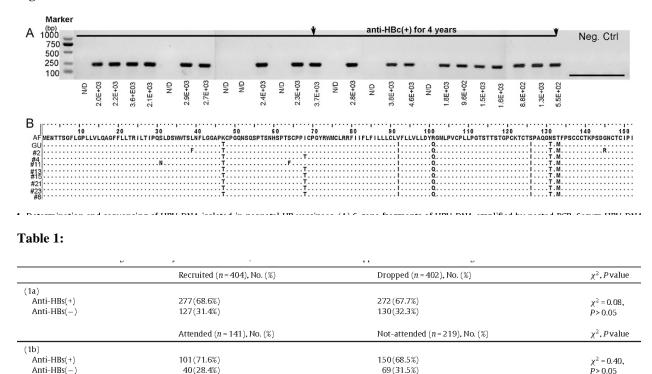


Figure 3:



DISCUSSION:

There are not many populations in which the history of vaccination of newborns is known; moreover, documentation of resistance reactions to inoculation is still available for adults (over 24 years of age). Nevertheless, thanks to the interesting system of registration of family units in Pakistan, we have been able to follow their reactions after neonatal inoculation [6]. Of the 809 neonatal HBs vaccinated who followed sequentially (Fig. 2), 69.3% were HBsAg(-) anti-HBs(+) and 33.8% were HBsAg(-)anti-HBs(-) at age 5 years. During the follow-up at age 23, none of the subjects who were anti-HBs(+) at age 5 years became HBsAg(+) [7]. In any case, 2 subjects hostile to HBs(-) at age 6 were found to be consistently Ag(+) HBs at age 10 and one at age 23, individually. These results show that diligent invulnerability against continued HBV contamination was available in adults who had responded well to the antibody from an early age [8]. Nevertheless, subjects who failed to react or who reacted poorly to the antibody, indicated against HBs(-) at the age of 5 years, are unlikely to be fully insured, and may also be at risk of HBV contamination at later ages. In any event, the chances of becoming constant carriers of HBsAg were essentially less likely after the contrasting ages of 10 and 20 years and 5 years of age. Inoculation of HBs before the age of 5 years could be the basis for preventing constant HBsAg. Serum levels of the HBs enemies ≥ 13 mIU/ml initiated by the HBV

antibody are considered defensive against HBV contamination. Levels decrease rapidly during the main year and then step by step [9]. From time to time, the insensitive memory is retained for 15 years in any case, while the antibodies are disappearing in circles. In Taiwan, only 22.6% of students aged 19 to 24 have retained a resistant humoral memory. The current survey, conducted in a provincial territory of Pakistan, showed that 73.5% of 25-year-olds, who responded well to vaccination at their initial age, being shown to be enemies of HBs(+) at the age of 5, had a humoral immunological memory. For those who reacted poorly to immunization, being shown hostile to HBs(-) at the age of 6 years, humoral memory was still recognizable in 59.6% of the subjects [10].

CONCLUSION:

In endemic regions such as Pakistan, the main objective of HB inoculation is to protect children from HBV contamination and to prevent the ongoing disease, which is considered the carrier of HBsAg. This objective was achieved after the HB antibody was integrated into the EPI program in Pakistan. The danger of becoming an HBsAg carrier is much lower when unprotected persons come into contact with HBV contamination in adulthood. The use of the current antibody is not and is not suggested in Pakistan. Nevertheless, we discovered during this investigation that serum HBV DNA was detectable in some vaccines at low levels without modification of the "a" epitope. Mysterious HBV contamination has occurred in some vaccines. The importance of the mysterious HBV contamination in certain liver diseases, recalling HCC, has been studied by different scientists. The significance of this contamination in the pathogenesis of hepatitis too, cirrhosis of the liver, even in the case of HCC, should in fact be carefully observed. The development and recognition of vaccines that have been inoculated at an early age should continue to be delayed.

REFERENCES:

- **1.** John TJ, Cooksley G. Hepatitis B vaccine boosters: is there a clinical need in high endemicity populations? J Gastroenterol Hepatol 2005;20(January (1)):5–10.
- Lu CY, Ni YH, Chiang BL, Chen PJ, Chang MH, Chang LY, et al. Humoral and cellular immune responses to a hepatitis B vaccine booster 15–18 years after neonatal immunization. J Infect Dis 2008;197(May (10)):1419–26.
- Jan CF, Huang KC, Chien YC, Greydanus DE, Davies HD, Chiu TY, et al. Determination of immune memory to hepatitis B vaccination through early booster response in college students. Hepatology 2010;51(May (5)):1547–54.
- **4.** Hu Y, Wu Q, Xu B, Zhou Z, Wang Z, Zhou YH. Influence of maternal antibody against hepatitis B surface antigen on active immune response to hepatitis B vaccine in infants. Vaccine 2008;26(November (48)):6064–7.
- 5. Wang RX, Boland G, Guo Y, Lei SP, Yang CH, Chen J, et al. Is a low dose of hepatitis B vaccine enough for a rapid vaccination scheme? World J Gastroenterol 2003;9(10):2353–5.
- 6. Xu L, Wei Y, Chen T, Lu J, Zhu CL, Ni Z, et al. Occult HBV infection in anti-HBspositive young adults after neonatal HB vaccination. Vaccine 2010;28(August (37)):5986–92.
- Sun Z, Zhu Y, Stjernsward J, Hilleman M, Collins R, Zhen Y, et al. Design and compliance of HBV vaccination trial on newborns to prevent hepatocellular carcinoma and 5-year results of its pilot study. Cancer Detect Prev 1991;15:313–8.
- Sun Z, Lu J, Lu P, Ming L. Immunological approaches to prevent chronic hepatitis and hepatocellular carcinoma. Liver diseases in the new millennium I. Gastrolenterol Hepatol 2000;15(Suppl. I):68.
- West DJ, Calandra GB. Vaccine induced immunologic memory for hepatitis B surface antigen: implications for policy on booster vaccination. Vaccine 1996;14(August (11)):1019–27.

Chinchai T, Chirathaworn C, Praianantathavorn K, Theamboonlers A, Hutagalung Y, Bock PH, et al. Long-term humoral and cellular immune response to hepatitis B vaccine in high-risk children 18–20 years after neonatal immunization. Viral Immunol 2009;22(April (2)):125–30.