

Reproducibility of Scientific Results (Central Banks)

Lars Vilhuber Cornell University

The opinions expressed in this talk are solely the authors, and do not represent the views of the U.S. Census Bureau, the American Economic Association, or any of the funding agencies.

C Lars Vilhuber C Lars Vilhuber

Context



American Economic Review



The American Economic Review is a general-interest economics journal. Established in 1911, the AER is among the nation's oldest and most respected scholarly journals in economics.

American Economic Review: Insights

AER: Insights is designed to be a top-tier, general-interest economics _ journal publishing papers of the same quality and importance as those in the AER, but devoted to publishing papers with important insights that can be conveyed succinctly.

Journal of Economic Perspectives

_

0

-

Journal of Economic Literature



The Journal of Economic Literature (JEL), first published in 1969, is designed to help economists keep abreast of and synthesize the vast flow of literature.

American Economic Journal: Applied Economics



American Economic Journal: Applied Economics publishes papers covering a range of topics in applied economics, with a focus on empirical microeconomic issues.

American Economic Journal: Macroeconomics



American Economic Journal: Macroeconomics focuses on studies of aggregate fluctuations and growth, and the role of policy in that context.

American Economic Journal: Microeconomics



Microeconomics publishes papers focusing on microeconomic theory; industrial organization; and the microeconomic aspects of

international trade, political economy, and finance.

The Journal of Economic Perspectives (JEP) fills the gap between the general interest press and academic economics journals.

American Economic Journal: Economic Policy





AEA Data & Code Availability Policy (2019)

- It is the policy of the American Economic Association to publish papers only if the data used in the analysis are <u>clearly and precisely</u> documented and <u>access to the data and code is clearly and precisely</u> <u>documented and is non-exclusive to the authors.</u>
- Authors of accepted papers that contain empirical work, simulations, or experimental work must provide, prior to acceptance, the data, programs, and other details of the computations sufficient to permit replication, as well as information about access to data and programs.



Current efforts at the AEA

Pre-emptively improve code archives

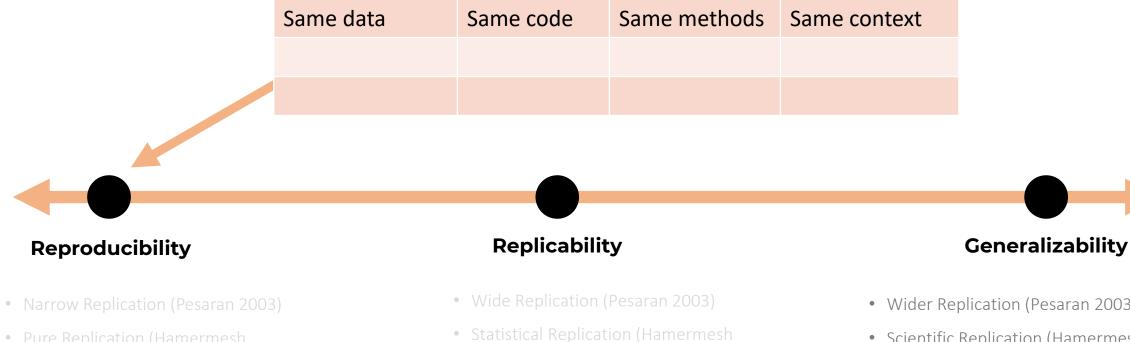
- By conducting reproducibility checks when we can
- By working with groups that conduct reproducibility checks when we cannot

• Better archives

- Greater transparency of the code and data archives
- Better provenance tracking
 - Leave code where it is when appropriate
 - Leave data where it is almost always
 - Display that information



https://doi.org/10.17226/25303

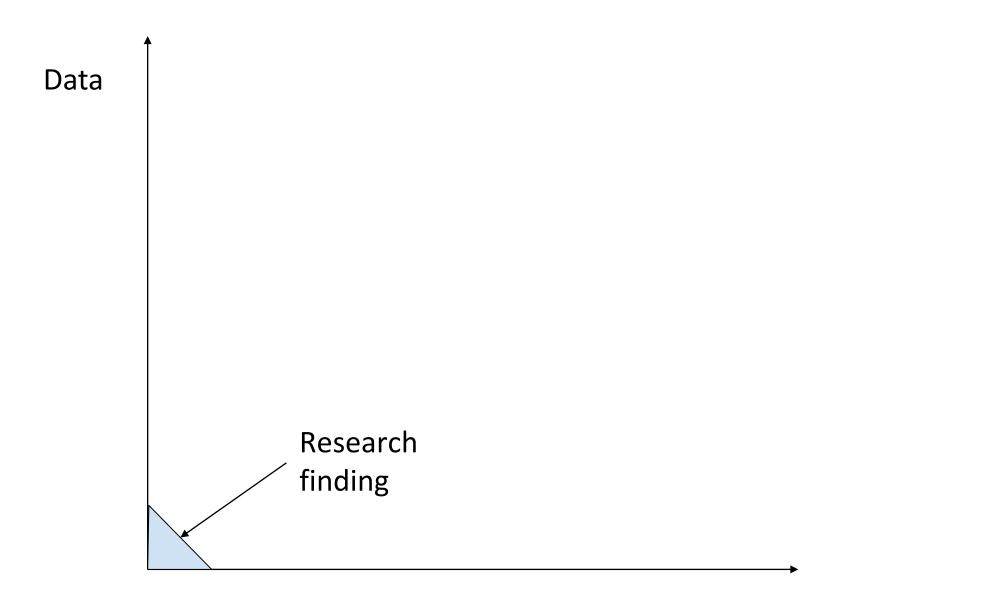


- Pure Replication (Hamermesh
- Verification (Clemens 2015)

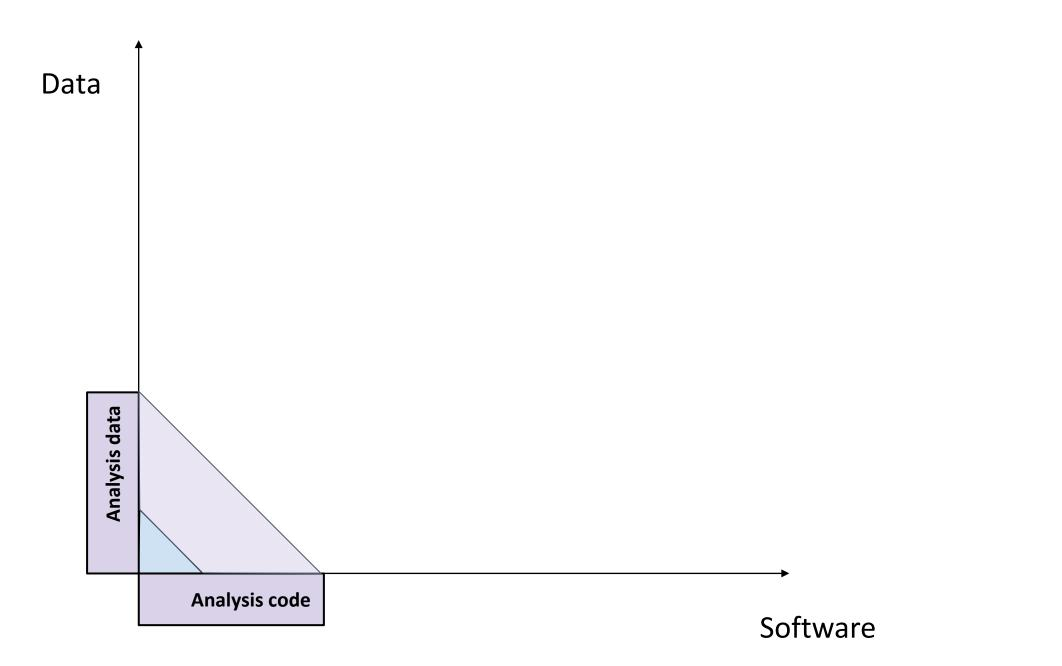
- Reproduction/Reanalysis (Clemens 2015)

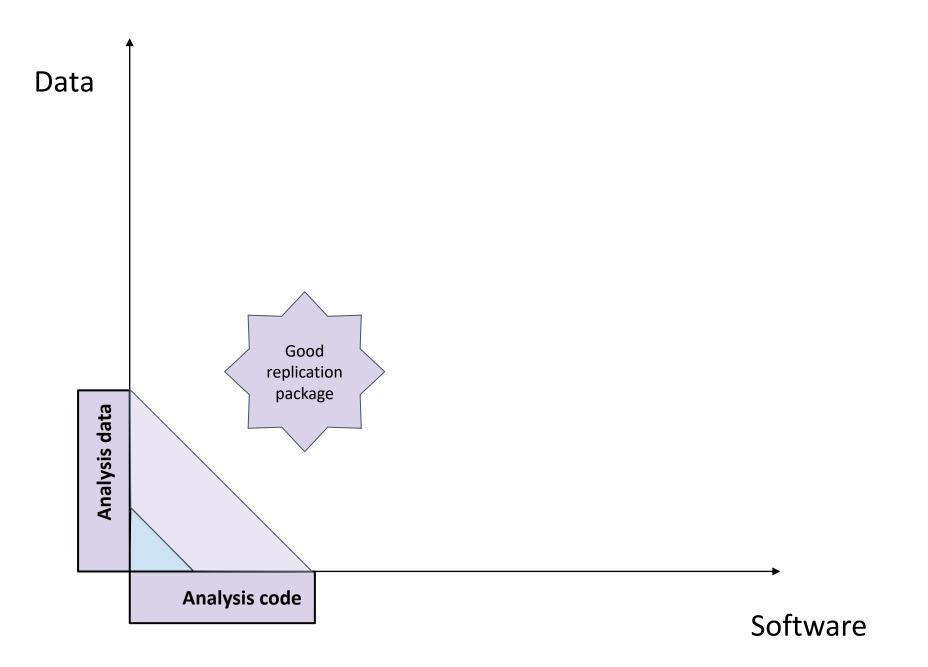
- Wider Replication (Pesaran 2003)
- Scientific Replication (Hamermesh 2007)
- Reanalysis/Robustness (Clemens 2015)

Status quo ante

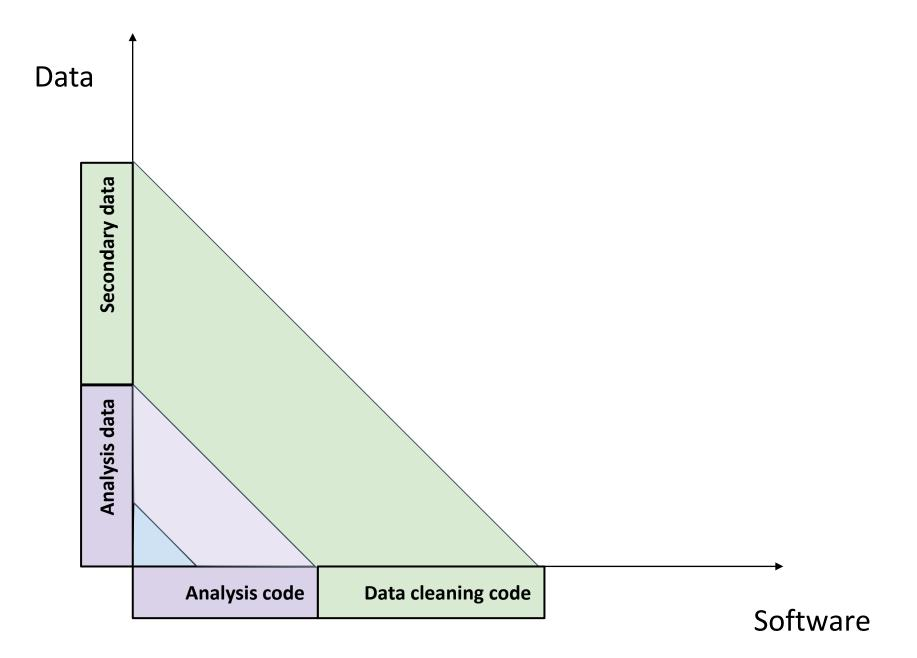


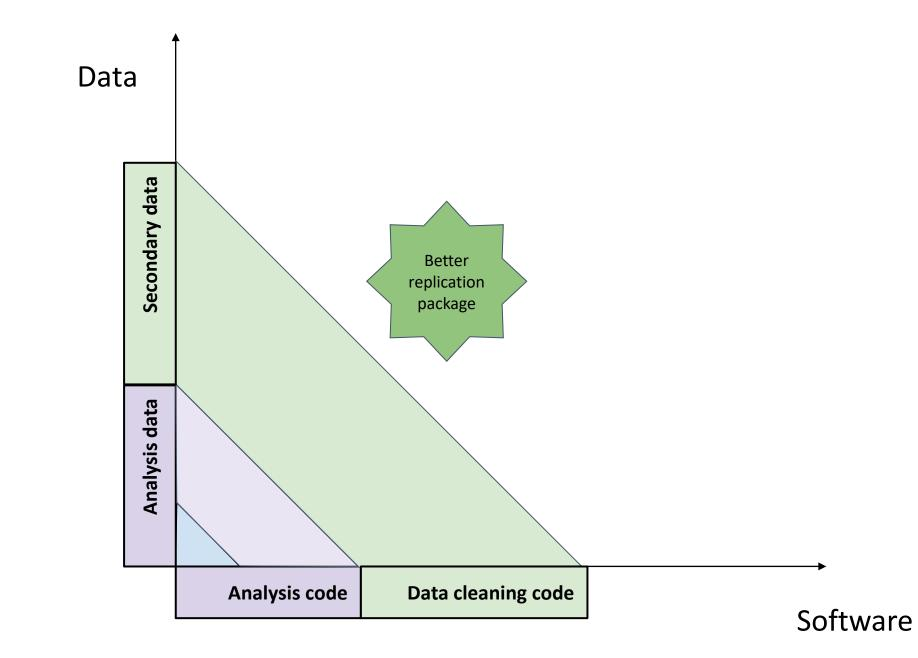
Software

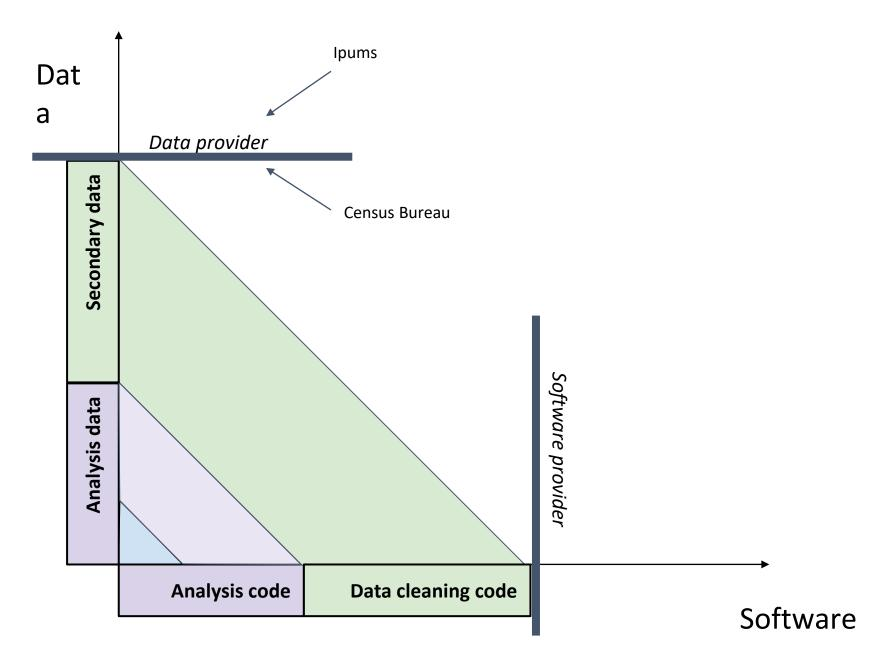


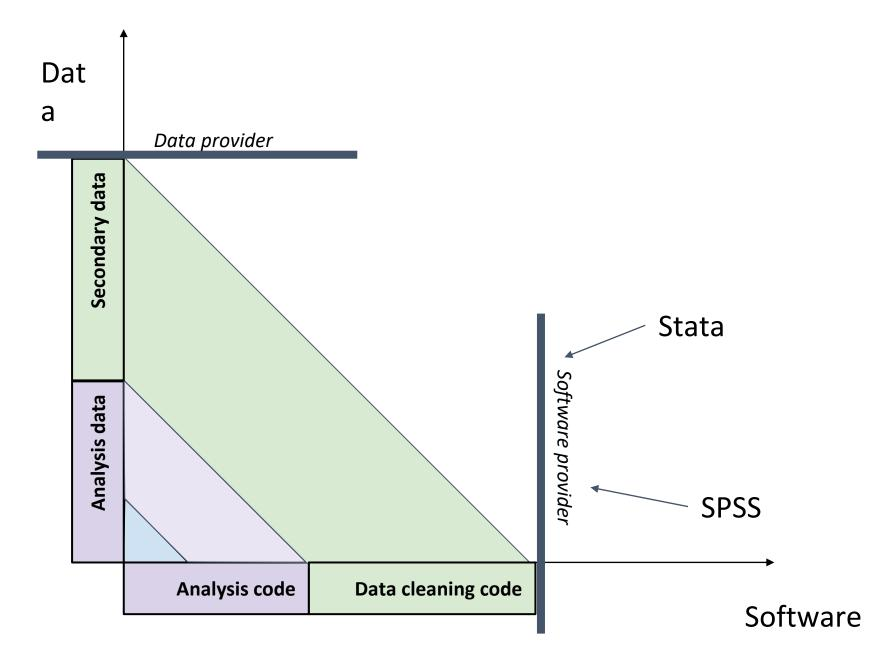


Status quo









Topics



- Data Provenance
 - Typical Macro
 - Commercial data intermediaries
 - Commercial data sources

- Reproducibility in Secure Remote Access Systems
 - External pre-publication [cascad], as-publication [Marianne], postpublication [ReplicationWiki, SSRP]



- Is this an academic discussion only?
 - Policy briefs and reproducibility [Sylverie]
 - New types of publications (Dynamic / interactive documents) [Julia]

- Pushing the technological frontier
 - Docker for interactive use [Thibaud]
 - Continuous-integration in public and private spheres
 - Certificates of reproducibility

Data provenance



Poor citation practices

• Macrodata:

"We use data downloaded from the Bureau of Economic Analysis..."

• Microdata:

"... this paper uses data from the Current Population Survey..."



Three pieces

Where did the author get the data? Where can others get the same data? Where does the value-added data go?



Three pieces


Where did the author get the data? Where can others get the same data?

Challenge: Authors are bad at documenting provenance



1. Importance

Data should be considered legitimate, citable products of research. Data should be accorded the same importance in the scholarly record as citat research objects, such as publications[1].



2. Credit and Attribution

Data citations should facilitate giving scholarly credit and normative and le attribution to all contributors to the data, recognizing that a single style or of attribution may not be applicable to all data[2].

3. Evidence

In scholarly literature, whenever and wherever a claim relies upon data, the corresponding data should be cited[3].

4. Unique Identification

A data citation should include a persistent method for identification that i actionable, globally unique, and widely used by a community[4].

5. Access

Data citations should facilitate access to the data themselves and to such

Data Citation Synthesis Group: Joint Declaration of Data Citation Principles. Martone M. (ed.) San Diego CA: FORCE11; 2014 [https://www.force11.org/group/joint-declaration-data-citationprinciples-final].



How do you document when you cannot when you cannot wrong uestion.

How do you document data provenance?

- What do you need to request?
 - Name, specification, DOI, etc.
- Where do you need to request it?
 - Website, an archive, a Freedom of Information Act officer, etc.
- Details, details:
 - Copy of your request form?
 - Copy of your request letter?
 - Etc.
- Don't assume (too much) prior knowledge!



1. Importance

Data should be considered legitimate, citable products of research. Data should be accorded the same importance in the scholarly record as citat research objects, such as publications[1].



2. Credit and Attribution

Data Citation Principles

1 Bureau of Labor Statistics. 2000–2010. "Current Employment Statistics: Colorado, Total Nonfarm, Seasonally adjusted - SMS0800000000000001." United States Department of Labor. http://data.bls.gov/cgi-bin/surveymost?sm+08 (accessed February 9, 2011).

corresponding data should be cited[3].

4. Unique Identification

A data citation should include a persistent method for identification that i actionable, globally unique, and widely used by a community[4].

WHELEVEL & CIMIT

5. Access

Data citations should facilitate access to the data themselves and to such

Data Citation Synthesis Group: Joint Declaration of Data Citation Principles. Martone M. (ed.) San Diego CA: FORCE11; 2014 [https://www.force11.org/group/joint-declaration-data-citationprinciples-final].



How did you get the data in first place?

- You applied for the data through a process
- You **purchased** the data from a provider
- You signed an Non-Disclosure Agreement (NDA) with a company
- Your university has an agreement with a data provider

...





How did you get the data in first place?

- You applied for the data through a process
- You **purchased** the data from a provider
- You signed an Non-Disclosure Agreement (NDA) with a company
- Your university has an agreement with a data provider

...

• Be thorough

- Do not assume that the reader knows the details, or the conditions
- Be cognizant of what your university might have contributed
 - Maybe they set up a local access point
 - Maybe a safe room



You must have described the data

THE WORLD BANK

- You must have <u>named</u> the dataset you wanted
- You downloaded the data from from an <u>online query system</u>
- You <u>specified the extract</u> from a company database (in words, in SQL, etc.)

...

Variables Layout Styles	Save Share Embed	Clear Selection
Database	Available 79 Selected	
 Country 	Available 264 Selected	0
	All Countries Aggrega	ites
⊻ × 1 Er	nter Keywords for 🔍 🍸 👻	23
ABCDEFGHIJKLM	NOPQRSTUVWYZ	
(i) 🗌 Afghanistan	i 🗌 Albania	^
i 🗌 Algeria	🛈 🗌 American Samoa	
i 🗌 Andorra	i 🗌 Angola	
🕕 🗌 Antigua and Barbuda	(i) 🗌 Argentina	
(i) 🗌 Armenia	i 🗌 Aruba	
i 🗌 Australia	(i) 🗌 Austria	
i 🗌 Azerbaijan	🛈 🗌 Bahamas, The	
🕕 🗌 Bahrain	🕕 🗌 Bangladesh	
⊙ □ Parbadas		~
Create Custom Group 🔻 ?		
> Series	Available Selected	0

Français				
Help us improve this sectio	n of the site. Can we get your feedback?	Click here >	\propto	
				III Table
w				
Add Country (0) Add Series (0) Add Time (0)			
	Please select variables from eac report. You can select from left Country Series Time			
			Ар	ply Chan



You must have described the data

- You must have <u>named</u> the dataset you wanted
- You downloaded the data from from an <u>online query system</u>
- You <u>specified the extract</u> from a company database (in words, in SQL, etc.)

...

- Be thorough and precise
 - Is there a unique identifier?
 - Does your provider have a unique way of accessing it?
 - Is each access a custom dataset?
 - Does the provider keep older versions?

Guidance



Direct guidance



lournals

Journals Annual Meeting Careers Resources EconLit EconSpark Q

Membership About AEA Log In

Home > Journals > AEA Journals: Policies > Sample References

American Economic Review	
AER: Insights	
AEJ: Applied Economics	
AEJ: Economic Policy	
AEJ: Macroeconomics	
AEJ: Microeconomics	
lournal of Economic Literature	
lournal of Economic Perspection	/es
AEA Papers & Proceedings	

Adhama Cultanihan Lanin

Sample References

Styles of the AEA

We use the Chicago Manual of Style Author-Date system for all common publication types.

The following examples are intended to provide information for less common sources.

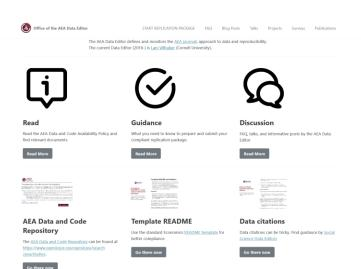
Datasets

When referencing datasets, please include the author name or name of the provider hosting the data, the year the data were collected or posted, the name or title of the dataset, the name of the database if applicable, and any other information necessary for one to retrieve the data. Please include the date accessed in parentheses at the end.

For data references specifically associated with a published paper, please include the Author Name(s). Year. "Paper Title: Dataset." Journal Name. Location of the data.

Examples

- 1 Bureau of Labor Statistics. 2000–2010. "Current Employment Statistics: Colorado, Total Nonfarm, Seasonally adjusted - SMS08000000000000001." United States Department of Labor. http://data.bls.gov/cgibin/surveymost?sm+08 (accessed February 9, 2011).
- 2 Leiss, Amelia. 1999. "Arms Transfers to Developing Countries, 1945–1968." Inter-University Consortium for Political and Social Research, Ann Arbor, MI. ICPSR05404-v1. https://doi.org/10.3886/ICPSR05404.
 - 3 Romer, Christina D., and David H. Romer. 2010. "Replication data for: The Macroeconomic Effects of Tax Changes:





Enhanced guidance



Data and Code Guidance by Data Editors

Guidance for authors wishing to create data and code supplements, and for replicators.

Cite this page as: Social Science Data Editors. 2021. "Guidance on Data Citations". Data and Code Guidance by Data Editors. Accessed at https://social**Guidance on Data Citations**

- On this page:
 - What is not a data citation
 o Better
- Why data citations
- Generic Guidance
- Websites
- Online databases
- Data distributed as supplementary data
- Specific Guidance
 - Producer
 - Distributor
 - Dates
 - Many related datasets
 - Offline access mechanism
 - Confidential databases
 - No formal access mechanism
 - Data provider cannot be named

One of the most vexing issues is how to cite data. This document goes through a few common scenarios not covered elsewhere.

What is not a data citation



A template README for social science replication packages.

The template README provided on this website is in a form that follows best practices as defined by a number of data editors at social science journals.

Authors: Lars Vilhuber, Miklos Kóren, Joan Llull, Marie Connolly, Peter Morrow

This project is maintained at socialscience-data-editors/template_README

Disclaimer

DOI 10.5281/zenodo.4319999

A template README for social science replication packages

The template README provided on this website is in a form that follows best practices as defined by a number of data editors at social science journals. A full list of endorsers is listed in Endorsers.

Versions

The most recent version is available at https://social-science-dataeditors.github.io/template_README/. Specific releases can be found at https://github.com/social-science-data-editors/template_README/releases.

Formats

The template README is available in a variety of formats:

- HTML (best for reading)
- LaTeX

Word

PDF

Markdown

Description

The typical README in social science journals serves the purpose of guiding a reader through the available material and a route to replicating the results in the research paper, including the description of the origins of data and/or description of programs. As such, a good README file should first provide a brief ourniew of the available material and a brief availed as



Element of a (data) citation

<u>ICPSR</u> notes that a citation should include the following items:

- Author
- Title
- Distributor
- Date
- Version
- Persistent identifier



Element of a (data) citation

<u>ICPSR</u> notes that a citation should include the following items:

- Author
- Title
- Distributor
- Date
- Version
- Persistent identifier

Suggested Citation:

S&P Dow Jones Indices LLC, S&P 500 [SP500], retrieved from FRED, **Federal Reserve Bank of** St. Louis; https://fred.stlouisfed.org /series/SP500, June 26, 2020.



Example 4: German Restricted-access



RESEARCH DATA CENTRE (FDZ) of the German Federal Employment Agency (BA) at the Institute for Employment Research (IAB)

Home Newsletter Jobs Contact Data Privacy Imprint

BHP 7518 v1 (current)

Data Version	DOI (Li	nk to Description of Data Versio	Availability (yyyy-mm- n) dd)
BHP 7518 v1 (current)	10.5164	4/IAB.BHP7518.de.en.v1	2020-01-13
BHP 7517 v1	10.5164	4/IAB.BHP7517.de.en.v1	2018-12-12
BHP 7516 v1	10.5164	4/IAB.BHP7516.de.en.v1	2018-04-11
Data Archive Data Access Campus Files Publications Events	nationality. Means and r	and broken down by gender, age, occupational status, qua nedians of wages for full-time employees are given, too. Ac yout (gross) worker flows and about foundations and closur t.	lditional datasets
Projects of FDZ users FDZ Projects Complaint point of the RatSWD	Old versions are only av Projects. Data Version	vailable for replication studies and only in justified exception	
Figures of the FDZ		DOI (Link to Description of Data Version) do	1)

0000 04 40



Element of a (data) citation

<u>ICPSR</u> notes that a citation should include the following items:

- Author
- Title
- Distributor
- Date
- Version
- Persistent identifier

Constructed Citation:

Institute for Employment Research (IAB), **Establishment History Panel** 1975-2018. Accessed via the **Research Data Centre (FDZ)** of the German Federal **Employment Agency DOI:** 10.5164/IAB.BHP7518.de.en. v1 June 26, 2020.



Example 4: German Restricted-access

Establishment History Panel (BHP) – Version 7518 v1

DOI: 10.5164/IAB.BHP7518.de.en.v1

Summary

Data source:

Data Access

The IAB Establishment Panel is available via the following ways of access:

On-site use at the FDZ. Further information on Applying for on-site use.

Remote data Access. Further information on Applying for remote data access.

nationality. Means and medians of wages for full-time employees are given, too. Additional datasets providing information about (gross) worker flows and about foundations and closures of establishments are available on request.

Dataset Descriptions and Frequencies

German

- DOI: 10.5164/IAB.FDZD.2001.de.v1
- FDZ-Datenreport 01/2020
- Fallzahlen und Labels

English

DOI: 10.5164/IAB.FDZD.2001.en.v1



Crafting data citations

In some cases, governments have list of their (named) registers. For instance, <u>Statistics Denmark</u> provides the full list of registers at

http://www.dst.dk/extranet/forsk ningvariabellister/Oversigt%20ove r%20registre.html.

These can be used to craft data citations:

Statistics Denmark. 2020. "Døde i Danmark (DOD, Deaths in Denmark), 1970-2019 [database]", Danmarks Statistiks Forskningsservice, accessed (xxx).

 README can point to the codebook for each register, e.g., <u>https://www.dst.dk/extranet/Fo</u> <u>rskningVariabellister/DOD%20-</u> %20D%C3%B8de%20i%20Danm <u>ark.html</u> for the aforementioned "DOD" register.

https://social-science-data-editors.github.io/guidance/addtl-data-citationguidance.html#confidential-databases



Element of a (data) citation

ICPSR notes that a citation should include the following items:

- Author
- Title
- Distributor
- Date
- Version
- Persistent identifier

Constructed Citation:

Statistics Denmark, "Døde i Danmark (DOD, Deaths in Denmark), 1970-2019" [database]. Accessed via the Danmarks Statistiks Forskningsservice http://www.dst.dk/extranet/ forskningvariabellister/Overs igt%20over%20registre.html June 26, 2020.



Crafting data citations

In some cases, governments have list of their (named) registers. For instance, <u>Statistics Denmark</u> provides the full list of registers at

http://www.dst.dk/extranet/forskni ngvariabellister/Oversigt%20over%2 Oregistre.html.

These can be used to craft data citations:

Statistics Denmark, "Døde i Danmark (DOD, Deaths in Denmark), 1970-2019" [database]. Accessed via the Danmarks Statistiks Forskningsservice http://www.dst.dk/extranet/forskningvariabellister/Ov ersigt%20over%20registre.html June 26, 2020.

 README can point to the codebook for each register, e.g., <u>https://www.dst.dk/extranet/Forsk</u> <u>ningVariabellister/DOD%20-</u> <u>%20D%C3%B8de%20i%20Danmark</u> .html for the aforementioned "DOD" register.

https://social-science-data-editors.github.io/guidance/addtl-data-citationguidance.html#confidential-databases



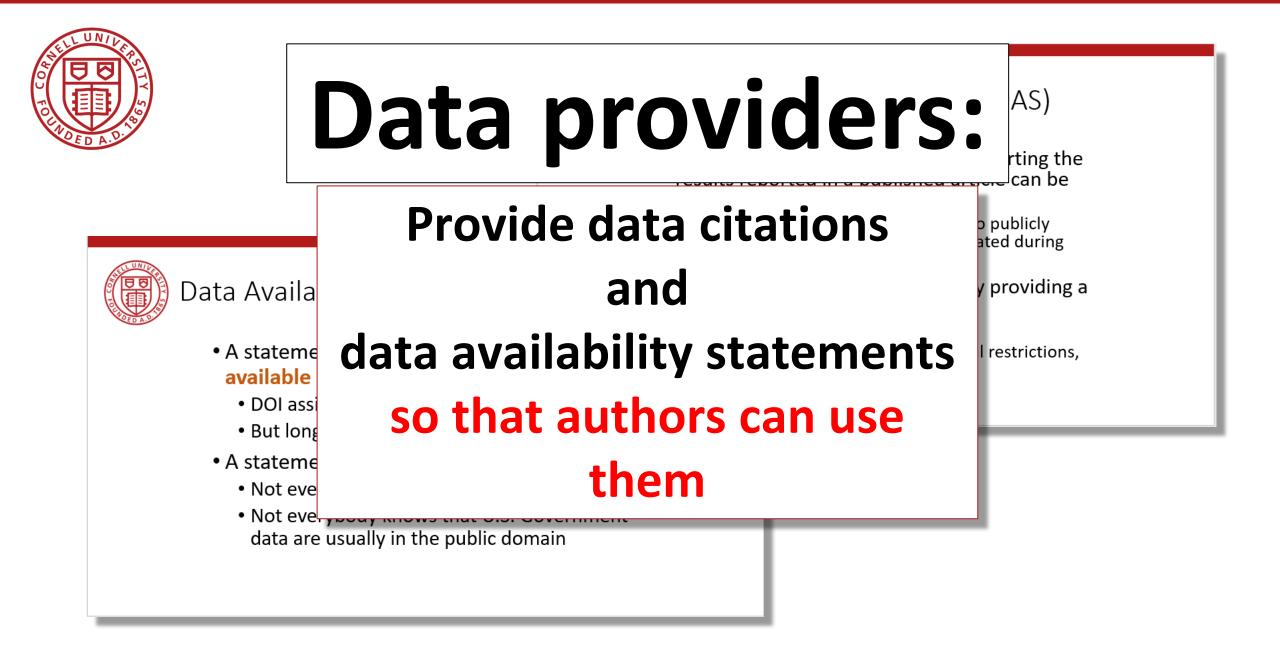
Element of a (data) citation

<u>ICPSR</u> notes that a citation should include the following items:

- Author
- Title
- Distributor
- Date
- Version
- Persistent identifier

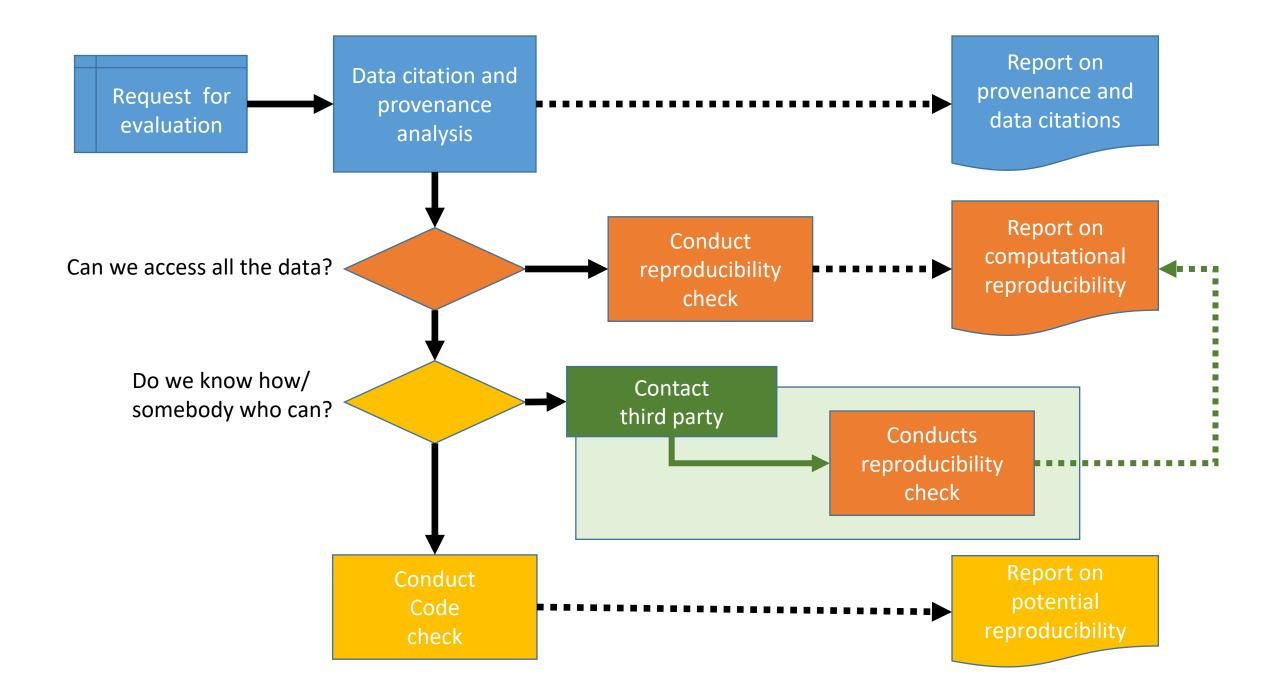
Constructed Citation:

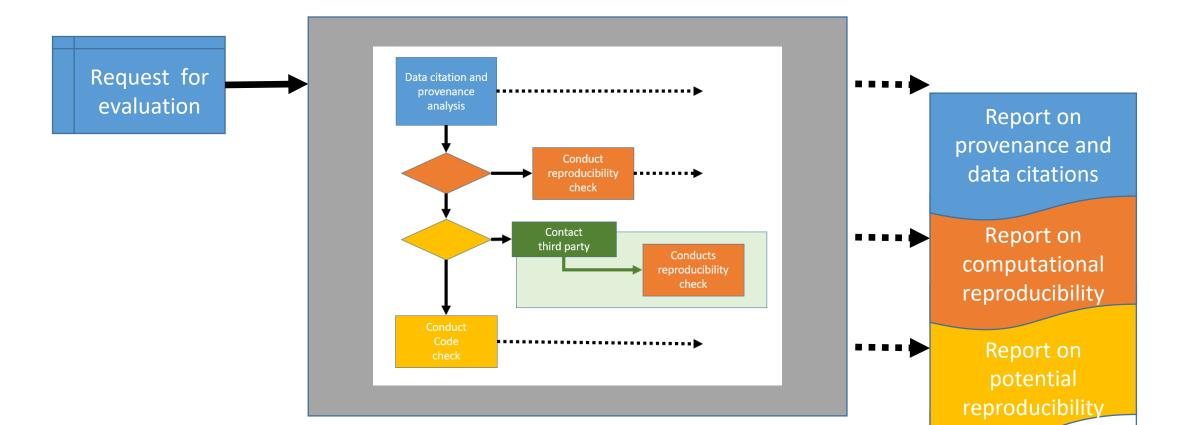
US Census Bureau, Longitudinal Business Database (LBD) 1975-2018. Last accessed via the Federal Statistical Research Data Centre (FSRDC) June 26, 2020.



Reproducibility in RDCs

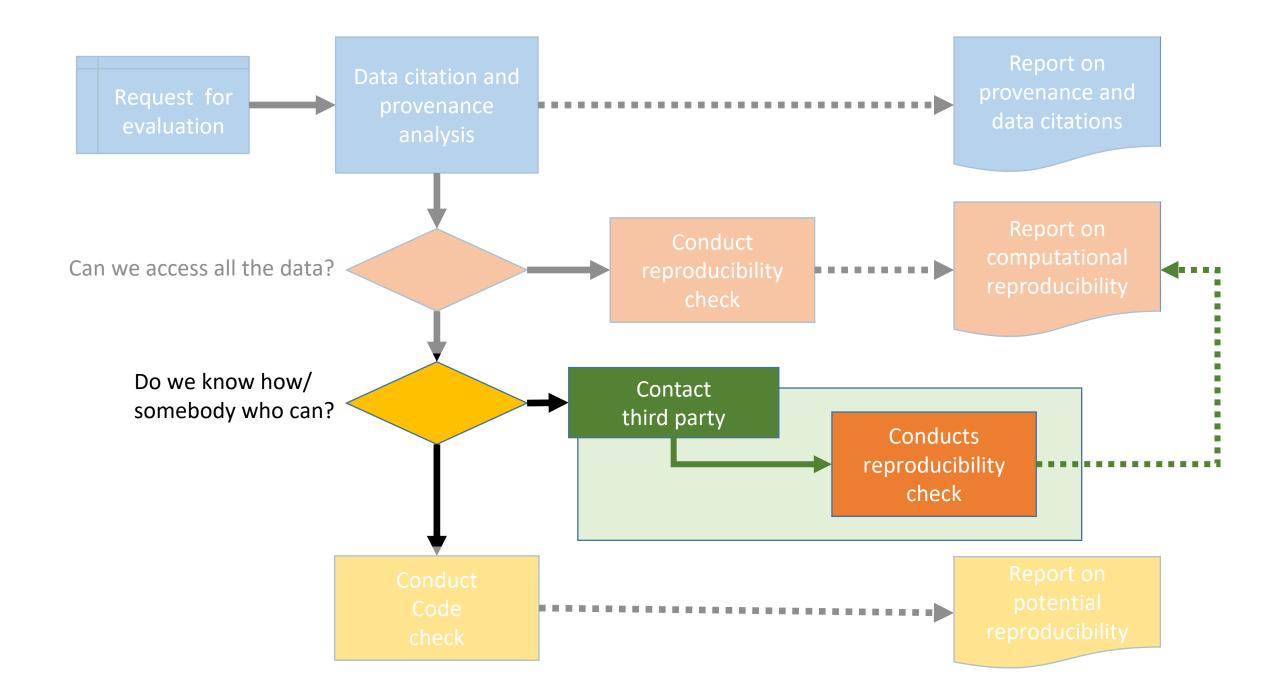
Challenge: How to verify reproducibility when data is restricted?





Summary indicator

of reproducibility



Chan enge: How t verify reproduci ility when data is restricted?



Alternative methods

- Request access to the data ourselves
 - We requested access to SOEP data (Germany) X
 - We requested access to IAB, BLS
 , others
 - We have access to Brazilian data
 - Sign DUA with eBay ✓, Kilts ✓, Zillow য়, etc.

Chancin e: How to verify reprod cibility when data restricted?



Verification services

Cascad the first certification agency for scientific code & data

A cascad certification allows researchers to signal the reproducibility nature of their research to their peers

CASD C. PROJETS DONNÉES Secure Data Hub 🔆 Travail, Emploi / 189 Société, Justice, Éducation / 113 Économie, Entreprises, Finance / Environnement, Agriculture / ¹⁸⁷ Santé / 244



Alternative methods

- Request access to the data ourselves
 - We requested access to SOEP data (Germany) X
 - We requested access to IAB, BLS
 , others
 - We have access to Brazilian ✓ data
 - Sign DUA with eBay ✓, Kilts ✓, Zillow X, etc.

- Ask others (staff/ students) to run code for us
 - cascad for Swedish ✓, French ✓
 confidential data



Chanch e: How to verify reproducibili / when data is restr cted?



Alternative methods

- Request access to the data ourselves
 - We requested access to SOEP data (Germany) X

 - We have access to Brazilian

 data
 - Sign DUA with eBay ✓, Kilts ✓, Zillow X, etc.

- Ask others (staff/ students) to run code for us
 - cascad for Swedish ✓, French ✓
 confidential data
 - Asked masters student at IFAU on different paper w/ Swedish
 - Asked staff at IAB ✓, BLS ✓, Census Bureau X, Banco de Portugal (BPLIM) ?, etc.
 - Ask graduate students of the same research group (honors system)

Alternative 3rd party?

Alternative 3rd party?

Look left/right



Consider the following "game"

- Think of your latest term paper/ Then: thesis proposal/ anything
- Package it up
 - Has to be complete
- Put it on Dropbox/ floppy/ Github



Consider the following "game"

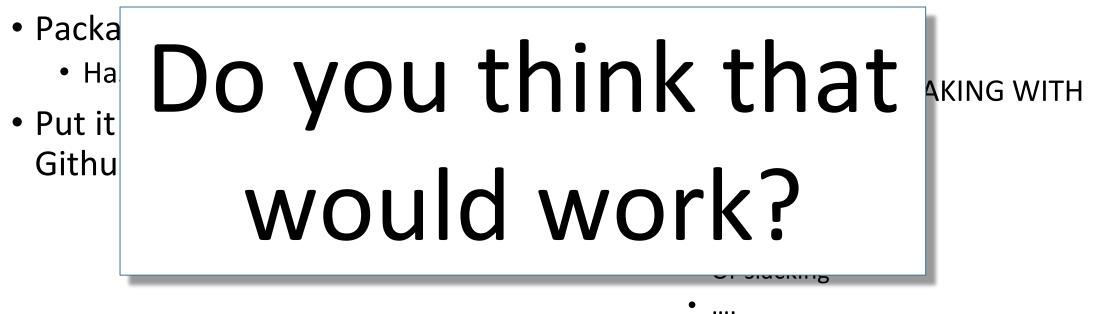
- Think of your latest term paper/ thesis proposal/ anything
- Package it up
 - Has to be complete
- Put it on Dropbox/ floppy/ Github

- Then:
 - Ask your neighbor to run your
 - get your data,
 - Run your code
 - WITHOUT EVER SPEAKING WITH YOU
 - Or emailing
 - Or texting
 - Or tik-toking
 - Or slacking
 -



Consider the following "game"

- Think of your latest term paper/
 Then:
 thesis proposal/ anything
 Ask your latest term paper/
 - Ask your neighbor to run your





How to prepare the replication package

• README

Now ask an RA/ colleague/

AEA Data and Code Guidance



AMERICAN ECONOMIC

Guidance for authors and code sup replicators.

Steps for the Third-party Replicator

- Download the author's replication archive(s) from the designated URL (public, or privately shared)
- Ensure access to any confidential files that are described in the replication archive's README

 $\circ\,$ The replicator should consider whether a third-party person not

ironment could reasonably olely on the instructions in the

That's our **Protocol**!

- Follow the checklist to conduct the reproducibility exercise, relying exclusively on the README for instructions and guidance.
- Write a report
- Send the report to the AEA Data Editor
- Report any interactions with the author in the course of conducting the reproducibility exercise (help, assistance, clarifications)

Academia only?


Paradigm shifts



CONSENSUS STUDY REPORT

OPEN SCIENCE BY DESIGN Realizing a Vision for 21st Century Research

e,



- How academic research is conducted & shared (open science, reproducibility & rigor)
 - Modernizing long-standing practices that support scrutiny, debate, self-correction, new discoveries
 - Beyond publication to sharing data, metadata, methods, software, and other outputs
 - Findable, Accessible, Interoperable, Reusable (FAIR) principles for data sharing
 - Greater emphasis on research integrity, reproducibility and replicability in scholarship



Reproducibility in Cancer Biology: Challenges for assessing replicability in preclinical cancer biology

f y 🛛 🗉


Timothy M Errington [®], Alexandria Denis, Nicole Perfito, Elizabeth Iorns, Brian A Nosek Center for Open Science, United States; Science Exchange, United States; University of Virginia, United States

Source: Sarah Nusser

Feature Article · Dec 7, 2021

Paradigm shifts

- Government policy for data sharing and integration
 - Evidence-based Policy Making Act
 - Federal Data Strategy
- Continued innovation in approaches, standards & tools for official statistics
 - Expanding use of non-survey data sources in creating statistical products
 - International official statistics community practice and standards development







Reproducibility of Policy Briefs [Sylverie]

- Seems obvious: policy depends on it!
- Also infographics!

Simple example:

https://larsvilhuber.github.io/jobcreationblog/READ

ME.html

Replication for: How Much Do Startups Impact Employment Growth in the U.S.?

Lars Vilhuber

December 1, 2016

- Source document
- Source data
 Cetting and manipula
- Getting and manipulating the dataCreate Figure 1
- Create Figure 1
 Compare to original image:
- References

DOI 10.5281/zenodo.400356

• How to do it quickly?

- Templates, competing teams, technology [see next part]
- Public or private?
 - Repositories can be internal, but should expect to be made public
- Risks
 - May be misconstrued
 - Will definitely be analyzed by graduate students all over the world!

The goal of this project is to demonstrate the feasibility of creating replicable blog posts for national statistical agencies. We pick a single blog post from the United States Census Bureau, but the general principle could be applied to many countries' national statistical agencies.



Dynamic Policy Briefs [Julia]

- Making simple infographics or policy briefs (partially) dynamics
 - Play with policy assumptions
 - Audience may be public, or decision makers

- How to do it quickly?
 - Templates, competing teams, technology [see next part]
- Public or private?
 - Repositories can be internal, but should expect to be made public
- Risks
 - May be misconstrued
 - Will definitely be analyzed by graduate students all over the world!



Dynamic Policy Briefs

- Making simple infographics or policy briefs (partially) dynamics
 - Play with policy assumptions
 - Audience may be public, or decision makers
- Regularly done by "data journalists"
 - BBC sports

B C Sign in Home News Sport Reel Worklife Travel Future Culture More Q Image: Construction of the structure More Q Image: Construction of the structure More Q Image: Constructure More Q Image: Constructure More Q Image: Constructure Culture Culture More Q Image: Constructure Culture Image: Construct

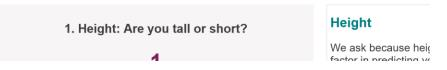
Which sport are you made for? Take our 60second test

🕑 17 July 2014



Take 30 seconds to dash through the 13 quick questions in our sports quiz and we'll have our best stab at suggesting which events from the Commonwealth Games could match your physical and mental abilities.

Rate your sporting self on a scale of 1-10 🖕





Dynamic Policy Briefs

- Making simple infographics or policy briefs (partially) dynamics
 - Play with policy assumptions
 - Audience may be public, or decision makers
- Regularly done by "data journalists"
 - BBC sports
 - <u>NY Times</u>

The New York Times CLIMATE

Originally published in 2018

How Much Hotter Is Your Hometown Than When You Were Born?

As the world warms because of human-induced climate change, most of us can expect to see more days when temperatures hit 32 degrees Celsius (90 degrees Fahrenheit) or higher. See how your hometown has changed so far and how much hotter it may get.

Birth year

Your hometown



Dynamic Policy Briefs [Julia]

- Making simple infographics or policy briefs (partially) dynamics
 - Play with policy assumptions
 - Audience may be public, or decision makers
- Regularly done by "data journalists"
- Some new article types
 - Distill (Hohman, Fred, Matthew Conlen, Jeffrey Heer, and Duen Horng (Polo) Chau. "Communicating with Interactive Articles." Distill 5, no. 9 (September 11, 2020): e28. <u>https://doi.org/10.23915/distill.00028</u>.)

• Reducing cognitive load

The Universal Approximation Theorem in 3 levels of detail.

Readers come with different backgrounds. What if our content could be tailored to their level of knowledge about certain topics?

ILLUSTRATIVE PRECISE

From mathematical theory of artificial neural networks, the universal approximation theorem states that a feed-forward network with a single hidden layer containing a finite number (but perhaps a large number) of neurons can approximate continuous functions on compact subsets of R^n, as long as the activation function is bounded and continuous. While this says that a simple neural network can represent a wide variety of interesting functions under appropriate parameters, it does not describe how to algorithmically learn such parameters.



Dynamic Policy Briefs

- Making simple infographics or policy briefs (partially) dynamics
 - Play with policy assumptions
 - Audience may be public, or decision makers
- Regularly done by "data journalists"
- Some new article types
 - <u>Distill</u> (Hohman, Fred, Matthew Conlen, Jeffrey Heer, and Duen Horng (Polo) Chau. "Communicating with Interactive Articles." *Distill* 5, no. 9 (September 11, 2020): e28. <u>https://doi.org/10.23915/distill.00028</u>.)
 - Stencila/ eLife

- Reducing cognitive load
- Exposing assumptions

Table 1: Parameter values in the model

Symbol	Meaning	Value
$\pi_0(L)$	Share of low type	0.68
$\pi_0(H)$	Share of high type	0.32
σ	Risk aversion	2
η	Frisch elasticity	0.5
e_H	Cost of higher education	1.57

Discount factors: present bias

β	Short-term discount factor	0.7
$\delta_0(e_L)$	High school period 0 long-term discount factor	0.00
$\delta_1(e_L)$	High school period 1 long-term discount factor	1.00
$\delta_0(e_H)$	College period 0 long-term discount factor	0.16
$\delta_1(e_H)$	College period 1 long-term discount factor	0.93
δ_2	Retirement discount factor	0.29

Discount factors: time-consistent benchmark

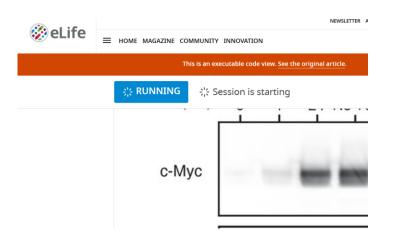
$\delta_0(e_L)$	High school period 0 long-term discount factor	0.00
$\delta_1(e_L)$	High school period 1 long-term discount factor	1.00
$\delta_0(e_H)$	College period 0 long-term discount factor	0.20
$\delta_1(e_H)$	College period 1 long-term discount factor	0.85
δ_2	Retirement discount factor	0.17



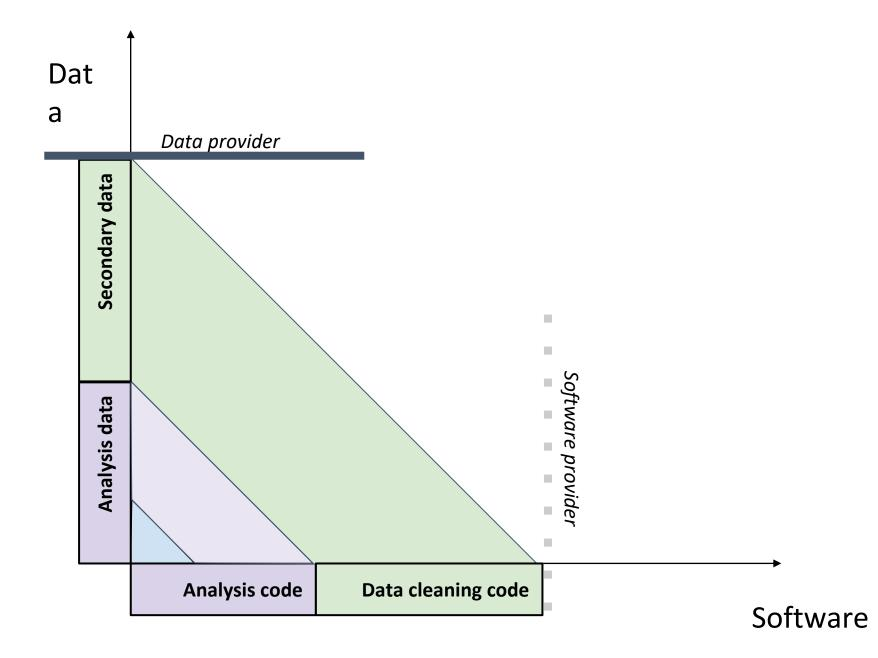
Dynamic Policy Briefs

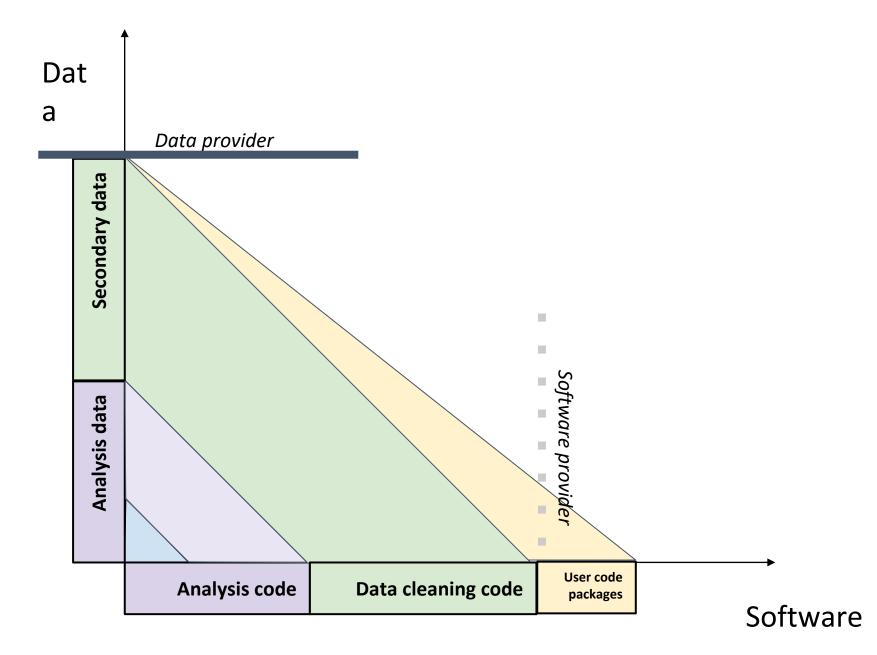
- Making simple infographics or policy briefs (partially) dynamics
 - Play with policy assumptions
 - Audience may be public, or decision makers
- Regularly done by "data journalists"
- Some new article types
 - Distill (Hohman, Fred, Matthew Conlen, Jeffrey Heer, and Duen Horng (Polo) Chau. "Communicating with Interactive Articles." Distill 5, no. 9 (September 11, 2020): e28. <u>https://doi.org/10.23915/distill.00028</u>.)
 - Stencila/ eLife (uses R)

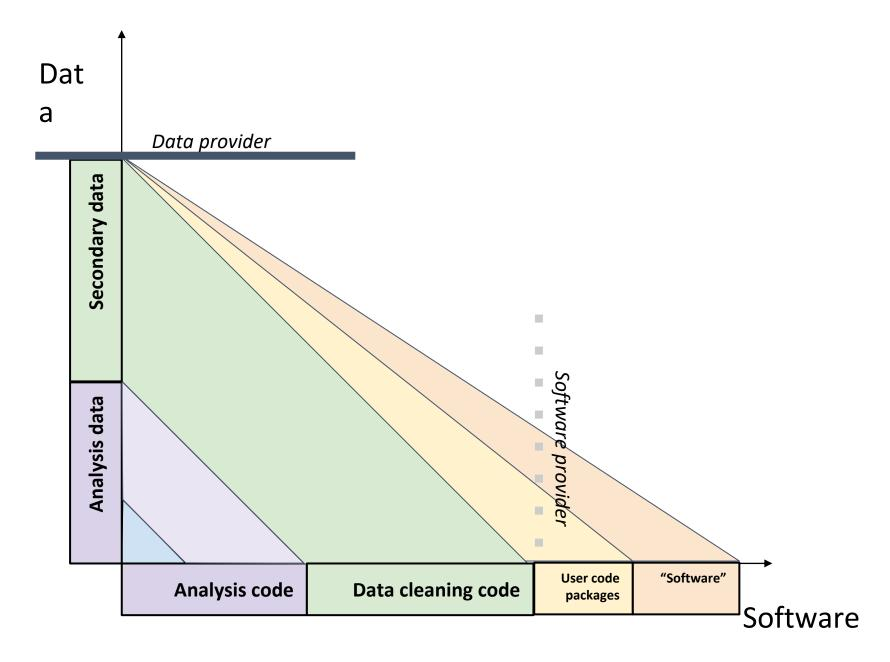
- Reducing cognitive load
- Exposing assumptions

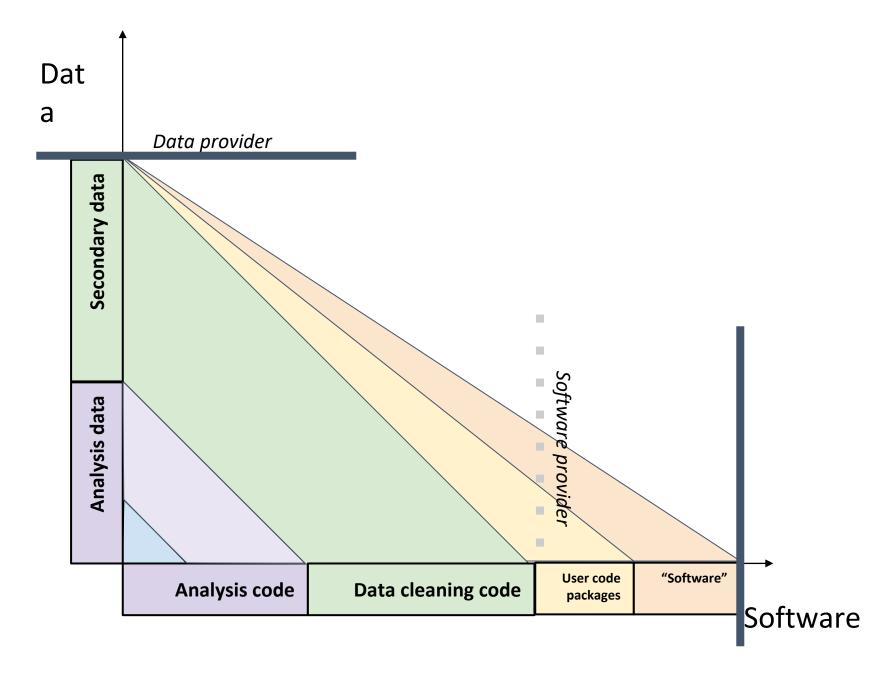


Technological frontier



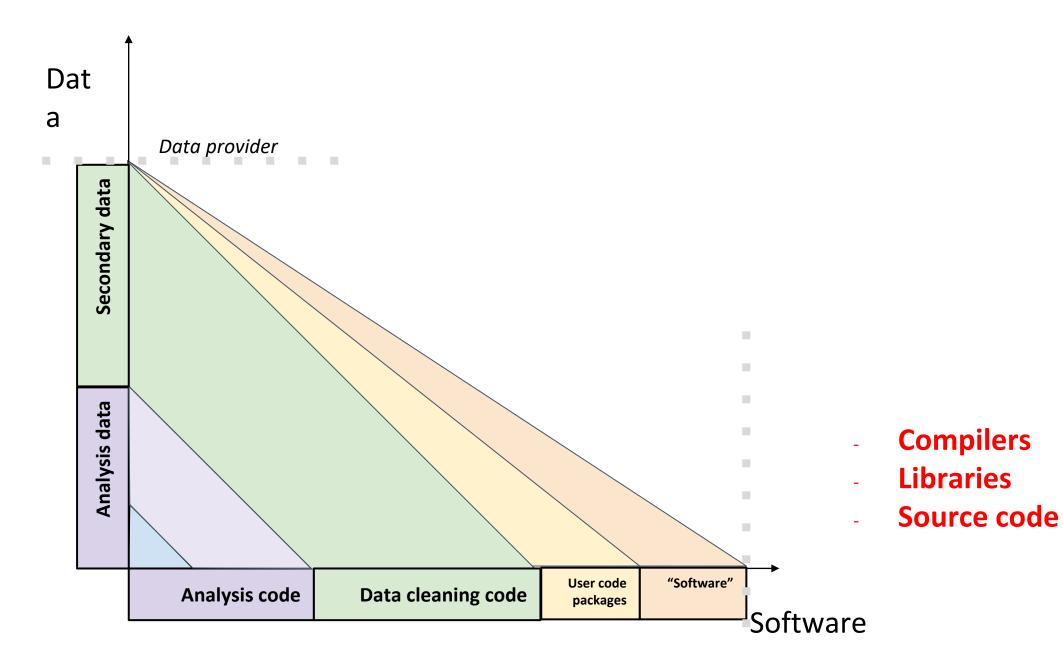








What if *software* were part of the replication package





What if the computer were part of the replication package



Use of virtual environments (Docker, VM)

 https://aeadataeditor.github.io/ posts/2021-11-16-docker



Use of Docker for Reproducibility in Economics

31 minute read
Published: November 21, 2021

AEA Data Editor

Office of the AEA Data Editor

The AEA Data Editor's mission is to design and oversee the AEA journals' strategy for archiving and curating research data and promoting reproducible research.

Twitter
GitHub

In reproducibility verification, a common scenario is the author response "but-it-works-on-my-machine". Finding common environments is important in such situations, to demonstrate that the error does arise, reproducibly, but also to share with the author the exact environment so that the issue can be fixed. Shipping around laptops probably isn't the right solution. We illustrate how we addressed some of those cases using container technology throughout this post.

START REPLICATION PACKAGE

FAO Blog Posts Talks Projects

NOTE: There are probably still errors in this post. It will remain draft until the stream of comments has died down...

What are containers

Containers are "implementations of operating system-level virtualization," typically on Linux. The most common version is provided by <u>Docker</u>, but several other implementations exist, such as <u>Singularity</u>. The use of containers as part of replication packages in economics is extremely low, and yet they have some advantages. This post will explore both presubmission and post-publication uses of containers, as well as several shortcomines



Surveys

Publications



Use of virtual environments (Docker, VM)

- <u>https://aeadataeditor.github.io/</u> posts/2021-11-16-docker
- <u>https://github.com/AEADataEdit</u> <u>or/stata-project-with-docker</u>

∃ README.md

Creating a Stata project with automated Docker builds

Languages

Dockerfile 15.7%

Shell 59.2% Stata 25.1%

ß

O Build docker image passing O Compute analysis passing

Purpose

This repository serves as a demonstration and a template on how to use Docker together with Stata to

a) encapsulate a project's computing for reliability and reproducibility and b) (optionally) leverage cloud resources to test that functionality every time a piece of code changes.

These short instructions should get you up and running fairly quickly.

Requirements

You will need

□ Stata license file stata.lic . You will find this in your local Stata install directory

To run this locally on your computer, you will need

Docker or Singularity.

To run this in the cloud, you will need

A Github account, if you want to use the cloud functionality explained here as-is. Other methods do exist.

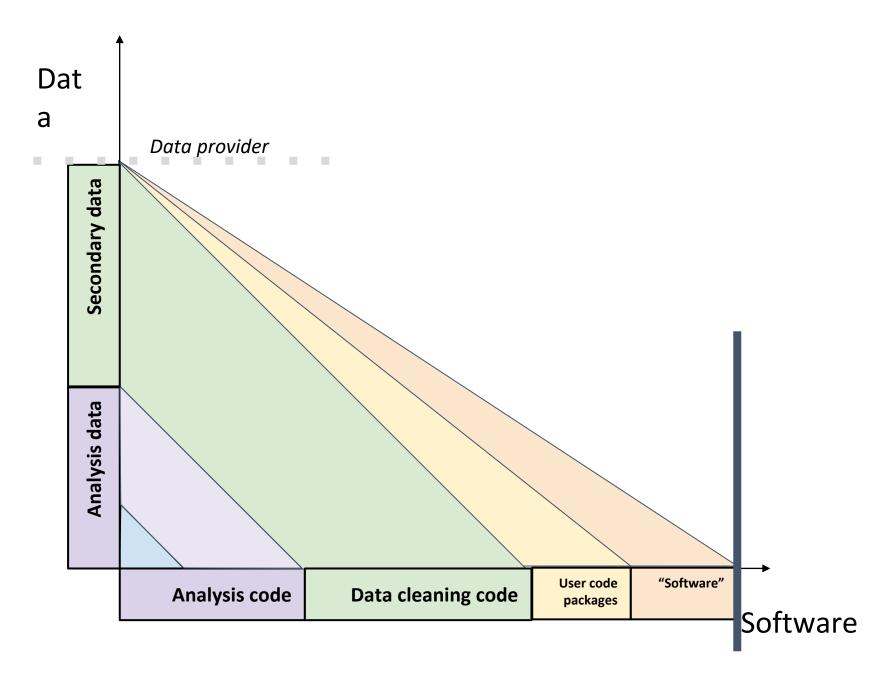
A Docker Hub account, to store the image. Other "image registries" exist and can be used, but are not covered in these instructions.

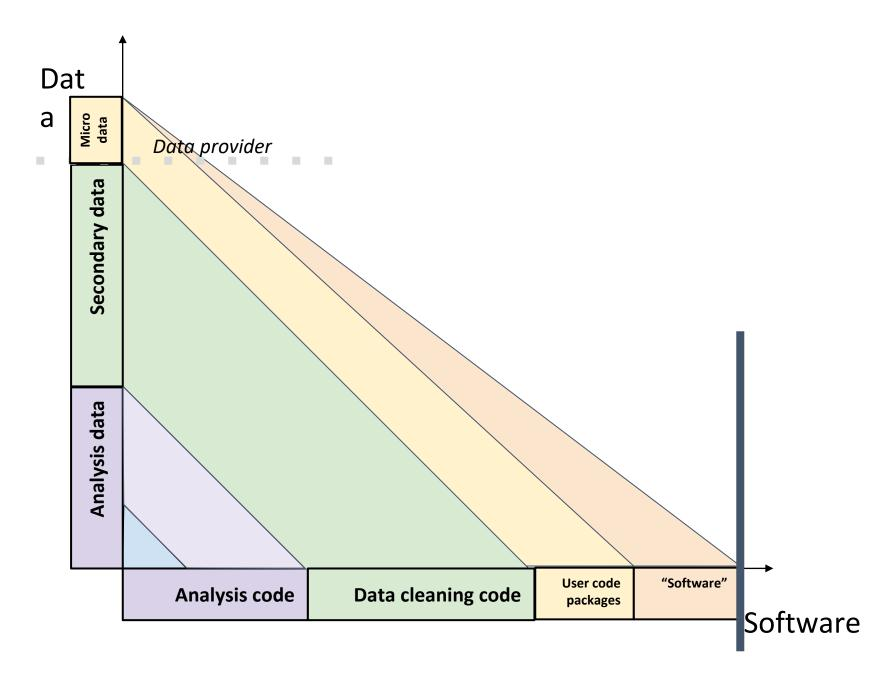
Steps

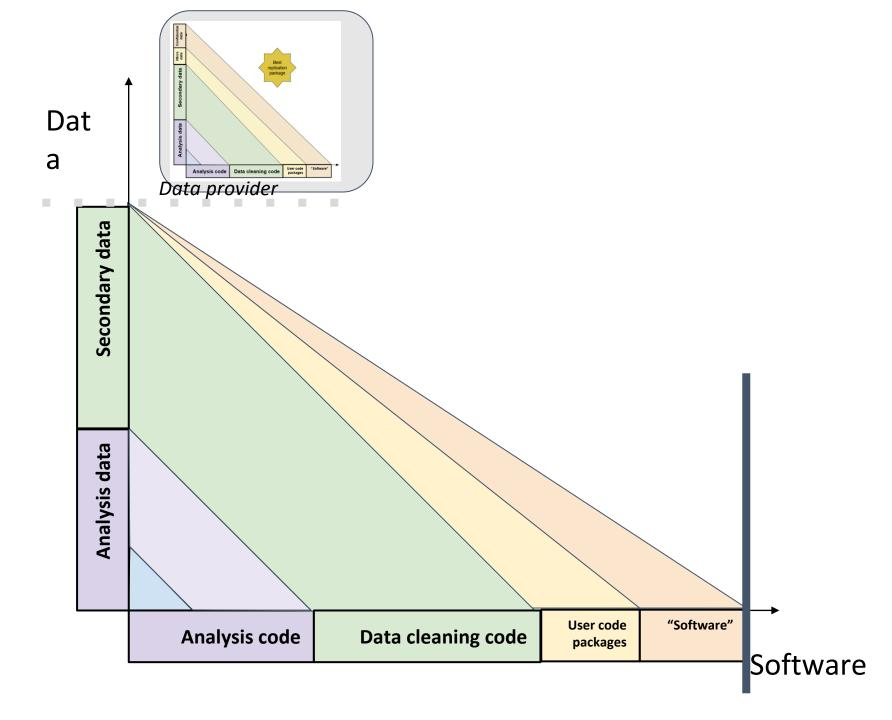
 \Box You should copy this template to your own personal space. You can do this in several ways:



What if *data providers* were more transparent?







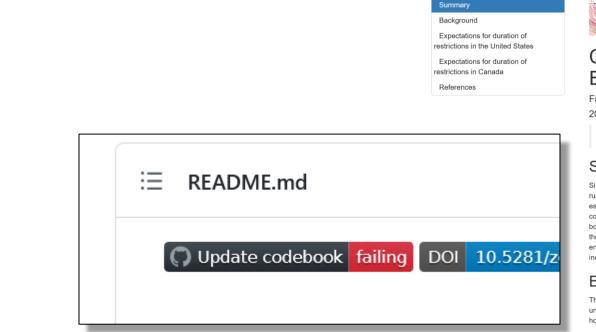




- Recompute Jupyter notebook, Rmarkdown upon every change to the code?
- It's called "continuous integration" in software development
 - Easy to do if you have the infrastructure
 - Usually combines two services (Travis CI was quite popular)
 - More and more integrated (Github Workflows, Bitbucket Pipelines, Gitlab ... something)



- Recompute Jupyter notebook, Rmarkdown upon every change to the code?
- It's called "continuous integration" in software development



Consumer expectations around COVID-19: Evolution over time

Fabian Lange, Lars Vilhuber 2020-06-01

A PDF version of this document is available.

Summary

Since Apr 24, 2020, we have been collecting direct information on consumers' expectations about the duration of social distancing rules, including stay-at-home and social-distancing rules, and of business closures, in the United States and Canada. The latest estimate of the median expectation for the *duration of restrictions on business closures* in the US stands at 32 days, corresponding to June 26. In Canada, the equivalent number is 43 days (representing a median expected end date of July 07). In both countries, the expected duration is declining. Uncertainty (dispersion) remains high, and increasing. The latest estimates of the median expected end of *social distancing rules* are increasing in both countries: 65 days (corresponding to an end date of July 29) in the United States, and 92 days (August 25) in Canada. Uncertainty in both countries is beyond 6 months.

Background

The COVID-19 health crisis is cause for much uncertainty among consumers, businesses, and policy-makers. Business uncertainty has gone up (Scott R Baker et al. 2020), household spending patterns are changing (Scott R. Baker et al. 2020), ¹ and household uncertainty about how to spend and save is going up². Substantial disagreement remains about when the right time for



- Recompute Jupyter notebook, Rmarkdown upon every change to the code?
- Recompute **Stata** upon every change to the code???

24	name: \${{ secrets.STATA_NAME }}
25	<pre>institution: \${{ secrets.STATA_INSTITUTION }}</pre>
26	changedir: no
27	- name: Verify output Test 1
28	<pre>run: "test/verify_test1.sh"</pre>
29	- name: Deploy
30	uses: peaceiris/actions-gh-pages@v3.8.0
31	with:
32	github_token: \${{ secrets.GITHUB_TOKEN }}
33	publish_dir: .
34	user name: 'Github Action Bot'

 It's called "continuous integration" in software development

∃ README.md

Test CI Stata passing

Packagesearch: module to scan Stata .do files and identify SSC packages used by the code

Installation

To install, type the following command into Stata.

net install packagesearch, from("https://aeadataeditor.github.io/Statapackagesearch/")

Syntax: (also available in the help file)

nttps://github.com/AEADataEditor/Statapackagesearch

The role for journals



Goal: Transportability

Any standards, tools, methods: must be transportable across journals (no custom solutions)



Social science "guild"





<u>https://</u> <u>social-science</u> <u>-data-editors.</u> <u>github.io/</u> guidance/



Template for README

<u>https://social-science-data-</u> editors.github.io/template_README/

• https://doi.org/10.5281/zenodo.4319999

Social Science Data Editors

A template README for social science replication packages.

The template README provided on this website is in a form that follows best practices as defined by a number of data editors at social science journals.

DOI 10.5281/zenodo.4319999

A template README for social science replication packages

The template README provided on this website is in a form that follows best practices as defined by a number of data editors at social science journals. A full list of endorsers is listed in Endorsers.

Versions

The most recent version is available at https://social-science-dataeditors.github.io/template_README/. Specific releases can be found at https://github.com/social-science-data-editors/template_README/releases.

Formats

The template README is available in a variety of formats:

• HTML (best for reading)

LaTeX

Word

PDF

Markdown

Description

The typical README in social science journals serves the purpose of guiding a reader through the available material and a route to replicating the results in the research paper, including the description of the origins of data and/or description of programs. As such, a good README file should first provide a brief overview of the available material and a brief guide as to how to proceed from beginning to end, before then diving into the specifics.

Data and Code Availability Statement

It contains information about the sources of data used in the replication package, in addition to or instead of such detailed description in the manuscript. This is sometimes referred to as a "Data Availability Statement," or if it also describes where additional code might be obtained, "Data and Code Availability Statements" (DCAS). A DCAS goes beyond a typical data citation, as it describes additional information necessary for the

Authors: Lars Vilhuber, Miklos Kóren, Joan Llull, Marie Connolly, Peter Morrow

This project is maintained at socialscience-data-editors/template_README

Thank you!



Recommendation for data providers



Recommendations (data providers)

<u>Clear re-usable provenance</u> <u>statements</u>

- Provide pre-written statements
 - Clear access rules
 - Clear timelines
 - Clear restrictions

Clear citation

- Use pre-written/ customizable citations
 - Various styles (APA, Chicago,...)
 - Various bibliographic managers
- Make landing page citationfriendly
 - DC Terms!



Corollary

Stable access

- Provide stable mechanisms
 - For static packages (URL)
 - For dynamic queries (cart!)
- Ideally PIDs (DOIs) prominently displayed
- Clear versioning (even if offline)
 - But provide an access mechanism that actually works!



Extension

Support for researchergenerated files (data and code)

 Provide a repository for both distribution-restricted public data AND

restricted (confidential) data

• Link to code examples in the literature (replication pckgs!)