**Galaxy Introduction** 

Get familiar with Galaxy

Upload data

Run tools

Perform analysis

**Galaxy Introduction** 

Get familiar with Galaxy

Upload data

Run tools

Perform analysis



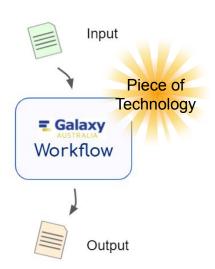
Galaxy Introduction

Get familiar with Galaxy

Upload data

Run tools

Perform analysis

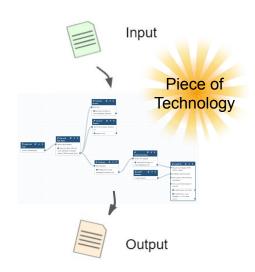


**Galaxy Introduction** 

Get familiar with Galaxy

Upload data Run tools

Perform analysis




Galaxy Introduction

Get familiar with Galaxy

Upload data

Run tools

Perform analysis



# Breakout 1: Login Upload data Data preprocessing (tools) Breakout 2: Run analysis (tools) Breakout 3: Convert analysis to workflow

## **Participants**

Analysis	Count
RNAseq DE	11
RNAseq Transcriptome	2
Genome Assembly	3
Variant Calling	2
Metagenomics / Microbiomics	5
DNA Markers	3
Machine Learning	3

#### **Participants**

Analysis	Count
RNAseq DE	11
RNAseq Transcriptome	2
Genome Assembly	3
Variant Calling	2
Metagenomics / Microbiomics	5
DNA Markers	3
Machine Learning	3

AIM today:

Get comfortable with Galaxy so you can learn these areas using GTN!

#### **Participants**

Analysis	Count
RNAseq DE	11
RNAseq Transcriptome	2
Genome Assembly	3
Variant Calling	2
Metagenomics / Microbiomics	5
DNA Markers	3
Machine Learning	3

AIM today:

Get comfortable with Galaxy so you can learn these areas using GTN!

Get ready for other training sessions

Iris dataset

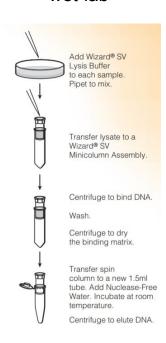


#### Ronald Fisher: 1936

- 50 samples of each species
- Sepal length, sepal width, petal length, petal width
- Classification problem

## Workflows

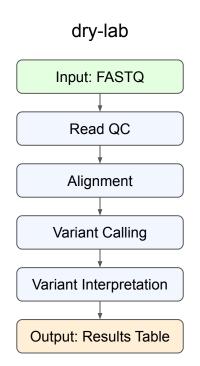
#### wet-lab



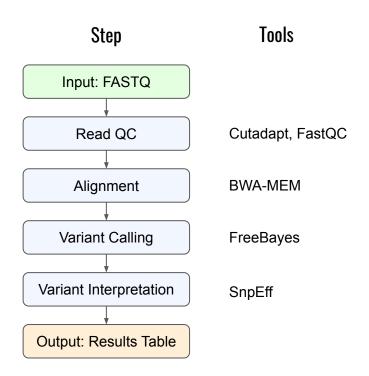
#### wet-lab Add Wizard® SV Lysis Buffer to each sample. Pipet to mix. Transfer lysate to a Wizard® SV Minicolumn Assembly. Centrifuge to bind DNA. Wash. Centrifuge to dry the binding matrix. Transfer spin column to a new 1.5ml tube. Add Nuclease-Free Water, Incubate at room

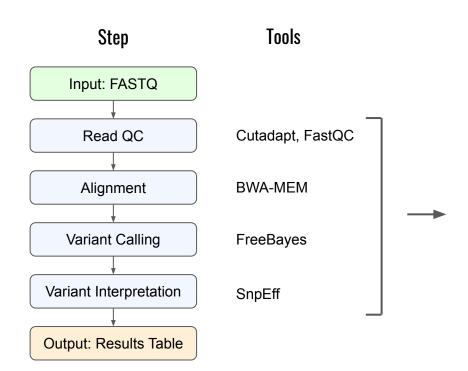
temperature.

Centrifuge to elute DNA.

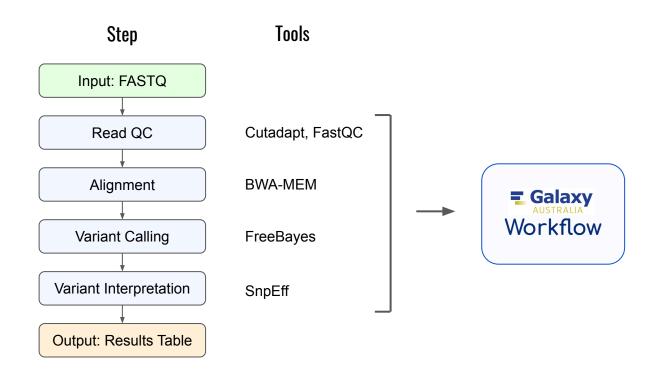


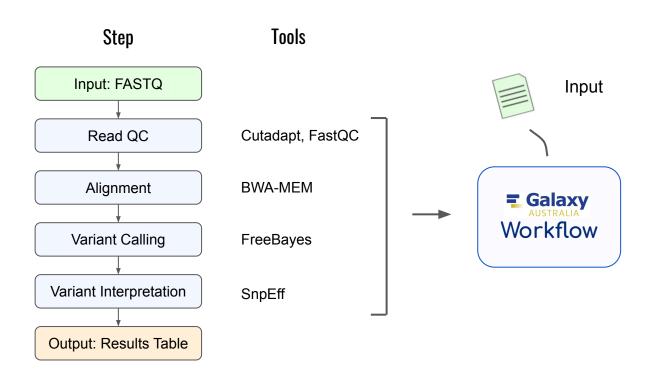
# Step Input: FASTQ Read QC Alignment Variant Calling Variant Interpretation Output: Results Table

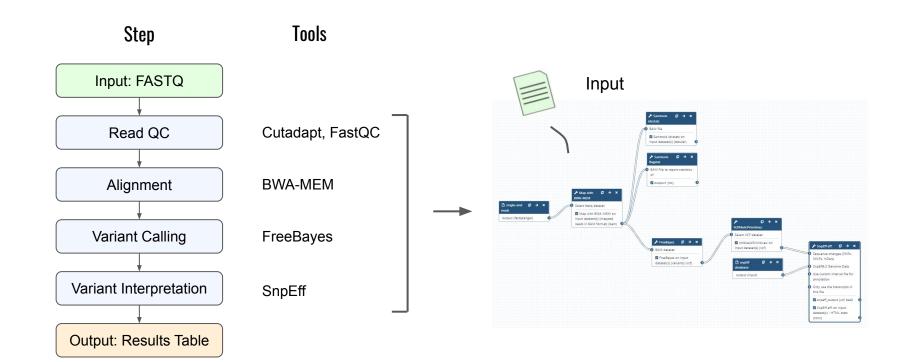





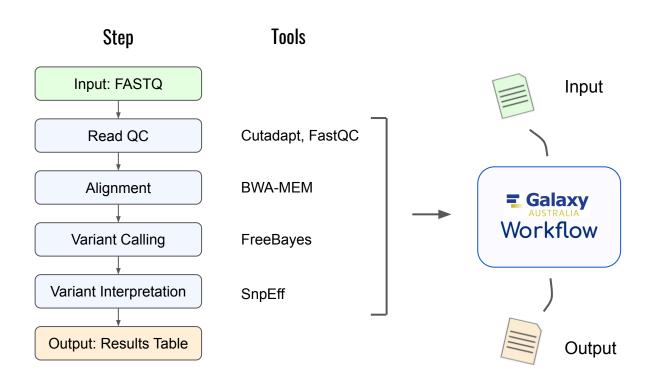
#### Convert to Workflow






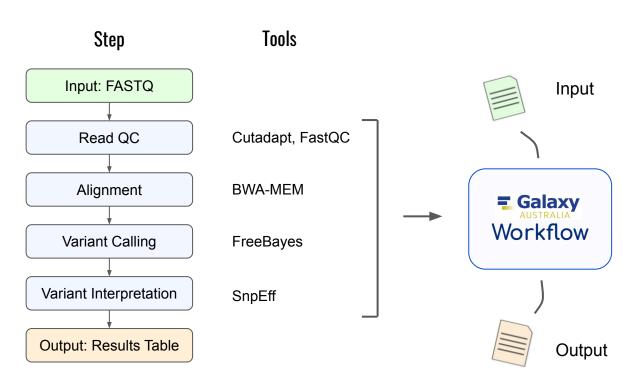






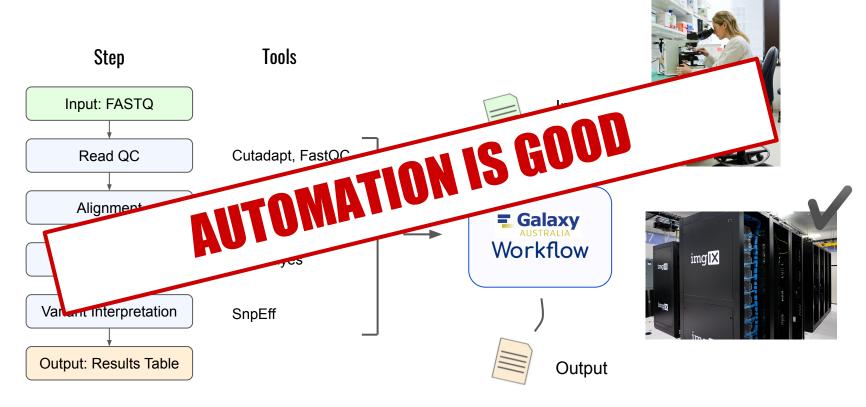







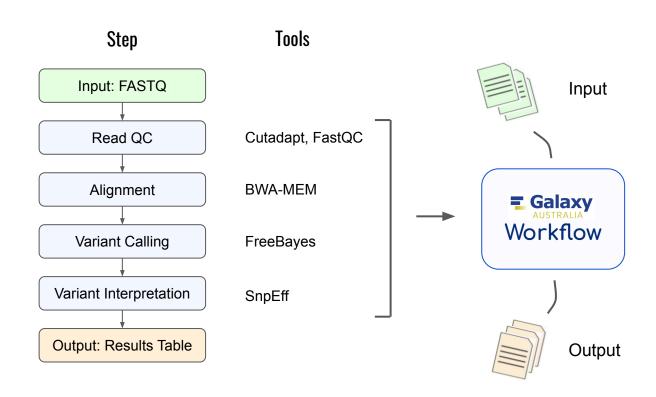




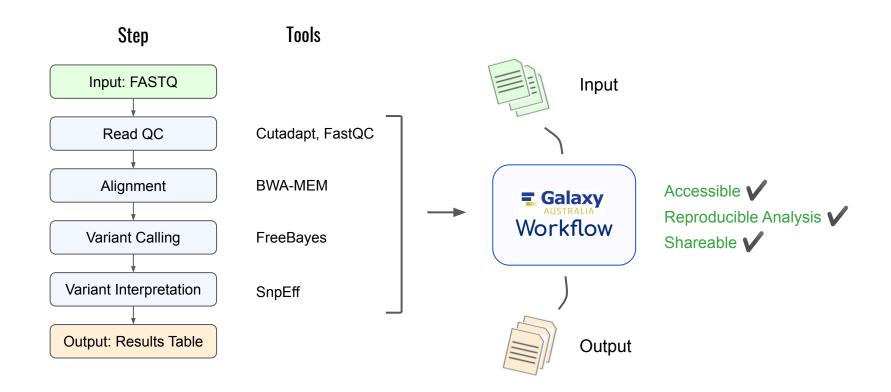




#### Analyse new datasets!



#### Analyse new datasets!



#### Share with the world



#### Share with the world



Your Boss







#### Share with the world



Your Boss



Research Community

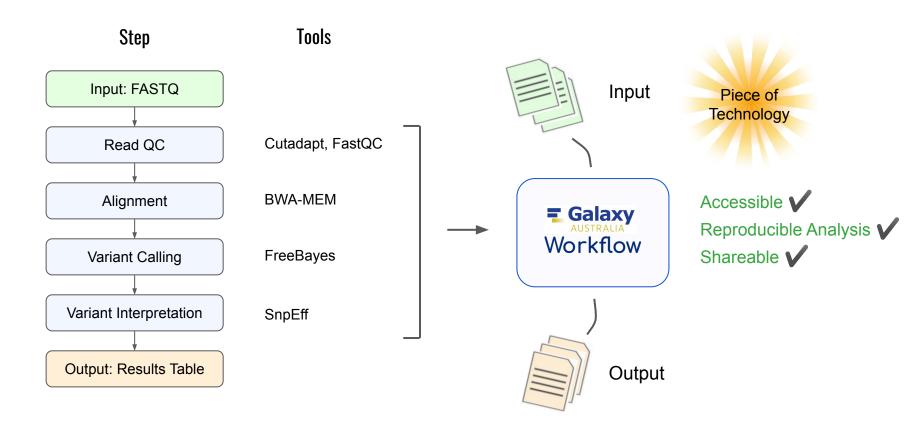






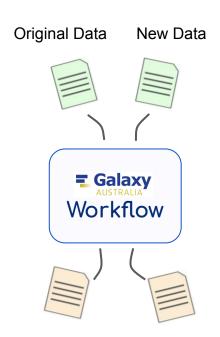
# Graveyard

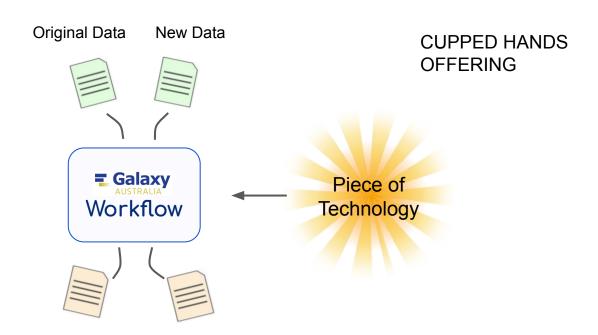
#### Analyse new datasets!

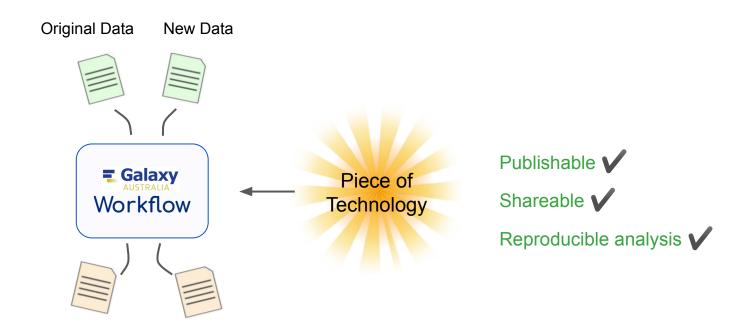


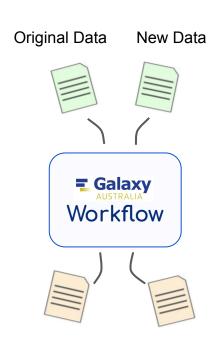
# Original Data Galaxy AUSTRALIA Workflow





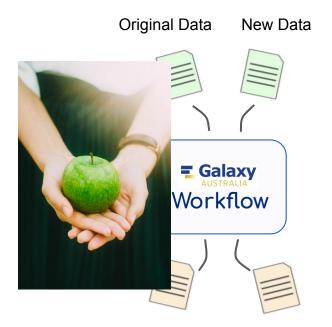






#### Your Boss





#### Your Boss



**Research Community** 



