

71 questions

3 waves in one survey

27,970 car drivers responded

75% have heard of automated cars

57% intend to use L3



# L3 User Acceptance Survey

Results: Country Dashboards (Wave 1 & 2)

### Main Motivation



- Provide a comprehensive picture of user acceptance and major challenges
- Conduct the 1st long-term and global study on user acceptance, attitudes, and expectations towards automated driving with focus on L3 technology
- Link qualitative pre-competitive, pre-market research on L3 technology with quantitative insights from potential users of the technology
- Develop an adaptive study design to respond to upcoming topics
- Derive research-driven and data-based recommendations for decision-makers

Address the following research gaps

Analysis of understanding, needs & expectations on L3 technology

Global scope, including different countries

Long-term perspective

## Main Objectives



Identify crossnational differences in knowledge, attitudes and expectations towards automated driving and L3 technology. **Explore user needs and preferences** to design L3 technologies that promote acceptance and successful market implementations.

Predict acceptance by identifying key factors of user acceptance and expectations about L3 automation. Contribute to societal discourse about automated driving by deriving strategic recommendations for decision-makers.

## Facts & Figures: Online survey



- Survey on user acceptance of SAE Level 3: Conditionally automated cars
- long term perspective study // global
- 5 continents, 17 countries
- Data Collection in 3 waves:
   05-06/2019 | 02-03/2020 | 01-02/2021
- 27,970 car drivers surveyed
  - Wave 1 n = 9, 118
  - Wave 2 n= 9, 511
  - Wave 3 n= 9, 339



### Survey in three waves – Dashboards based on wave 1 and wave 2



- Wave 1 and wave 2 are based on the <u>same questionnaire</u> but addressing different countries and with that different markets, societies, and cultures.
- Wave 3 is based on an <u>adjusted questionnaire</u>, focussing on a representative set of countries from wave 1 and wave 2.



# Information about L3 technology given to respondents



Respondents were first presented with instructions about L3 cars to ensure that they had sufficient understanding of how these worked. The instructions were written out as follows:

"There are different terms to define the capabilities of automated cars, such as self-driving, autonomous, automated, pilotless, driverless, and conditionally automated. With this questionnaire, we would like to get your opinion **on conditionally automated cars**.

Conditionally automated cars can drive under limited conditions, such as **driving on motorways**, **on congested motorways**, **in urban traffic, and in parking situations**. They will not operate beyond these conditions.

Conditionally automated cars do the steering, acceleration and braking. They will stay in the lane and maintain a safe distance to the vehicle in front. They will also overtake slower moving vehicles or change the lane. These cars still have gas and brake pedals and a steering wheel.

You are <u>not</u> driving when the car is in conditionally automated mode – even if you are seated in the driver's seat. This will allow you to engage in other activities, such as emailing or watching videos. However, the car might ask you to resume vehicle control anytime, e.g., when approaching a construction site, which means you might have to stop what you are doing and resume control of the car."

## The sample



The target group of the survey was defined to be car drivers.

 We needed to get the insights, expectations and potential barriers from car users themselves. Surveying potential future users of conditionally automated cars, including the subgroup of divers who might already have experiences with ADAS, represent the ideal target group.

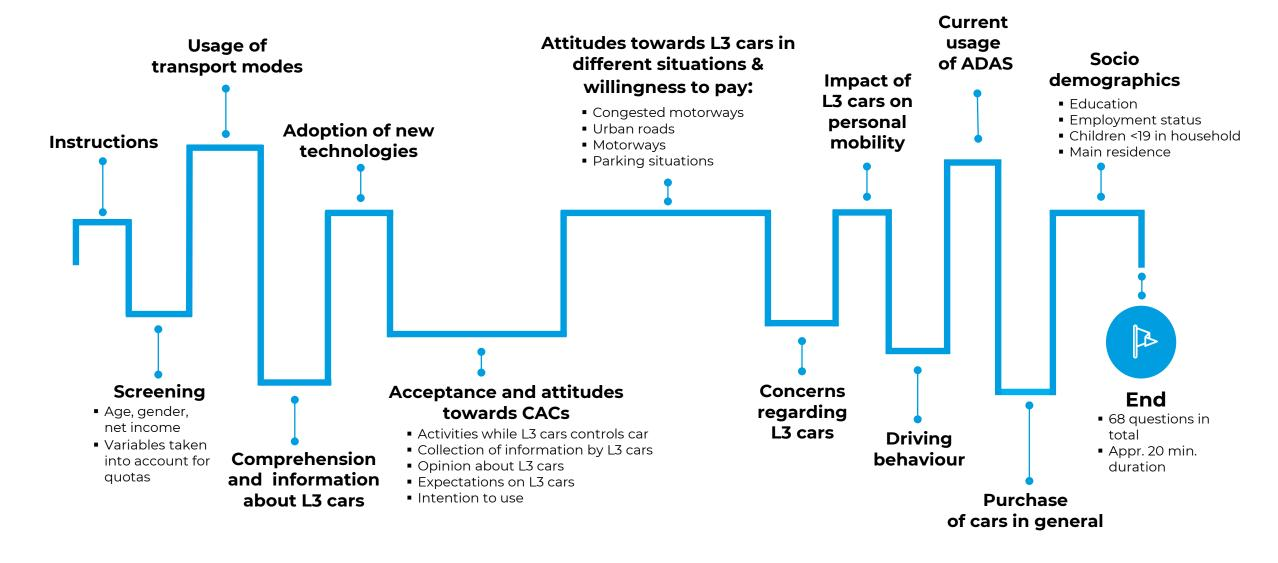
• Having in mind, that the differentiation between SAE Level 3 and Level 4 is even for experts challenging, it was essential to define the target group to be drivers for the success of the research goal.



Source: SAE Levels of Driving Automation J3016 (Copyright 2021 SAE International)

### Questionnaire content wave 1 & wave 2





#### Dashboard: BRAZIL



Car usage

use their private car at least 4 times a week

**22**%

**17**%

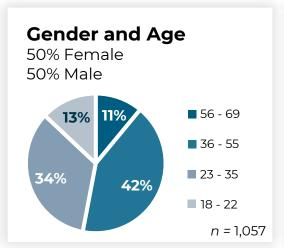
54%


**Experience with ADAS** 

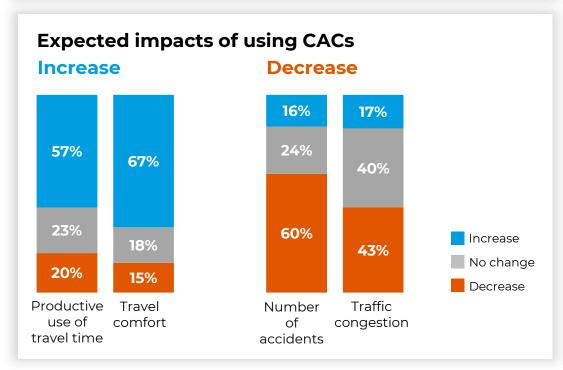
have and use Adaptive Cruise Control (ACC) have and use Lane Keeping Assistant (LKA)

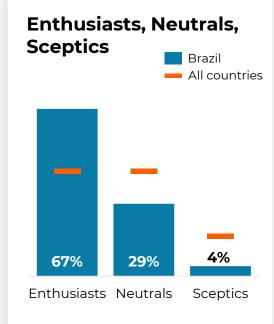
Favourite activity in CACs\*

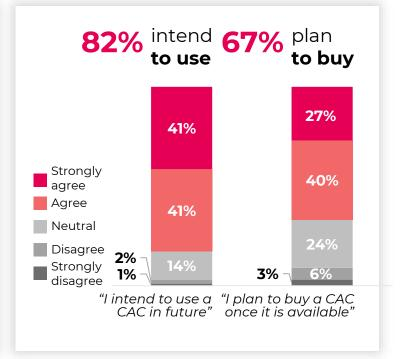
**58**% sur











#### Dashboard: CHINA

49%

**33**%



Car usage

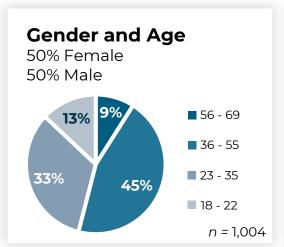
use their private car at least 4 times a week

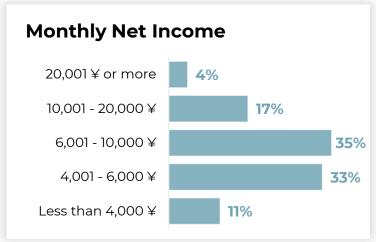
**Experience with ADAS** 

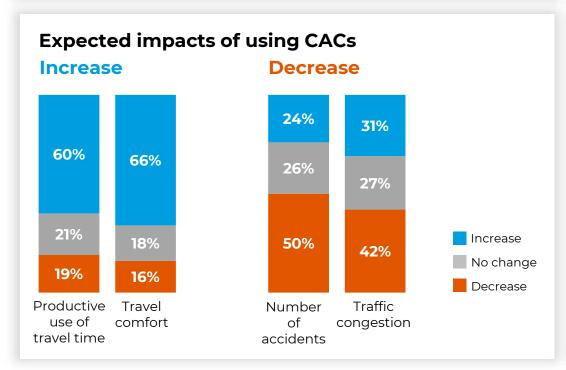
have and use Adaptive Cruise Control (ACC) have and use Lane Keeping Assistant (LKA)

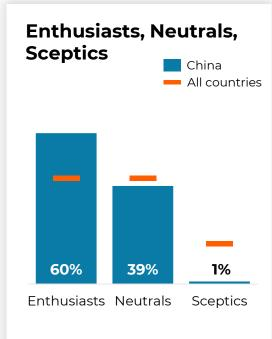
**Favourite activity in CACs\*** 

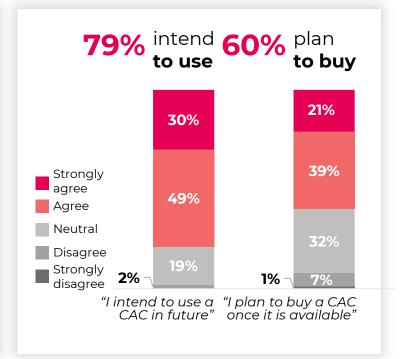
**47%** observing the landscape











#### Dashboard: FINLAND



Car usage

68% use their private car at least 4 times a week

**15**%

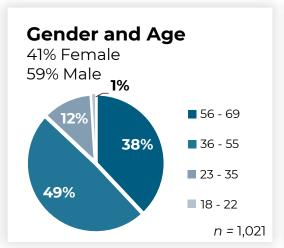
5%

Experience with ADAS

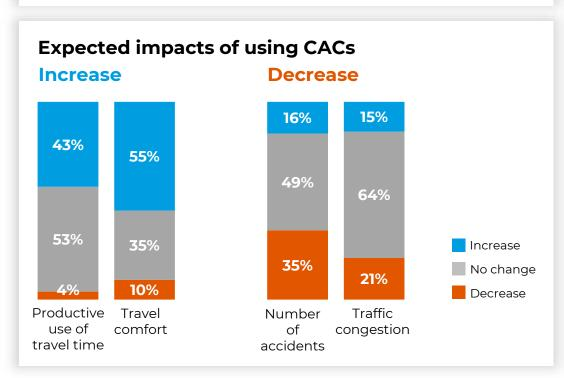
have and use Adaptive Cruise Control (ACC) have and use Lane Keeping Assistant (LKA)

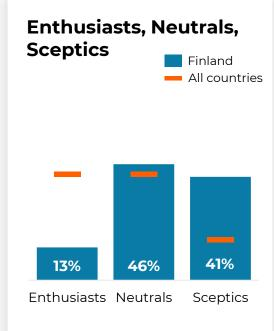
**Favourite activity in CACs\*** 

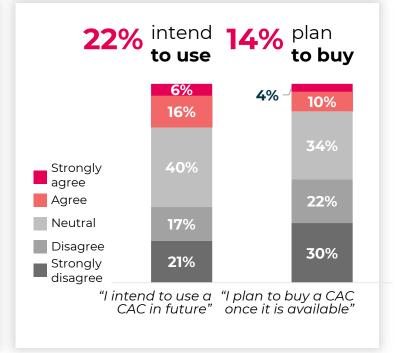
**50%** observing the landscape











#### Dashboard: FRANCE



Car usage

use their private car at least 4 times a week

**30**%

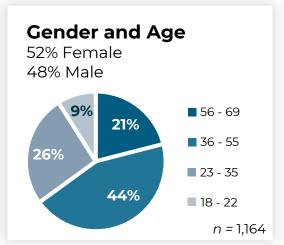
11%

**69**%

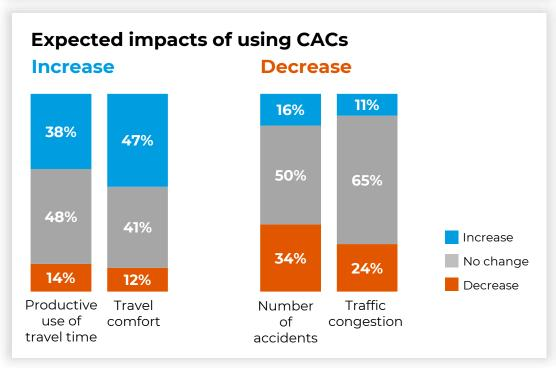
Experience with ADAS

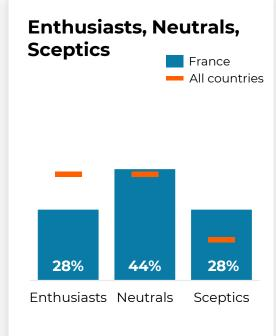
have and use Adaptive Cruise Control (ACC) have and use Lane Keeping Assistant (LKA)

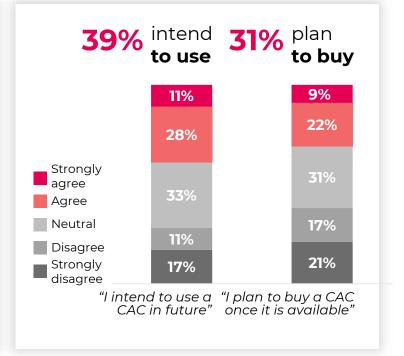
**Favourite activity in CACs\*** 











#### Dashboard: GERMANY

68%

16%



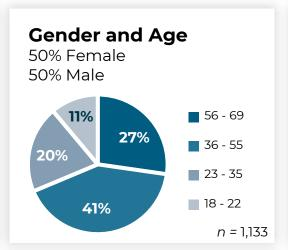
Car usage

use their private car at least 4 times a week

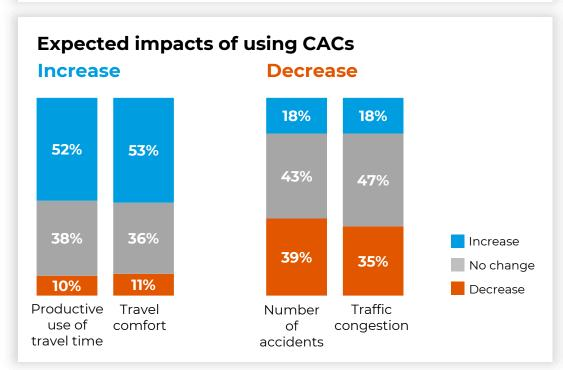
Experience with ADAS

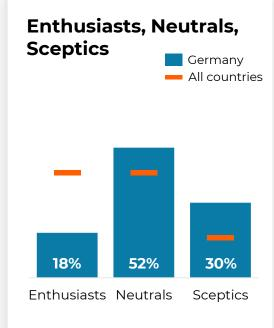
have and use Adaptive Cruise Control (**ACC**) have and use Lane Keeping Assistant (**LKA**)

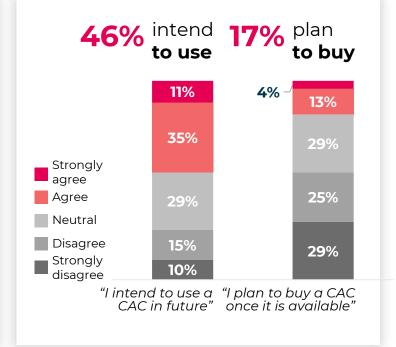
**Favourite activity in CACs\*** 











#### Dashboard: HUNGARY

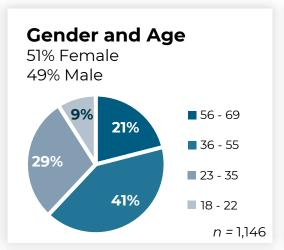


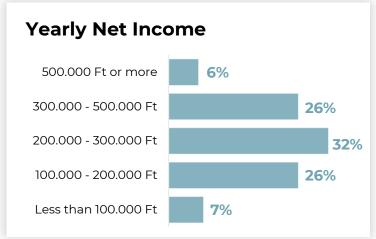
#### Car usage

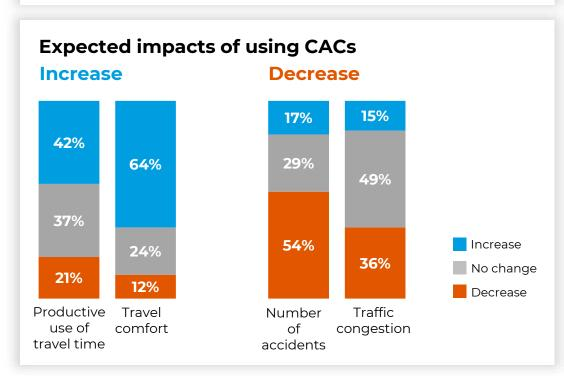
use their private car at least 4 times a week

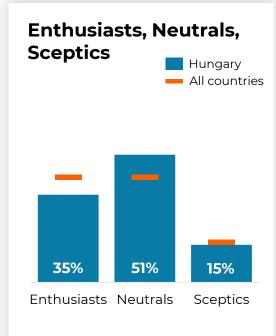
13% Experience with ADAS
have and use Adaptive Cruise Control (ACC)
have and use Lane Keeping Assistant (LKA)

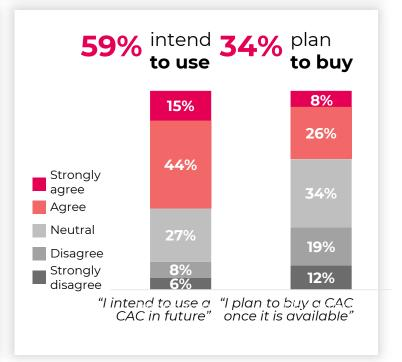
Favourite activity in CACs\*











#### Dashboard: INDIA



Car usage

use their private car at least 4 times a week

44%

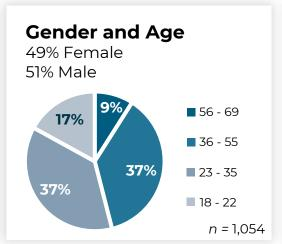
**50**%

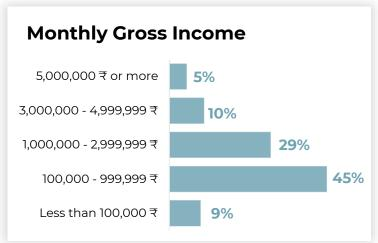
**Experience with ADAS** 

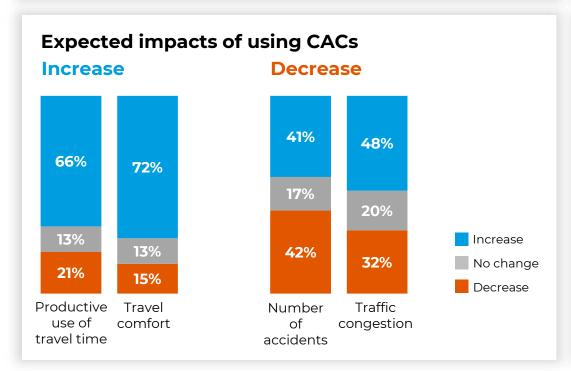
have and use Adaptive Cruise Control (ACC)

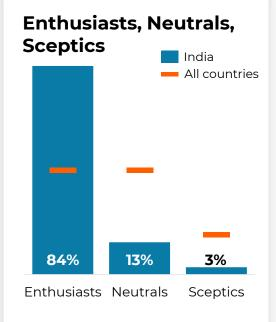
37% have and use Lane Keeping Assistant (**LKA**)

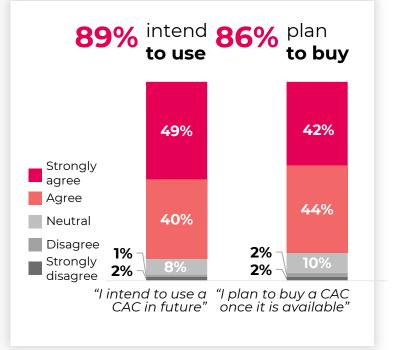
**Favourite activity in CACs\*** 











#### Dashboard: INDONESIA



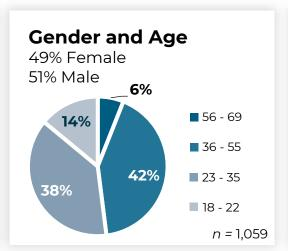
Car usage

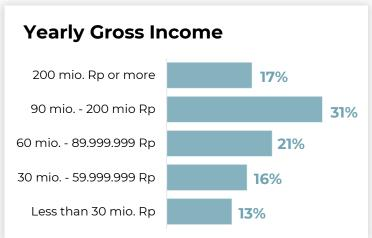
**53**%

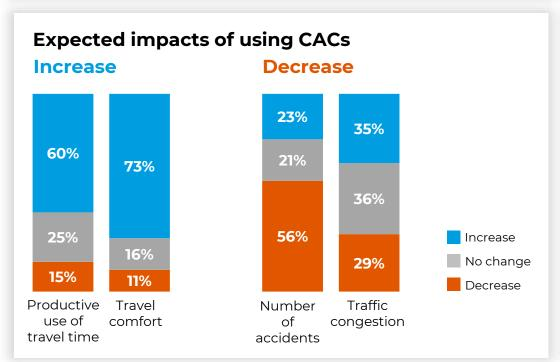
use their private car at least 4 times a week

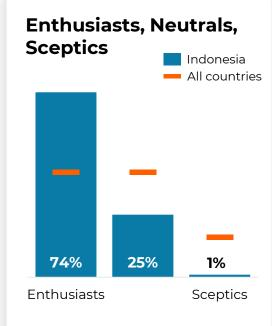
Experience with ADAS
have and use Adaptive Cruise Control (ACC)
have and use Lane Keeping Assistant (LKA)

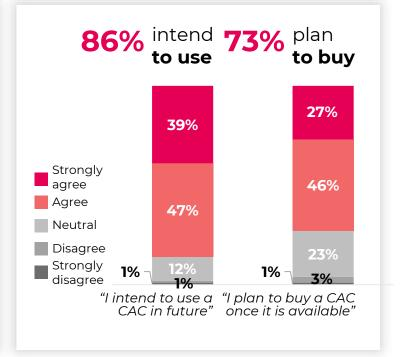
**Favourite activity in CACs\*** 











#### Dashboard: ITALY

**70**%

6%



Car usage

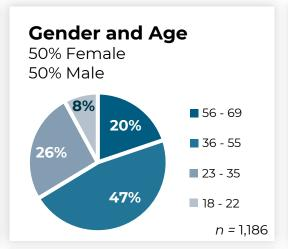
use their private car at least 4 times a week

Experience with ADAS

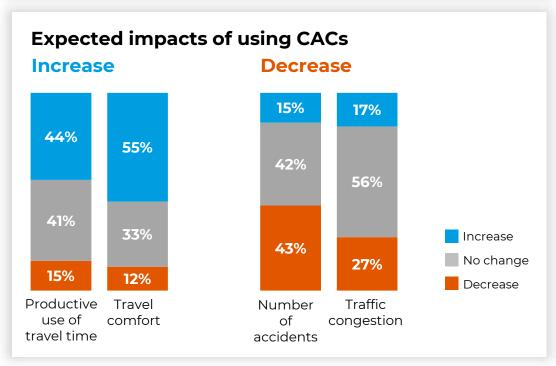
have and use Adaptive Cruise Control (ACC) have and use Lane Keeping Assistant (LKA)

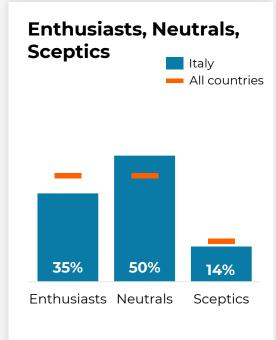
**Favourite activity in CACs\*** 

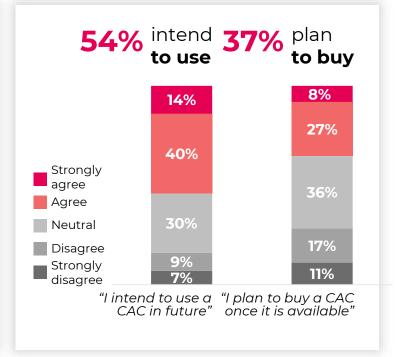
51% observing the landscape











#### Dashboard: JAPAN

**52%** 

16%



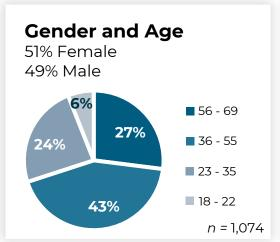
Car usage

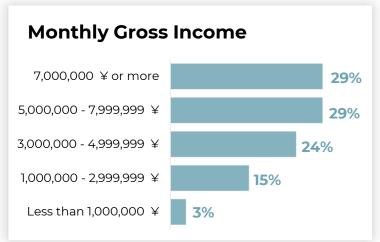
use their private car at least 4 times a week

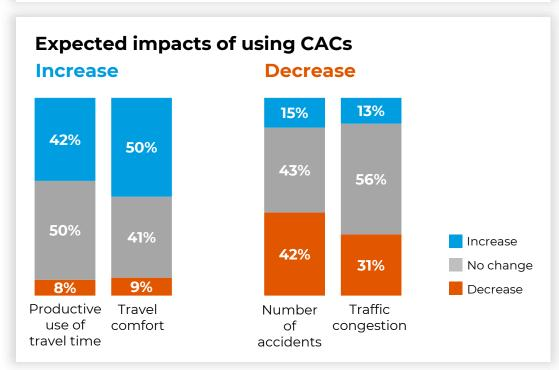
Experience with ADAS

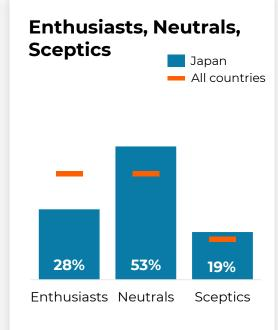
have and use Adaptive Cruise Control (ACC) have and use Lane Keeping Assistant (LKA)

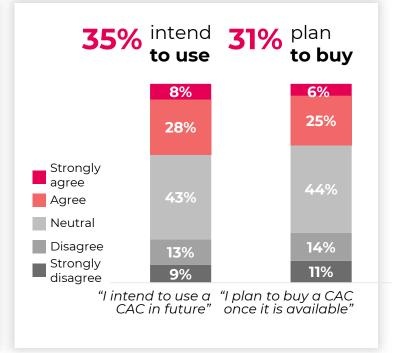
**Favourite activity in CACs\*** 











#### Dashboard: RUSSIA



Car usage

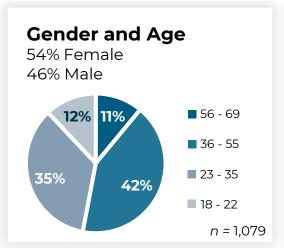
68% use their private car at least 4 times a week

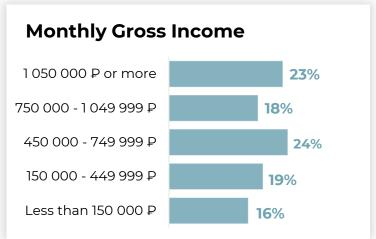
**27**% **6**%

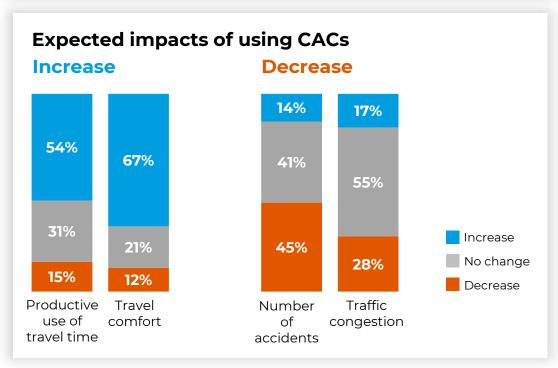
Experience with ADAS

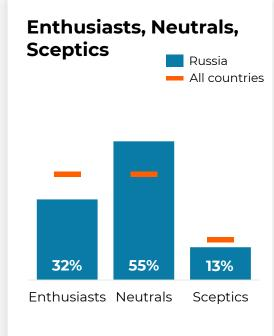
have and use Adaptive Cruise Control (ACC) have and use Lane Keeping Assistant (LKA)

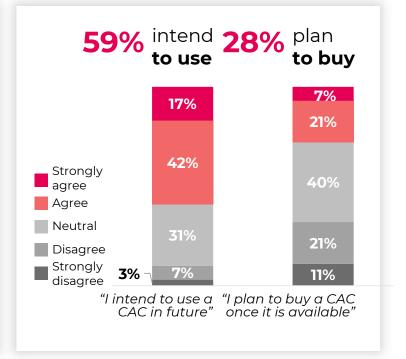
Favourite activity in CACs\*











#### Dashboard: SOUTH AFRICA



Car usage

use their private car at least 4 times a week

**30**%

14%

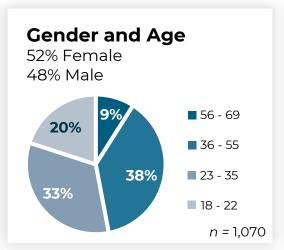
66%

**Experience with ADAS**have and use Adaptive Cruise Control (**ACC**)

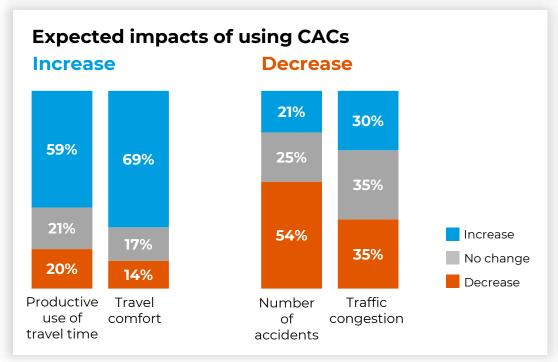
have and use Lane Keeping Assistant (**LKA**)

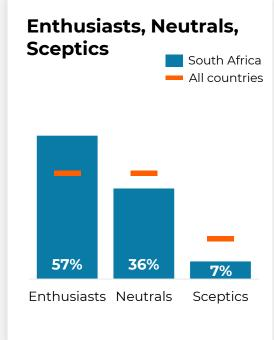
Favourite activity in CACs\*

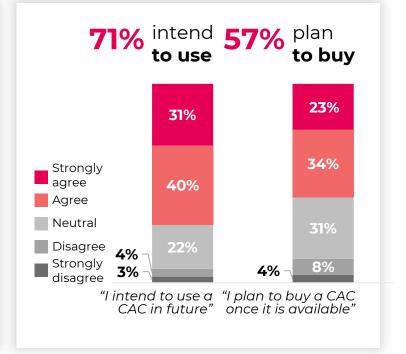
46% surfing











#### Dashboard: SPAIN



Car usage

use their private car at least 4 times a week

**32**%

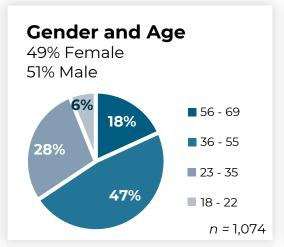
**16**%

**62**%

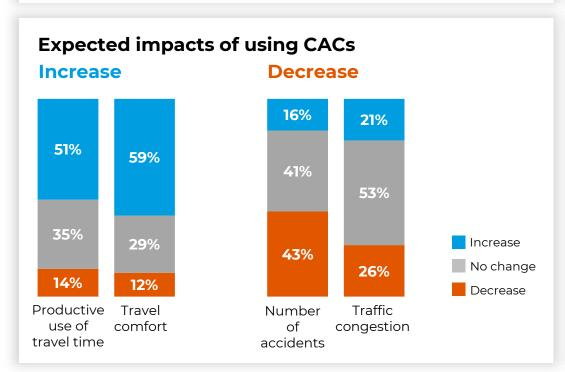
Experience with ADAS

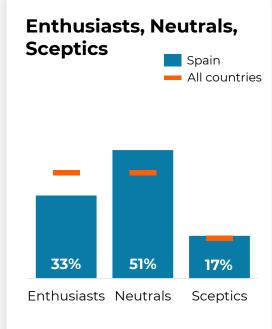
have and use Adaptive Cruise Control (ACC) have and use Lane Keeping Assistant (LKA)

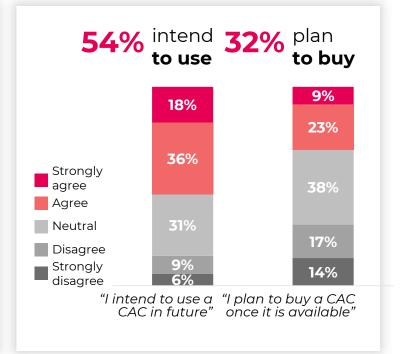
Favourite activity in CACs\*











#### Dashboard: SWEDEN

**50%** 

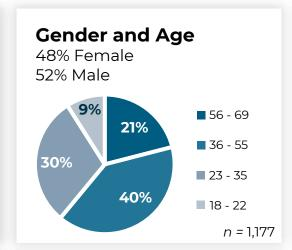


Car usage

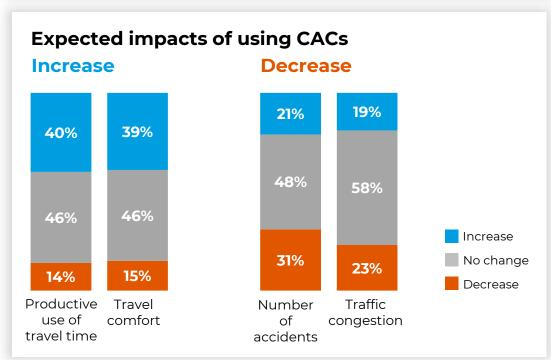
use their private car at least 4 times a week

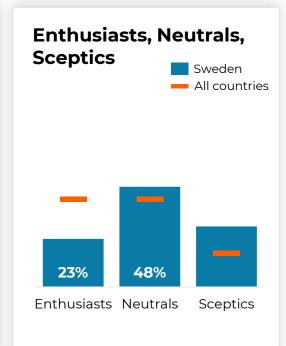
21% Experience with ADAS
have and use Adaptive Cruise Control (ACC)
have and use Lane Keeping Assistant (LKA)

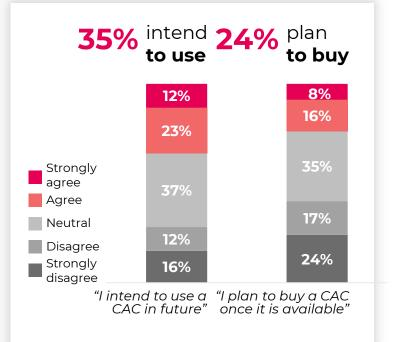
**Favourite activity in CACs\*** 











#### Dashboard: TURKEY

68%



Car usage

use their private car at least 4 times a week

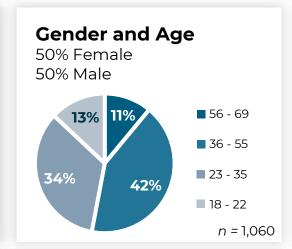
**Experience with ADAS** 

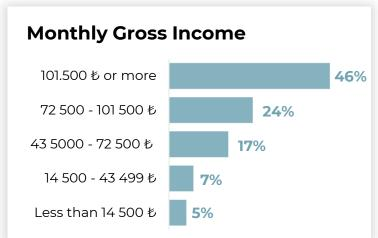
have and use Adaptive Cruise Control (ACC)

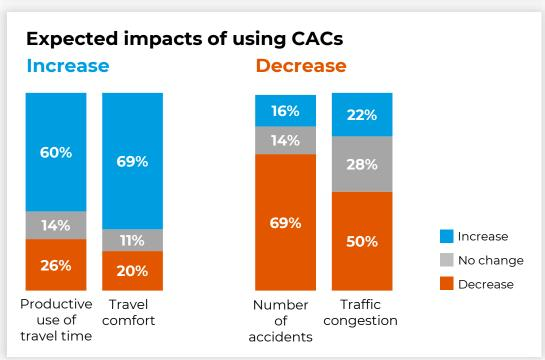
34% have and use Lane Keeping Assistant (**LKA**)

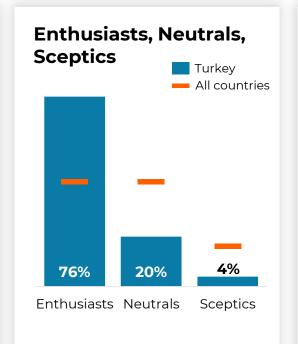
**Favourite activity in CACs\*** 

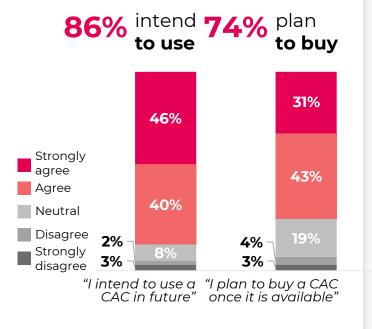
49% observing the landscape











#### Dashboard: UK



Car usage

use their private car at least 4 times a week

19% 10%

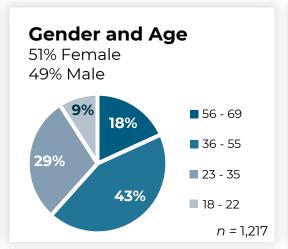
**58**%

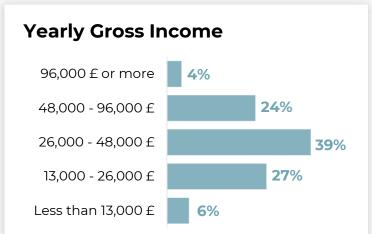
Experience with ADAS

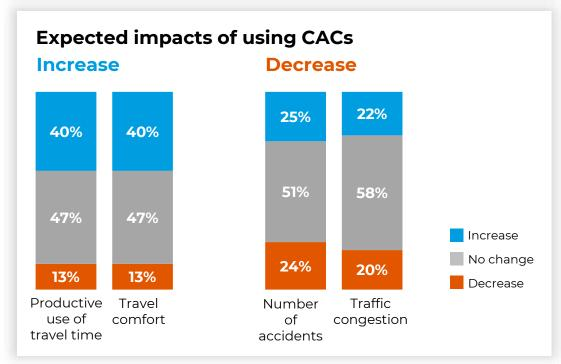
have and use Adaptive Cruise Control (**ACC**) have and use Lane Keeping Assistant (**LKA**)

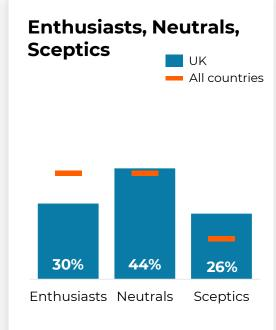
**Favourite activity in CACs\*** 

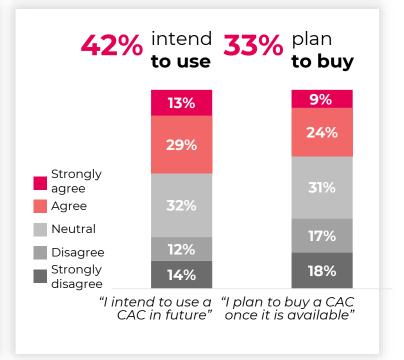
**45**%











#### Dashboard: USA



Car usage

use their private car at least 4 times a week

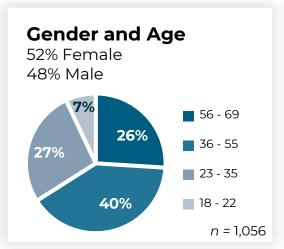
**26**% **12**%

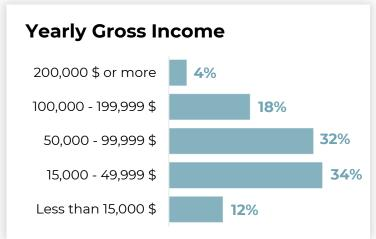
**67**%

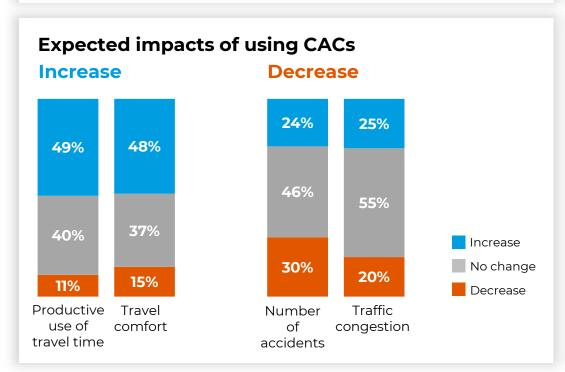
**Experience with ADAS**have and use Adaptive Cruise Control (**ACC**)

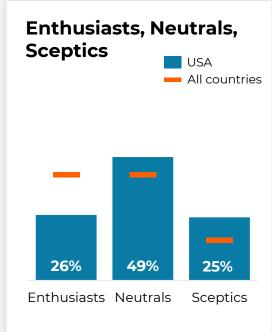
have and use Lane Keeping Assistant (**LKA**)

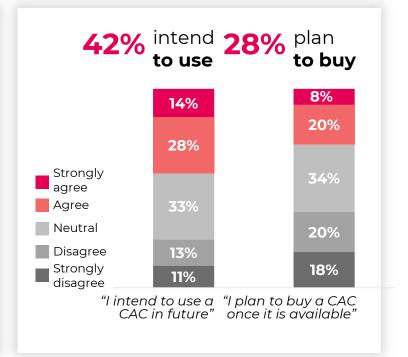
**Favourite activity in CACs\*** 











### Summary of results



- Frequent car usage ranging from 50% to 70% in all countries.
  - High rate of car usage does not comply with high rate of ADAS experience.
  - Usage rate of Adaptive Cruise Control (ACC) and Lane Keeping Assist (LKA) is higher in emerging economies than in European markets.
- General reservation towards buying L3 car. Intention to use L3 cars is higher than purchase intention.
  - Purchase intention in emerging economies is twice as large as in European countries.
  - Emerging economies have larger proportion of enthusiasts. European countries have larger share of people being neutral and sceptical towards CAC.
- Eyes-off road activities are welcome.
  - Infotainment activities with highest attractiveness overall, but high rankings also for familiar and less attention intensive activities.





### Relevant impacts of using CACs expected.

- High expectations about increases in the productive use of travel time and travel comfort. Moderate expectations regarding decreases in traffic congestion and number of accidents.
- Emerging economies with higher expections regarding the impacts of CACs on people's personal mobility compared to European countries.

### Experts behind the study

TANJA KESSEL





eict



SINA NORDHOFF



SATU INNAMAA

Interdisciplinary, cross-national expert group to

- Develop survey concept, methodological approach, and questionnaire
- Share data, check quality and discuss insights
- Derive target-group specific presentation of results



eict



HRISTIYAN STOYANOV











**FANNY MALIN** 

**ESKO LEHTONEN** 



**AFSANEH BJORVATN** SNF

Pilot



YEE MUN LEE University of Leeds



# Thank you for your kind attention.

Publications, further descriptive analyses and shared datasets can be found on the following websites:



https://l3pilot.eu/data https://l3pilot.eu/downloads

Contact: user-survey@eict.de

This project has received funding from the European Union's Horizon 2020 research and innovation programme under grant agreement No 723051.