



5GZORRO

Grant Agreement 871533

H2020 Call identifier: H2020-ICT-2019-2 Topic: ICT-20-2019-2020 - 5G Long Term Evolution

D3.1: Design of the evolved 5G Service layer solutions

Disse	Dissemination Level		
□ PU Public		Public	
	PP	Restricted to other programme participants (including the Commission Services)	
	RE	Restricted to a group specified by the consortium (including the Commission Services)	
	со	Confidential, only for members of the consortium (including the Commission Services)	

computing and connectivity in 5G networks.

Lead Beneficiary:

IBM

Document version:

V1.3

Work package: WP3 – Evolved 5G Service layer with 5G DLT and distributed AI

Deliverable title:

D3.1: Design of the evolved 5G Service layer solutions

Start date of the project: 01/11/2019 (duration 30 months)	Contractual delivery date: 31.01.2021	Actual delivery date: 31.01.2021 (v1.3) 30.09.2021 (v1.9)
(duration 30 months)		30.03.2021 (41.3)

Editor(s)
K. Meth (IBM)

List of Contributors

Participant	Short Name	Contributor
IBM Israel Science and Technology	IBM	K. Meth, K. Barabash, D. Breitgand
Nextworks	NXW	Pietro Giuseppe Giardina, Juan Brenes, M. De Angelis, G. Carrozzo
Fundaciò i2CAT	I2CAT	A. Fernández-Fernández, C. Herranz Claveras, J. Fernández Hidalgo, M. S. Siddiqui, A. Betzler, L. A. Ochoa, A. Ruiz Amate
Telefonica Investigación Investigacióny Desarrollo	TID	D. R. López, C. Rodríguez Cerro
Ubiwhere	UW	Pedro Diogo
Fondazione Bruno Kessler	FBK	Rasoul Behravesh
Universidad de Murcia	UMU	G. Martínez Pérez, M. Gil Pérez, P. M. Sánchez Sánchez, J.M. Jorquera Valero
Bartr Holding Limited	BTL	James Taylor
Altice Labs	ALB	Paulo Chainho, Bruno Santos, Miguel Silva
Intracom	ICOM	Alexios Lekidis, Vasileios Theodorou, Theodoros Bozios, Marinela Mertiri
Atos Spain	ATOS	Fernando Bravo
Malta Communications Authority	MCA	Jean-Marie Mifsud, Antoine Sciberras

List of Reviewers

Participant	Short Name	Contributor
Intracom	ICOM	M. Mertiri
Bartr Holding Limited	BTL	J Taylor, J. Ruffles
Nextworks	NXW	G. Carrozzo
Fundaciò i2CAT	I2CAT	M. S. Shuaib

Change History

Version	Date	Partners	Description/Comments
0.0	25-09-2020	IBM, NXW	Table of Contents (and editing assignments)
0.1	01-12-2020	IBM, BTL, I2CAT, ICOM	Background sections; initial technical content
0.2	15-12-2020	IBM, ALB, NXW, i2CAT, ICOM	SW Module component specifications

0.3	30-12-2020	IBM	Additional SW Module component specifications
0.4	05-01-2021	UW	Additional SW Module component specifications
0.5	07-01-2021	BTL, ICOM, ALB	Additional SW Module component specifications
0.6	12-01-2021	UMU, IBM, NXW, i2CAT, ICOM	Refinements
0.7	14-01-2021	i2CAT, BTL, ICOM, IBM	Refinements, formatting
0.8	17-01-2021	TID, MCA, ATOS, ALB, IBM	Refinements, formatting
0.9	19-01-2021	UW, BTL, i2CAT, IBM	Refinements, formatting; sent to internal reviewers
0.10	24-01-2021	ALB, BTL, ICOM, IBM	Reviewers' comments; formatting
1.0	27-01-2021	All	Addressing reviewers' comments
1.1	28-01-2021	IBM	Final edits
1.2	29-01-2021	NXW, i2CAT	Final QA
1.3	31.01.2021	i2CAT	Final submission version
1.5	31.07.2021	IBM	Base from which to make revisions
1.6	31.08.2021	IBM, ICOM, NXW, UW, ATOS, UMU, i2CAT	Added items stored in Data Lake
1.7	05.09.2021	IBM, ICOM, NXW, UW, ALB, UMU	Added text around the tables of data items
1.8	12.09.2021	IBM, I2CAT, UMU, ICOM, ATOS	Addressed additional comments
1.9	22.09.2021	IBM, NXW, BTL	Incorportared ICOM and BTL additions + review

DISCLAIMER OF WARRANTIES

This document has been prepared by 5GZORRO project partners as an account of work carried out within the framework of the contract no 871533.

Neither Project Coordinator, nor any signatory party of 5GZORRO Project Consortium Agreement, nor any person acting on behalf of any of them:

- makes any warranty or representation whatsoever, express or implied,
 - with respect to the use of any information, apparatus, method, process, or similar item disclosed in this document, including merchantability and fitness for a particular purpose, or
 - that such use does not infringe on or interfere with privately owned rights, including any party's intellectual property, or
- that this document is suitable to any particular user's circumstance; or
- assumes responsibility for any damages or other liability whatsoever (including any consequential damages, even if Project Coordinator or any representative of a signatory party of the 5GZORRO Project Consortium Agreement, has been advised of the possibility of such damages) resulting from your selection or use of this document or any information, apparatus, method, process, or similar item disclosed in this document.

5GZORRO has received funding from the European Union's Horizon 2020 research and innovation programme under grant agreement No 871533. The content of this deliverable does not reflect the official opinion of the European Union. Responsibility for the information and views expressed in the deliverable lies entirely with the author(s).

Table of Contents

Ex	ecutive S	Summary	11
1	Introdu	ction	12
	1.1.1 1.1.2	ument scope and objectives Deliverable Scope with respect to the 5GZORRO Architecture specification Related 5GZORRO Project Objectives	12
2		DLT platforms	
_	2.1 DLT 2.1.1 2.1.2	for Smart Contracts and Resource offering Relevant Entities and Modules Oracles for distributed identities Relevant Entities and Modules	15 16 17
3	Governa	ance applications	23
	3.1 DLT 3.1.1 3.1.2 3.1.3 3.1.4 3.1.5	Governance Manager	24 25 25
		ntity and Permissions Manager	
	3.2.1 3.2.2 3.2.3	Deployable Components. Deployment scenarios Design Details	31
	3.2.4	Specific and Relevant Workflows	
	3.3.1	APIsal Prose Management	46 47
	3.3.2 3.3.3 3.3.4	Design Details	51 52
	3.3.5	Information Modelsernance portal	
Δ		orthy Marketplace applications	
4		Specific and relevant workflows APIS	58 58 59
	4.2.1 4.2.2 4.2.3 4.2.4	ort Contracts Lifecycle Manager	62 63 64
	4.3 Mai	ketplace portal	74

	4.3.1 4.3.2	Design Details	
5	Cross-do	omain Analytics & Intelligence for AIOps	79
5.1 Baseline Data Lake Platform			
	5.1.1	Relevant Entities and Modules	
	5.1.2	5GZORRO specific example	
	5.1.3	Data Lake APIs.	
	5.1.4	Data Lake Information Models	
	5.1.5	Data Stored in the Data Lake	
	52 Serv	rice & Resource Monitoring	87
	5.2.1	5GZORRO specific enhancements	
	5.2.2	Design Details	
	5.2.3	Specific and relevant workflow(s)	
	5.2.4	APIs	
	53 Mor	nitoring Data Aggregator	
	5.3.1	5GZORRO Specific and relevant workflow(s)	
	5.3.2	Design Details	
	5.3.3	APIs	
	5.3.4	Monitoring Data Information Models	
	5.4 Inte	lligent SLA Monitoring and Breach Prediction	90
	5.4.1	5GZORRO Specific enhancements	
	5.4.2	Specific and relevant workflow(s)	
	5.4.3	Capabilities	
	5.5 Smo	rt Resource and Service Discovery application	
	5.5.1	5GZORRO Specific enhancements	98
	5.5.2	Specific and relevant workflows	
	5.5.3	APIs	
6	Informa	tion Elements	.102
•		ORRO DIDs	
	6.1.1	High Level View	
	6.1.2	Detailed Information Model	
		ource and service modelling	
	6.2.1	Resource Model	
	6.2.2	Service Model	
		art Contract information model	
	6.3.1	Product Offering	
	6.3.2	Product Order	
	6.3.3	SLA Violation	
	6.3.4	License Terms	
_			
7		ions	
		verable contribution to 5GZORRO objectives and KPIs	
8		ix: Examples of offer types Information Elements	
		rmation model for Spectrum product offers	
	8.2 Info	rmation model for Cloud product offers	136
	8.3 Info	rmation model for RAN product offers	137
	-	rmation model for VNF/CNF product offers	
	J 11110	This continue of the Annual An	+4

	8.5 Information models for Network Slice and Network Service product o	ffers148
	8.6 Information models for data processed in the Data Lake	
_	9 References	
10	10 Abbreviations	158
L	List of Tables	
	Table 1-1: 5GZORRO Technical Objectives in scope	
	Table 3-1: 5GZORRO Entities Subject to Governance	
	Table 3-2: Definition of Governance Portal's User Stories	
	Table 4-1: Definition of Marketplace Portal's User Stories	
	Table 5-1: Data Lake availableResources	
	Table 5-2: listPipelines output structure	
	Table 5-3: Resource Monitoring information	
	Table 5-4: Lookup Monitoring Data Structure	
	Table 5-5: List of Intelligent SLA Breach Prediction capabilities	
	Table 6-1: Mapping of 5GZORRO DID Subjects to 5GZORRO Services	
	Table 6-2: Resource candidate Information Model [9]	
	Table 6-3: ResourceCategoryRef Information Model [9]	
	Table 6-4: ResourceSpecificationRef Information Model [9]	
l a	Table 6-5: ResourceSpecification Information model	111
1 a	Table 6-6: resourcePhysicalCapabilities Information Model	111
	Table 6-7: resourceVirtualCapabilities Information Model	
18	Table 6-8: Service candidate Information Model [12]	
	Table 6-9: ServiceCategoryRef Information Model [12]	
Ta	Table 6-10: ServiceSpecificationRef Information Model [12]	115
	Table 6-11: TargetServiceSchema Information Model [12]	
	Table 6-12: Product Offering Information Model	
	Table 6-13: Product Order Information Model	
	Table 6-14: SLA violation Information Model	
	Table 6-15: License Terms Information Model	
	Table 7-1: D3.1 contribution to 5GZORRO objectives and KPIs	
	Table 8-1: Spectrum Product Offering Information Model	
	Table 8-2: GeographicLocation Information Model	
	Table 8-3: Spectrum Product Service Level Agreement Information Model	
	Table 8-4: Spectrum Product Offering Price Information Model	
	Table 8-5: Spectrum resource ResourceCandidate Information Model	
	Table 8-6: Spectrum resource ResourceSpecification Information Model	
	Table 8-7: Spectrum operation mode ResourceSpecCharacterstic Information	
	Table 8-8: Start DL frequency ResourceSpecCharacterstic Information Model	
	Table 8-9: End DL frequency ResourceSpecCharacterstic Information Model .	
	Table 8-10: Start UL frequency ResourceSpecCharacterstic Information Mode	
	Table 8-11: End UL frequency ResourceSpecCharacterstic Information Model	
	Table 8-12: Cloud Product Offering Information Model	
	Table 8-13: RAN Product Offering Information Model	
16	Table 8-14: Address Information Model [17]	138
16	Table 8-15: RAN Product Service Level Agreement Information Model	
16	Table 8-16: RAN Product Offering Price Information Model	140

Table 8-17: RAN Product Specification Information Model	141
Table 8-18: RAN resource ResourceSpecification Information Model	142
Table 8-19: Operation band ResourceSpecCharacteristic Information Model	142
Table 8-20: Quota ResourceSpecCharacterstic Information Model	143
Table 8-21: VNF ResourceCandidate Information Model	144
Table 8-22: VNF resource ResourceSpecification Information Model	144
Table 8-23: vnfdld ResourceSpecCharacteristic Information Model	144
Table 8-24: vnfProvider ResourceSpecCharacteristic Information Model	144
Table 8-25: vnfProductName ResourceSpecCharacteristic Information Model	145
Table 8-26: vnfSoftwareVersion ResourceSpecCharacteristic Information Model	145
Table 8-27: vnfdVersion ResourceSpecCharacteristic Information Model	145
Table 8-28: vnfProductInfoName ResourceSpecCharacteristic Information Model	145
Table 8-29: vnfProductInfoDescription ResourceSpecCharacteristic Information Model	146
Table 8-30: vnfdRef ResourceSpecCharacteristic Information Model	146
Table 8-31: localizationLanguage ResourceSpecCharacteristic Information Model	146
Table 8-32: configurableProperties ResourceSpecCharacteristic Information Model	146
Table 8-33: cpuRequirements ResourceSpecCharacteristic Information Model	147
Table 8-34: memoryRequirements ResourceSpecCharacteristic Information Model	147
Table 8-35: storageRequirements ResourceSpecCharacteristic Information Model	
Table 8-36: Network slice ServiceCandidate	
Table 8-37: Network slice ServiceSpecification Information Model	148
Table 8-38: Network service ServiceCandidate Information Model	148
Table 8-39: Network service ServiceSpecification Information Model	148
Table 8-40: Network slice ProductOffering information model	149
Table 8-41: Network service ProductOffering information model	149
Table 8-42: SLA Breach Notification	
Table 8-43: VNF Monitoring information	150
Table 8-44: eLicensing Usage information	151
Table 8-45: Trust Management Framework Instance Information Model	152
Table 8-46: Trustee Entity Information Model	152
Table 8-47: Trustor Entity Information Model	
Table 8-48: RAN Monitoring information	154
List of Figures	
Figure 1-1: 5GZORRO High Level reference architecture	13
Figure 2-1: Corda Node	16
Figure 2-2: High-level Corda Network Architecture	
Figure 2-3: Hyperledger Identity "stack": URSA, INDY and ARIES	18
Figure 2-4: Decentralised Identity Foundation projects scope	19
Figure 2-5: Existing DLT Modules to be Leveraged by 5GZORRO Identity and Permissions Manager	21
Figure 2-6: Hyperledger ARIES Cloud Agent Python Architecture	22
Figure 3-1: Governance Platform Architecture	23
Figure 3-2: Governance Manager Module Architecture	
Figure 3-3: Governance Workflow	26
Figure 3-4: Stakeholder Membership Application	
Figure 3-5: Identity and Manager Deployable Components and their interfaces	32
Figure 3-6: Identity and Permission Agents Deployment Scenario	
Figure 3-7: DID Agent Design	34

Figure 3-8: APIs implemented by SGZORRO Agents	35
Figure 3-9: Agent Bootstrap Workflow	
Figure 3-10: DID Creation Workflow	37
Figure 3-11: Credential Verification Workflow	38
Figure 3-12: Credential Issue Workflow	38
Figure 3-13: DID State Machine	42
Figure 3-14: Proof State Machine	
Figure 3-15: Legal Prose Management Module Architecture	48
Figure 3-16: Accord Project Template Composition	48
Figure 3-17: Accord Template & Contract definition	
Figure 3-18: Example Accord contract execution context	50
Figure 3-19: Publish Prose Template Creation	51
Figure 4-1: Marketplace Platform Architecture	57
Figure 4-2: Resource and Service Catalogue Architecture	59
Figure 4-3: On-boarding of resource asset workflow	60
Figure 4-4: Composition and publishing of product offers workflow	
Figure 4-5: Retrieval of DLT-announced product offers workflow	61
Figure 4-6: Searching for offers and capture of product orders workflow	
Figure 4-7: Smart Contract Lifecycle Manager Module Architecture	63
Figure 4-8: Publish a Product Offer	65
Figure 4-9: Publish a Product Order Agreement	66
Figure 4-10: SLA Lifecycle Management	67
Figure 4-11: Monitoring and SLA Compliance	69
Figure 5-1: Operational Data Lake example	81
Figure 5-2: Typical Data Lake analytics pipeline setup	81
Figure 5-3: Resource Monitoring and SLA breach detection/prediction	
Figure 5-4: SLA Monitoring & Breach Prediction inter-communication Architecture	91
Figure 5-5 SLA monitoring and breach prediction architecture	
Figure 5-6: SLA Breach Prediction workflow	
Figure 5-7: Smart Resource and Service Discovery application architecture	
Figure 5-8: Smart resource and service discovery workflow	100
Figure 6-1: Resource Model Class Diagram	109
Figure 6-2: PhysicalResource Class Diagram	113
Figure 6-3: VirtualResource Class Diagram	114
Figure 6-4: Service Model Class Diagram	114
Figure 6-5: Product Offering Object	118
Figure 6-6: Product Offerings Actions	119
Figure 6-7: Product Order Object	
Figure 6-8: Product Order Actions	121
Figure 6-9: SLA Violation Object	
Figure 6-10: SLA Violation Flow	123
Figure 6-11: contract state object and associated flows	124

Executive Summary

This deliverable specifies the architecture of data-driven solution for DLT and distributed intelligent resource discovery and management in use in SGZORRO project.

The report contains the domain-specific systems architecture of DLT and 5G Operational Data Lake elements and describes key interactions of their constituent modules to implement the envisaged Zero-Touch SLA Smart Contract, resource discovery, allocation and provisioning services offered by the 5GZORRO platform.

The 5GZORRO software platform is divided in four major software platforms, as established in deliverable D2.2: (i) *Marketplace*; (ii) *Governance*; (iii) *Cross-domain Analytics & Intelligence for AlOps*; (iv) *Zero-touch Service Management and Orchestration*. The aim of this deliverable is to describe the first version of the software platform design for the Marketplace and the Governance and the Cross-domain Analytics & Intelligence for AlOps, which provide the 5GZORRO platform the capabilities to establish a multi-domain marketplace of resources and services with automated service management capabilities.

Using these components, the 5GZORRO platform can support the following three 5GZORRO use cases:

- 1. Use case 1 Smart Contracts for Ubiquitous Computing/Connectivity;
- 2. Use case 2 Dynamic spectrum allocation;
- 3. Use case 3 Pervasive virtualized Content Distribution Network (vCDN) Services.

The outputs of this deliverable serve as input for the implementation work that is being carried within the project and will documented in next deliverables D3.2 (*Prototypes of evolved 5G Service layer solutions*) and D4.3 (*Final prototype of Zero Touch Service Management with Security and Trust*). Performance evaluation and validation of the design artifacts described in this document will occur through workpackage WP5 (*Validation through Use Cases*).

Changes from v1.3 (Jan-21) to v1.9 (Sept-21)

A revision of this design document is issued with version 1.9 which contains additional details on the Information models for data processed in the Data Lake.

Also, additional details are provided on interfaces and exposed functionalisitied of the Intelligent SLA Breach Prediction module.

The aforementioned additions refer to 5GZORRO ideas presented in the 5G PPP Whitepaper, AI and ML – Enablers for Beyond 5G Networks (Zenodo. https://doi.org/10.5281/zenodo.4299895), contributed by authors of this deliverable.

1 Introduction

This document describes the architecture of data-driven solution for Distributed Ledger Technologies (DLT) and distributed intelligent resource discovery and management for the 5GZORRO software platform.

Based on the overall 5GZORRO architecture described in deliverable D2.2 [1], this document focuses into the per-domain and cross-domain management layers, and the boundary between them.

This design report contains domain-specific systems architecture of DLT and 5G Operational Data Lake elements to be used in 5GZORRO, and describes key interactions of their constituent modules to implement the envisaged Zero-Touch SLA Smart Contract, resource discovery, allocation and provisioning services offered by 5GZORRO platform.

1.1 Document scope and objectives

5GZORRO tries to address the following three use cases:

- Use case 1 Smart Contracts for Ubiquitous Computing/Connectivity;
- Use case 2 Dynamic spectrum allocation;
- Use case 3 Pervasive virtualized Content Distribution Network (vCDN) Services.

As discussed in deliverable D2.2, to address these use cases, 5GZORRO incorporates solutions based on three novel concepts:

- Data-driven and Artificial Intelligence (AI) based solutions which can enable automatic and autonomous network operations following AI Operations (AIOps) paradigm.
- Distributed Ledger Technologies (DLT) which enable trust and security in multi-party end-to-end service/slice implementation.
- Cloud-Native technologies which once integrated into Software Defined Network (SDN) and Network Function Virtualisation (NFV) environments can increase the level of flexibility required by advanced 5G based services (e.g., scalability, resilience).

The combination of these three concepts is the basis for realization of the three main 5 GZORRO innovations:

- Zero-touch/Automated Resource discovery using DLT/Blockchains.
- Intelligent 3rd party resource selection, request and access/usage.
- Trust establishment among multiple parties.

1.1.1 Deliverable Scope with respect to the 5GZORRO Architecture specification

A simplified high-level view of the 5GZORRO architecture is shown in Figure 1-1.

The 5GZORRO software platform is divided in four major software platforms, as established in D2.2: (i) Marketplace; (ii) Governance; (iii) Cross-domain Analytics & Intelligence for AlOps; (iv) Zero-touch Service Management and Orchestration. The Zero-touch Service Management and Orchestration embraces all the software modules involved in the service and Network Slice lifecycle management, both at the intra and the inter-domain layers, and the required components in order to interact with the underlying NFVI. This platform part is described in deliverable D4.1 [3].

The Marketplace holds the resource and service offers, containing the high-level descriptions of the resources and services together with the business level SLAs and the pricing mechanisms established for the offer. The Marketplace relies on different DLT technologies for a secure synchronization of the offers on the catalogue across domains, and for the establishment of smart contracts reflecting the offer acquisition. The Governance platform supplies the identity management and authentication and authorization functionalities

across domains, and contains the catalogue of the legal statement templates to be attached to the resource and service offers in the Marketplace.

The Cross-domain Analytics & Intelligence for AIOps provides the software functionality to take automated decisions, based on AI control loops, to optimize the service deployment across multiple domains and to predict possible SLA outbreaks.

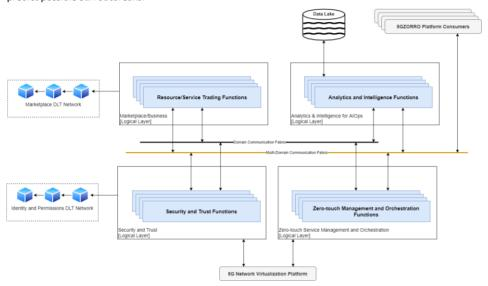


Figure 1-1: 5GZORRO High Level reference architecture

The scope of this deliverable is to describe the first version of the software platform design for the Marketplace, the Governance and the Cross-domain Analytics & Intelligence for AlOps. The aim is to provide more in depth details on the platform capabilities expected to establish a multi-domain marketplace of resources and services with automated service management capabilities.

Further to deliverable D2.2, this document fulfils the objective of providing the next level of design details to serve as input for software development activities within the workpackage WP3.

The document also defines a 5G-oriented DLT infrastructure and a 5G Operational Data Lake capable of supporting multi-party value layer for Smart Contracts and Al-based automated resource management.

1.1.2 Related 5GZORRO Project Objectives

The operative objectives addressed through this deliverable are:

- Design and implementation of a 5G DLT infrastructure to serve as a common enabler for the various 5GZORRO distributed services.
- Define and implement APIs and intelligent resource management components to build a shared operational data repository (i.e., the 5G Operational Data Lake) to enable innovative 5G management functionalities and services.
- Design and development of a Multi-Party Value Layer in which Smart Contracts can be defined and activated across multiple parties.
- Develop a distributed multi-party resource discovery (extended to spectrum), and intelligent resource brokerage & selection.

• Design and development of Smart Contract management to support service applications.

The below table describes the main technical objectives to realize the 5GZORRO marketplace for autonomous trading of 5G-orientated infrastructure and spectrum.

Table 1-1: 5GZORRO Technical Objectives in scope

5GZORRO Technical Objective	D3.1 Contribution
OBJ-3. Define a Smart Contract ecosystem anchored on a native distributed ledger to allow commercial and technical data provided by	Smart Contract system design
3rd-party users to be standardised and mapped into Smart Contracts, which can be initiated "at will" between multiple untrusted parties.	
OBJ-4. Define solutions for secure, automated and intelligent resource discovery, brokerage and selection, operation with SLA to facilitate workload offloading to 3rd-party resources supporting pervasive computing across multiple 5G domains.	Al-driven Resource Discovery & Management solution design
OBJ-5. Define and prototype a secure shared spectrum market to enable real-time trading of spectrum allocations between parties that do not have a pre-established trust relationship.	Spectrum Market application design

1.2 Document outline

The document is structured as follows:

- Section 2 covers the baseline Distributed Ledger Technology (DLT) platforms. Many of the 5GZORRO concepts are dependent on the DLT.
- Section 3 covers the software modules that provide Governance of a 5GZORRO deployment.
- Section 4 presents functionalities and components of the 5GZORRO Marketplace Platform, aimed to facilitate multi-party collaboration in dynamic 5G environments.
- Section 5 describes the modules that enable cross-domain analytics, including the cross-domain Data Lake.
- In Section 6 the data models used by the various interacting components are decribed.
- In Section 7 it is summarized how the presented material contributes to the 5GZORRO objectives and KPIs
- Section 8 is the deliverable appendix in which examples of offer types Information Elements are collected.

2 Baseline DLT platforms

Based on a thorough review of the suitability of DLTs for the 5GZORRO platform, two categories of DLT requirements can be identified, one to support marketplace resource and service trading and the other to support cross-domain identity and permissions. Lengthy investigation led to the conclusion that whilst a single DLT COULD be used to satisfy both use cases, the decentralised identity requirement represented an opportunity to leverage a DLT developed specifically for this use case.

Several strong candidates in R3 Corda [40], Hyperledger Fabric [42] and Quorum [41] were reviewed for supporting the 5GZORRO marketplace trading of resources / services, the associated agreement lifecycles and SLA enforcement. It is likely that all three DLTs shortlisted for review would be capable of servicing the requirements imposed by the 5GZORRO marketplace. However, R3 Corda was favoured as the exemplary implementation on account of the distinguishing features described below.

Hyperledger Indy [22] has been built from the ground up to support the decentralized identity use case and as such has been selected to realise a governance DLT to manage decentralized identifiers (DIDs) and the issuance/verification of Verifiable Claims to support identity and permission requirements. It was decided that this was preferable to the alternative of utilising a single DLT to satisfy both use cases, which would have involved significant effort to design and implement what is already offered out-of-the-box by Hyperledger Indy.

2.1 DLT for Smart Contracts and Resource offering

Each of the afore-mentioned DLTs provide features to satisfy enterprise requirements to varying degrees. Analysis covered both technical and business-level considerations around privacy, performance and project/community health.

R3 Corda takes a novel approach in that ledger state ("facts") is only shared amongst network participants on a need-to-know basis. To this end, it is ideally placed to offer the privacy required to support agreements between stakeholders in the 5GZORRO marketplace.

The adoption of the UTXO model (unspent transaction output¹) means that Corda achieves high transaction throughput and transactions only need to be executed by the interested parties rather than all ledger participants. Quorum achieves much lower transaction rates and whilst Hyperledger Fabric is performant, its requirement for channels and side-channels to achieve the same level of privacy make it less suitable. In contrast to Hyperledger Fabric and Quorum, Corda is byzantine fault tolerant out-of-the-box.

Corda has a concept of Flows that enables business logic to be coded at the DLT level for orchestrating complex business processes involving multi-stage ledger state changes and the gathering of signatures from participants, oracles and the notary pool. Checkpointing of these flows means that a flow can – for example – recover when a participant node is unavailable, whereby a flow state will be checkpointed, persisted and retried. This DLT-native orchestration is not a feature of either Quorum or Hyperledger Fabric.

¹ R2 Corda, What is a UTXO?, available online at: https://www.r3.com/blog/what-is-a-uxto/

Corda has a strong focus on legally enforceable smart contracts, where legal prose is associated with a given contract state. This clearly is a key facet to ensure 5GZORRO can trust in the enforceability of business agreements made through the 5GZORRO platform.

2.1.1 Relevant Entities and Modules

The Corda DLT infrastructure will be realised through the utilisation and implementation of both application and network elements offered by the open-source platform.

Implementation of the contract and business logic is achieved through contract states, contracts and flows. These are the elements that will enable the autonomous lifecycle of marketplace agreements and SLAs and ensure that ledger state transitions evolve only in accordance with the rules defined in smart contracts. Figure 2-1 illustrates how each of the DLT elements outlined below contribute to a ledger update, from RPC call, through to contract execution, verification and finally vault update (commitment of the transaction).

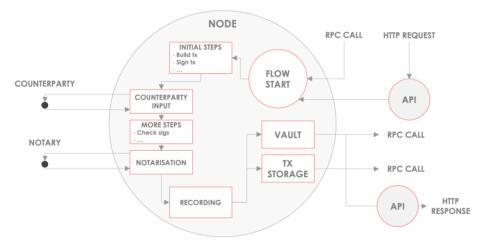


Figure 2-1: Corda Node

<u>Contract States & Vault</u>: In Corda, ledger states are only distributed on a need-to-know basis, i.e., a transaction involving two participants would be executed by them and on notarisation (verification by the notary) committed to each participant node's vault; the vault is a Postgres database where all state is stored by a given node. Contract states are classes that encapsulate on-ledger facts and as such will be used to represent 5GZORRO products, SLAs and Agreements.

<u>Contracts</u>: Contracts are deterministic classes that govern the state transitions and parties required to sign transactions before they can be committed to the ledger. Contracts are contract state companions and will be used to define the governance rules over valid state transitions of the ledger, e.g., what parties are permitted to update a 5GZORRO agreement or record an SLA violation.

Flows: Flows will be used to define multi-step processes that orchestrate the composition and agreement (signing) of transactions. For example, flows will be developed to support marketplace operations such as registering product offers and negotiating agreements. Each defined flow will programmatically define the input/output states of a transaction, mediate the negotiation of agreements, collection of stakeholder signatures and notarisation prior to committing the transaction to the ledger. Flows can also comprise of sub-flows, acting as a means of initiating subsequent actions such as billing events on termination of an agreement.

<u>CorDapp & RPC</u>: CorDapps are distributed applications that run on each corda node. They encapsulate the flows, contracts and contract states. Once a CorDapp is deployed to a node, the owner can invoke it's flows and query vault state over RPC. It is via this RPC interface that the 5GZORRO service layer will interact with the DLT.

There are also certain Corda network components that will need to be deployed to realise the 5GZORRO DLT infrastructure.

Network Map (Cordite): A network map server is required for nodes to register and discover one another on a Corda network. As part of the DLT infrastructure a Cordite Network Map server will be deployed and operated by the DLT operator. Cordite is an open-source implementation of Corda's Network Map and Doorman protocols that govern access to the network. This service facilitates the administration of stakeholder node participation on the Corda network and addition/removal of notaries.

<u>Participant Nodes</u>: Each 5GZORRO stakeholder (provider, consumer, regulator etc.) will deploy a Corda node and the 5GZORRO CorDapps to execute (via RPC client). It will be configured to use the 5GZORRO network map in order to discover other network participants, notaries and oracle services.

<u>Notary</u>: In order to ensure that transactions are valid and no double-spends have occurred, the DLT operator will deploy a Notary pool of one or more nodes. The notary will sign all transactions prior to being committed to the ledger.

Figure 2-2 gives a high-level overview of the architecture of a Corda network, the key nodes and services that are deployed and their role. Each stakeholder will deploy nodes with the 5GZORRO CorDapp(s) that encapsulate the flows to achieve the necessary ledger updates for the marketplace.

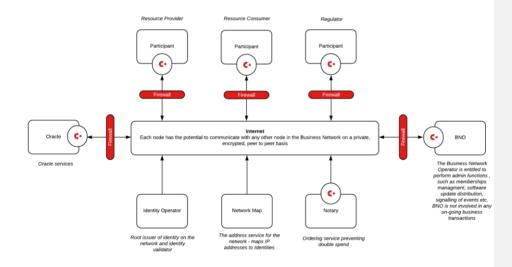


Figure 2-2: High-level Corda Network Architecture

2.1.2 Oracles

There are several Oracle services required by the 5GZORRO DLT to provide access to off-chain data and external attestation to ledger facts. The following Oracles and associated use cases have been identified:

Resource Proxy Oracle

DEPLOYED BY: Governance Admin Operator

An oracle service will be deployed by Governance Admin operators for confirming the successful deployment of one or more resources under an agreement prior to entering the monitoring phase. This therefore allows the attestation to the fact that a resource has been provisioned successfully as an integral element of the ledger transaction. The oracle will utilise service descriptors found in the Decentralised Identifier (DID) document associated with the resource in order to determine whether it has been provisioned successfully and on successfully testing all endpoints will sign the transaction. In turn, the transaction can be validated and committed to the ledger.

DID Smart Contract Oracle

DEPLOYED BY: Governance Admin Operator

A trusted oracle service will be deployed by the network operator such that attestation can be provided as to the validity (verification of) verifiable credentials for certain transactions. This oracle will utilise a DID agent belonging to the operator for the purposes of verifying credentials. It will optionally also verify signed content as part of its attestation as needed. Example uses will be for verifying spectrum rights when a provider wishes to publish an offer in the marketplace, and verification of whether an SLA Violation being posted to the DLT by the permitted monitoring service declared in the contract.

2.2 DLT for distributed identities

As introduced in deliverable D2.2, 5GZORRO has adopted the <u>W3C Decentralised Identifiers (DIDs)</u>[18] and associated <u>Verifiable Credentials (VCs)</u>[19] as key enablers to implement trusted interactions across domains. The W3C standardisation work is evolving with the support of two major reference implementations initiatives covering different functionalities: Linux Foundation Hyperledger Identity "stack" and Decentralised Identity Foundation.



Figure 2-3: Hyperledger Identity "stack": URSA, INDY and ARIES

The Linux Foundation Hyperledger Identity "stack" was created from original Sovrin Foundation[20] code base and is comprised of three main projects presented in Figure 2-3:

- The <u>Hyperledger URSA</u> [21] project provides cryptographic primitives. Ursa packages the primitives in a way that can be consumed by Indy, Aries and any other software that needs a solid, vetted cryptographic base.
- The Hyperledger Indy Node[22] project is currently the main reference implementation of a Distributed Ledger (based on Redundant Byzantine Fault Tolerant RBFT state machine replication consensus protocols) to provide a W3C compliant self-sovereign identity ecosystem.
- The <u>Hyperledger ARIES</u>[23] complements Hyperledger Indy Node by providing a toolkit to create DID Agents that manage the creation, transmission, storage and verification of DID verifiable digital credentials that are compliant with W3C Verifiable Credentials. This project is jointly working with Decentralized Identity Foundation (DIF) (see below) to develop a secure and standard communication based on DIDs <u>DIDComm</u> to enable DID Agents interoperability independently of the DLT technology used.

The Decentralised Identity Foundation (DIF)[24] is another initiative around decentralised identities aiming to enable interoperability between any DID independently of the DLT used.

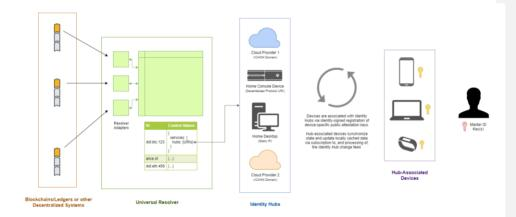


Figure 2-4: Decentralised Identity Foundation projects scope

The following DIF projects are taken into account:

- <u>Universal Resolver</u> [25]: an identifier resolver that works with any decentralised identifier system. It
 is a server that utilises a collection of DID Drivers to provide a standard means of lookup and
 resolution for DIDs across implementations and decentralised systems and that returns the DID
 Document Object (DDO) that encapsulates DPKI (Decentralised Public Key Infrastructure) metadata
 associated with a DID.
- <u>Universal Registrar</u> [26]: an identifier registrar that works with any decentralised identifier system that utilises a collection of DID Drivers to provide a standard means to create, update and deactivate DIDs and DID Documents.
- <u>DIF Identity Hubs</u> [27]: a replicated mesh of encrypted personal datastores, composed of cloud and
 edge instances (like mobile phones, PCs or smart speakers), that facilitate identity data storage and
 identity interactions. Current reference implementation is in Node.js.

 <u>DID Communication</u> [28]: provides an asynchronous encrypted protocol for secure, private and authenticated message-based communication, where trust is rooted in DIDs and used over a wide variety of transports.

Other related projects were considered and researched:

- The <u>Sovrin Foundation</u> [20] is a public service utility that aims to promote the usage of self-sovereign
 identity on the Internet. It operates the Sovrin Network, which in turn is built on top of Hyperledger
 Indy. Many relevant W3C DID and Verifiable Credential concepts were originally conceived by the
 Sovrin foundation. The original code base of Hyperledger INDY was itself contributed by the Sovrin
 Foundation.
- The <u>Trust over IP (ToIP) Foundation</u> [29], which belongs to non-profit organization Linux Foundation, aims to determine a complete architecture for Internet-scale digital trust that incorporates cryptographic trust at the machine layer with human trust at the business, legal, and social layers. The ToIP Foundation works closely with other standards development organizations (SDOs), industry foundations, and other consortia to combine their open standards, architectures, and protocols into a complete and coherent stack for Internet-scale digital trust infrastructure. Thus, the starting definition of the ToIP stack was published as Hyperledger Aries RFC 0289.
- The Cordentity [30] app integrates Hyperledger Indy capabilities into the Corda platform. According
 to its documentation, Cordentity is a self-contained CorDapp that integrates Hyperledger Indy, for
 decentralised identity, with the R3 Corda Platform. This lab creates interoperability of two purposebuilt ledger technologies, each with a focus on privacy. Corda is designed to enable private transact
 and Indy is a ledger built specifically for self-sovereign identity.
- SOFIE (Secure Open Federation for Internet Everywhere) [31] European Union's HORIZON 2020 project presented and evaluated how the Identification, Authentication, and Authorization (IAA) component can be used to manage IoT devices using Decentralised Identifiers (DIDs). Security in SOFIE is managed by the IAA, and Privacy and Data Sovereignty (PDS) components, which encompasses Hyperledger Indy, JSON web tokens, and OAuth2.0.
- <u>PyDentity</u> [32] is a project of OpenMined community whose goal is to make the world more privacypreserving by lowering the barrier-to-entry to private AI technologies. PyDentity implements secure
 identification and authentication procedures using W3C DIDs and VCs by leveraging Hyperledger
 Aries and Indy.
- <u>TrustID</u> [33] solution generates a decentralised identity model using Public Key Infrastructures (PKIs) and signatures using the standard DID from the W3C where users and services are identified through a DID. The basic features are:
 - Authenticated system interactions using PKI and signatures and following the JOSE standard (Json Object Signing and Encryption).
 - Verified identities by a set of controllers.
 - o The possibility for the user to guard his/her own keys is contemplated.
 - o HSM integration for the key custodian.

After analysing the current approaches using DIDs and VCs, a straightforward trend has been observed in the determination of Hyperledger Indy as the most widely used distributed ledger to incorporate the registration of W3C DIDs and Verifiable Credentials.

2.2.1 Relevant Entities and Modules

The most relevant W3C DID related open-source projects, briefly introduced above, were experimented with, taking into account the functional requirements described in D2.2. According to this experimental evaluation the following components were selected (see Figure 2-5):

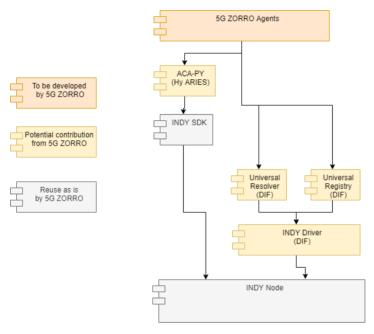


Figure 2-5: Existing DLT Modules to be Leveraged by 5GZORRO Identity and Permissions Manager

The Hyperledger INDY DLT was selected to provide decentralised verifiable DID Registry features including creation and verification of identifiers, verifiable credential schemas, revocation registries and the issuer of public keys. As experimented Hyperledger INDY DLT should provide all required features and no development is expected by 5GZORRO.

The Hyperledger ARIES Cloud Agent Python (ACA-Py) [34] was selected as the main baseline for 5GZORRO Identity and Permission manager (Id&P) features development. According to ACA-Py architecture (see Figure 2-6), the development of 5GZORRO Id&P business logic should be done as an ACA-Py controller. Such controller registers a webhook with the agent, and the event notifications are HTTP callbacks, and the agent exposes a REST API to the controller for all of the administrative messages it is configured to handle. Each of the DIDcomm protocols supported by the agent adds a set of administrative messages for the controller to use in responding to events. The Aries Cloud Agent includes an OpenAPI (aka Swagger) user interface for a developer to explore the API for a specific agent. The Indy SDK is embedded in the Aries cloud agent and implements the default secure storage. In the current Aries Cloud Agent implementation, the Indy SDK provides an interface to an Indy-based public ledger for verifiable credential protocols. In future, ledger implementations (including those other than Indy) might be moved into the DIDcomm protocol modules to be included as needed within a configured Aries cloud agent instance based on the DIDcomm protocols used by the agent. 5GZORRO may contribute to ARIES Cloud Agent Python (ACA-Py) development in case new features are required.

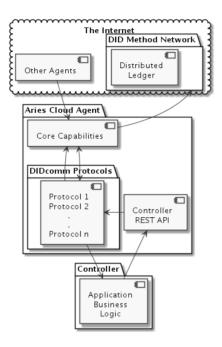


Figure 2-6: Hyperledger ARIES Cloud Agent Python Architecture

Since the Hyperledger ARIES Cloud Agent Python (ACA-Py) is very much focused on the management of Verifiable Credentials, the Decentralised Identity Foundation Universal Registrar and Universal Resolver have been selected as alternatives to manage DID Documents. The usage and, if required, the extension of the existing Sovrin driver with specific features required by 5GZORRO Id&P is anticipated.

3 Governance applications

The 5GZORRO governance platform comprises a set of software modules that is deployed by admin stakeholders and provides core marketplace capabilities to other stakeholder platforms. Services include marketplace governance management, decentralized identity & claims verification, and a managed repository of legal prose templates. Whilst deployed only by admin stakeholders, the services provided by these applications are made available to all 5GZORRO stakeholder platforms through service interfaces. These services can be discovered - and subsequently utilised - by non-admin stakeholders using service endpoints captured in a "Governance Board" DID doc; this is described in more detail in the sections that follow.

A governance portal is provided to enable governance admin stakeholders to perform associated workflow tasks such as vote on platform membership requests and review proposed legal prose template updates.

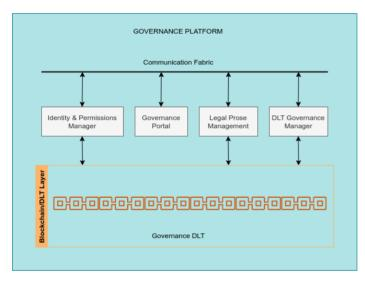


Figure 3-1: Governance Platform Architecture

3.1 DLT Governance Manager

Central to the 5GZORRO Governance Platform, the Governance Manager module is responsible for facilitating and coordinating marketplace governance in a decentralised manner. Administrators of the platform (Marketplace Governance Board) are responsible for partaking in reviewing and voting on proposals subject to governance. This decentralized process will be underpinned by the Governance DLT in order to ensure full transparency and auditability. The voting permission and requirement is dictated by the presence of an admin stakeholder in the Governance Board DID document and associated Verifiable Credential.

Since governance is not strictly in scope for 5GZORRO, a simplified governance framework will be implemented for a defined set of scenarios and a simplified model e.g., all admins approve.

3.1.1 5GZORRO Specific Enhancements

By leveraging DLT to underpin the marketplace governance we see the decentralized management of the platform with greater transparency and auditability. Specifically, the following processes and entities will be subject to 5GZORRO governance.

Table 3-1: 5GZORRO Entities Subject to Governance

Entity	Governance Processes	Description
Stakeholder	Registration	Ability for each stakeholder to apply, stating their intended role and capabilities
Service Level Agreement Breach	Dispute	Ability for a provider to initiate a dispute process; supplying appropriate evidence to support the claim. This should result in a consortium decision that is either upheld or rejected.
Legal Prose / License Template	Propose New / Propose Archive	Each legal prose template should be subject to a governance process before being approved for use in the marketplace. By doing so we can be sure that the prose and model of contracts has been subject to scrutiny and marketplace stakeholders can have confidence in their utilisation

Governance proposals such as a new Stakeholder registration or new legal prose template will be identified by a generated DID and the lifecycle events (votes and approve/reject) pertaining to the DID captured through the issuance of verifiable claims.

Various legal requirements apply across Europe in relation to 'fit and proper' persons/entities owning spectrum. It is standard practice for due diligence to take place to qualify persons/entities applying for spectrum rights. In the case of 5GZORRO and to facilitate the real-time approach, such qualification will take place during the on-boarding process (see 3.2.4.1. where this workflow is initiated). Furthermore, approval of a membership request from a party wishing to offer spectrum will be at the discretion of the regulator.

Where it is not practical for a regulator to approve spectrum resource trading in real-time, the 5GZORRO platform will also afford oversight of all Spectrum trades through the Marketplace Portal. As such, if on inspection the regulator deems a trade improper e.g., the consumer should not legitimately be able to hold the spectrum, then the regulator will also have the capability to terminate the agreement.

3.1.2 Design Details

The Governance Manager plays a key role in the attainment of the following KPIs:

- Provide mechanisms for zero touch trust automation in multi-domain scenarios on top of a 5G service
 management framework (KPI target: to cover up to 4 different stakeholders as part of the automated trust
 establishment process and to enable its automatic renegotiation when a stakeholder is joining or leaving
 the trust link).
- The approval mechanism to be a resource provider in 5GZORRO MUST be handled according to 5GZORRO
 decentralized governance model (distributed consensus). A governance model that considers at least 2
 admin stakeholders and 1 regulator stakeholder with the power to veto issuance of spectrum rights should
 be demonstrated)

In order to deliver the afore-mentioned capabilities the internal architecture of the Governance Manager module is shown below, comprising the following main entities:

- API: a set of APIs implemented to expose the module capabilities regarding the proposal of a
 particular action subject to governance, and interfaces to support the subsequent voting and
 issuance of a decision
- Governance Manager: Functional entity that implements the logic of the Governance Manager, interacting with the Governance DID Agent for the purposes of issuing the necessary DIDs and VCs that capture the definition and status of governance decisions in a verifiable manner. Distributed storage will be leveraged such that admin stakeholders can keep a synchronized view of membership and proposal status' and support query capabilities

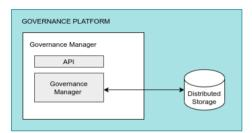


Figure 3-2: Governance Manager Module Architecture

3.1.3 Specific and relevant workflows

3.1.3.1 General governance workflow

The process of proposal, voting and decision is largely the same for each governance process considered for 5GZORRO and the steps are illustrated below.

Step 1: a proposal is made by an entity to the governance manager deployed in the domain of a stakeholder on the Governance board. The discovery of this service is achieved through accessing the DID doc of the Governance Board DID and resolving an endpoint identified in there.

Step 2-3: a DID is created for global identification of the proposal and the proposal stored in distributed storage with a status of PROPOSED.

Step 4-5: the stakeholder reviews the evidence associated with the proposal through the governance portal and votes (approve/reject) issuing a VC for the proposal DID to capture their decision.

Step 6-7: Likewise, each other member of the governance board will review and submit their vote via the Governance Portal, again issuing a VC to reflect their decision.

Step 8: the final voting admin will also generate a VC to reflect the outcome based on the votes cast and inline with the adopted governance model.

Step 9-10: The decision/outcome is then published for the requesting entity to process accordingly.

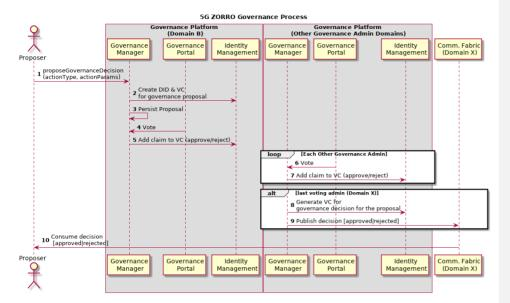


Figure 3-3: Governance Workflow

3.1.3.2 Stakeholder membership request

The below workflow outlines the steps relating to a membership request, whereby a request results in a membership record (and associated status) being persisted in distributed storage (accessible by each governance board member) for the purposes of supporting query functionality.

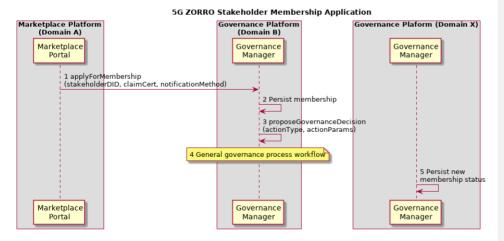


Figure 3-4: Stakeholder Membership Application

Pre-conditions: The new 5GZORRO platform has generated a DID and appropriate VCs that encapsulate their identity and intended roles/permissions within the 5GZORRO ecosystem.

- **Step 1**: New 5GZORRO stakeholder makes a request to a Governance Manager endpoint deployed in the domain of a Governance Board member. Discovery, as previously described, is achieved through the DID doc of the Governance Board DID.
- **Step 2:** A membership record is persisted in distributed storage such that it can be queried efficiently and assigned a PENDING status.
- **Step 3:** A governance decision proposal is made on behalf of the requesting entity and the steps identified above in the general workflow proceed until a decision is reached over the request.
- **Step 4**: The completion of the governance decision process culminates in the final admin issuing a Verifiable Credential as to whether the decision was to approve or reject. This stakeholder issues the VC and then proceeds to updating the status of the membership record.
- Step 5: The deciding admin updates the status of the membership record with either ACTIVE or REJECTED.

3.1.4 APIs

Operation name	applyForMembership			
Description	API endpoint to submit N	API endpoint to submit Marketplace membership requests to		
Input Parameters				
Name	Туре	Description		
stakeholderDID	String	DID that uniquely identifies the legal entity to be onboarded		
stakeholderClaimCertificate	String	Certificate containing the claims that have been attributed to the new stakeholder. For example, which components of the 5GZORRO system they have deployed		
NotificationMethod	NotificationMethod	Notification details that should be used to notify the stakeholder of any governance decisions and marketplace events as appropriate		
Output Parameters				
None	None	None		
Notes				

Operation name	checkMembershipStatus	checkMembershipStatus		
Description	API endpoint to allow a particular stakeholder	API endpoint to allow a platform user to check the membership status of a particular stakeholder		
Input Parameters				
Name	Туре	Description		
stakeholderDID	String	DID that uniquely identifies the legal entity to be checked		
Output Parameters				
MembershipStatus	MembershipStatus	Status information regarding the progress of a membership request or more generally the current status of the DID owning stakeholder		
Notes				

Operation name	getMembers		
Description	API endpoint to retrieve a list of active Marketplace members		
Input Parameters	Input Parameters		
Name	Туре	Description	
None			
Output Parameters			
List <member></member>	Member	A list of members and their current status	
Notes			

Operation name	revokeMembership	
Description	API endpoint to revoke Marketplace access for a stakeholder	
Input Parameters		
Name	Туре	Description
stakeholderDiD	String The DID of the stakeholder whose access is to be revoked	
Output Parameters		
None		
Notes		
Any requests made to this endneigt that are not for the requesting party, will be subject to a governous process		

Any requests made to this endpoint that are not for the requesting party, will be subject to a governance process. Requests to revoke your own access would be accepted automatically.

Operation name	proposeGovernanceD	proposeGovernanceDecision		
Description		API endpoint to propose something to be decided according to the governance model. Essentially the creation of a DID to track/identify the proposal and associated status		
Input Parameters				
Name	Туре	Description		
actionType actionType	ActionTypeEnum	Enum that captures the intended type of proposal OnboardStakeholder SlaDispute NewLegalProseTem plate ArchiveLegalProseTemplate		
actionParams	ActionParams	Parameters needed to settle a particular action type		
Output Parameters				
proposalldentifier	String	DID that uniquely identifies the proposal		
Notes:	Notes:			

Operation name	getProposals		
Description	API endpoint to retrieve all submitted governance proposals		
Input Parameters			
Name	Туре	Description	
statusFilter	Optional< ProposalStatusEnum>	Optional filter to filter proposals of a particular status	
actionTypeFilter	Optional <actiontypeenum></actiontypeenum>	Optional filter to filter proposals of a particular type	

Output Parameters		
proposalDetails	Governance Proposal Status	Object containing all pertinent proposal information such as affected stakeholders and status
Notes:		

Operation name	getGovernanceDecision		
Description	API endpoint to retrieve a governance decision previously proposed and its current status		
Input Parameters			
Name	Туре	Description	
proposalIdentifier	String A DID that uniquely identifies a p		
Output Parameters			
proposalDetails	Governance Proposal	Object containing all pertinent proposal information such as affected stakeholders and status	
Notes:			

Operation name	voteGovern	anceDecision
Description	· ·	oint to vote on a governance decision proposed in ernanceDecision()
Input Parameters		
Name	Туре	Description
proposalldentifier	String	A DID that uniquely identifies a proposal
accept	Boolean	Boolean to indicate an accept/reject decision
Output Parameters		
None		
Notes:		

3.1.5 Information Models

3.1.5.1 Notifications

Notification Method (abstract)

Parameter	Туре	Description
type	NotificationTypeEnum	The kind of notification
		Enum Values: EMAIL

Email Notification (extends NotificationMethod)

Parameter	Туре	Description
type	NotificationTypeEnum	The kind of notification, final value of
		EMAIL
distributionList	List <string></string>	List of email addresses to be notified
		of marketplace events

3.1.5.2 MembershipStatus

Parameter	Туре	Description
stakeholderId	String	DID of the stakeholder
status	MembershipStatusEnum	Current status of the stakeholder membership Enum Values: PENDING ACTIVE REVOKED REJECTED
statusUpdated	DateTime	Date & Time of the last status change

3.1.5.3 *Member*

Parameter	Туре	Description
stakeholderId	String	DID of the stakeholder
legalName	String	The legal name of the stakeholder
address	String	Address of the stakeholder

3.1.5.4 GovernanceProposal

Parameter	Туре	Description
stakeholderId	String	DID of the stakeholder
status	ProposalStatusEnum	Current status of the proposal
		Enum Values:
		PROPOSED APPROVED REJECTED
actionType	ActionTypeEnum	The type of proposal
actionParams	ActionParams	The action parameters submitted
		with the proposal
statusUpdated	DateTime	Date & Time of the last status change

3.1.5.5 ActionParams

Parameter	Туре	Description
entityIdentityId	String	The DID of the entity that is the subject of the proposal Stakeholder, SLA, Template
evidence	String	Any supporting evidence

3.2 Identity and Permissions Manager

The goal of Identity Management and Permissions Management is to supply the mechanisms required for generating unique identifiers in the 5GZORRO ecosystem, recognising communicating endpoints, identifying and authenticating entities, services and organizations, and authorising consumer requests to access permissioned services and resources.

In its present form, Identity Management is able to identify providers, consumers, services, resources, organizations, etc., using Decentralised Identifiers (DIDs) associated with DID Documents. What is more, DIDs can also be used for authentication through a Verifiable Credential linked to a DID Document. In the case of Permissions Management, this allows setting up a secure layer that regulates the access to resources, services, and delimited areas using a set of policies and rules. By means of policies and rules, each domain can determine the amount of information exposed, the duration for which that information is shared, what kind of information is shared, limiting resource capabilities, and so on. Therefore, each domain must define its policies and rules based on its criteria such as improving security, usability, availability, and cost-efficiency. In the end, Permissions Management attempts to prevent unauthorised access to services, resources, and data, making access control enforcement as granular as possible.

3.2.1 Deployable Components

The DID Agent component is the core deployable component of 5GZORRO Identity and Permissions Manager and it follows the main principles of DIF Cloud Agent design [24]. Each DID Agent holds a DLT Wallet according to the DLT technology used, including secured storage to handle private keys. At this stage, there are envisaged three main types of DID Agent components (see Figure 3-5):

- Admin (or Governance) DID Agent: it provides specific business logic to be used to issue nonregulated Offers VCs on Providers request and to manage Governance Verifiable Credentials including credentials about 5GZORRO stakeholders Marketplace membership. Admin DID Agents have permissions to write in the Governance DLT.
- Regulator DID Agent: it extends the Admin DID Agent to provide additional business logic required
 to issue Verifiable Credentials for 5G regulated resources notably 5G Spectrum resources. As an
 extension of Admin DID Agents, Regulator DID Agents also have permissions to write in the
 Governance DLT.
- Trading DID Agent: it provides specific business logic to manage Verifiable Credentials required to support trustworthy trading of 5G Offers in 5GZORRO Marketplace. It is not expected the Trading DID Agent will require to issue a Credential and it won't have to write in the Governance DLT. Trading Agent DIDs will be registered in the Governance DLT via endorsers i.e., Admin DID Agents. This DID Agent may play two roles:
 - 1. Provider **Trading Agent**: it plays the role of the Verifiable Credential Offer Holder
 - 2. **Consumer Trading Agent:** it plays the role of the Verifiable Credential Offer Verifier

DID Agents communicate among each other on top of $\underline{P2P\ DID\ Comm\ protocols}[28]$ to exchange Verifiable Credentials or its presentations.

The communication between DID Agents and the DLT should be done via the DIF Universal Registrar and Resolver in order to be as agnostic as possible of the DLT technology used. This interface is mainly used to register and read 5GZORRO Public DIDs (i.e., Stakeholder DIDs and the Governance Board DID) and associated DID Documents. For 5GZORRO implementation, the Hyperledger INDY Network Node has been selected.

The Admin DID Agent as well as the Regulator DID Agent should require an interface with the Governance Manager component in order to apply the Governance Model adopted for 5GZORRO Marketplace.

The Admin DID Agent should also be used by the Smart Contracts DLT to handle credential verification requests as demanded by the Smart Contract execution e.g., Offer validation as well as SLA violation validation. This interface should be supported via a DID Oracle.

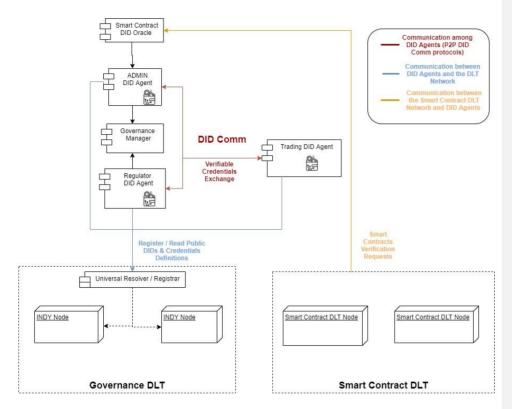


Figure 3-5: Identity and Manager Deployable Components and their interfaces

3.2.2 Deployment scenarios

Identity and Permissions Manager DID Agents will be deployed in different 5GZORRO platforms according to their types and the scenarios to be supported. Figure 3-6depicts a possible deployment topology to support the offering and trading of a Regulated Resource in 5GZORRO Marketplace notably a Spectrum type of Resource, where:

- The Admin DID Agent is deployed in the Governance platform and will be used to issue non-regulated
 Offers VCs on Providers' request. This Agent also manages any Governance Verifiable Credentials
 including the ones related with Spectrum Offer SLA violations.
- The Regulator DID Agent is an extension of the Admin DID Agent regulated resources. Thus, it is also
 deployed in the Governance platform operated by the Regulator to issue the Spectrum VC that will
 be transferred to the Resource Provider with the rights to offer the Spectrum resource in the
 Marketplace.
- The (Provider) Trading DID Agent is deployed in the Marketplace platform operated by the Spectrum provider and will be the holder of the Spectrum VC issued by the regulator. The (Provider) Trading DID Agent can also be deployed in the Cross-domain Analytics & Intelligence platform and in the Zero-touch and Orchestration platform as soon as an <u>Identity Hub</u> [27] is deployed. But for simplification purposes, each domain should only have one Trading DID Agent installed. In this case,

- any 5GZORRO component can interface with the Trading DID Agent by using its API (see Section 3.2.5).
- The (Consumer) Trading DID Agent is deployed in the Marketplace platform operated by the Spectrum provider and will confirm the Provider has the rights over the offered Spectrum by verifying the Spectrum VC issued by the regulator. As previously mentioned, the (consumer) Trading DID Agent can also be deployed in the other two 5GZORRO platforms (Cross-domain Analytics & Intelligence platform and in the Zero-touch and Orchestration platform).

Other 5GZORRO scenarios, including the ones not involving regulated resources, can be supported in similar deployment environments.

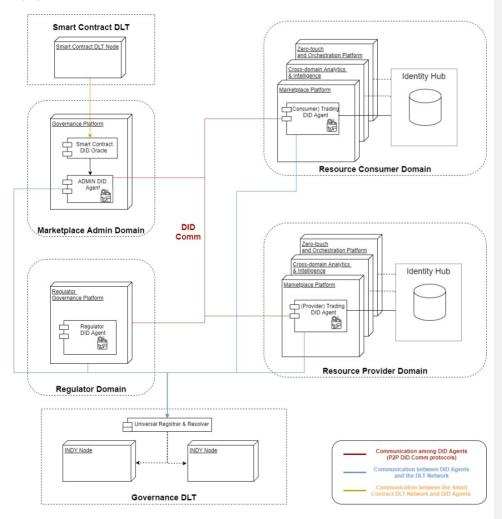


Figure 3-6: Identity and Permission Agents Deployment Scenario

3.2.3 Design Details

The Identity and Permissions manager component is developed on top of Hyperledger ARIES Cloud Agent Python (ACA-Py) Controller OpenAPI as an ARIES Cloud Agent Controller containing the Business Logic required by 5GZORRO DID Agents. The common Business Logic of 5GZORRO DID Agents is provided by the DID Agent Core module that is reused by each 5GZORRO DID Agent as depicted in the Figure 3-7.

The ACA-Py framework is already designed to be DLT agnostic by deploying a pluggable Wallet for each DID DLT Network. However, this is not scalable, and it won't be possible to support all DID DLT networks in every Agent. To partially solve this problem, it is envisaged to use the DIF universal DID Resolver to read public DIDs. This integration can be done at ACA-Py level or at 5GZORRO Core Agent Controller level (it is still to be decided). However, the mechanism to write data to the ledger must be implemented within the Aries agent to ensure full control over the private keys involved in the transactions. Thus, at this stage, the usage of DIF Universal Registrar is not considered. A possible solution is to apply the protocol-on-the-fly [35] concept as introduced by reTHINK project [36].

At this point, the <u>DID Comm protocols currently supported by ACA-Py</u> should be able to support the exchange of 5GZORRO Credentials among the different DID Agents, including:

- The **connection protocol** (ARIES <u>RFC 0160)</u> [37] enables two agents to establish a connection through a series of messages—an invitation, a connection request, and a connection response.
- The issue credential protocol (ARIES <u>RFC 0453</u>) [38] allows an agent to issue a credential to another
 agent.
- The present proof protocol (ARIES <u>RFC 0454</u>) [39] enables an agent to request and receive a proof from another agent.

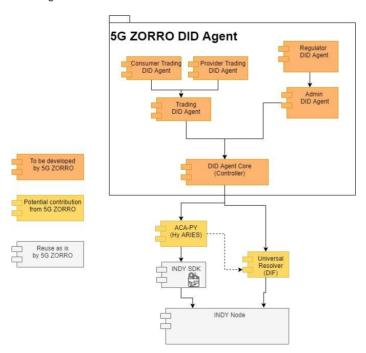


Figure 3-7: DID Agent Design

Nevertheless, if needed, ACA-Py pluggable protocols design should allow the usage of any potential 5GZORRO specific protocol.

The APIs implemented by 5GZORRO Agents are depicted in the figure below and they are described in Section 3.2.5.

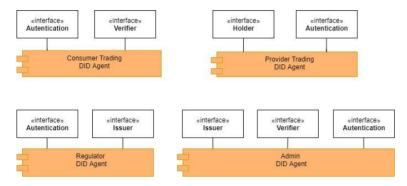


Figure 3-8: APIs implemented by 5GZORRO Agents

The Core DID Agent provides the following major features:

- Client to interact with ACA-Py Controller REST API
- Handler to process and forward events coming from ACA-Py webhook
- Core Bootstrap Logic
- Business Logic to support the StakeholderVC Holder features
- Business Logic to support the GovernanceVC Verifier features

The Trading DID Agent provides the following major features:

- Bootstrap Logic for non-Administrators:
 - o Public DID is endorsed by an Admin Agent i.e., no write permission on the ledger
 - o DID Comm Connection Setup with all Admin Agents
- Business Logic to support the AgreementVC Holder features

The Provider Trading DID Agent provides the following major features:

Business Logic to support the OfferVC Holder features

The Consumer Trading DID Agent provides the following major features:

- Business Logic to support the OfferVC Verifier features
- Business Logic to support the StakeholderVC Verifier features

The Admin DID Agent provides the following major features:

- Bootstrap Logic for Administrators:
 - o Create a trustee endorser DID on the ledger that has full write permission on the ledger
 - \circ $\;$ Business logic to handle the required claims to register as a member of the Marketplace Governance Board

- Business Logic to support all required VC Issuer features
- Business Logic to support VC Verifier features as requested by the Smart Contracts execution (Offers validation and SLA Violation validation).

3.2.4 Specific and Relevant Workflows

3.2.4.1 Agent Bootstrap

The diagram below describes the main steps to be performed when a Trading Agent is executed for the 1st time. The execution command should include at least (step 1):

- seed
- the DID of the Marketplace Governance Board
- a list of all platform service endpoints that can be used to certify the Stakeholder has all required 5GZORRO platforms successfully deployed (to be defined which service endpoints are mandatory per stakeholder type)

The stakeholder DID is created and stored in the Wallet endorser (step 2) and then the Governance Board DID is resolved to retrieve the list of existing Admin Agents and associated invitation URLs (steps 3-6). The invitation URLs are used to establish a secured connection with some existing Admin Agents (steps 7 and 8) and one of the connections is used to request the issue of a Stakeholder Credential (steps 9 and 10). Only one connection is needed to issue the Stakeholder Credential and the connection with other Admin Agents can be established as soon as the new Stakeholder is approved by the Governance Board. The Stakeholder Credential is issued in case the Marketplace Governance Board approves the stakeholder as a new Member of the Marketplace. As soon as the Trading Agent receives the Stakeholder Credential an Authentication Presentation file is generated to be used in the authenticate() method.

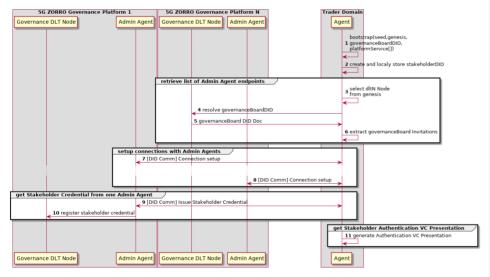


Figure 3-9: Agent Bootstrap Workflow

3.2.4.2 DID Creation (e.g., Offer DID)

The diagram below (see Figure 3-10) describes the main steps to create a DID and associated Credentials by using the Handler Agent API from the Identity and Permissions Manager component. The Handler Agent API is implemented by the Trading Consumer Agent and by the Admin Agent and can be consumed by any 5GZORRO component to manage DIDs and associated Credentials from W3C Verifiable Credential Holder role perspective. The creation of DID Offers by the Marketplace Catalogue is a major example of DID creation. The creation of DIDs and associated Credential is performed by calling the 'createDID' function (step 1). A handler endpoint is provided as an input parameter to receive DID events. As soon as the DID is created and locally stored in the Agent Wallet with associated Service endpoints, the execution is returned with the new DID (step 3). Then, the process to issue a DID credential containing requested claims is executed, where the Holder Agent interacts with one of the available Admin Agents by using the DID Comm Issue Credential protocol (steps 4 and 5). This process, including the registration of the credential definition in the Governance DLT, is performed behind the scenes without requiring any additional interaction with the Holder Client (see how credentials are issued by using the Issuer Agent API in Section 3.2.4.4). As soon as the Credential is received by the Holder Agent, a DID Event is dispatched towards the Holder Handler to notify the DID is ready to be used (step 6). Optionally, the Holder Client can retrieve the Invitation object that is required by any potential 5GZORRO component interested to request the proof of claims associated to the new DID, for example, the Marketplace Catalogue component operated by any interested 5GZORRO Product Consumer (see how claims are verified by using the Verifier Agent API in Section 3.2.4.3).




Figure 3-10: DID Creation Workflow

3.2.4.3 Consumer Verifies Claims from Provider Offer

Figure 3-11 describes the main steps to verify DID Credentials by using the Verifier Agent API from the Identity and Permissions Manager component. The Verifier Agent API is implemented by the Trading Provider Agent and by the Admin Agent and can be consumed by any 5GZORRO component to manage DIDs Credentials from W3C Verifiable Credential Verifier role perspective. The verification of Product offer claims by a 5GZORRO Consumer is a major example of DID Credential verification. This verification is performed by the Trading Consumer Agent (e.g., the Consumer Marketplace Portal) with a single call to the 'proofRequest' function (step 1). The invitation object that is required to establish a secure connection with the Holder Agent is provided as an input parameter, as well as the handler endpoint to receive Proof events. The proof_id is returned (step 2) and the process to retrieve the Credential Presentation from the Trading Provider Agent (Holder) is executed in step 3 by using the DID Comm Present Proof protocol. To be noted the invitation object provided as input parameter in step 1 is required to establish a secure connection with the Provider Agent (in case no previous connection is already established). As soon as the Credential Presentation is received by the Trading Consumer Agent, the proof is processed by using the cryptographic verification methods expressed in the Credential presentation (step 4) as well as checking the credential definition

previously registered by the Admin Agent Issuer (step 5). When the verification is finished, a proof Event is dispatched towards the Trading Consumer Handler to notify about the proof verification result: (proof is) VERIFIED (step 6) or (proof has) FAILED (step 7).

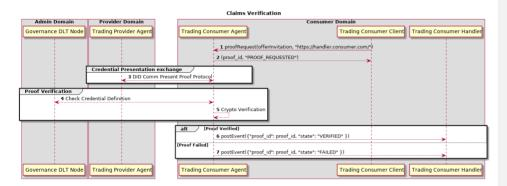


Figure 3-11: Credential Verification Workflow

3.2.4.4 Admin Agent Handles Credential Issue Requests

The diagram below (see Figure 3-12) describes the main steps to issue DID Credentials by using the Issuer Agent API from the Identity and Permissions Manager component. The Issuer Agent API is implemented by the Admin Agent and should be mostly consumed by the 5GZORRO Governance Manager component to decide and control the issue of DIDs Credentials requested by other Holder Agents (e.g., Trading Provider Agents) from W3C Verifiable Credential Issuer role perspective. The issue of Product Credential claims as requested by a 5GZORRO Provider is a major example of DID Credential issue. Another relevant example is the issue of Spectrum Credentials by the Regulator Agent.

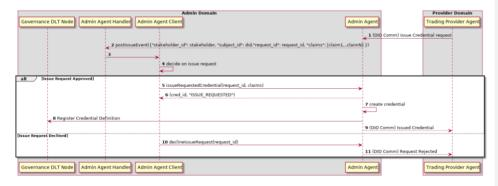


Figure 3-12: Credential Issue Workflow

The issue of Credentials is usually initiated from a DID Comm Issue Credential Protocol message triggered by the DID Creation process performed by a Holder Agent (see how DIDs are created by the Holder Agent in Section 3.2.4.2) (step 1) and an Issue Event is dispatched towards the Admin Agent Handler (step 2). The Admin Agent Handle should also be implemented by the 5GZORRO Governance Manager component and decides on the credential issue request according to the adopted governance model.

In case the request is approved, the Admin Agent Client will call the 'issueRequestedCredential' function (step 5) to issue the requested credential providing as input the request id extracted from the Issue Event received in step 2. The credential is created with all cryptographic proof methods required to its verification (step 7), its definition is registered in the Governance DLT (step 8) and then transferred to the requester, the Trading Provider Agent (step 9).

If the request is declined, the Trading Provider Agent requester is informed as specified by the DID Comm Issue Credential protocol (steps 10 and 11).

3.2.5 APIs

3.2.5.1 Authentication

Operation name	authenticate	authenticate	
Description	To authenticate	To authenticate a stakeholder by using the Stakeholder Credential Authentication Presentation	
Input Parameters			
Name	Туре	Description	
id_token	str	The id_token that is included in the Stakeholder Credential Authentication Presentation that is generated when the Agent is executed for the 1st time or returned by the refresh function.	
Output Parameter	rs		
response	boolean	Authentication result as a boolean, true if the authentication was successful, false if failed	
reason_code	object	If authentication fails, the reason should be provided here	
Notes			
In future versions,	this API can evolve	to be more aligned with SIOP DID spec	

Operation name	refresh	
Description	To refresh an id token	
Input Parameters		
Name	Туре	Description
id_token	str	The id_token to be refreshed
refresh_token	object	The refresh_token that is included in the Stakeholder Credential
		Authentication Presentation
Output Parameters		
id_token	str	The refreshed new id_token
reason_code	object	If refresh fails the reason should be provided here
Notes		

3.2.5.2 Holder Agent

Operation name	createDID	
Description	Request to create a private 5GZORRO DID and all associated Claims	
Input Parameters		
Name	Туре	Description
type	lstr	SGZORRO Subject type including "Resource", "Service", "Product", "Agreement"
services	object	Services to be associated with the new DID
claims	object	List of claims to be associated with the new DID

handler	str	Handler endpoint to process DID status events dispatched by the Agent
Output Parameters		
did	str	New DID created
state	str	State of the DID creation request
Notes		

The request to create a new DID is asynchronous and the Handler endpoint has to be provided to receive events about the DID. A request is submitted to an ADMIN Agent to issue associated credentials and may be subject to Governance Board decision according to the adopted Governance Model.

Operation name	readDIDStatus	eadDIDStatus	
Description	Request to read DI	Request to read DID status	
Input Parameters	ers		
Name	Туре	Description	
did	str	The target DID	
Output Parameters			
state	str	The DID Status	
Notes			

Operation name	readDID	
Description	Lists all or spe	cific agent's unique Decentralized Identifiers (DID) on the wallet
Input Parameters		
Name	Туре	Description
did	str	(Optional) Decentralized Identifier value to be read
Output Parameters		
posture	str	The DID Status
services	object	Services included in the DID Document
credentials	object	Verified Credentials associated to the DID
Notes		
To fetch a specific DID, use the optional did input parameter		

Operation name	removeDID		
Description	This method is	This method is utilised to remove a DID	
Input Parameters			
Name	Туре	Description	
did	str	String that identifies the subject to be removed	
Output Parameters	Output Parameters		
State	str	Information on the completion status of the current action.	
Metadata	object	Descriptive information about the action.	
Notes			
The remove of the DID will perform the revocation of all associated credentials.			

Operation name	updateDID		
Description	Request to update a private 5GZORRO DID and all associated Claims		
Input Parameters	nput Parameters		
Name	Туре	Description	
did	str	String that identifies the subject to be updated	
services	object	Services to be updated with the new DID	

claims	object	List of claims to be updated	
Output Parameters			
state	str	State of the DID update request	
Notes	·		
Operation name	getInvitatio	n	
Description	Retrieves In	Retrieves Invitation Object to be used to connect with Agent for a specific DID	
Input Parameters	nput Parameters		
Name	Туре	Description	
did	str	String that identifies the entity	
Output Parameters			
invitation	object	Invitation Object to be used to connect with Agent for the provided DID	
Notes			

For Offers DID, the catalogue should provide the invitation object to let interested Trading Consumers Agents to connect with the Trading Provider Agent to retrieve the Credential presentation for verification purposes.

Operation name	revokeCrede	revokeCredential	
Description	This method	This method is utilised to remove a credential	
Input Parameters			
Name	Туре	Description	
did	str	String that identifies the subject associated to the credential to be revoked	
credential_id	str	String that identifies the credential to be revoked	
Output Paramete	rs		
state	str	Information on the completion status of the current action.	
metadata	object	Descriptive information about the action.	
Notes			
This is an asynchro	onous function wh	nere the result will be returned to the DID Handler in the credential topic.	

3.2.5.3 Holder Agent Handler API

The Holder Agent Handler API is implemented by components that are clients of the Holder Agent API.

Every time the Holder DID status is updated, a serialized DID Event JSON object is sent to the provided Handler URL via POST requests. The full set of properties of the DID Event payload is listed below:

Parameter	Туре	Description
did	DID	identifier of the subject which status was changed and reported with this object
state	String	The DID state value
description	String	Any optional textual description of the event

The possible DID state transitions are described in the state machine diagram provided below (see Figure 3-13):

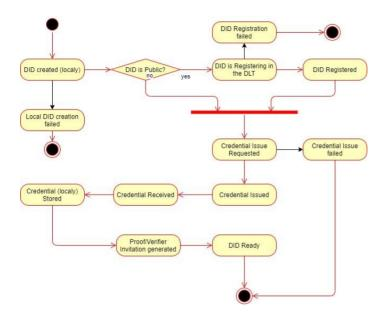


Figure 3-13: DID State Machine

3.2.5.4 Issuer Admin Agent

Operation name	issueRequest	redCredential		
Description	Creates a cre	Creates a credential requested by some Holder Agent		
Input Parameters	•			
Name	Туре	Description		
request_id	str	Identifier of the issue request		
claims	object	List of claims to be included in the Credential		
Output Parameters				
cred_id	str	Credential identifier		
state	str	State of the Credential sent		
Notes				
The request_id is extrac	ted from the inco	ming issue request event processed by the Admin Handler.		
Operation name	declineIssueR	declineIssueRequest		
Description	Declines the is	Declines the issue of a credential requested by some Holder Agent		
Input Parameters				
Name	Туре	Description		
request_id	str	Identifier of the requested issue which is declined		
Output Parameters				
N/A				
Notes				
The request id is extract	ted from the inco	ming issue request event processed by the Admin Handler.		

Operation name	revokeCredential	
Description	Revokes a credential issued by the agent	

Input Parameters			
Name	Туре	Description	
cred_id	str	Credential Identifier	
Output Parameters			
N/A			
Notes			

Operation name	addHandler	addHandler		
Description	Adds an Issuer Ha	Adds an Issuer Handler		
Input Parameters				
Name	Туре	Type Description		
handler	str	Webhook url		
Output Parameters				
N/A				
Notes				

Operation name	readCredentials			
Description	Lists Credentials	Lists Credentials stored on the agent		
Input Parameters	Input Parameters			
Name	Туре	Description		
N/A				
Output Parameters				
results	object	List of all credentials		
Notes	Notes			

Operation name	readCredential		
Description	List Credential issued by the agent		
Input Parameters			
Name	Туре	Description	
cred_id	str	Credential Identifier	
Output Parameters	Output Parameters		
credential	object	Requested Credential	
created_at	str	Date of Credential creation	
state	str	State of the Credential sent	
Notes			
The specified output fields are among the most important ones.			

Operation name	readDeclinedIssueRequests	
Description	Lists declined sent Credentials provided by the agent	
Input Parameters		

Name	Туре	Description		
N/A				
Output Paramet	Output Parameters			
request_id	str	Issue Request Identifier		
declined_at	str	Date of Credential rejection		
state	str	State of the Credential rejection		
Notes				
The specified output fields are among the most important ones.				

Operation name	readDeclinedIssueRequest			
Description	Lists specific decl	Lists specific declined Credential provided by the agent		
Input Parameters				
Name	Туре	Description		
request_id	str	Credential Request Identifier		
Output Parameters	Output Parameters			
claim	str	Credential Exchange Identifier		
declined_at	str	Date of Credential rejection		
state	str	State of the Credential rejection		
Notes				
The specified output fields are among the most important ones.				

3.2.5.5 Issuer Admin Agent Handler API

The Issuer Admin Agent Handler API is implemented by components that decide about issue request from Holder Agents and which are clients of the Admin Agent API.

Different types of JSON records are sent to the provided Handler URL via POST requests.

When an event is dispatched, the record \mathtt{topic} is appended as a path component to the URL, for example:

https://handler.host.example

becomes

https://handler.host.example/topic/issueRequest

when an issue request record is received from an Agent. A POST request is made to the resulting URL with the body of the request comprised by a serialized JSON object. The full set of properties of the current set of handler events payloads are listed below.

Issue Event (/issue)

Parameter	Туре	Description
stakeholder id	DID	Identifier of the stakeholder requesting the credential issue
subject id	DID	Identifier of the subject to be associated with requested credential
request id	String	Identifier of the Issue request that will be used to issue the credential when the "issueRequestedCredential" function is called.
<u>claims</u>	Object List	List of claims to be included in the requested credential

Revoke Event (/revoke)

Parameter	Туре	Description
credential_id	DID	Identifier of the credential to be revoked

3.2.5.6 Verifier Agent

Operation name	proofRequest	proofRequest		
Description	Requests the v	Requests the verification of DID claims		
Input Parameters				
Name	Туре	Description		
invitation	object	Invitation		
claims	object	List of claims Id to be verified		
handler	str	Handler (callback) endpoint to process Proof status events dispatched by the Agent		
Output Parameter	Output Parameters			
proof_id	str	Identifier of the Proof request		
state	str	State of the Proof Request		
Notes	_			

The request to verify DID claims is asynchronous and the Handler endpoint has to be provided to receive events about the proof process. A secured connection with Holder Agent is established by using the Invitation Object which will be used to request the credentials presentation. When the credentials presentation containing the claims proof are received, the Verifier Agent will verify the claims proof registered in the Governance DLT.

Operation name	readPro	readProofStatus			
Description	Request	Request to read DID claims Proof status			
Input Parameters					
Name	Туре	Description			
proof_id	str	Identifies the	Proof		
Output Parameters					
state	str	The Proof Stat	tus		
Notes		<u> </u>			
Operation name	readP	readProofPresentation			
Description	Retrie	ves a Proof Pre	sentation previously provided by a Holder Agent		
Input Parameters					
Name	Туре		Description		
proof_id	str		Proof Identifier		
Output Parameters					
state	str		State of the Proof Request		
presentation	object		Object that contains the proof information		
Notes					
The specified output	fields ar	e among the mo	ost important ones.		

3.2.5.7 Verifier Agent Handler API

The Verifier Agent Handler API is implemented by components that request proofs about DID Credential Claims and which are clients of the Verifier Agent API.

Every time the Proof status is updated, a serialized Proof Event JSON object is sent to the provided Handler URL via POST requests. The full set of properties of the Proof Event payload is listed below:

Parameter	Туре	Description
-----------	------	-------------

proof_id	String	Identifier of the proof request which status wa changed and reported with this object				
state	String	The Proof state value				
description	String	Any optional textual description of the event				

The possible Proof state transitions are described in the state machine diagram provided below:

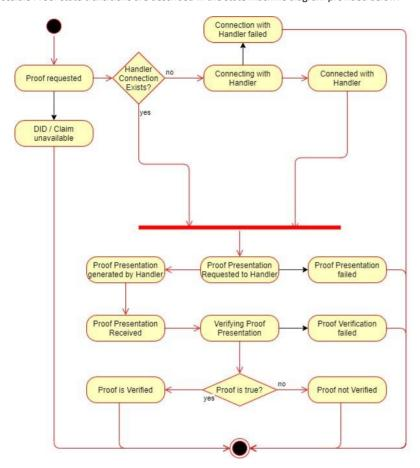


Figure 3-14: Proof State Machine

3.3 Legal Prose Management

Legal Prose Management is a software module deployed as part of the governance platform by admin stakeholders and provides smart legal contract templating services to the 5GZORRO platform. Stakeholders can propose new templates and updates, which are then subject to a consortium governance process prior to being approved for use in the 5GZORRO marketplace.

Templates comprise legal prose and a machine-readable model (Ricardian contract) that can be queried by stakeholder marketplace platforms to build concrete SLAs, Agreements and Licence Terms. It is crucial that templates also carry general (or specific where required) reference to applicable legal frameworks in order to stand up to scrutiny should a civil legal dispute be raised. It is expected that the drafting of templates will be a collaborative effort between legal and technical departments of a proposing stakeholder, and the verification and approval processes involve the review of both technical and legal correctness.

3.3.1 5GZORRO Specific Enhancements

All agreements within the 5GZORRO ecosystem will be based on templates that have been subject to an approval process by the 5GZORRO governance board. It is believed that this will give rise to better transparency and consistency across the marketplace and efficiencies that result in the homogenous approach to contract definition.

Marketplace traders will be able to utilise templates provided by the platform, but also propose new ones to meet their needs. These templates can be developed by legal/technical roles and submitted to the 5GZORRO ecosystem. Governance stakeholders would then partake in an approval process whereby each one reviews and approves/rejects a proposed template. The approval of a template will be the result of this voting process according to the agreed governance criteria e.g., all or majority approve or as emanating from the applicable legal framework for example in the case of spectrum regulation and obligations.

Legal prose templates will be developed using the Accord Project [43], a framework for building smart legal agreements. It marries legally enforceable prose with machine-readable data and business logic in a technology-neutral manner. The architecture of Accord will be discussed in the next section, but the benefits that it brings is the ability to define Ricardian contracts and automate their lifecycle and execution thanks to embedded business logic. For example, an SLA agreement can have business logic embedded in it capable of determining if it has been breached based on certain inputs (state and parameters).

A template will be assigned a DID and the issuance of verifiable claims during the approval process will give rise to global cross-domain identifiability, authenticity and verifiable status of templates.

3.3.2 Design Details

Legal prose management plays a key part in establishing consistency, trust and automation across the 5GZORRO marketplace, with the following KPIs at the heart of its considered design:

- Ability for untrusted parties to negotiate, set-up and operate a new technical/commercial relationship via
 a Smart Contract for 3rd-party resource leasing/allocation with associated SLA (KPI target: Smart Contract
 for 3 or more untrusted parties)
- Implement/correlate technical service configurations and SLA monitoring interactions between multiple
 parties (KPI target: SLA measurements and validation from at least 3 operators involved in a multi-party
 service chain)

In order to meet the legal templating and automation requirements of the 5GZORRO platform it has been decided to utilise the Accord Project; a set of projects and libraries belonging to the Linux Foundation for building smart agreements and documents on a technology neutral platform. The following diagram illustrates the key entities that comprise the module, which will also have dependencies on the DLT Governance Manager module for providing governance services over the template repository. Definition and editing of such templates is expected to be undertaken through the Governance Portal.

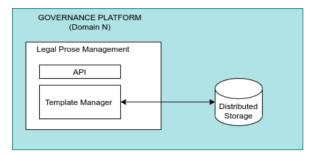


Figure 3-15: Legal Prose Management Module Architecture

- API a set of endpoints to expose the capabilities of the module, such as template proposal, querying
 and archiving. These endpoints will be available cross-domain to non-admin stakeholders to service
 their legal prose needs since the broader Governance platform is only deployed by governance admin
 stakeholders.
- **Template Manager** Functional entity that implements the logic of the module to ensure templates and their status are managed in accordance with the agreed governance model and updates are synchronised across all stakeholders belonging to the Governance Board.

3.3.2.1 Accord Project for Smart Legal Contracts

Accord Project Templates are composed of three core elements: legal prose (natural language text), the data model and executable business logic. The combination of these three elements culminates in a human-readable and machine-readable smart agreement.

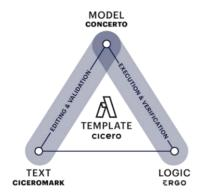


Figure 3-16: Accord Project Template Composition

Accord contracts can be thought of in two contexts, a) definition and b) execution. The definition takes the form of defining natural text and subsequently generating a template to mirror the semantics of the text. It can then be used to define a concrete instance of an agreement either passing a populated model and template, or a legal document that precisely matches the format of the template to the template parser.

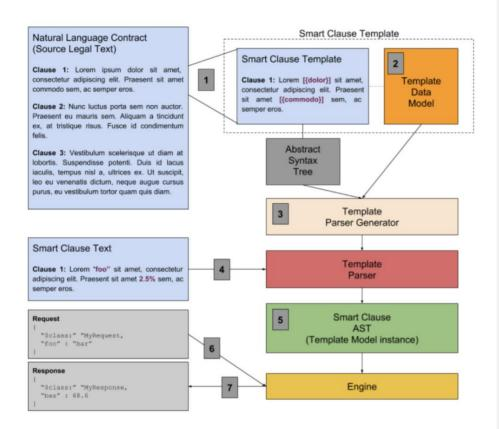


Figure 3-17: Accord Template & Contract definition

- Step 1-2: Legal prose is broken into a template and template data model.
- **Step 3-4**: A template parser can be generated to take a legal text (or a hydrated JSON model and a template) to output a template model instance capturing the executable context of the text.
- **Step 6-7**: Once you have a concrete instance of the template then you can invoke with requests that represent events of significance to the clause from the outside world (e.g., post a measurement for an SLA, for the clause to subsequently calculate if a violation has occurred). Execution can result in a response corresponding with for example updated state, and a contract obligation (event) (e.g., SLA Violation).

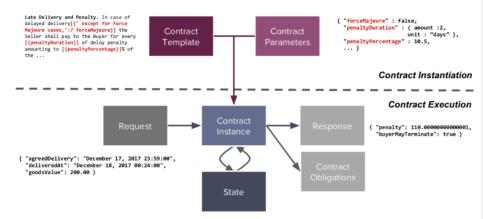


Figure 3-18: Example Accord contract execution context

3.3.2.2 Accord for 5GZORRO prose templates

For 5GZORRO stakeholders to define templates that align with the chosen TM Forum Open API model specifications [44][45][13], a set of models will be developed to mirror the key relevant information models (see below) and packaged in a distributable NPM package. Using these, a template developer will be able to model agreement templates to meet their needs whilst remaining aligned with the underlying expectation that Agreements and SLAs conform to the TM Forum specification; naturally templates are subject to verification of both the technical implementation and legal text prior to approval in any case.

Accord will be used to encapsulate the following categories of prose, where concerto models mirror the noted TM Forum information models:

Prose Type	TMF Spec	Info Models
Agreement	TMF651	Agreement
SLA	TMF623	ServiceLevelAgreement, SLAViolation
License Terms	TMF620	productOfferingPrice

3.3.2.3 Contract logic (Ergo)

Ergo logic that encapsulates contract logic will be defined for SLAs such that a request can be posted to the SLA and should this correspond with a violation of the terms, an event (obligation) will be raised. It is intended that this logic is executed in a Trusted Execution Environment, in a serverless function fashion as part of the SLA monitoring/analysis pipeline. Subscribers for emitted SLA violations (contract obligation events) will be able to consume these events. For example, the Smart Contract Lifecycle Manager will subsequently post the violation to the DLT for recording.

It was decided that contract business logic should be executed off-chain (i.e., not on the DLT) for efficiency. Most notably the DLT only needs to be notified when a violation has occurred, and only items which require both an immutable record and visibility (e.g., to the regulator) shall be stored on the ledger. Any other performance information can be recorded in the Data Lake of necessary. If items in the Data Lake attest to actions which were performed (e.g., times of configuration), demonstrate compliance with standards such as ISO 27001, or document information on interference (as described in Table 8-3), they can be stored off chain, in the Data Lake, but with a hash on the ledger to validate the data's validity.

Comentado [KM1]: @BTL – update the data items stored on data lake. Place details in section 8

Comentado [MOU2R1]: Updated based on. Input from MCA

3.3.3 Specific and Relevant Workflows

The services offered by Legal Prose Management contemplate the following supported workflows:

3.3.3.1 Publish Prose Template

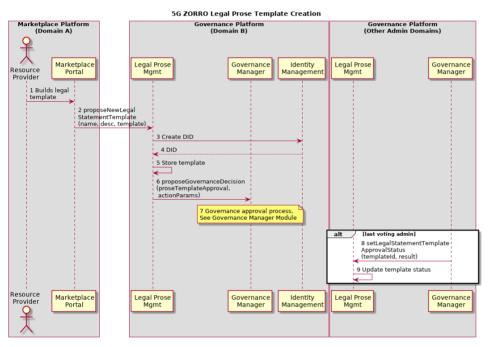


Figure 3-19: Publish Prose Template Creation

It is expected that prose template definition - whether for agreements, SLAs or license terms - will be a task that involves multiple user personas including business, legal and technical functions. The Governance Portal will provide the necessary UI to build and submit Accord prose templates.

Step 1-2: Stakeholder defines Accord template according to their requirements (prose, model and ergo logic) and submits the template to Legal Prose Management API endpoint exposed by a governance administrator 5GZORRO platform for approval.

Step 3-5: A DID is created for identification purposes and the template stored in distributed storage with a status of "PROPOSED".

Step 6-7: A new proposal request is made to the governance manager on which each governance admin will review and vote (via the Governance portal)². See also Governance Manager for the details of this process.

Step 8-9: The template status will be updated accordingly and if approved become available for use in the marketplace by stakeholders.

 $^{^2}$ Some legal terminology related to spectrum trading, cannot be subject to a vote as it has to be in line with enforceable legal frameworks

3.3.3.2 Archive Prose Template

The process of archiving a template will be much the same to the publishing of one. If the decision is to reject the proposal to archive, then the template will continue to be available.

3.3.4 APIs

Operation name: getLegalStatementTemplates					
Description	API endpoint to retrieve a filtered list of legal prose templates to base an Agreement, SLA or Licensing Term on				
Input Parameters Type Description					
Criteria	string	String to be used to filter the result set. E.g., "Spectrum" to retrieve templates relating to spectrum agreements			
Output Parameters	Туре	Description			
templates	List <legalstatementtemplate></legalstatementtemplate>	A list of legal statements for the requester to select from			
Notes					

Operation name: getLegalStatementTemplate						
Description API endpoint to retrieve a single template by identifier						
Input Parameters	Туре	Description				
id	String	DID corresponding to a template				
Output Parameters	Туре	Description				
template	LegalStatmentTemplate	A legal statement matching the requested DID				
Notes						

Operation name: proposeNewLegalStatementTemplate				
Description API endpoint to create a new template.				
Input Parameters Type Description				
name	String	The name to assign to the template		
description	String	A description of what the legal template relates to		
template	Blob	Accord archive file (.cto) that encapsulates the parameterised specification of a Ricardian contract		
Output Parameters	Туре	Description		
id	String	The DID of the newly created template		
Notes				

Templates are treated as immutable entities and are subject to a governance process.

A new template would be subject to a governance process before it becomes available for use. As such, it would be in a 'PROPOSED" state

Operation name: removeLegalStatementTemplate					
Description	API endpoint to archive a template definition (soft delete)				
Input Parameters	Type Description				

id	String	DID of the template to be archived			
Output Parameters	Туре	Description			
N/A					
Notes					

The removed template would continue to be available until a governance process has approved its removal.

С	Operation name: setLegalStatementTemplateApprovalStatus				
D	Description API endpoint to update the status of a given template definition				
Ir	Input Parameters Type Description				
	id	String DID of the template			
	accept	Boolean Flag indicating whether the template action should be approved rejected			
C	Output Parameters Type		Description		
Notes					

If the template is in "PROPOSED" state then it will move to either "ACTIVE" or "REJECTED", or if in "ARCHIVE_PROPOSED" state it will move to "ACTIVE" or "ARCHIVED" depending on the value of 'accept'.

3.3.5 Information Models

3.3.5.1 LegalStatementTemplate

LegalStatmentTemplates will be used to model Agreement, SLA and Licence terms as well as the events (Violations) that an agreement or SLA clause may emit.

Parameter	Type	Description	
id	String	DID of the template	
name	String	A short name that encapsulates the nature of the template	
description	String	A description of the template's contents and intention	
template	Blob	Accord archive (.cto) containing the legal prose template	
created	DateTime	The date & time the template was created	
status	String	String that denotes the current governance status of the template	
		PROPOSED ACTIVE REJECTED ARCHIVE_PROPOSED ARCHIVED	
statusUpdated	DateTime	The date & time the template status was updated	
archived	DateTime	The date & time the template was archived	

3.3.5.2 Accord project CTO Archive

An accord archive comprises of the following elements that comprise a smart agreement template:

- Cicero Template written in TemplateMark a markdown format that extends CommonMark to
 write contract & clause templates. It provides markdown extensions to facilitate parameterisation
 (and validation) of legal text based on the types defined in a Concerto model. The template contains
 the parameterised, human-readable text and is backed by the machine-readable concerto model
- **Concerto model** Concerto is an object-orientated modelling language that allows you to define the model for a contract or clause, as well as any other required types, transactions and states.
- Ergo logic Ergo is a domain-specific language to enable legal-tech developers to express contractual
 logic in legal contracts. It will be used to define the logic associated with calculating, for example,
 whether an SLA has been breached or a request is within the terms of a license agreement.

3.4 Governance portal

Being a decentralised system, specific modules of 5GZORRO are governed by a set of stakeholders who have the power to collectively decide on actions previously requested by another subset of stakeholders. These specific actions are subject to manual approval and all actions are registered on-chain, whereby a transaction properly signed by a stakeholder's private key ensures authenticity of such request and/or approval. The governance model dictating the different steps to be validated before approval (business logic) is coded as smart contracts which are deployed on-chain. Thus, 5GZORRO solution automates the business processes that should take place after a final decision has been made, i.e., multiple voters (those with voting power) have collectively voted for or against the specific request. The governance model itself differs for each type of request: one may require 3 out of 4 positive votes, all weighting the same (same voting power), while others may, for instance, require at least 1 positive vote to go through – all of these are properly decided collectively and off-chain, before being deployed on-chain.

Focused on the interaction with such governance structure and relevant software modules, the Governance Portal dApp (decentralised Application) is a component of 5GOZRRO's web GUI which shall support the following user stories, whose actions should yield an expected behaviour (based on the interfaces and underlying functionality of associated software modules).

It is clear, thus, that at the Governance Portal, a web GUI component will mostly interact with three other major components: Identity and Permissions Manager (Section 3.2), Governance Manager (Section 3.1) and the Legal Prose Repository (Section 3.2.53.3).

Table 3-2: Definition of Governance Portal's User Stories

US id	User Story	SW Module	API endpoint / RPC	Input	Outputs
R1	(US) As a Stakeholder, I must be able to request access to join 5GZORRO Governance Board (list of Governance Admins)	(Interface) DLT Governance Manager	applyforMembership()	stakeholderDID; stakeholderClaimCertificate; NotificationMethod (5GZORRO IM)	VC (Governance Admin onboarding)
R2	As a Stakeholder trying to join the Marketplace, I must be able to watch the status of my onboarding process	DLT Governance Manager	checkMembershipStatus()	stakeholderDID	MembershipStatus (5GZORRO IM)
R3	As a Stakeholder I must be able to revoke my access to the Marketplace	DLT Governance Manager	revokeMembership	stakeholderDID	
R4	As a Stakeholder, I must propose the revoking of another stakeholder's access to the Marketplace	DLT Governance Manager	revokeMembership	stakeholderDID	
R5	As a Stakeholder, I must be able to submit and propose new Governance Decisions	DLT Governance Manager	proposeGovernanceDecisi on()	actionType & actionParams (5GZORRO IM) (based on the selected action, a dropdown form will be displayed, with a different set of inputs)	proposalIdentifierDID
R6	As a Governance Admin, I must be able to vote on other Stakeholders' submitted Governance Decisions	DLT Governance Manager	voteGovernanceDecision()	DID Boolean	
R7	As a Stakeholder, I must be able to check the decision status of all previously submitted proposals	DLT Governance <u>Manager</u>	getGovernanceDecision()	DID	GovernanceProposalStatus (5GZORRO IM)

5GZORRO Grant Agreement No. 871533

Deliverable D3.1 – version 1.9

US id	User Story (US)	SW Module (Interface)	API endpoint / RPC	Input	Outputs
R8	As a Stakeholder, I must be able to query all previously submitted proposals	DLT Governance Manager	getProposals()		
RL1	As a Stakeholder, I must be able to compose and submit a new Smart Legal Template	Legal Prose Repository	proposeNewLegalStatem entTemplate()	A regular form with: Name, Description Template (file upload)	proposedTemplateDID
RL2	As a Stakeholder, I must be able to retrieve all Smart Legal Templates pertaining to SLAs	Legal Prose Repository	getLegalStatementTempl ates()	A text area where the Stakeholder can input plain text to be used as the criteria parameter	List of LegalStatementTemplate (5GZORRO IM)
RL3	As a Stakeholder, I must be able to get the details of a particular Smart Legal Template	Legal Prose Repository	getLegalStatementTempl ate()	Template DID	LegalStatementTemplate (5GZORRO IM)
RL4	As a Governance Admin, I must be able to approve and reject previously submitted Smart Legal Templates	Legal Prose Repository	setLegalStatementTempla teApprovalStatus()	A checkbox to indicate the accept parameter of a particular Template ID (possibly listed as output of getLegalStatementTemplate())	
RL5	As a Governance Admin, I must be able to propose the archival of previously submitted Smart Legal Templates	Legal Prose Repository	removeLegalStatementTe mplate()	Template ID	

4 Trustworthy Marketplace applications

The stringent requirements and dynamic adaptation introduced by next-generation networks impose the need to simplify the processes for procurement, deployment and management required for building 5G flexible networks. Motivated by this reality, the 5GZORRO Marketplace Platform aims precisely to foster multi-party collaboration for on-demand end-to-end service provisioning in dynamic 5G environments. This section describes the main functionalities and components of the 5GZORRO Marketplace Platform.

In general terms, the Marketplace Platform enables the creation and acquisition of product offers that represent a variety of exposed telco digital assets (i.e., resources and services). These offers include individual resources such as infrastructure components (like cloud, edge, connectivity, wireless or cellular access) and VNFs/CNFs; as well as composed bundles in the form of services/slices. To achieve this, the Marketplace Platform provides the tools for the on-boarding of assets and offers composition; the sharing of offer updates among participants; the on-demand order capture and agreement settlement for offer purchase/consumption; and the continuous SLA management to ensure the fulfilment of agreed conditions.

Given the decentralized nature of the 5GZORRO ecosystem, the Marketplace Platform is the result of a mesh of distributed marketplace instances like the one depicted in Figure 4-1. Specifically, the Marketplace architecture needs to include the following components, whose main functionalities are next outlined, and a more in-depth description is provided for each one of them later in this section.

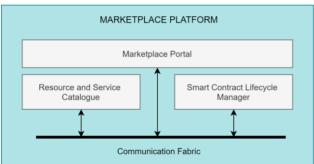


Figure 4-1: Marketplace Platform Architecture

- Marketplace Portal: Storefront for offer composition, searching and selection to enable a businesscompliant and user-friendly offer design and display. Although a portal is provided for facilitating user access to the platform, supported services are exposed for programmable interaction between the Marketplace and other components of the 5GZORRO platform.
- Resource and Service (Offer) Catalogue: Portfolio of available (resource and service) digital assets
 and corresponding (product) offers for 5GZORRO parties to offer, discover, request and consume
 within the marketplace. This module defines how assets and products are modelled through use of
 standard open APIs.
- Smart Contracts Lifecycle Manager: Key driver of how offers, SLAs and commercial agreements are autonomously created and processed through smart contracts. Integration with different DLTs

- implementation is supported through use of ledger-specific drivers in order to certify transactions ensuring transparency and trust among the participating stakeholders.
- Communication Fabric: Entity that takes care of the interoperation and communication between
 modules of the Marketplace Platform. Inspired by the ZSM architecture [7], this component
 facilitates the interaction among Marketplace services by playing both the roles of service consumer
 and service producer.

4.1 Resource and Service Offer Catalogue

As part of the 5GZORRO Marketplace Platform, the Resource and Service Offer Catalogue is the module responsible for collecting the 5G assets that are available to be traded among providers and customers. This decentralized repository enables the processes of registering, browsing and ordering of product offers ondemand across multiple parties acting as infrastructure providers, spectrum traders, VNF vendors and/or service providers. As described later, these operations are modelled via TM Forum OpenAPIs, which allow the different stakeholders to interact with the 5GZORRO marketplace and consume the exposed capabilities.

In 5GZORRO, the asset market is mainly supported by three different catalogues:

- The resource catalogue contains the inventory of available resources (e.g., VNF/CNF, RAN elements, Spectrum, edge/core resources).
- ii. The service catalogue contains the inventory of available services (e.g., network services, communication services/slices), which are defined as collections of resources.
- iii. The product catalogue contains the inventory of available product offers, which add the business terms (pricing, SLA, etc.) associated to the previous two asset categories.

Essentially, 5GZORRO stakeholders acting as offer providers consolidate resources and/or services by abstracting the features and characteristics from their technical specification. To add the legal and business considerations, these technical candidates are then wrapped into commercial product offers, stored in the product catalogue and exposed to the market by means of smart contracts.

4.1.1 5GZORRO Specific enhancements

In 5GZORRO, the Resource and Service Offer Catalogue represents a multi-category repository, addressing the needs in the entire lifecycle of different stakeholders' asset portfolio. This module is responsible for storing and managing the lifecycle of the different offers that are available to be traded in the marketplace, while keeping a consistent and up to date record of available offers.

While resources and services are considered internal representations of provider's assets, the use of product offers as customer facing assets allows the inclusion of business terms such as corresponding pricing models and service level agreements. Considering such information contributes to better represent the nature of inter-party commercial relationships and provides key features for searching and retrieving offers based on such criteria.

Once a resource or service is included as an item into a product offer, it becomes available to be traded. To do so, the Catalogue interacts with the Marketplace DLT via the Smart Contract Lifecycle Manager for the conformation of the corresponding smart contracts and posterior deployment into the ledger.

Additionally, the Resource and Service Offer Catalogue enables the automated discovery of available product offers from different domains and service providers. It also contains the required logic to place a product order, which includes the associated commercial agreement between providers and consumers.

4.1.2 Design Details

The Resource and Service Offer Catalogue plays a fundamental role in the attainment of the following KPI:

Automatically discover and "inventorize" various types of resources (i.e., compute, storage, network
at core, edge, far-edge), spectrum and services capabilities from different domains and service
providers (KPI target: distribution of resource updates and discovery in less than 10 mins).

In order to achieve the aforementioned functionalities, the internal architecture of the Resource and Service Catalogue, shown in Figure 4-2, comprises the following main entities:

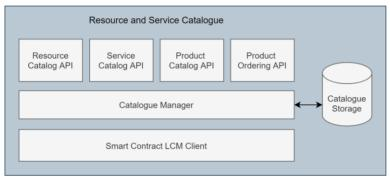


Figure 4-2: Resource and Service Catalogue Architecture

- Catalogue Northbound Interface (NBI): a set of TM Forum APIs is implemented to expose the module
 capabilities regarding the lifecycle management of offers and orders. More details about these APIs
 are depicted in the following subsections.
- Catalogue Manager: Functional block that implements the logic of the 5GZORRO Catalogue, triggering internal interaction (read/write of database entries), triggering event notifications to registered listeners and reacting to events published in the Communication Fabric regarding the creation, update and removal of product offers.
- Catalogue Storage: Database where the available entities and dependencies associated to Resource, Service and Product models are stored. The information model adopted is compliant with the TM Forum SID and depicted in more details in following subsections.
- Smart Contract LCM Client: is the entity in charge of interacting with the Smart Contract Lifecycle
 Manager (LCM), triggering API calls to conduct the deployment of smart contracts related to a
 product offer that becomes available to be traded, as well as the update and removal of previously
 deployed smart contracts.

4.1.3 Specific and relevant workflows

The services offered by the Catalogue contemplate the following supported workflows:

4.1.3.1 On-boarding of (Resource and Service) Assets

Resource providers on-board and store in the Catalogue the technical description of available assets as shown in Figure 4-3 for the case of a resource asset.

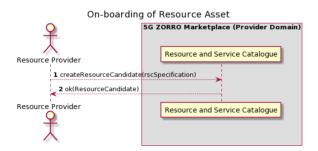


Figure 4-3: On-boarding of resource asset workflow

Given the diverse nature of considered resources, the provided asset specification (see step 1 in Figure 4-3) includes, but is not limited to, resource category (cloud, edge, spectrum, RAN, etc.), geographic location and main characteristics that outline the offered capabilities. Stored asset information also contains a reference to the corresponding management entity (i.e., Radio/Virtual Resource Manager) that exposes and controls this resource within the 5GZORRO platform. Note that, in a similar way, assets can be off-boarded once they are no longer available for trading.

4.1.3.2 Composition and Publishing of Product Offers

Based on on-boarded assets, product offerings can be quickly assembled at the Catalogue following the workflow shown in Figure 4-4.

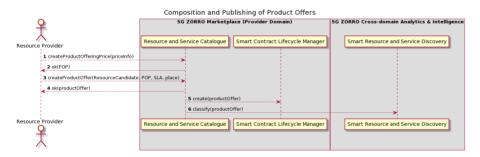


Figure 4-4: Composition and publishing of product offers workflow

- **Step 1-2**: In addition to the description of associated assets, pricing information is also required. Following a consistent and standardized component definition, involved dependencies such as the product-offering price (POP), can be created once and reused many times as part of new product offerings.
- **Step 3-4**: During this stage, the SLA corresponding to the conceived product is also associated to the offer, which is retrieved from the Smart Contract Lifecycle Manager, where an SLA manager sub-module is in charge of conforming a variety of SLAs based on suitable contract templates.
- **Step 5**: Once the product offer is assembled, the Catalogue interacts with the Smart Contract Lifecycle Manager for the deployment and commitment into the ledger of the smart contract related to the new product offering.

Step 6: Likewise, the newly created product offer is ingested into the Smart Resource and Service Discovery application for the execution of ML-based classification later explained in Section 5.5.

In the case of spectrum trading, the composition and publishing of product offer might need to be vetted offline and may be subject to the approval of the Regulator in particular to safeguard from competition distortion ex-ante.

4.1.3.3 Retrieval of DLT-announced Product Offers

In order to keep a consistent and distributed "knowledge" about available marketplace offers, Catalogue instances subscribe to DLT-events relating to offer registration/update/removal as depicted in Figure 4-5.



Figure 4-5: Retrieval of DLT-announced product offers workflow

- **Step 1-2**: After such events are advertised (via the Communication Fabric), shared information is processed, and every peer's storage is updated.
- **Step 3**: Considering for instance the case of new offers, data exchanged via the ledger is consumed for offer composition and storage, leaving it available for lookup at each participant instance.

4.1.3.4 Searching for Offers and Capture of Product Orders

Stakeholders acting as Marketplace customers (e.g., Communication Service Providers) will access the Catalogue in order to find an offer suitable for their needs while, for instance, designing end-to-end services on behalf of their vertical customers. To do so, the basic procedure is shown in Figure 4-6.

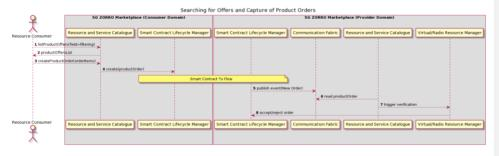


Figure 4-6: Searching for offers and capture of product orders workflow

Step 1-2: Advertised product offers can be searched by filtering them based on several criteria such as category, provider, and geographic location, among others. **Step 3-4**: After performing a selection, the customer places a request specifying the corresponding offer,

which is relayed to the Smart Contract Lifecycle Manager for its translation as smart contract and transmission towards the provider domain.

Step 5-7: This new record triggers a feasibility check at the Catalogue instance acting as offer provider, which is delegated to the associated resource management entities, to confirm whether the corresponding product (i.e., availability and sufficient capacity of the involved resources to support the product order) can still be delivered.

Step 8: The result is then propagated back to the customer, which, if feasible, proceeds with the required orchestration actions.

4.1.4 APIs

To facilitate the handling of digital assets, the Resource and Service Offer Catalogue is enhanced by the use of OpenAPIs proposed by TM Forum regarding Catalogue Management APIs, for the lifecycle management and browsing of catalogue offers, as well as Ordering API, for placing and/or cancelling an order.

The list of TM Forum APIs that are adopted for the implementation of the 5GZORRO Catalogue includes:

- Resource Catalog Management API (TMF634) [9]: provides the models, dependencies, lifecycle
 management operations (i.e., create, update, delete, read and list) and event notification capabilities
 to handle entities of the Resource catalogue.
- Service Catalog Management API (TMF633) [12]: provides the models, dependencies, lifecycle
 management operations (i.e., create, update, delete, read and list) and event notification capabilities
 to handle entities of the Service catalogue.
- Product Catalog Management API (TMF620) [13]: provides the models, dependencies, lifecycle
 management operations (i.e., create, update, delete, read and list) and event notification capabilities
 to handle entities of the Product catalogue.
- Product Order API (TMF622) [14]: provides the models, dependencies, lifecycle management
 operations (i.e., create, update, delete, read and list) and event notification capabilities to issue (and
 cancel) a product order regarding some advertised offer.

4.2 Smart Contracts Lifecycle Manager

This module comprises a set of services for managing agreements, SLAs, licensing terms and products both within the domain of the provider and on the 5GZORRO marketplace DLT where appropriate. A component of the broader module is a Smart Contract Lifecycle Service that manages the interactions and events between service layer and DLT, utilising ledger-centric drivers to map abstract interfaces to DLT specific functionalities. This enables the module to meet the needs of broader business-centric workflows, whilst remaining agnostic to the DLT implementation, a key objective of the architecture. Agreement and SLA encapsulate TM Forum API service specifications and related information models and utilise traditional local storage as necessary to allow stakeholders to manage these foundational marketplace domain-level entities. These are covered in detail in the sections that follow.

4.2.1 5GZORRO Specific Enhancements

In 5GZORRO the Smart Contract Lifecycle Manager acts as not only the gateway between the service layer and the DLT layer but also exposes functionalities for managing agreement and SLA template definitions within a stakeholder's own domain. The central focus of this module is to manage lifecycle of 5GZORRO entities deployed to the underlying ledger, expose the necessary abstract interfaces for managing these on the DLT and publish associated lifecycle events for subscribing applications to consume.

A core design principle is that the 5GZORRO marketplace remain agnostic to the DLT used, although there would likely be a notion of approved ledgers. A "driver service" implements an abstract interface that defines the key operations towards the DLT, with the service encapsulating the DLT-specific logic required to interact with the ledger in question.

Catalogue Product Offer updates and their availability are disseminated to all trading stakeholder marketplace nodes as a result of being posted to the DLT.

Product order requests are made to the Smart Contract Lifecycle Manager and subsequently the necessary assets (agreements, SLAs and License Terms) are published to the DLT such that relevant parties can come to agreement over the terms of the order, and subsequently enter into an immutable agreement. From there the lifecycle of the agreement, SLAs and License terms and the events during their lifecycle are managed by the lifecycle manager. SLA violations and license term updates are handled, validated (by smart contract) and persisted to the DLT.

4.2.2 Design Details

The Smart Contract Lifecycle Manager Module is at the heart of the marketplace and key to attainment of the following KPIs:

- Ability for untrusted parties to negotiate, set-up and operate a new technical/commercial relationship via a Smart Contract for 3rd-party resource leasing/allocation with associated SLA (KPI target: Smart Contract for 3 or more untrusted parties).
- Automatically discover and "inventorize" various types of resources (i.e., compute, storage, network
 at core, edge, far-edge), spectrum and services capabilities from different domains and service
 providers (KPI target: distribution of resource updates and discovery in less than 10 mins).
- Implement/correlate technical service configurations and SLA monitoring interactions between
 multiple parties (KPI target: SLA measurements and validation from at least 3 operators involved in
 a multi-party service chain).

In order to support the functionalities described above, the internal architecture of the Smart Contract Lifecycle Module shown below comprises the following main entities:

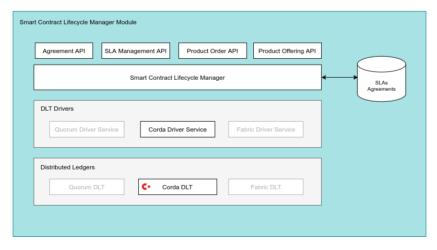


Figure 4-7: Smart Contract Lifecycle Manager Module Architecture

Agreement API: implementation of TM Forum APIs as defined in TMF651 – Agreement Management [44] for providing CRUD capabilities for Agreement definitions that can be associated with product orders. Agreements are created off-chain and only published to the DLT when a product order is made.

SLA Management API: implementation of TM Forum APIs as defined in TMF623 – SLA Management [45] for providing CRUD capabilities for SLA definitions that can be associated with product orders. SLAs are created off-chain and only published to the DLT when a product order is made.

Product Order API: partial interface implementation of TM Forum APIs as defined in TMF622 – Product Order API [14], that exposes capabilities for a consumer to purchase a product offer advertised in the catalogue. Product orders are subsequently published to the DLT and their lifecycle is managed by the Smart Contract Lifecycle Manager.

Product Offering API: partial interface implementation of TM Forum APIs as defined in TMF620 – Product catalogue management [13], that exposes CRUD capabilities pertaining to product offerings that can be used by providers to publish and manage the products they wish to offer in the catalogue. Product offers are subsequently published to the DLT and their lifecycle is managed by the Smart Contract Lifecycle Manager

Smart Contract Lifecycle Manager: functional entity that implements the core logic of this module. It is responsible for managing the read/write of off-chain database entries, publishing and subscribing to lifecycle events to/from the Communication Fabric for domain entities managed on the DLT and for providing the mapping capabilities from service layer to DLT using appropriate drivers.

Smart Contract Lifecycle Manager Storage: Database where Agreement and SLA entities are persisted and queried from to support their inclusion in product offering and product order definitions.

DLT Drivers (Corda Driver Service): for the 5GZORRO marketplace to remain DLT agnostic, an abstract interface is defined that encapsulates the high-level functions towards the DLT. A driver service implementation of this interface for a given DLT, encapsulates all DLT-specific logic to realise the underlying implementation. For 5GZORRO, an R3 Corda Driver service will be developed, thus integrating the marketplace with a CORDA DLT implementation.

Distributed Ledgers (Corda DLT): as previously stated, the 5GZORRO is to remain agnostic to the DLT, but at this time an R3 Corda implementation will be developed.

4.2.3 Specific and relevant workflows

4.2.3.1 Agreement definition

Resource providers create Agreement definitions based on templates defined in the Legal Prose Management Repository such that they can then be incorporated into product offerings / orders and published in the catalogue. The creation of Agreements will incorporate relevant parties and metrics, and be populated from models defined in legal prose templates with a reference to the template on which the Agreement is based upon, tying the technical definition to the human-readable prose equivalent.

4.2.3.2 SLA definition

Resource providers create SLA definitions based on templates defined in the Legal Prose Management Repository such that they can then be incorporated into product offerings / orders and published in the catalogue. The creation of SLAs will incorporate relevant parties and metrics, and be populated from models

defined in legal prose templates with a reference to the template on which the SLA is based upon, tying the technical definition to the human-readable prose equivalent.

4.2.3.3 Publish a product offering

Having assembled a product offer, the Catalogue publishes the offer to the marketplace DLT using the Smart Contract Lifecycle Manager. This in turn leverages a DLT driver to translate the request into DLT-specific implementation to realise the operation. The culmination of these operations is the verification and submission of the offer transaction to the ledger and the propagation of the catalogue update to all participants such that it can be reflected in their own copy of the catalogue. Where necessary—such as when ensuring Spectrum rights—the appropriate verifiable credential is supplied for it to be verified by the DID Oracle; failure resulting in the transaction not being signed by the oracle and the ledger update rejected. The figure below illustrates the steps involved.

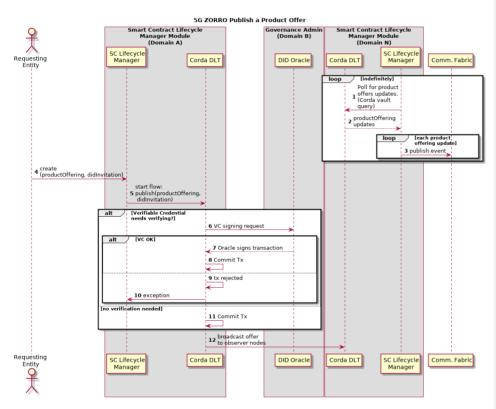


Figure 4-8: Publish a Product Offer

4.2.3.4 Product order (create agreement)

On discovering product offers that meet the needs of a consumer, they must compose a product order and submit it to the catalogue. In turn this order is submitted to the Smart Contract Lifecycle manager to be published to the DLT; this marks the beginning of the lifecycle of the order. As per the TM forum information model specified in TMF622, the order comprises of metadata, resource or service offers, SLAs and

agreements. The publication of the order to the DLT makes the order state available to both consumer and provider and prompts the provider to perform checks as to the viability of servicing the order. If the provider has the capacity, they can choose to accept the order and the process of provisioning can begin. If they are unable to service the order or do not agree to the terms presented, they are able to reject the order. If the order comprises a Spectrum offer, the regulator should be named as a related party in the order and as such would have visibility of the order by being noted as an observer of the transaction, but also have rights granted to terminate the order at any point in its lifecycle should it be determined that the consumer is not permitted to hold the spectrum allocation. The workflow steps are illustrated in the figure below:

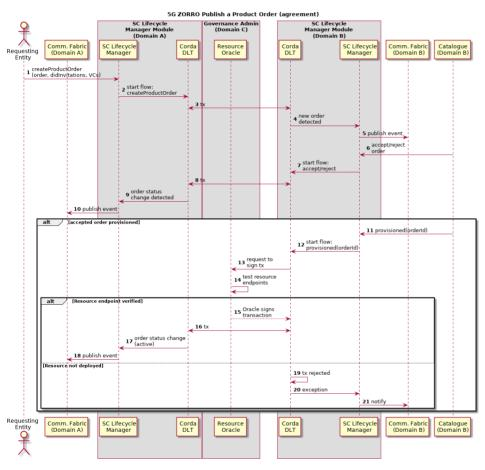


Figure 4-9: Publish a Product Order Agreement

- **Step 1**: A request is made to the Lifecyle manager to create a product order.
- **Step 2-3**: Lifecycle Manager begins the Corda *createProductOrder* flow by utilising the DLT driver.
- Step 4: Transaction is committed to the ledger and is signed by provider and consumer.
- Step 5-7: Provider is notified of the new order.

- **Step 8-10**: Having validated the order and their ability to service it, the provider initiates the accept or reject flow via the Smart Contract Lifecycle Manager.
- Step 11-14: The status of the order is updated on the DLT and the consumer is notified.
- **Step 15-17**: Having provisioned the appropriate resources for the order, either the provider or consumer can give acknowledgement to the Smart Contract Lifecycle Manager (via the Catalogue*) to initiate the provisioned flow.
- **Step 18-19**: Resource proxy oracle tests the endpoints for each resource offer in the order and signs the transaction (tx) as successful.
- **Step 21-25**: Successful oracle verification leads to submission of the status update to the ledger and the agreement becomes active. Consumer is notified.
- Step 25-28: If endpoint testing fails, the transaction is rejected, and the provider is notified.
- * The current thinking is that the Catalogue will act as a proxy between Core Platform services such as Intelligent Network Slice & Service Manager, subscribing to events raised by these components and initiating the appropriate interaction with the Smart Contract Lifecycle Manager.

4.2.3.5 SLA Lifecycle Management

The Smart Contact Lifecycle Manager will monitor agreements and whenever a significant update occurs (e.g., creation or termination), events will be published for subscribing applications to react accordingly. In this case the change of an SLA's state should prompt the monitoring manager to react accordingly to configure the necessary monitoring and analytics to assess the SLAs performance. The below workflow depicts this monitoring process and the instantiation/teardown of monitoring pipelines by the monitoring manager.

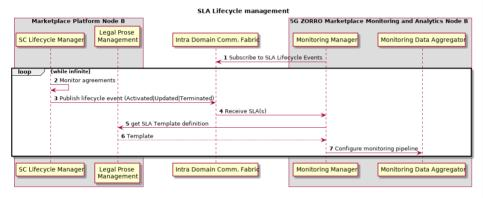


Figure 4-10: SLA Lifecycle Management

- **Step 1**: The Monitoring Manager registers a listener for SLA Lifecycle events (Created, Activated, Updated, Terminated).
- **Step 2**: Lifecycle Manager monitors Smart Contract agreements for changes to agreements and related SLAs.
- Step 3: Lifecycle Manager publishes related events as contract changes occur (e.g., new SLA, updated SLA).
- Step 4: Monitoring Manager receives changes to SLAs that are to be monitored.
- **Step 5-6**: Monitoring Manager retrieves associated SLA template, which contains the executable contract logic.

Step 7: Monitoring Manager configures the Monitoring Aggregator according to the SLAs it is required to monitor.

Note: Create/update should configure the Monitoring Aggregator according to the SLA type, whereas termination should teardown the aggregator.

Once SLAs become active and the monitoring/analytics pipeline has been configured, monitoring data is pushed to the Data Lake for analysis. The workflow below illustrates the steps involved and the temporal assessment of SLA performance.

- Steps 1-2: Resource Provider monitors resources and publishes metrics to Service & Resource Monitoring.
- **Step 3-4**: Monitoring data is aggregated and published to the Data Lake.
- **Step 5**: Analysis is performed on the aggregated data temporally using a function derived from the Legal Prose Template relating to the SLA in order to detect violations.

Step 6: If an SLA violation is detected, an event is emitted by the analysis function and the event is published to the communication fabric for subscribing apps to consume. The SLA violation published follows the SLA violation resource from the SLA TF623 [45]. Included in the payload is a hash of evidence & VC for the monitoring service (i.e., proof that it is permitted to submit a violation for the SLA).

Steps 7-9: Smart Contract Lifecycle Manager consumes the Violation Event and records the violation on the DLT with the Identity Oracle attesting to the fact that the VC is valid.

Step 10-14: If the VC is valid the oracle and provider sign the transaction and it is synced with the consumer as an observer of the transaction. The state change is emitted to the Smart Contract Lifecycle manager of both provider and consumer.

Step 15: If the VC is invalid, i.e., unauthorised to update the Smart Contract, then the transaction is rejected.

Steps 16-17: Smart Contract Lifecycle Manager publishes the DLT event for marketplace subscribers (both in the consumer and provider domains).

Steps 18-19: When the agreement is terminated, the Smart Contract Lifecycle Manager publishes the DLT event for marketplace subscribers (both in the consumer and provider domains).

Whilst the 5GZORRO exemplary implementation does not consider an impartial stakeholder to perform trusted monitoring, it is envisaged that this role would be identified and provide the monitoring capability rather than the provider depicted in the workflow above. The solution remains agnostic to this however and would only require the third party's monitoring service to be identified in the product order in place of the providers. Consequently, it would be the mutually trusted third party (having deployed 5GZORRO components) that would monitor, measure and record violations pertaining to SLAs. For the purposes of 5GZORRO, the issue of trust around SLA monitoring and measurement is somewhat mitigated by the execution of rules within a trusted execution environment, and through the governance model, whereby a consumer can raise a dispute should they feel that a provider has acted dishonestly.

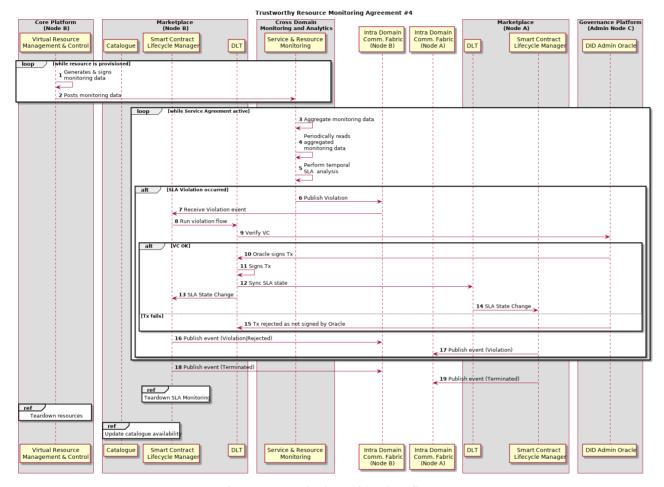


Figure 4-11: Monitoring and SLA Compliance

4.2.4 APIs

To facilitate the management of Agreement and SLA definitions and product offerings and orders underpinned by the DLT, this module offers APIs for these management activities and the associated lifecycle events

The following TM Forum APIs will be adopted for the implementation:

- Product Catalog Management API (TMF620): provides the models, dependencies, lifecycle
 management operations (i.e., create, update, delete, read and list) and event notification capabilities
 to handle Product Offers
- Product Order API (TMF622): provides the models, dependencies, lifecycle management operations (i.e., create, update, delete, read and list) and event notification capabilities to issue (and cancel) a product order regarding some advertised offer
- Agreement Management API (TMF651): provides the models, dependencies, lifecycle management
 operations (i.e., create, update, delete, read and list) and event notification capabilities to manage
 Agreement entities
- SLA Management API (TMF623): provides the models, dependencies, lifecycle management
 operations (i.e., create, update, delete, read and list) and event notification capabilities to handle
 entities pertaining to SLA management

4.2.4.1 DLT Driver API definition

An abstract interface implemented by DLT-specific drivers to provide the integration point between the Smart Contract Lifecycle Manager and DLTs will be developed. Below is the definition of the interface it will expose:

Product Offerings

Operation name: publishProductOffer				
Description	API Endpoint for a provider to	API Endpoint for a provider to publish a new product offer to the DLT		
Input Parameters	Туре	Description		
offer	ProductOffering	TM Forum model capturing the product offering specification		
didInvitations Map <string, invitation=""></string,>		Mapping of DID to Invitation Objects (see Identity Management) for any DIDs that may require credential verification		
verifiableCredentials	Optional <verifiablecredentia< td=""><td>Optionally include applicable verifiable credentials for the offer. E.g., Spectrum rights VC required to successfully publish a spectrum offer</td></verifiablecredentia<>	Optionally include applicable verifiable credentials for the offer. E.g., Spectrum rights VC required to successfully publish a spectrum offer		
Output Parameters	Туре	Description		
N/A				
Notes	-			

C	Operation name: updateProductOffer			
C	API Endpoint for a provider to update one of their product offerings on the and subsequently be announced to all marketplace trading stakeholders		, ,	
li	nput Parameters	Туре	Description	
	offer	ProductOffering	TM Forum model capturing the updated product offering specification	

C	Output Parameters	Туре	Description
	N/A		
Ν	Notes		

Operation name: removeProductOffer			
Description	API Endpoint for a provider to retire a product offering from the marketplace catalogue by marking it as such on the DLT		
Input Parameters Type Description		Description	
offerId	String	DID of the product offering	
Output Parameters Type		Description	
Notes			

Product Orders

Operation name: getProductOrder			
Description API Endpoint for consumer or provider to get the details of a specific product order		nsumer or provider to get the details of a specific product	
Input Parameters	Туре	Description	
productOrderId	String	DID of the product order	
Output Parameters	Туре	Description	
productOrder	ProductOrder	TM Forum ProductOrder object	
Notes			

Operation name: getProductOrders			
API Endpoint for a provider or consumer to obtain a list of their – active – produ orders (agreements)			
Input Parameters	Туре	Description	
activeOnly	Boolean		
Output Parameters	Туре	Description	
productOrders	List <productorder></productorder>	List of TM Forum ProductOrder objects	
Notes			

C	Operation name: createProductOrder			
D	Description API Endpoint for a consumer to create a new product order and begin the associated lifecycle			
lı	nput Parameters	Туре	Description	
	productOrder	ProductOrder	TM Forum model capturing the product order specification	

	didInvitations	Map <string,invitation></string,invitation>	Mapping of DID to Invitation Objects (see Identity Management) for any DIDs that may require credential verification
0	utput Parameters	Туре	Description
	N/A		
Notes			

Operation name: acceptProductOrder			
Description API Endpoint for a provider to accept a product order request and mark it on the DLT		for a provider to accept a product order request and mark it as such	
Input Parameters	Туре	Description	
productOrderId	String	DID of the product order	
Output Parameters	Туре	Description	
N/A			
Notes			

Description	API Endpoint	for a provider to reject a product order request
Input Parameters	Туре	Description
productOrderId	String	DID of the product order
rejectionReason	String	The reason for rejecting the order e.g., no capacity
Output Parameters	Туре	Description
N/A		
Notes		

Operation name: proposeUpdateProductOrder			
Description	API Endpoint for a proposal	PI Endpoint for a provider or consumer to submit a product order update roposal	
Input Parameters	Туре	Description	
productOrderId	String	DID of the product order	
productOrder	ProductOrder	TM Forum model capturing the updated product order specification	
Output Parameters	Туре	Description	
N/A			
Notes			

C	Operation name: acceptProposedProductOrderChanges			
C	Description	API Endpoint for a counterparty to accept a proposed change to a product order		
li	nput Parameters	Туре	Description	
	productOrderId	String	DID of the product order to accept proposed changes on	

Output Parameters		Туре	Description		
	N/A				
N	Notes				

Оре	Operation name: rejectProposedProductOrderChanges				
Description		API Endpoint for a counterparty to reject a proposed change to a product ord			
Input Parameters		Туре	Description		
p	oroductOrderId	String	DID of the product order to reject proposed changes		
Out	tput Parameters	Туре	Description		
١	N/A				
Not	Notes				

Operation name: terminateProductOrder			
Description	API Endpoint	API Endpoint for a consumer or provider to terminate an existing product order	
Input Parameters	Туре	Description	
productOrderId	String	DID of the product order to terminate	
Output Parameters	Туре	Description	
Notes			

Operation name: markProductOrderProvisioned				
Description		API Endpoint to update the DLT once all product offerings on an order have been provisioned and as such, the agreement is then live		
Input Parameters	Туре	Description		
productOrderId	String	DID of the product order to update		
Output Parameters	Туре	Description		
Notes				

SLA Violation

(Operation name: createSLAViolation					
Description API Endpoint for a consumer to post violations received from the app monitoring service						
I	nput Parameters	Туре	Description			
	productOrderId	String	DID of the product order the violation relates to			

Notes				
N/A				
Output Parameters Type		Description		
monitoringServiceVC	VerifiableClaim	Claim presentation to allow a governance Oracle to verify that the monitoring service does indeed have permission to post this violation to the ledger		
violation SLAViolation		A SIGNED (by the generating monitoring service) TM Forum SLAViolation model to support provenance of the violation payload		

License Terms

Operation name: setProvisionedQty				
Description	· ·	API Endpoint for a consumer to update the DLT with any scaling action such that they are reflected on ledger, but also verified as being within the terms of the contract		
Input Parameters	Туре	Description		
productOrderId	String	DID of the product order		
productOfferingId	String	DID of the product offering		
newQty	Number	The number of instances/users required		
Output Parameters	Туре	Description		
N/A				
Notes				

4.3 Marketplace portal

This portal is the module that comprises the unique 5GZORRO's web GUI: Governance (Section 3.4) and Marketplace portal. As mentioned in D2.2, this component allows 5GZORRO's stakeholders to submit and browse the different offers to be available in the marketplace - which, in turn, is managed by the Catalogue Manager component - and the placing and reviewing of related orders, having in mind a particular set of business terms. For this reason, when allowing stakeholders to onboard of such products into the Catalogue, the GUI must also interface directly with both the Resource and Service Offer Catalogue (Section 4.1) and, in a later stage, the Smart Contract Lifecycle Manager (Section 4.2) for subsequent deployment of said offers to the DLT. Furthermore, this GUI interacts also directly with the Smart Resource and Service Discovery (Section 5.5), allowing stakeholders to intelligently query and retrieve catalogue data and metrics, abstracting the underlying complex ML-based filtering and ordering.

4.3.1 Design Details

Following the same approach as in Governance portal (Section 3.4), the table below indicates the User Stories that shall drive the implementation of this 5GZORRO module (Web GUI).

Table 4-1: Definition of Marketplace Portal's User Stories

US	User Story (US)	SW Modu	le & Interface/Operation	Inputs and notes	Outputs
id	, (32,	(Interface)	• •	,	
US 1	As a Resource Consumer (Communication Service Provider), I must be able to browse the most suitable available offerings, based on specific criteria	Module Operation	Smart Resource and Service Discovery application discoverOffers()	Discovery Criteria (category, location, price, preference for provider)	List of Offers
US 2	As a Resource Provider, I must be able to on-board resources into the Catalogue	Module Operation	Resource and Service Offer Catalogue (Catalogue Manager) Create Resource method exposed by the Catalogue Manager	Type of resources to be selected before passing correct parameters: •InformationResource, •SpectrumResource, •PhysicalResource, •LogicalResource, •Virtual Resource, •NetworkFunction The onboarding of these resources should follow a "wizard" type of interface, guiding the user through different forms depending on selected items. More details on the parameters to be filled can be found in Section 6.2.1.	
US3	As a Service Provider, I must be able to on-board services into the Catalogue	Module Operation	Resource and Service Offer Catalogue (Catalogue Manager) Create Service method exposed by the Catalogue Manager	Same procedure as the onboarding of a resource (US 1), whose parameters (fields of a form) will follow the specs found in the Information Model of Section 6.2.2.	

US id	User Story (US)	SW Modul	le & Interface/Operation	Inputs and notes	Outputs
US4	As a Resource and Service Consumer I must be able to browse all active and inactive Product Orders	Module	Resource and Service Offer Catalogue (Catalogue Manager)	Boolean (active or not active)	List of productOrder
		Operation	getProductOrders()		
US 5	As a Resource and Service Consumer I must place an order on a particular Product Offering	Module	Resource and Service Offer Catalogue (Catalogue Manager)	productOrder (5GZORRO IM)	
	, , , , , , , , , , , , , , , , , , , ,	Operation	createProductOrder()	list of DIDs with mapping to Invitation Objects for all DIDs bundled into a Product (more info in Section 4.2.4.1)	
				List of verifiableCredentials	
US6	As a Resource and Service Provider I must compose the offering of a Product Offering	Module	Resource and Service Offer Catalogue (Catalogue Manager)	ProductOffering (5GZORRO IM)	
	and publish it to the Catalogue	Operation	publishProductOffer()	list of DIDs with mapping to Invitation Objects for all DIDs bundled into a Product (more info in Section 4.2.4.1)	
US 7	As a Resource and Service Provider, I must be able to attach the license terms (pricing), agreements and SLA to a particular Product Offer	Module	SLAs and Agreement API (provided by SC Lifecyle Manager Module - see Section 4.2.2)	When creating a ProductOffer (US6), it will only be available for consumption in the Marketplace once all required parameters are specified (business-level). For this, it is expected that the user: (i) selects the product	Updated ProductOffer
		Operation	Retrieval of Agreement and SLAs from respective APIs (see Section 4.2.2)	(ii) attaches and fills the Agreement and SLA templates previously registered through Governance Portal (section 3.4) (iii) update product Offer	

5GZORRO Grant Agreement No. 871533

Deliverable D3.1 – version 1.9

US	User Story (US)	SW Module & Interface/Operation		Inputs and notes	Outputs
id		(Interface)			
			updateProductOffer() method from the SC Lifecycle Manager module		
US 8	As a Regulator, I must be able to browse all submitted Product Orders which reference a Product Offering where spectrum is included as a resource	Module	SC Lifecycle Manager	Use the allowed parameters of this method to filter out ProductOrders referencing a ProductOffer which has spectrum as resources	List of ProductOrders
		Operation	getProductOrders()		
US9	As a Resource and Service Provider, I must be able to	Module	SC Lifecycle Manager	Modified ProductOffering	Updated ProductOffer
	update a previously published ProductOffer	Operation	updateProductOffer()		
US10	As a Regulator, I must be able to terminate any order comprised of spectrum resources, whose Product	Module	SC Lifecycle Manager	If a Product Offer has a resource type of spectrum, the acceptance of a subsequent Product Order is subject to approval from not only the Provider, but also the Regulator.	
	Offering (by Provider) contains the spectrum as an asset	Operation	terminateProductOrder()	 productOrderId 	
US11	As a Provider, I must be able to reject a Product Order Request	Module	Resource and Service Offer Catalogue (Catalogue Manager)	productOrderIdrejectionReason	
		Operation	acceptProductOrder() or rejectProductOrder()		

As some Information Models are quite extensive, it is foreseeable that, in some cases, the Stakeholder interacting with such GUI may have to copy and paste full-blown JSON representation of data, providing its complexity to fill each parameter manually. For these cases, a JSON format validator will be added to the web GUI, for a smoother user experience (by detecting if malformatted, before allowing the publishing of such data).

4.3.2 5GZORRO Specific Enhancements

While other web portals facilitate already the onboarding of different services into a catalogue (mainly VNFs or general compute, storage and RAM resources), 5GZORRO's novelty lies in the fact that (i) this model is extended to other resources such as spectrum (providing the system's ability to track and monitor its usage across different RAN elements), (ii) there is a real marketplace where multi-party business interactions can happen with strong support of SLA enforcement leveraging DLT, (iii) by extending this marketplace following a Governance model which is clear and transparent for all stakeholders involved (acceptance of placed Orders under specific business terms, allowing usage of spectrum by a real licensed Regulator, etc.) and, finally, (iv) the alignment with other initiatives such as TMForum's set of APIs for a Telecom Marketplace, by enhancing it and extending it to a user-friendly web application.

5 Cross-domain Analytics & Intelligence for AIOps

The AIOps paradigm revolves around a concept of operational data and involves smart and efficient data collection (capture, monitoring, telemetry), governed and intelligently stored over time, and advanced data analytics (statistics, machine learning, artificial intelligence) to provide valuable insights actionable in the context of a particular use case.

AlOps products and services can be divided into various categories. Gartner's [4] three aspects of AlOps platforms are:

- 1. Data ingestion and handling (Observe)
- 2. Machine Learning (ML) analytics (Engage)
- 3. Remediation (Act)

We use the term Data Lake to include the Data Store and the surrounding tools to perform these operations.

5.1 Baseline Data Lake Platform

Many players in the Cloud arena provide AlOps and Data Lake services, including <u>Amazon</u>, <u>Google</u>, <u>Microsoft</u>, <u>Oracle</u>, <u>Cloudera</u>, <u>Zaloni</u>, <u>Teradata</u>, <u>RedHat</u>, and others. Many of these systems are proprietary. <u>Open Data Hub (ODH)</u>, supported by RedHat, is an open-source project that provides open-source Al tools for running large and distributed Al workloads on OpenShift Container Platform (essentially Kubernetes). The Open Data Hub project provides open-source tools for data storage, distributed Al and Machine Learning (ML) workflows and a Notebook development environment.

The 5GZORRO Data Lake is modelled upon the components of Open Data Hub, inheriting all the usual services.

We envision the Data Lake to provide the following basic services.

- Data Storage; e.g., S3-compliant Object Storage such as Ceph or Minio, databases, etc
- Messaging / streaming capability; e.g., Kafka
- Metadata Services;
- Analytics tools; e.g., Spark, TensorFlow, Kubeflow
- Runtime: Docker
 - o Container orchestrator: Kubernetes
 - Serverless; e.g., Knative, FaaS, Tekton
- Data Transformation services; e.g., Hadoop, Spark
- Workflow management tools, e.g., Argo
- Event mechanisms, e.g., Argo Events, Knative Events

5.1.1 Relevant Entities and Modules

We start with the following basic components to support the workflows needed for 5GZORRO.

- Runtime (Docker containers, Kubernetes)
- Messaging / streaming capability (Kafka)
- Data Store with S3-compliant interface (e.g., Ceph, Minio)
- Pipelines (Argo)

• Data Transformation services (e.g., Hadoop, Spark)

<u>Kubernetes</u> is an open-source system for automating deployment, scaling, and management of containerized applications.

Apache Kafka is a distributed streaming platform for publishing and subscribing records as well as storing and processing streams of records.

<u>Ceph</u> is an open-source software storage platform which implements object storage on a single distributed computer cluster. Ceph delivers **object**, **block**, **and file storage in one unified** system.

<u>Argo Workflows</u> is an open-source container-native workflow engine for orchestrating parallel jobs on Kubernetes.

The <u>Apache Hadoop</u> software library is a framework that allows for the distributed processing of large data sets across clusters of computers using simple programming models.

Apache Spark™ is a unified analytics engine for large-scale data processing.

As needed, additional components will be added.

Messages to Data Lake must be signed to be able to detect authenticity and corruption of data. This is accomplished by adding a metadata field that includes an encrypted hash of data content, using the private key of the sender for the encryption and the public key of the claimed sender for verification.

5.1.1.1 Running Services in the Data Lake

We refer to the data processing or analytic functionality as a service.

Using the services of a Data Lake usually includes several coordinating services, which can be thought of as a pipeline. The general cycle of using a Data Lake is:

- 1. gather data;
- 2. pre-process the data;
- 3. register the data in a catalogue;
- 4. perform some analysis on the data to obtain insights;
- 5. perform some action based on the result of the analysis.

As a specific example:

- 1. gather monitoring data of a computer cluster;
- 2. train an anomaly detection model to recognize abnormal behaviour;
- 3. deploy model at run-time;
- 4. detect anomalies during production;
- 5. perform action in response to anomaly.

The portion of the pipeline of detecting anomalies during production is depicted in Figure 5-1. Monitoring data is provided regularly and is aggregated. When the anomaly detector analytics module detects an anomaly, it invokes some function to react to the anomaly.

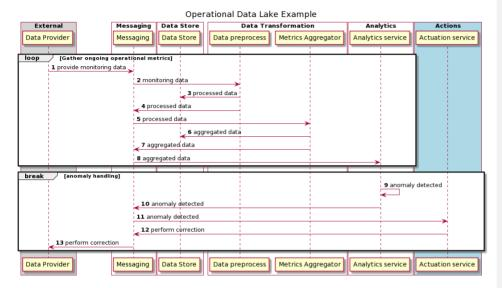


Figure 5-1: Operational Data Lake example

5.1.1.2 Typical Data Lake workflow

The implementation and deployment of the stages of the pipeline must be coordinated. The output from one stage often serves as the input for another stage. See Figure 5-2.

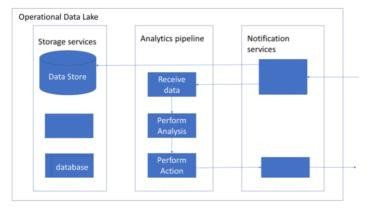


Figure 5-2: Typical Data Lake analytics pipeline setup

A Data Lake can increase its usefulness by providing services (or interfaces) to ease the deployment of interacting components in a pipeline. The information transferred between stages may be the actual data upon which to operate, or it may simply be a notification that the previous processing stage has completed with an indication of where to find the data in the Data Store.

We propose a general Kubernetes (K8s) native framework to allow easy connectivity and coordination between services defined in a Data Lake. The design rationale is to use K8s to orchestrate services execution.

- Each service is defined as a workflow using Argo Workflow Custom Resource (CR).
- Each service has a channel (Kafka topic) from which it receives input and has a channel (Kafka topic) to which it sends output. The input/output might be the actual data, or it may include a pointer to the location of the relevant data to be processed.
- The data to be used from the input (Kafka) channel will be specified as input parameters to the Argo workflow. The output of the Argo workflow is sent to the output (Kafka) channel.
- Workflows can communicate with each other via Kafka bus or Argo Events or a combination thereof.
- The output produced by a single component could be consumed by multiple consumers. For example, the output of a data aggregator service may be forwarded both to the data store as well as to a service that checks for anomalies.
- Output of data can constitute an event that will trigger another workflow (i.e., a service).
- Suppose the service wants to trigger some functionality on the client. This is encapsulated in a message delivered via the output channel (Kafka topic) of the service.

In addition to event-driven pipelines, there is also a need to support general request-response functions. This is supported using the underlying K8s mechanisms to run a long-running module that provides a REST interface to clients.

A combination of event-driven (FaaS) pipelines and general REST-interface request-response modules should be sufficient to provide efficient solutions for all the identified scenarios.

5.1.2 5GZORRO specific example

In 5GZORRO, we have the following specific example:

- 1. provide monitoring data;
- 2. index the data for easy lookup;
- 3. followed by some analytics to detect or predict violation of SLA;
- 4. followed by actions to be performed upon detection or prediction of SLA violation.

This workflow (depicted in Figure 5-3) is more complicated than the standard event-driven pipeline described above and involves the interaction of several services. In this example, there is one workflow to collect and aggregate the resource monitoring information for each resource, and there is a separate workflow to monitor SLAs. The metrics of each resource need to be mapped to the SLAs upon which they impact. The SLA monitoring workflow then needs to obtain the relevant metrics to be able to perform its analytics to determine SLA breaches and expected breaches. This is accomplished with a combination of data-driven events (using Kafka topics) and other specialized (REST) interfaces, as needed.

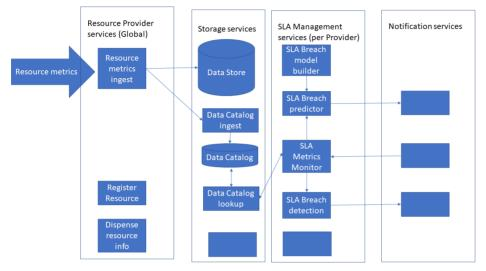


Figure 5-3: Resource Monitoring and SLA breach detection/prediction

5.1.3 Data Lake APIs

The Data Lake inherits the APIs from the various tools that are used in the Data Lake.

- <u>Kubernetes</u>
- S3-compatible Data Store API
- Apache Kafka API
- Argo API

In addition, the 5GZORRO Data Lake provides several APIs to facilitate the use of the Data Lake. In particular, the Data Lake provides interfaces to upload Argo pipelines with connecting input and output Kafka topics to trigger those pipelines using Function as a Service (FaaS). For other operations, the Data Lake exposes the URLs of the underlying services (Kubernetes, Kafka, Data Store, etc) to allow a user to derive the most benefit from the Data Lake environment.

An Operator is a user of the Data Lake. In 5GZORRO, both Resource (Infrastructure or Spectrum) Providers and Resource Consumers (e.g., Service Prov

iders) are examples of Operators.

Operation name: registerOperator			
Description	This API Registers the Operator, verifies that the Operator is allowed to use Data Lake services, defines entities needed to manage Data Lake resources used by the Operator, such as a namespace to be used to identify data stored by the Operator,		
	Kafka topics to be used by the Operator, etc.		

Input Parameters Type		Description			
operatorId	string	Unique identifier for Operator that is connecting to the services of the Data Lake.			
authToken	string	Authorization token to authenticate the user.			
Output Parameters	Туре	Description			
nameSpace	string	Identifier used to distinguish the resources designated for use by this Operator.			
availableResources	json	A list of resources (e.g., existing pipelines, selected tools, topics) that the Data Lake provides for all registered Operators. Includes list of URLs to allow Operator to access directly Kubernetes, Data Store, Kafka, etc, that are supported on the Data Lake. Includes Data Store bucket into which Operator's data is stored.			
Notes	Notes				

Operation name: unregisterOperator			
Description	Clean up the resources allocated for the operator. Includes: delete pipelines registered to the operator; delete storage allocated for the operator; remove its namespace, etc.		
Input Parameters Type Description		Description	
operatorId	string	Unique identifier for user.	
authToken	string	Authorization token to authenticate the user.	
Output Parameters Type Description		Description	
N/A			
Notes	Notes		

Load spec	ified pipeline in the Data Lake runtime environment and enable it to run
Load specified pipeline in the Data Lake runtime environment and enable it t as a Function as a Service.	
Туре	Description
string	Unique identifier for user.
string	Authorization token to authenticate the user.
json	An Argo workflow template in json format.
Туре	Description
string	Unique identifier of pipeline for user.
string	A Kafka topic to be used for input to the workflow.
string	A Kafka topic to be used for output from the workflow to send notifications and/or information to the Operator.
	string string json Type string string

С	Operation name: getPipeline			
D	Description Return the information related to specified pipeline.			
Input Parameters		Туре	Description	
	operatorId	string	Unique identifier for user.	
	authToken	string	Authorization token to authenticate the user.	

	pipelineld	json	Identifier of pipeline previously provided by createPipeline.	
Output Parameters Type Description		Description		
	inputTopic	string	A Kafka topic used for input to the workflow.	
	outputTopic	string	A Kafka topic used for output from the workflow to send notifications and/or information to the Operator.	
	pipelineDefinition	json	An Argo workflow template in json format of the requested pipeline.	
١	lotes			

Description Return list of pipelines that have been defined by this Oper properties.		st of pipelines that have been defined by this Operator and their \boldsymbol{s} .		
Input Parameters	Туре	Type Description		
operatorId	string	string Unique identifier for user.		
authToken	string	Authorization token to authenticate the user.		
Output Parameters	Туре	Description		
pipelines	json	A list of pipelines and their properties in json format.		
Notes				

Operation name: deletePipeline				
Description	Unload specified pipeline. Free up the allocated resources, including the Kafka topics that were allocated.			
Input Parameters	Type Description			
operatorId	string	string Unique identifier for user.		
authToken	string	string Authorization token to authenticate the user.		
pipelineld	json	json Identifier of pipeline previously provided by createPipeline.		
Output Parameters Type Description		Description		
Notes				

5.1.4 Data Lake Information Models

5.1.4.1 Data returned by Data Lake RegisterOperator()

When an Operator calls the RegisterOperator() interface, one of the returned fields is *availableResources*. This field returns a list of resources (e.g., existing pipelines, selected tools, topics) that the Data Lake provides to the Operator. This includes a list of URLs to allow the Operator to access directly Kubernetes, Data Store, Kafka, etc, that are supported on the Data Lake, including the Data Store bucket into which the Operator's data is stored. The *availableResources* field is provided in json format and is easily extensible.

Table 5-1: Data Lake availableResources

F	Parameter	Туре	Description	
ı	pipelines	List of pipelines	The pipelines that are pre-defined in the Data Lake and available for use.	
	name	String	Descriptive name of the pipeline.	
			Example: "resourceMetricsIngestPipeline"	

pipelineId	String	The unique ID assigned to the pipeline.	
topics	ppics List of topics The Kafka topics that are pre-defined in the Data Lake and available.		
name	String	Descriptive name of the topic.	
		Example: "resourceMetricsIngestTopic"	
topicId	String	The actual Kafka- assigned name of the topic.	
urls	List of URLs	URLs of services in the Data Lake available for use.	
name	String	Descriptive name of the url.	
		Example: "k8sUrl", "objectStoreUrl", "kafkaUrl"	
urlValue	String	The actual url of a service.	

5.1.4.2 Kafka topics

Kafka topics are used for Operators to send data to a pipeline, to receive data from a pipeline, and for other messaging required in 5GZORRO. Kafka documentation can be found at: https://kafka.apache.org/documentation/.

5.1.4.3 Pipelines template definition

The format to define a pipeline (also called a workflow) is taken from the Argo tool. Details of defining pipelines can be found at: https://argoproj.github.io/argo/workflow-templates/.

5.1.4.4 Data returned by Data Lake listPipelines()

The listPipelines() interface returns a pipelines field that provides a list of pipelines and their properties in ison format.

Table 5-2: listPipelines output structure

F	Parameter	Туре	Description	
F	pipelines	List of pipelines	The pipelines that were defined by the user.	
	pipelineId	String	The name of the pipeline.	
	inputTopic	String	The Kafka input topic for the pipeline.	
	outputTopic	String	The Kafka output topic for the pipeline.	
	workflowTemplate	json	The Argo template for the pipeline.	

5.1.4.5 Kubernetes interface

An Operator may need to define workflows that do not fit in with the 5GZORRO Data Lake model (pipelines). In this case, the Operator may directly access the underlying Kubernetes support to deploy specialised analytics components. The Kubernetes API can be found at: https://kubernetes.io/docs/reference/

5.1.4.6 Data Integrity

As a general rule, when data is sent to the Data Lake, it should be accompanied with a metadata field that contains a signed hash of the content in order to be able to check authenticity and correctness of the data.

5.1.5 Data Stored in the Data Lake

It is not always known a-priori what data will be useful for analytics, so various data (both structured and unstructured) may be stored for possible future use. The Data Lake provides general services to store any type of data.

In 5GZORRO, some specific types of data have been identified to be used for various purposes, e.g., for AI-ML tasks in predicting SLA breaches or for network optimization. These are referenced under the various subcomponents throughout the document and are collected for easy reference in section 8.6.

A comprehensive description of the application scopes of this data to AI/ML services in 5G Networks can be found in [47], with direct contributions from 5GZORRO Consortium.

5.2 Service & Resource Monitoring

Service or resource monitoring serves stakeholders to have a picture of what is the status of their own assets (network, computational, storage, etc.) with the objective of detecting possible faulty operations or overruns. In the context of multi-domain deployments, this kind of monitoring service becomes more critical but also more complex to implement.

5.2.1 5GZORRO specific enhancements

The Service & Resource Monitoring is a crucial component of 5GZORRO cross-domain functionality. On the one hand, it provides certainty to the service or resource providers that their assets are being used as agreed with the consumers. On the other hand, it also serves the resource or service consumers to be certain that the conditions signed with the provider are being fulfilled. Moreover, the Service & Resource Monitoring supports intelligent services in the 5GZORRO platform like, for instance, the Intelligent SLA Monitoring and Breach Predictor component.

In the 5GZORRO platform, the monitoring data is provided by the resource or service provider This information is pushed to the local Data Lake and copied to the cross-domain Data Lake, so the resource usage information is also available across domains. Authorised parties can obtain digested monitoring information coming from intelligent applications to, for instance, predict or track SLA violations. As monitoring data is provided over time, it is aggregated and made available in a suitable manner to perform the desired analytics. Every piece of information that is stored in the Data Lake is digitally signed by the source data provider. This way, the information source can be tracked and recognised as valid and trustworthy.

5.2.2 Design Details

The Service & Resource Monitoring provides two fundamental services, namely Post Monitoring Data and Aggregate Monitoring Data. The Post Monitoring Data service is called by the service or resource providers to store relevant monitoring data concerning the service, slice, and/or resource deployed into a specific data domain in the Data Lake. The data must be channelled to the Aggregate Monitoring Data module, from where the results are eventually channelled to an SLA monitoring component. See related Section 5.3.

5.2.3 Specific and relevant workflow(s)

See Figure 4-10 and Figure 5-6 for the role the Service & Resource Monitoring component plays in SLA detection and prediction.

5.2.4 APIs

Operation name: getMonitoringKpiState			
Description	The Service or Resource provider gets information on the status of its shared resources with the KPI values set in the SLA		
Input Parameters	Type Description		
OperatorID	string	Identity of Operator providing the resource	
ResourceID	string	The ID of the resource in the 5GZORRO platform	
Output Parameters	Туре	Description	
KPIvalues	json	List of monitoring KPIs and their values	

Notes			

Notification		
The Intelligent SLA n	nonitoring and breach service sends a notification to the	
Туре	Description	
Туре	Description	
string	A description of the reason that triggered the SLA breach	
KPIvalues json List of monitoring KPIs and their values		
Notes		
	Type Type string	

5.3 Monitoring Data Aggregator

Monitoring data is provided by each Resource and Service Provider for the resources and services controlled by that Operator. This data is stored in the Data Lake and is used to keep track of resource usage and to predict/track SLA violations. As monitoring data is provided over time, it is aggregated and made available in a suitable manner to perform the desired analytics.

5.3.1 5GZORRO Specific and relevant workflow(s)

The main workflow we have in mind is in Figure 5-3, depicting Resource Monitoring and SLA breach detection/prediction. Monitoring data is collected for each relevant resource and service. The data is aggregated over time and is used to detect or predict possible SLA violation. The interfaces and software components must provide the ability to match the metrics from a provided resource to the SLA it supports.

5.3.2 Design Details

The pipeline is broken into several components. One component simply ingests monitoring data that is provided by Operators and places the data in the Data Store. A separate component aggregates selected data over time, as needed by consumers of the data. This aggregated data is also stored in the Data Store. An interface is provided to register which data requires aggregation. In addition, a mechanism is needed to specify the list of resources whose monitoring data is required to satisfy a particular service.

A particular resource may be used for one service at one time and for another service at another time. Let's call each such time interval an epoch. There may be a need to differentiate the resource metrics for the different epochs and to not aggregate metrics across epochs. In this case, a resource should be given a different resourceID for each epoch, so that the Monitoring Data Aggregator component treats them as different resources.

5.3.3 APIs

Operation name: postMonitoringData		
Description	Operator provides monitoring data, which is saved in the Data Store and which is also forwarded to the aggregator.	
Input Parameters	Type Description	
OperatorID	string	Identity of Operator providing the data.

DataHash	string	Hash of provided monitoring data using private key of the Operator.
Output Parameters Type		Description

Operation name: aggregateMonitoringData				
Description		Process accumulated monitoring data and aggregate into a form that is consumable by other components (e.g., SLA monitor)		
Input Parameters	Туре	Description		
OperatorID	string	Identity of Operator providing the data.		
MonitoringData	json	Structure of monitoring data json described in 5.3.4.		
StorageLocation	url	Bucket in Data Store to place the aggregated data.		
Output Parameters	Туре	Description		
N/A				
Notes				

Operation name: startAggregateMetric				
Description	Specify a particular	Specify a particular metric that we want to aggregate.		
Input Parameters	Туре	Type Description		
metricName	string	Name of metric being aggregated		
metricType	string	Data type of the metric		
aggregationMethod	string	May be: sum, average, (other?)		
Output Parameters Type Description				
N/A				
Notes				
Additional information, such	as operatorID or time int	erval, could be specified in future version of this API		

Operation name: stopAggregateMetric				
Description	Specify a particular	Specify a particular metric that we want to stop to aggregate.		
Input Parameters	Туре	Type Description		
metricName	string	Name of metric to stop being aggregated		
Output Parameters	Туре	Description		
N/A				
Notes				

Operation name: lookupMetricsByReference

Description	Obtain list of agg	Obtain list of aggregated metrics that pertain to specified <i>productID</i> .		
Input Parameters	Туре	Description		
productID	string	Reference (SLA) ID for which we want to receive list of aggregated metrics.		
Output Parameters	Туре	Description		
aggregatedMetrics	json	List of metrics found for productID.		
Notes				

5.3.4 Monitoring Data Information Models

Monitoring information is provided in postMonitoringData() using json format. An individual resource item monitoring information contains the following fields:

Table 5-3: Resource Monitoring information

Parameter	Туре	Description
resourceld	String	Unique ID of resource for which we are collecting monitoring data.
metricName	String	Name of metric being monitored.
metricValue	String	Value of metric being monitored.
timeStamp	DateTime	The time at which the metric was measured.

The resourceID represents the resource for which we are collecting monitoring data. If the resource used to be part of one SLA and is now part of another SLA, it may make sense to use a distinct resourceID for the different epochs, so that data from one epoch is not used to influence decisions in another epoch.

The productID might be the unique service offered in the SLA identifier to which this resource is dedicated and is used to look up all relevant monitoring data for that reference.

The monitoring data provided to postMonitoringData() should be a list of such structures, with one entry per metric being recorded.

When looking up aggregated monitored data by productID, the following structure is used:

Table 5-4: Lookup Monitoring Data Structure

Parameter	Type	Description
resourceld	String	Unique ID of resource for which we are collecting monitoring data.
metricName	String	Name of metric being monitored.
metricValue	String	Value of metric being monitored.

A list of such structures is returned when calling the lookupMetricsByReference() interface.

5.4 Intelligent SLA Monitoring and Breach Prediction

The AIOps cycle that is followed towards the SLAs Closed-loop automation is depicted in Figure 5-4. A feedback loop starts from (1) "observation", i.e., the gathering of monitoring data about managed resources and services as provided by Virtual Resource Managers; (2) it then passes through "orientation", i.e., SLA Monitoring and Breach Prediction components where data is aggregated and formalized into SLA monitoring metrics, as well as into analysed information, notifications and alerts; (3) it subsequently passes through "decision-making" where intelligent agents receive actionable insights and notifications in order to assess

the current operational status and to decide how to handle detected or forecasted issues and anomalies; (4) and finally completes with "action", i.e., the control elements for Network Slice and Service Orchestration over the managed resources and services, before commencing again, in a continuous manner. Optionally, lower-level closed loops can also take place within domains, handled by intra-domain MANO components.

All data-plane interactions between components take place via event-based, asynchronous interactions through the *Integration Fabric*, which exposes data publication and subscription services, as well as services for the installation of data pipelines. The latter are executed in the analytics and processing engine of the Data Storage and Aggregation component, which is also responsible for persisting data, acting as the *Knowledge* Base of the feedback loop.

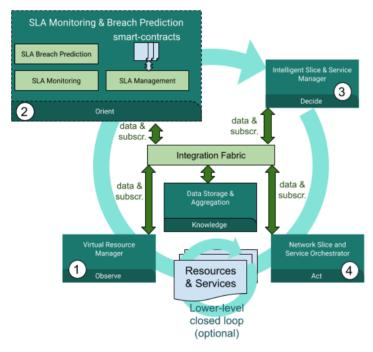


Figure 5-4: SLA Monitoring & Breach Prediction inter-communication Architecture

Delving deeper into the SLA Monitoring and Breach Prediction components, the SLA Breach Prediction collects and analyses resource monitoring data from the Data Lake and uses ML techniques in order to predict possible SLA violations. Upon SLA violations, countermeasures can be proactively taken to maintain the desired QoS for an offered service. The services that are offered by the SLA breach prediction module were described in deliverable D2.2. Each described service includes a list of interfaces in terms of input and output parameters that are explained below.

5.4.1 5GZORRO Specific enhancements

A high-level design proposed for both SLA monitoring as well as breach prediction services is shown in Figure 5-5. Currently, the design is based on the ETSI ZSM architecture and involves the Data Lake as well as the Smart Contracts Lifecycle Manager modules.

Figure 5-5 was made with the assumption that the Data Lake module is centralized and cross-domain and is not distributed for each domain. In addition, the "Subscribe" arrow includes both the triggering for establishment/configuration of data pipelines (which is subsequently handled by relevant module(s)) and the subscription to related communication and events through the Integration Fabric.

The KPI that is linked to this module is the following:

- Ability for untrusted parties to negotiate, set-up and operate a new technical/commercial relationship via a Smart Contract for 3rd-party resource leasing/allocation with associated SLA (KPI target: Smart Contract for 3 or more untrusted parties)
- Implement/correlate technical service configurations and SLA monitoring interactions between multiple parties. The target for this KPI is:
 - SLA measurements and validation from at least 3 operators involved in a multi-party service chain)

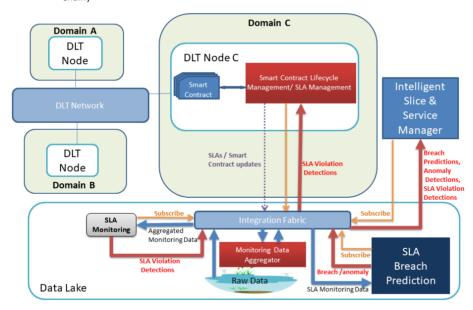


Figure 5-5 SLA monitoring and breach prediction architecture

5.4.2 Specific and relevant workflow(s)

The operational pattern that describes the sequence of actions that are linked to the Intelligent SLA Breach Prediction module is shown in Figure 5-6.

The workflow for the Intelligent SLA Breach Prediction consists of the following steps:

- **Step 1-2:** The Intelligent Slice and Service Manager (ISSM) pushes a new SLA event to a Data Lake queue, which is received by the Intelligent SLA Breach Predictor (ISBP).
- **Step 3–4**: The Monitoring Data Aggregator (MDA) collects monitoring data on the Service Provider slice from the Virtual Resource Manager and pushes them to a Data Lake queue.
- Steps 5: The newly arrived monitoring data is processed and stored in a Data Lake database.
- Step 6: ISBP periodically requests new monitoring data on the active SLA from the Data Lake.
- **Steps 7**: ISBP applies a ML model on the monitoring data from a repository of trained models and generates a prediction for every X data points.
- **Step 8**: If the predicted value exceeds the specified threshold, a SLA breach notification message (for the specification see Table 8-42) is sent to ISSM through a Data Lake queue.
- **Step 9:** Every data point received is compared against the prediction of the previous iteration in order to acquire an accuracy. The average of Y such accuracies is used to determine whether the model needs to be trained further.

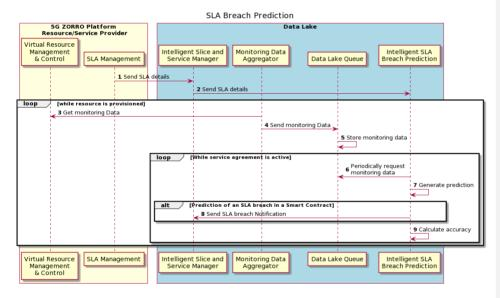


Figure 5-6: SLA Breach Prediction workflow

5.4.3 Capabilities

Table 5-5: List of Intelligent SLA Breach Prediction capabilities

Service name: SLA Breach Prediction		Type: Cross-domain	
Capabilities Support (O M)		Description	
Start SLA Breach Prediction pipeline	М	The service receives a new SLA event and then waits for monitoring data from the <i>Monitoring Data Aggregator</i> service for specific contract SLAs using AI techniques in order to predict possible breaches in SLAs and detect anomalies.	
Update SLA Breach Prediction	М	This capability is used when there is a need to change the characteristics of an SLA Breach Prediction Process. It can be used when the contracts SLAs have been changed and when there is a need to add/remove SLAs or modify Start/End Times.	
Terminate SLA Breach Prediction	М	This capability is used to stop receiving and analysing resources monitoring data for specific contract SLAs.	
Return active SLA Breach Predictions	М	This capability is used to create a list of active SLA Breach Predictions, their descriptions, their breach predictions and their subscribers.	
Publish Notifications for SLA Breach Predictions	М	This capability is used to send to the subscribed modules predictions for SLA violations. The predictions include the SLOs that will be violated, when these violations will occur, to what extent the SLAs will be violated and the level of certainty for SLAs violations.	
Configure Machine Learning Algorithms	М	This capability is used to configure the machine learning algorithms based on the types of SLA metrics that are being monitored and the associated requirements.	
Notes			
none			

Operation name: startSLABreachPrediction			
Description		This operation is used to start receiving and analysing monitoring data for specific contract SLAs.	
Input Parameters	Туре	Type Description	
Description	String	A textual description of SLA Breach Prediction.	
ContractIDs	List of Strings	The identifiers of the contracts for which predictions will be made for violations of their SLAs.	
SLAMetrics	String array	List of specific SLA metrics for the case that the predictions will not be related to all SLAs of the contracts.	
StartTime	DateTime	The SLA Breach Prediction could start immediately or at a specific time.	
EndTime	DateTime	The SLA Breach Prediction for the specific contract/SLAs will be terminated and the END Time of when the module will receive the 'Terminate SLA Breach Prediction" command.	
Output Parameters	Туре	Description	
SLABreachPredictionID	String	In case of success, it returns the Identifier of the new SLA Breach Prediction process.	
ErrorMessageID	String	In case of error, it returns the Identifier of the error message.	
ErrorDescription	String	Optionally it returns specific details for the error.	
Notes	•		

Operation name: updateSLABreachPrediction			
Description	This operation can be used when the contracts SLAs have been changed and when there is a need to add/remove SLAs or modify Start/End Times.		
Input Parameters	Type Description		
SLABreachPredictionID	String	The Identifier of the SLA Breach Prediction process that will be modified.	
ContractIDs	String	The identifiers of the contracts for which predictions will be made for violations of their SLAs.	
SLAMetrics	String	List of specific SLA for the case that the predictions will not be related to all SLAs of the contracts.	
StartTime	DateTime	The SLA Breach Prediction could start immediate or at a specific time.	
EndTime	DateTime	The SLA Breach Prediction for the specific contract/SLAs will be terminated and the END Time of when the module will receive the 'Terminate SLA Breach Prediction' command.	
Output Parameters	Туре	Description	
Status	String	In case of success, it returns a success message, otherwise an error message.	
ErrorMessageID	String	In case of error, it returns the Identifier of the error message.	
ErrorDescription	String	Optionally it returns specific details for the error.	
Notes			

Operation name: terminateSLABreachPrediction			
Description	This operation is used to stop receiving and analysing monitoring data for specific contract SLAs.		
Input Parameters	Туре	Description	
SLABreachPredictionID	String	The Identifier of the SLA Breach Prediction process that will be terminated.	
EndTime	DateTime	The SLA Breach Prediction could be terminated immediately or at a specific time.	
Output Parameters Type		Description	
Status	String	In case of success, it returns a success message, otherwise an error message.	
ErrorMessageID	String	In case of error, it returns the Identifier of the error message.	
ErrorDescription	String	Optionally it returns specific details for the error.	
Notes	Notes		

Operation name: getActiveSLABreachPredictions			
Description This operation is used to create a list of active SLA Breach Predictions descriptions, their breach predictions and their subscribers.		•	
Input Parameters	Туре	Description	
SLABreachPredictions	String array	Select all or a list of SLA Breach Predictions.	
Output Parameters Type		Description	
Description	String	A textual description of SLA Breach Prediction.	

ContractIDs	String	The identifiers of the contracts of each SLA Breach Prediction.
MonitoredSLAMetrics	String array	List of specific SLAs of each SLA Breach Prediction.
StartTime	DateTime	The SLA Breach Prediction start time.
EndTime	DateTime	The SLA Breach Prediction end time.
Subscribers	String array	List of Subscriber Identifiers.
violations	String array	Each violation includes: 1. the contract ID, 2. the SLA metrics that will be violated, 3. when these violations will occur, 4. to what extent each SLA will be violated and the level of certainty
Status	String	In case of success, it returns a success message, otherwise an erro message.
ErrorMessageID	String	In case of error, it returns the Identifier of the error message.
ErrorDescription	String	Optionally it returns specific details for the error.

Operation name: subscribeToSLABreachPrediction			
Description	This operation is used when a module should receive SLA Breach Predictions for specific SLAs/contracts.		
Input Parameters Type		Description	
SubscriberID	String	The unique identifier of the module that will become a subscriber.	
SLABreachPredictionID	String	The Identifier of the SLA Breach Prediction process in which the module will become a subscriber.	
ContractIDs	String	The identifiers of the contracts for which the module will monitor SLAs breach predictions.	
Output Parameters Type		Description	
Status	String	In case of success, it returns a success message, otherwise an error message.	
ErrorMessageID	String	In case of error (e.g., subscription denied for security reasons) it returns the Identifier of the error message.	
ErrorDescription	String	Optionally it returns specific details for the error.	
Notes	Notes		

Operation name: publishSLA Breach PredictionsNotifications			
Description	prediction	The module sends to the subscribed modules predictions for SLA violations. The predictions include the SLA metrics that will be violated, when these violations will occur, to what extent the SLAs will be violated and the level of certainty.	
Input Parameters Type		Description	
-	-	-	
Output Parameters Type		Description	
		Each violation includes:	
Violations	String	1. the contract ID,	
Violations	array	the SLA metrics that will be violated,	
		3. when these violations will occur,	

		to what extent each SLA will be violated and the level of certainty
N	otes	

Description This operation is used to stop receiving notifications for SLA breach prediction		
Input Parameters Type Description		Description
SLABreachPredictionID	String	The Identifier of the SLA Breach Prediction process from which the module will unsubscribe.
Output Parameters Type		Description
Status	String	In case of success, it returns a success message, otherwise an error message.
ErrorMessageID	String	In case of error, it returns the Identifier of the error message.
ErrorDescription	String	Optionally it returns specific details for the error.

Operation name: configureMachineLearningAlgorithms					
	This opera	This operation allows to select and configure the machine learning			
Description	algorithms	algorithms based on the types of SLA metrics to be monitored and the			
	associated	requirements.			
Input Parameters	Туре	Description			
ConfigurationParameters	json	A list of the algorithm specific configuration parameters that are used for prediction of SLA violations (i.e., unsupervised, supervised).			
Output Parameters	Туре	Description			
Status	String	In case of success, it returns a success message, otherwise an error message.			
ErrorMessageID	String	In case of error, it returns the Identifier of the error message.			
ErrorDescription	String	Optionally it returns specific details for the error.			
Notes					

5.5 Smart Resource and Service Discovery application

The 5GZORRO architecture aims to facilitate multi-party collaboration in dynamic 5G environments where Operators and Service Providers often need to employ 3rd party resources to satisfy a contract. To do so, Resource Providers make their resource offers available for sharing by advertising them through the 5GZORRO Marketplace. These resources belong to different parts of the 5G network, such as the Mobile Core/Cloud, the RAN, as well as the mobile or infrastructure edge resources.

As previously stated, stakeholders acting as assets consumers interact with the Marketplace, and in particular with the services provided by the Resource and Service Offer Catalogue, to obtain the set of product offers available and suitable to satisfy their need. While this approach may be sufficient, it leaves to the customer, not only the decision of what 3rd party resources are the most appropriate to use, but also the fine-grained

searching over provided offers in order to find the ones that best match some particular scenario or optimization criteria, which quite often may imply more complex trade-offs.

To complement this and enforce the zero-touch capabilities of the 5GZORRO platform, the Smart Resource and Service Discovery application allows obtaining a customized subset of resources that best satisfy the consumer expectations. Specifically, the aim of this component is to enable a programmatic and intent-based discovery by using smart selection techniques based on machine learning.

5.5.1 5GZORRO Specific enhancements

In this scope, a zero-touch offer discovery, suitable for making decisions about what resources are the most appropriate to use in each particular case, will be supported by two modules/modalities:

- Marketplace Catalogue Automated Discovery: based on imperative constraints and considerations
 provided by the consumer as part of the lookup request (e.g., category, geographic location, price,
 provider preference). Response provides all the available offers that match the requested filters.
- Smart Discovery Application Intent-based Discovery: based on (high-level) intent-based priorities
 (e.g., performance, proximity, cost, slice segment, and trade-offs). Response provides the most
 suitable offers according to the particular priority the consumer of the application has requested.

The architecture of the Smart Resource and Service Discovery application module is illustrated in Figure 5-7. In this architecture the request for this module is originating from the Intelligent Slice and Service Manager (ISSM) that is introduced in 5GZORRO Deliverable 4.1 156[3]. As a result of the request the Smart Resource and Service Discovery returns to ISSM a list of resource offers. The method that is used to retrieve these offers is described in the following part of this section.

In addition, to respond to one of the 5GZORRO objectives (i.e., to develop ML-based intelligent discovery functions), the Smart Resource and Service Discovery application plays a fundamental role in the attainment of the following KPI:

- Support intent-based API to guide the Al-driven resource discovery system (KPI target: open 5GZORRO API specification for resource discovery)
- Automatically discover and "inventorize" various types of resources (i.e., compute, storage, network
 at core, edge, far-edge), spectrum and services capabilities from different domains and service
 providers

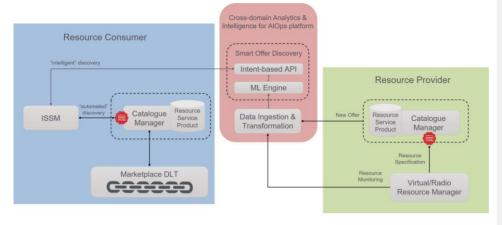


Figure 5-7: Smart Resource and Service Discovery application architecture

To achieve this goal, this module exposes an API providing intent-based support and leveraged by AI-based models to perform intelligent resource discovery. As stated in [8], an *intent-based API is primarily the abstracted and simplified API to request an intent*. Instead of specifying in detail the characteristics of the desired resource offers (e.g., via filters over the Catalogue), just a prescription is given, which in this case may correspond to a slice segment and/or to an aspect to be prioritized. In particular, this component is aimed to recognize keywords in the provided intention and to translate them into specific groups/classes.

Regarding the supporting Al-based models, the intelligent discovery will be enabled by data clustering techniques where resources of a certain class (e.g., based on location) will be grouped together. In particular, for the sake of efficiency and meeting the dynamism requirement of 5GZORRO, the proposed methodology consists of two steps:

- (1) Off-line clustering: a clustering algorithm would take care of taking offline a training dataset to learn the similarities from the resources properties and obtain the groups/clusters.
- (2) On-line prediction: Upon the arrival of a new incoming offer, a supervised classification algorithm that is trained with the dataset of Step 1 (now labelled) will predict to which of the computed clusters it belongs.

In terms of technical implementation, clustering computation is based on a variety of features (i.e., criteria), as well as relations between them, contained in the categorical information conforming the resource offers. The topics that are relevant to group resources with similar features are linked to type (compute, storage, network, RAN); format (physical, virtual); slice segment (core, RAN, transport, edge); location; offered price and capabilities; among others.

5.5.2 Specific and relevant workflows

The workflow associated with the services offered by the Smart Resource and Service Discovery application is shown in Figure 5-8.

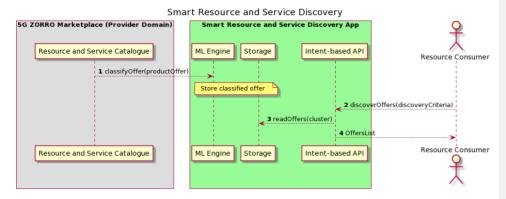


Figure 5-8: Smart resource and service discovery workflow

Step 1: Upon the placement of a new offer, a trained ML-model for online prediction, served at the Cross-domain Analytics & Intelligence for AlOps Platform, is used to define the group (i.e., cluster) to which the new offer belongs. The resulting classified offer is then stored for their consumption by the discovery requests.

Step 2-3: The information provided by the consumer request via the intent-based interface is automatically translated into the specific cluster(s) that best reflect the customer expectations.

Step 4: The resulting offers contain an indicative score that is computed based on a formula on top of the discovery criteria. Moreover, aside from the score they can then be further analysed at the consumer domain for selecting the most suitable offer following other criteria (e.g., trust assessment).

5.5.3 APIs

To perform the aforementioned functionalities, the operations supported by the Smart Resource and Service Discovery application interfaces are described below.

Operation name: classifyOffer			
Description Endpoint for classifying an offer, resulting in a new entry added to t application database with classified offers.			
Input Parameters Type		Description	
Product Offer	Duad vet Office	Object containing the product offer information based on the	
Product Offer	Object	considered information model (see Section 6.3.1)	
Output Parameters Type		Description	
-	-	-	
Notes	Notes		

Operation name: removeClassifiedOffer		
Description	Endpoint for removing a classified offer from the application database	
Description (because of the offer being no longer available)		of the offer being no longer available on the Marketplace).
Input Parameters	Туре	Description
Product Offer DID	String	DID of the product offer to be removed

Output Parameters Type		Туре	Description
	•	-	-
N	Notes		

Operation name: discoverOffers		
1 Description		for discovering available offers, returning a list of most suitable final selection.
Input Parameters	Туре	Description
Discovery Criteria	String	String containing (high-level) priorities to be taken into account for the discovery. This parameter will be translated into the specific clusters that correspond with the requested priority.
Maximum No. of Samples	Integer	(Optional) Numeric value representing the maximum number of samples to be retrieved.
Output Parameters	Туре	Description
List of Offers	List	A list of offers matching the supplied discovery criteria. Each offer also contains a score computed by the relevance to the discovery criteria (see Section 6.3.1).
Notes		

С	Operation name: clusteringSelection			
D	escription	Endpoint for selecting the features that will be enabled in the Off-line clustering algorithm.		
lı	nput Parameters	Туре	Description	
	Feature List	List	The default list of features used for the clustering algorithm training. This list can be updated from the API and impacts the retrieved List of Offers.	
С	utput Parameters	Туре	Description	
	=	-	-	
N	Notes			

6 Information Elements

6.1 5GZORRO DIDs

DIDs are a novel type of identifiers proposed by W3C that allows associating any subject, such as stakeholders, resources, services, organizations, entities, and so on, with a digital identity. In other words, DIDs are global and unique identifiers that do not need a centralised registration authority since they are created and/or recorded using cryptographic proofs. Furthermore, decentralised identifiers provide characteristics such as decentralised control, privacy, security, interoperability, and extensibility, making it a pioneering technology while addressing some shortcomings of current identity management systems.

In order to thoroughly understand the functionality of decentralised identifiers and the actions associated with them, several key concepts should be known beforehand. According to W3C Decentralized Identifier WG, DIDs can utilise multiple technologies and cryptographies in order to carry out the creation, persistence, resolutions, or interpretation of DIDs. In general, a decentralised identifier is a URL, similar to "did:5gzorro:123456789abcdefghi", composed of a URI scheme identifier, an identifier for the DID method, and a DID method-specific identifier, respectively. Normally, DIDs associate a DID Subject, the DID's owner, with a DID Document, the important metadata related to a decentralised identifier that can be used to authenticate it or to verify its relationship with the DID. Among metadata registered in a DID Document, we can find service endpoints, public keys as well as other attributes or claims detailing DID Subject or DID delegate characteristics. These attributes are made up of a generic format of DID, usually a JSON schema. that is declared in the DID Core specification. The official syntax of a decentralised identifier, also known as DID scheme, is declared in a DID method specification. In spite of the several DID methods available, 5GZORRO is going to generate and register a new method named "5gzorro" in order to build a specific representation that contains the necessary attributes, properties, and claims. Besides, this new DID method will utilise the distributed ledger technology deployed in the ecosystem. Finally, DIDs also provide services that are a communication mechanism with the DID's owner (subject) such as discovery services or agent services. Nevertheless, it should be pointed out that 5GZORRO Services are different from DID Services since 5GZORRO Services are communication services offered to end-user customers that are built on top of 5GZORRO Resources.

Another concept related to decentralised identity management is <u>Verifiable Credentials</u> (VCs). Even though it is related to decentralised identifiers, it is different from DID Documents. A Verifiable Credential is an electronic credential which can represent the same information that physical credentials represent in real life such as driving license, passport, health insurance card, and so on. Therefore, Verifiable Credentials represent statements made by an issuer in a tamper-evident and privacy-preserving manner. In this sense, the principal dissimilarity between DID Documents and VCs is that DID Documents are usually stored in the Blockchain while VCs are stored in a subject decentralised repository, for example. Thus, DID Documents must contain public data since they could be accessed by everyone, whilst VCs are only consulted by entities that have the necessary permissions. Taking into consideration the aforementioned and assuming 5GZORRO Governance DLT is a permissioned public DLT (e.g., Hyperledger INDY), it is critical that 5GZORRO DID Documents that are registered in the Governance DLT contain no personal data. This is because, a public DID Document can be retrieved from the Verifiable Registry (i.e., 5GZORRO Governance DLT) as soon as you know its DID without having to contact its controller/agent while the VC can only be retrieved from the Holder Agent. The Verifiable Credentials also has a data model, just like DIDs, with specific syntax and sematic defined by the W3C standard.

To mitigate DID correlation risks, it is possible to use pairwise unique DIDs, i.e., by using different DID for every relationship. In this case, the DID and its associated DID Document is not registered in the DLT and it is called Pseudonymous DID. A DID that is registered in the DLT is called Public DID.

6.1.1 High Level View

6.1.1.1 5GZORRO DIDs

The 5GZORRO DID syntax is compliant with W3C DID syntax by using a unique method name like "5gzorro". As such, an example for a 5GZORRO DID for some 5GZORRO resource traded in the Marketplace would look like: "did:5gzorro:123456789abcdefghi".

At this point, 5GZORRO is using the DID parameters already specified at $\underline{\text{https://w3c.github.io/did-spec-registries/.}}$

The following 5GZORRO DID Subjects have been identified:

Subject type	Public	Description
5GZORRO Stakeholder	Yes	The legal entity that operates 5GZORRO administrative domains as defined in D2.1 [2] including Resource Providers, Resource Consumers, Regulators, etcetera.
5GZORRO Platform No		The software system implementing 5GZORRO functionalities e.g., the Marketplace node, that is deployed and operated by a 5GZORRO stakeholder.
5GZORRO Resource	No	The available resource or set of resources managed by a Resource Provider through the 5GZORRO Framework which is/are deployed and enabled to be traded in the Marketplace.
5GZORRO Service	No	A 5G Service or set of 5G Services ready for utilizing in the Marketplace and which is/are delivered by a 5G Service Provider.
5GZORRO Product	No	A 5G Product offer comprised by 5GZORRO resources and / or services, that is published in 5GZORRO Catalogue.
5GZORRO Business Agreement	No	The Business Relationship among 5GZORRO Stakeholders to support the trade of 5GZORRO Resources and Services in the 5GZORRO Marketplace with specific SLA requirements that are controlled with DLT Smart Contracts.
5GZORRO Marketplace Governance Board	Yes	This entity represents the governance board of 5GZORRO Marketplace where all Stakeholders with permissions to take governance decisions are included. All Governance actions (including voting) and decisions are associated to the Marketplace Governance Board.

6.1.1.2 Verifiable Credentials

The Verifiable Credentials Services to be associated to 5GZORRO DID Subjects identified above, are described and mapped to 5GZORRO services in the table below.

Table 6-1: Mapping of 5GZORRO DID Subjects to 5GZORRO Services

Name	WFs usage	Claims Description	Holder	Issuer	Verifier
stakeholderVC	1.1	Claim about type of 5GZORRO role including Regulator, Resource Provider, Resource Consumer, Service Provider, and Service Consumer. Claims about Resource types to be provided or consumed	Admin DID Agent, Trading DID Agent	Admin DID Agent	Admin DID Agent Trading DID Agent
platformVC	1.1	Claims about the different 5GZORRO operational software packages including its endpoints.	5GZORRO Platform	DID User- Agent	Marketplace Governance
governanceActionVC	1.1, 1.7	Claim about a certain governance action performed by a Marketplace Admin e.g., vote for decision			
governanceDecisionVC	1.1,	Claim about a certain governance decision including. to accept or reject a new 5GZORRO member resolutions about SLAs disputes	_	Admin DID Agent	Admin DID Agent Trading DID Agent

resourceVC	1.2	Claim about rights over a certain 5GZORRO Resource or set of 5GZORRO Resource. Claim that Resource is deployed and ready to be consumed by consumers and a certain behaviour is expected. Claim that data generated by the Resource namely monitoring data, is trustworthy		ider Admin DID Agent	Trader Consumer DID Agent
serviceVC	3.1, 3.2, 3.3	Claim that service is deployed and ready to be consumed by service consumers and a certain behaviour is expected. Claim that service can be extended to other domains, by defining descriptors to be used and VNF registries endpoints to be used from where images can be downloaded and deployed in the new domain.	Trading Prov DID Agent	ider Admin DID Agent	Trading Consumer DID Agent
agreementVC		Claim that identify the stakeholders involved in the agreement and the different roles played by each other including the identification of Resources and Services provided in the context of the agreement.	5GZORRO Busin Agreement	ess Admin DID Agent	Trading DID Agent

6.1.2 Detailed Information Model

The different Information Models to be used by 5GZORRO Credentials are detailed in this section which are aligned with W3C Verifiable Credential.

6.1.2.1 Core Verifiable Credential Information Model

The Core Verifiable Credential Information Model that is used by all 5GZORRO DID Subjects, is composed by the following main parameters: the context of the VC, the id is an identifier that others must use in order to express statements covered by this verifiable credential, the type means the kind of information represented in the VC, the credentialSubject represent who is the subject or subjects of claims, the issuer is the person or entity that allocates this VC, the issuanceDate indicates when VC was emitted and validated, the

expirationDate depicts when VC will not be considered useful, the credentialStatus is utilized for knowing information about the current status of a VC and finally, the proof contains all details necessary to assess this VC is authentic.

More details are provided in the table below:

Pa	arameter	Туре	Description
id		URI	Identifier that others must use in order to express statements covered by this verifiable credential
type		String	Kind of information represented in the VC. The following 5GZORRO VC types are considered: "StakeholderCredential", "ResourceCredential", "ServiceCredential", "Prod uctCredential", "AgreementCredential", "GovernanceBoardCredential".
cr	edentialSubject		
	id	DID	The Subject DID
	claims	List of Claims	Set of claims about the Verifiable Credential Subject. See Subject Claims Information Model below
is	suer	List of objects	Person or entity that allocates this VC
	id	DID	Identifier of the Issuer
	name	String	Issuer name
is	suanceDate	String (of an [<i>RFC3339</i>])	Indicates when VC was emitted and validated
ex	pirationDate	String (of an [<i>RFC3339</i>])	Depicts when VC will not be considered useful
cr	edentialStatus	List of objects	Utilized for knowing information about the current status of a VC
	id	String	Identifier of the Credential Status used, must be a URL
	type	String	CredentialStatus type that should provide enough information to determine the current status of the credential including "active", "suspended", "revoked"
pı	oof	List of Proof objects	Contains all details necessary to assess whether this VC is authentic. See Proof Information Model below

6.1.2.2 Verifiable Credential Claims Information Model

The Information Model for the different Claim objects used according to the different credential types and DID subjects are defined in the tables below.

Parameter	Туре	Description
stakeholderClaim	StakeholderClaim Object	A Claim object to be used in Credentials of StakeholderCredential type
resourceClaim	ResourceClaim Object	A Claim object to be used in Credentials of ResourceCredential type. Compliant with Catalogue ResourceCandidate Information Model
serviceClaim	ServiceClaim Object	A Claim object to be used in Credentials of ServiceCredential type. Compliant with Catalogue ServiceCandidate Information Model

agreementClaim	AgreementClaim Object	A Claim object to be used in Credentials of AgreementCredential type
productClaim	ProductClaim Object	A Claim object to be used in Credentials of ProductCredential type. Compliant with Catalogue ProductCandidate Information Model
governanceClaim	GovernanceClaim Object	A Claim object to be used in Credentials of GovernanceCredential type
platformClaim	PlatformClaim Object	A Claim object to be used in Credentials of StakeholderCredential type

Stakeholder Claim Object

Par	ameter	Туре	Description
sta	keholderServices	List of DIDs	List of 5GZORRO platform services operated by the Stakeholder
sta	keholderRoles	List of Objects	List of Roles played by the Stakeholder
	role	String	Type of 5GZORRO role including Regulator, Resource Provider, Resource Consumer, Service Provider, and Service Consumers
	assets	List of Strings	Types of assets to be provided or consumed according to Stakeholder role including Resource sub-types (InformationResource, SpectrumResource, PhysicalResource, NetworkFunction,)

Agreement Claim Object

Parameter	Туре	Description
stakeholderDID	DID	This is the stakeholder DID
stakeholderRole	String	Role played by the stakeholder
productDID	DID	Product DID being traded
authorityService	String	Entity that performs the SLA data monitoring aggregation and executes the violation check/analysis.

Governance Claim Object

Parameter	Туре	Description
actionType	String	Type of Governance Actions including "GovernanceVote", "GovernanceMembershipDecision", "GovernanceSlaViolationDecision"
actionTarget	DID	The DID of the Subject on which the decision is taken
actionExecutor	DID	The DID of the Board member that is taking the action
actionDate	String (of RFC3339)	When the action was taken
actionValue	String	The value of the action that depends on the action type
description*	String	A human readable description about the action

Platform Claim Object

Parameter	Туре	Description
platformType	String	Type of 5GZORRO platforms including "Cross-domain AlOps", "Marketplace", "Governance", "ZSM&O"
deploymentDate	String (of RFC3339)	When platform was deployed
version	String	Version of the deployed platform
deploymentStatus	String	Information about the platform availability, including unavailable, available, outstage, disruption
endpoints	List of Objects	list of key-value Objects where key is the service name and value the service endpoint url

6.1.2.3 Verifiable Credential Presentation Information Model

Verifiable Credential Presentation is Data derived from one or more verifiable credentials, issued by one or more issuers, that is shared with a specific verifier. A verifiable presentation is a tamper-evident presentation encoded in such a way that authorship of the data can be trusted after a process of cryptographic verification. Certain types of verifiable presentations might contain data that is synthesized from, but do not contain, the original verifiable credentials (for example, zero-knowledge proofs).

The Verifiable Credential Presentation parameters are detailed in the table below:

Parameter	Туре	Description
id*	String	Provide a unique identifier for the presentation
type	List of objects	Is required and expresses the type of presentation, such as VerifiablePresentation.
verifiableCredential*	List of objects	Must be constructed from one or more verifiable credentials, or of data derived from verifiable credentials in a cryptographically verifiable format.
holder*	DID	Is expected to be a DID for the entity that is generating the presentation.
proof*	List of Proof objects	The value of the proof property ensures that the presentation is verifiable

6.1.2.4 Verifiable Credential Proof Information Model

Contains all details necessary to assess whether this VC is authentic. The set of attributes to be used in a proof will vary according to the representation language and the technology used.

Parameter	Туре	Description	Example
type	String	Expresses the cryptographic signature suite that was used to generate the signature	"RsaSignature2018"

created	String (of an [<i>RFC3339</i>])	Indicates when proof was created	"2021-06-18T21:19:10Z"
proofPurpose	String	Expresses the purpose for the proof and ensures this information is protected by the signature	"assertionMethod"
verificationMethod	String	The verificationMethod property specifies the public key that can be used to verify the digital signature	"https://example.com/jdoe/keys/1"
jws	String	If a JWS is present, the digital signature either refers to the issuer of the verifiable credential, or in the case of a verifiable presentation, the holder of the verifiable credential.	"eyJhbGcDJBMvv"

6.2 Resource and service modelling

Heterogeneity of resources and incorporation of edge resources to the available infrastructure mandate the appropriate modelling of resources. Modelling should be in such an abstracted level that fully describes the resources' capabilities, but at the same time allows for their homogeneous management. In this section, the proposed resource and service model is analysed in the form of class diagrams. This approach serves for maintaining resource information (including usage) at different levels in our system as well as for exchanging information about resources between different system components.

We assume that there are two general types of offers that can be supported by the Marketplace, namely the Resource offers and the Service offers, similarly to the TM Forum ZOOM Information Model [5].

6.2.1 Resource Model

To begin with the Resource Model, a high-level representation of its class diagram is shown in Figure 6-1. The Resource is defined as an abstract entity of interest to the managed environment that may or may not be manageable by electronic means. It may or may not form part of a Product offer [5]. According to the location of a resource, it can be characterised as an edge or as a core resource. The edge of the network is the part that's closer to the end user, while the core is the centralized hub of the network that processes data. Thus, the edge resources usually reside at the endpoints and at the first hop from the endpoints into the core of the network. For example, in enterprise, the endpoints are Personal Computers (PCs), including their associated adapter, and modems for connecting to carriers, and various connected devices. Other edge resources are WiFi access points as well as desktop and wiring closet switches.

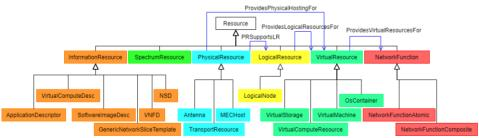


Figure 6-1: Resource Model Class Diagram

Table 6-2 depicts the Information Model of a Resource candidate. The last column shows an example of a Resource offer, by giving values to the respective fields.

Table 6-2: Resource candidate Information Model [9]

Parameter	Туре	Description	Example
id	String	Unique identifier for the resource	"7479"
	_	in the catalogue	
didRef	DID	Distributed identifier of the	
		resource	
href	String	Hyperlink reference to this	"https://host:port/catalogManagement/
		resource	resourceOffer/7479"
name	String	Name of the resource	"Virtual Storage Medium"
description	String	Description of this resource	"This resource offer"
type	String	Class type of this resource	"ResourceOffer"
schemaLocatio	String	This field provides a link to the	https://host:port/catalogManagement/sc
n		schema describing this resource	hema/ResourceOffer.yml
baseType	String	The (immediate) base class type	
		of this resource	
version	String	The version of resource offer	"3.2"
validFor	TimePeriod	The period for which this resource	"startDateTime": "2020-08-12T00:00",
		is valid	"endDateTime": "2021-03-07T00:00"
lastUpdate	DateTime	Date and time of the last update	"2020-08-09T00:00"
		of this resource	
lifecycleStatus	String	Used to indicate the current	"Active"
		lifecycle status of the resource	
		offer	
category	A list of	The category resource is used to	See Table 6-3
	category	group resource offerings in logical	
	references	containers. Categories can	
	(ResourceCate	contain other categories and/or	
	goryRef)(Table	resource offerings.	
	6-3)		
resourceSpecifi	ResourceSpeci	A resource specification reference	See
cation	ficationRef (Table 6-4
	Table 6-4)		
resourceOwner	DID	Distributed Identifier of the	
DID		resource owner	
resourcePhysic	List of objects	A list of operation band values	See Table 6-6
alCapabilities			
resourceVirtual	List of objects	A list of operation band values	See Table 6-7
Capabilities			

Table 6-3: ResourceCategoryRef Information Model [9]

Parameter	Туре	Description	Example
id	String	Unique identifier of the category	"5355"
href	String	Reference of the category	"https://host:port/catalogManagement/categor y/5355"
version	String	Category version	"1.1"
name	String	Name of the category	"Cloud Resources"
type	String	Class type of this resource	"ResourceCategory"

Table 6-4: ResourceSpecificationRef Information Model [9]

Parameter	Туре	Description	Example
id	String	Unique identifier of the resource specification	"42"
href	String	Reference of the resource specification	"http://hostname:port/catalogMana gement/resourceSpecification/42"
version	String	Resource specification version	"3.2"
name	String	Name of the required ResourceSpecification	"VirtualStorageMedium"
type	String	Class type of this resource	"VirtualDeviceSpec"

Another class relevant to the Information Model of Resource, is the ResourceSpecification class (Table 6-5), where the resource specification is held.

Table 6-5: ResourceSpecification Information model

Parameter	Type Description		
href	DID	Distributed identifier of the resource specification	
name	String The name of the resource specification		
category	String Category of the target resource.		
resourceSpecCharacteristic	List of	A list of resource spec characteristics	
	ResourceSpecCharacteristic	(ResourceSpecCharacteristic [*]). This class	
	[9]	defines the characteristic features of a resource	
		specification. (see Table 6-6 and Table 6-7)	

ResourceSpecCharacteristic list has two types of elements, resourcePhysicalCapabilities and resourceVirtualCapabilities, analysed in Tables Table 6-6 and Table 6-7, respectively. This level of description allows to model the virtual resources and the hardware capabilities that can be exposed. With different combinations of two simple models, it is possible to represent: A full cluster offering with any PaaS capability, simple virtualized instance offers, physical storage node offers or full bare metal offers.

Table 6-6: resourcePhysicalCapabilities Information Model

Parameter	Туре	Description	Example
name	String	Name of the Physical Capability	"hardwareCapabilities"
description	String	Description of the capability	"Physical capabilities
			offered in the resource "
cloudId	String	Unique identifier of the cloud	"cloudId1"
datacenterId	String	Unique identifier of the datacenter	"datacenter1"
nodeld	String	Unique identifier of the node	"node1"
hardwareCapabilities	List of objects	Descriptor of HW capabilities (GPU,	
		SDD storage, FPGA, ASIC, NIC, high	
		performance network uplinks, etc.)	
hardwareCapKey	String	Type of capability	storage
hardwareCapValue	Float	Value of capability	200
hardwareCapUnit	String	Unit of measure (Gb, MHz, etc.)	GB
hardwareQuota	Float	Quota of offered resource	
feature	List of objects	Describes the PaaS of the capability	
type	String	Openstack/K8s/Openshift etc	
href	String	Hyperlink reference to the target	
		specification	
isBundle	String	A flag indicating if the node is master	
		(true) or not (false)	

Table 6-7: resourceVirtualCapabilities Information Model

Parameter	Туре	Description	Example
name	String	Name of the capability	"virtualCapabilitie s"
description	String	Capability description	"Virtualized capabilities offered in the resource"
cloudId	String	Unique identifier of the cloud	"cloudId1"
datacenterId	String	Unique identifier of the datacenter	"datacenter2"
nodeld	String	Unique identifier of the node	"node3"
isMaster	Boolean	Identifies the master or worker node	
type	String	Type of the Resource ("openstack", "kubernetes", "openshift")	
href	String	Hyperlink reference to the target specification	
virtualCapabilities	List of Objects	A list of objects that represents the virtual capabilities	
VirtualCapV alueType	String	CPU, storage, RAM, etc	
VirtualCap Value	Object	Values of the value type	
VirtualCap Unit	String	Unit of measure: Gb, MHz, SO version, etc	

A resource can belong to any of the following subtypes (also depicted in Figure 6-1.):

- InformationResource,
- SpectrumResource,
- PhysicalResource,
- LogicalResource,
- VirtualResource,
- NetworkFunction.

The InformationResource is basically a holder of information [5]. Such information may be an Application Descriptor, a Virtual Compute Descriptor, a Software Image Descriptor, a Network Slice Template, a VNF Descriptor (VNFD) or a Network Service Descriptor (NSD), as represented by the respective subclasses in Figure 6-1. An Application Descriptor (ApplicationDescriptor class) is a part of an application package and it is usually provided by the application provider. The ApplicationDescriptor expresses the application requirements and rules of an application [6]. In regard with the Virtual Compute Descriptor (VirtualComputeDesc class), it supports specification of requirements related to virtual compute resources, such as virtual memory, CPU and disk requirements. For example, the virtual compute resources defined by such a descriptor could be used by a VNF when each of the VNF Component (VNFC) instances of the VNF is intended to be deployed in a single VM [7]. Similarly, to VirtualComputeDesc, the Software Image Descriptor (SoftwareImageDesc class) defines descriptors of software images to be used, for instance by a VNF for a VMbased VDU, an Operating System (OS) Container or a virtual storage resource [7]. A Generic Network Slice Template (GST) (GenericNetworkSliceTemplate class) contains a set of attributes that can characterize a type of network slice. One or more Network Slice Instances (NSIs) can be created out of the same type based on the requirements. GST is generic and is not tied to any specific network deployment [10]. The information model of the Network Slice is explicitly detailed in Section 8.5. The VNFD [7] and the NSD classes describe specific deployment versions of a VNF and an NS, while the information models for VNFs and NSs are presented in Sections 8.4 and 8.5, respectively.

The SpectrumResource Information Model is analysed in Section 8.1.

The PhysicalResource is an abstract base class defining different types of hardware that may or may not be packaged as part of a Product. By definition, a PhysicalResource is a representation of a physical object, such as Chassis, Rack, Cable Duct, etc. Generally speaking, hardware resources do not have the ability to communicate by electronic means. However, they can be used to hold Logical Resources (LogicalResource class) and/or Virtual Resources (VirtualResource class) that communicate with other entities. In other words, a PhysicalResource provides a means for containing a LogicalResource that does give status and other information that is associated with the PhysicalResource. For example, a Rack could have a door mounted with an electronic sensor that detects when it is open or closed [5]. The Antenna, the MEC Host (MECHost class) and the Transport Resource (TransportResource class) are subclasses of the PhysicalResource. The complete class diagram of the PhysicalResource is illustrated in Figure 6-2.

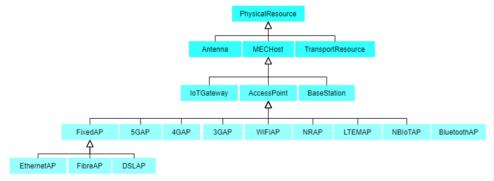


Figure 6-2: PhysicalResource Class Diagram

MECHost describers a MEC-enabled networking edge node. MEC hosts are located at the network edge and simultaneously provide networking, storage and computational services, such as Internet access, video content delivery, caching etc. Each edge node is equipped with a set of networking, storage and computational capabilities, usually measured in terms of number of Resource Blocks (RBs), megabytes, and billions of instructions per second (GIPS), respectively [11]. Examples of MEC-enabled networking edge nodes are the Internet of Things (IoT) Gateways, the Access Points (APs) and the Base Stations. These are shown as subclasses of MECHost in Figure 6-2. Focusing on Access Points (AccessPoint class), this refers to the access technologies that can be supported, for instance, by a Network Slice. Some examples are the access points for fixed access (such as Ethernet, Fibre and DSL APs), 3G, 4G, 5G, Wi-Fi, New Radio (NR), Long Term Evolution for Machines (LTE-M), Narrowband IoT (NB-IoT) and Bluetooth [10].

The LogicalResource is an abstract class for representing resources that are of interest to the managed environment and are not virtualized. Basically, it describes logical aspects of devices (e.g., services). A LogicalResource can (but does not have to) be packaged as part of a Product [5]. A LogicalNode is a subclass of LogicalResource and describes compute, memory and input/output (I/O) requirements that are to be associated with the logical node of infrastructure. The logical node requirements are a subcomponent of the Virtual Deployment Unit (VDU) level requirements [7].

A VirtualResource is the result of applying one or more Software Processes to a Resource to create one or more new Resources whose assets (e.g., memory) and services (e.g., networking) can be shared among multiple, possibly heterogenous, consumers. In other words, a VirtualResource is an abstraction that decouples physical manifestation & delivery of a Resource from its logical operation. In particular, it could be used in conjunction with a virtualization process to create virtual compute, virtual network and virtual storage. A virtualized CPU is an example of VirtualResource. As shown in Figure 6-1, a VirtualResource must be hosted by a PhysicalResource and can (but does not have to) be packaged as part of a Product [5]. Figure 6-3 further analyses the subclasses of Virtual Resource.

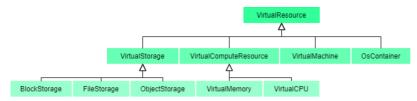


Figure 6-3: VirtualResource Class Diagram

The VirtualStorage class specifies the requirements related to persistent virtual storage resources. The BlockStorage, FileStorage and ObjectStorage classes specify the details of a block storage resource, a file storage resource and an object storage resource, respectively [7]. Ephemeral virtual storage is specified in VirtualComputeResource class [7]. The VirtualComputeResource supports the specification of requirements related to virtual compute resources [7]. A Virtual Compute Resource can be characterised by a Virtual Memory (VirtualMemory class) and a Virtual CPU (VirtualCPU class). The VirtualMachine class describes the properties of a VM, while an OsContainer class describes the members properties of a set of co-located container compute resources when these are realizing a VDU [7].

The NetworkFunction class represents the concept of a Functional Block. It can represent either stand-alone (NetworkFunctionAtomic instances) and/or composite (NetworkFunctionComposite instances) objects. It is related to other model elements (specifically with the LogicalResource, VirtualResource, and InformationResource classes). A NetworkFunction is an element within a network with well-defined external interfaces and functional behaviour, such as a DHCP, a Firewall, a SAE Gateway, an MME or an eNodeB [5].

6.2.2 Service Model

A high-level representation of the Service model class diagram is shown in Figure 6-4, while its Information Model is analysed in Table 6-8.

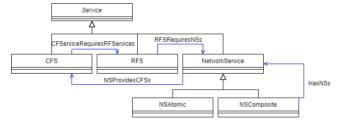


Figure 6-4: Service Model Class Diagram

Table 6-8: Service candidate Information Model [12]

Parameter	Туре	Description	Example
id	String	Unique identifier	"4994"
didRef	DID	Distributed identifier of the Service	
category	List of service category references (ServiceCategoryRef)	List of categories for this service offer.	See Table 6-9
href	String	Hyperlink reference to this service	"https://hostname:port/ser viceCatalogManagement/v3 /serviceOffer/4994"
description	String	Description of this service	"This service offer allows provision of TV service"

lastUpdate DateTime Date and time of the last update of this service "2020-08-27T00" lifecycleStatus String Used to indicate the current lifecycle status of the service "Active" name String Name of the service "TVServiceOffer"	
lifecycleStatus String Used to indicate the current lifecycle status of the service "Active"	1
lifecycle status of the service	1
	1
Name of the conjugation "TV/ServiceOffer	1
name string Name of the service ryserviceoner	
ServiceSpecification A service specification reference (ServiceSpecificationRe The service specification implied by this offer See Table 6-10	
f)	
versionStringThe version of service"2.1"	
validFor TimePeriod The period for which this "startDateTime"	: "2020-08-
service offer is valid 23T00:00", "end	dDateTime":
"2021-03-25T00	:00"
baseType String When sub-classing, this	
defines the super-class	
schemaLocation Uri A URI to a JSON-Schema file "https://hostnar	ne:port/sch
that defines additional ema/Service/Ser	viceOffer.s
attributes and relationships chema.json"	
type String When sub-classing, this "ServiceOffer"	
defines the sub-class entity	
name	
serviceOwnerDID DID DID of the service owner	

Table 6-9 shows the Information Model for the ServiceCategoryRef. The service category resource is used to group service offers in logical containers. Categories can contain other categories [12].

Table 6-9: ServiceCategoryRef Information Model [12]

Parameter	Туре	Description	Example
id	String	Unique identifier of category	"5980"
href	String	Hyperlink reference to the category	"https://hostname:port/serviceCatalog Management/v3/serviceCategory/5980 "
name	String	Name of the category	"TV"
baseType	String	When sub-classing, this defines the super-class	"Category"
schemaLocation	Uri	A URI to a JSON-Schema file that defines additional attributes and relationships	"https://hostname:port/schema/Service /ServiceCategory.schema.json"
type	String	When sub-classing, this defines the sub-class entity name	"ServiceCategory"
referredType	String	The actual type of the target instance when needed for disambiguation	"ServiceCategory"

Tables Table 6-10 and Table 6-11 show the Information Models for the ServiceSpecificationRef and the associated TargetServiceSchema, respectively.

Table 6-10: ServiceSpecificationRef Information Model [12]

Parameter	Туре	Description	Example
id	String	Unique identifier of the service specification	"9600"
href	String	Reference of the serviceSpecification	"https://hostname:port/serviceC atalogManagement/v3/serviceSp ecification/9600"

name	String	Name of the	"CFSS_TV"
		requiredServiceSpecification	
targetServiceSchema	TargetServic	The reference object to the schema	See Table 6-11
	eSchema	and type of target service which is	
	(Table 6-11))	described by service specification	
version	String	Service specification version	"2.1"
baseType	String	When sub-classing, this defines the	"ServiceSpecification"
		super-class	
schemaLocation	Uri	A URI to a JSON-Schema file that	"https://hostname:port/schema/
		defines additional attributes and	Service/CustomerFacingServiceSp
		relationships	ecification.schema.json"
type	String	When sub-classing, this defines the	"CustomerFacingServiceSpecifica
		sub-class entity name	tion"
referredType	String	The actual type of the target instance	"ServiceSpecification"
		when needed for disambiguation	

Table 6-11: TargetServiceSchema Information Model [12]

Parameter	Type	Description	Example
baseType String Whe		When sub-classing, this defines the super-class	
schemaLocation Uri		This field provides a link to the schema describing	"https://hostname:portschema/S
the target service.		ervice/RFS.schema.json"	
type	String	Class type of the target service	"RFS"

Figure 6-4 distinguishes three types of services, the Customer Facing Services (CFS), the Resource Facing Services (RFS) and Network Services.

A CFS is a service that is obtained as a Product by a Customer. Therefore, the Customer may have specific control over this Service via its associated Product. CFSs are associated with resource technology neutral services. This means that they describe general capabilities and have attributes that are general across many technologies. Examples of such attributes are throughput, latency, loss rate and availability [15]. A CFS is supported by one or more RFSs, as indicated by the CFServiceRequiresRFServices aggregator in Figure 6-4 [5].

However, the Customer never knows explicitly which RFSs are being used to support a CFS. More importantly, the Customer shouldn't have to know which RFSs are being used, since the Customer hasn't explicitly obtained them. RFSs are associated with resource technology specific services, which indicates that they have attributes that predominately relate to a specific technology [15]. The *RFRequiresNSs* aggregator defines the NetworkServices that a given RFS has [5].

A NetworkService is defined using the composite pattern. Therefore, NSAtomic and NSComposite are the leaf and composite parts of this pattern, respectively [5]. Generally, a NetworkService should be able to represent CFSs, as indicated by the NSProvidesCFS aggregator in Figure 6-4 [5].

6.3 Smart Contract information model

Due to the unique nature of R3 Corda's architecture, the following information model definitions encapsulate the contract state (information model), but also the flows and associated state changes and constraints to aid understanding and intention.

Because model data is persisted in various off-chain repositories, where possible, the Corda models reflect a decision to reduce duplication. Instead, immutable non-repudiation of data stored on the ledger will be achieved through the storage of hashes on the DLT and pointers to the off-chain resource.

6.3.1 Product Offering

Product offers are published to the DLT along with their associated terms, SLAs etc., which are then synchronised across trading stakeholders (providers & consumers). Below is the definition of ProductOffering state object and the associated flows (and constraints) for managing its lifecycle.

Table 6-12: Product Offering Information Model

Parameter	Туре	Description
identifier	UniqueIdentifier / DID	A Corda identifier made up of a Corda specific UUID and
		an "external id" -> the DID of the offer
name	String	The name of the resource
places	List <placemodel></placemodel>	Geographical places of significance to the offer
productOfferTerms	List <productofferterms></productofferterms>	Terms such as licensing associated with the offer
prices	List <productpriceofferings></productpriceofferings>	Prices associated with the offering
serviceCandidate	ServiceCandidate	The specification of the service
serviceLevelAgreements	List <sla></sla>	List of SLAs defined for the offer
owner	Party	Corda Party is a Node identity

Below is a sequence diagram that identifies the actions (flows) and participants for product offerings. Once a provider has published a product offer it is synchronised across all trading participant nodes so that it can be added to their respective catalogue. Providers can also update and retire product offers, which are again synchronised with trading stakeholders.

6.3.2 Product Order

The publishing of a product order to the ledger is the initiation of agreement negotiation. The order is encapsulated by a ProductOrder contract state and governed by a Product Order Contract to enforce business rules over the contract.

A product order contract state does not duplicate the model definitions, rather the product order model is serialized, and an attachment is created and referenced in the contract state. A hash of the model also forms part of the contract state for simple detection of changes to the contract model (attachment).

Table 6-13: Product Order Information Model

Parameter	Туре	Description	
identifier	Unique Identifier /	A Corda identifier made up of a Corda specific UUID and an "external id" ->	
	DID	the DID of the offer	
modelHash	String	A hash of the product order model	
model	AttachmentRef()	A reference to an attachment ofject containing the full product order specification	
validFor	TimePeriod	A start and optional end date for the lease of the products on the order	
seller	Party	A Corda node identity	
buyer	Party	A Corda node identity	
didInvitations	Map <did,< th=""><th>A map of invitations for each product in the order to allow consumers to</th></did,<>	A map of invitations for each product in the order to allow consumers to	
	Invitation>	establish DID agent connections	

Below is a sequence diagram that identifies the actions (flows) and participants for product orders. Once a consumer has published a product order, a provider will be able to perform the necessary checks to determine if the request is serviceable. If it is, then they will accept the order, or failing that, reject it with a reason. Acceptance of an order will mean both parties enter the agreement and during the lifetime of the agreement participants can propose changes and terminate it as they see fit.

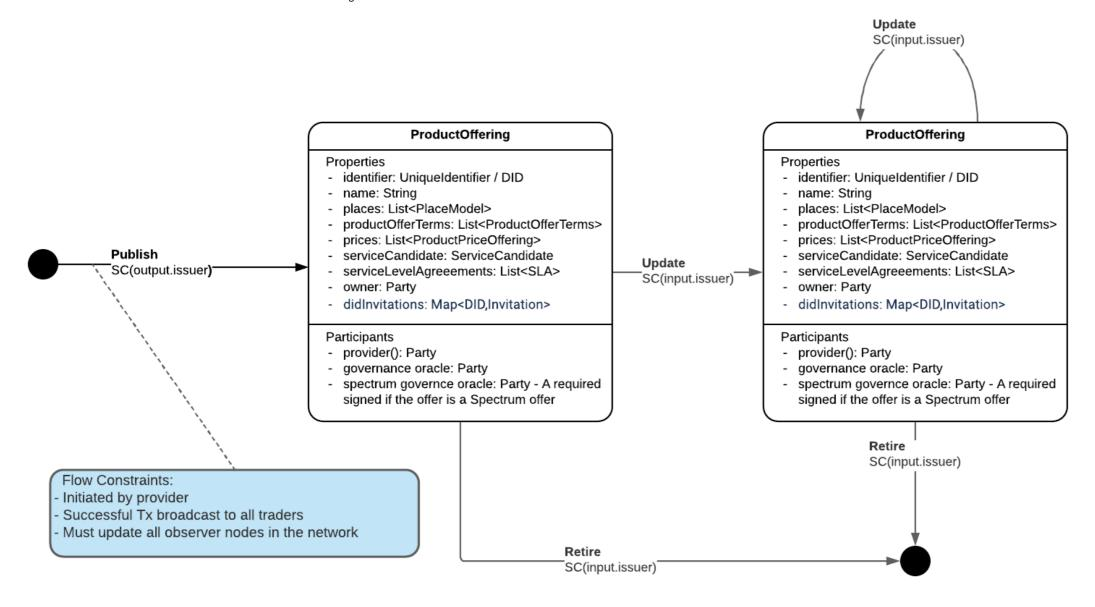


Figure 6-5: Product Offering Object

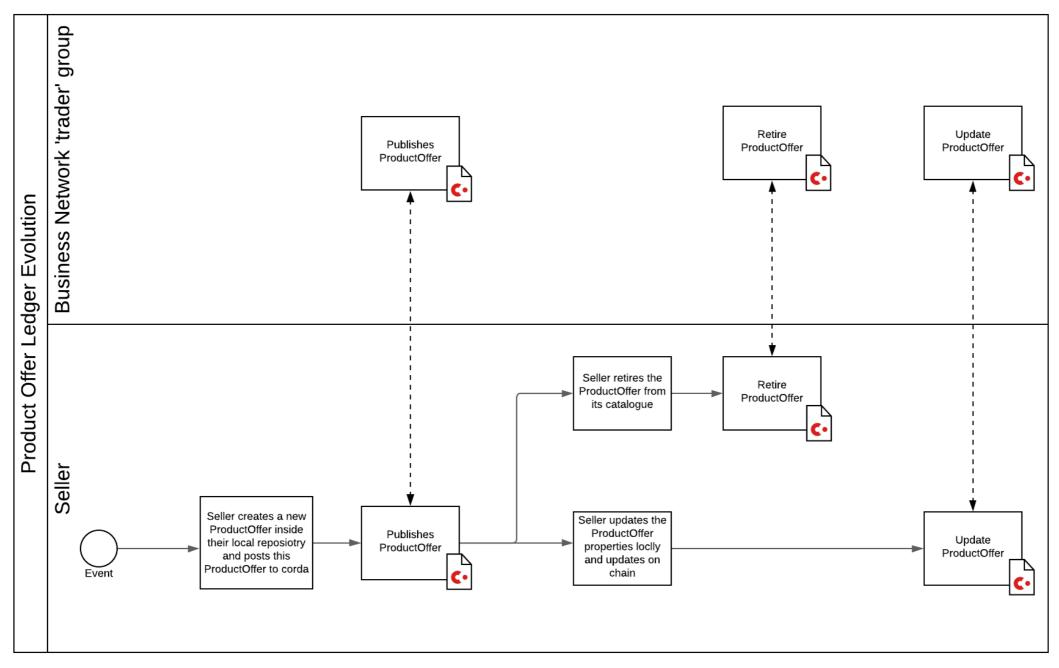


Figure 6-6: Product Offerings Actions

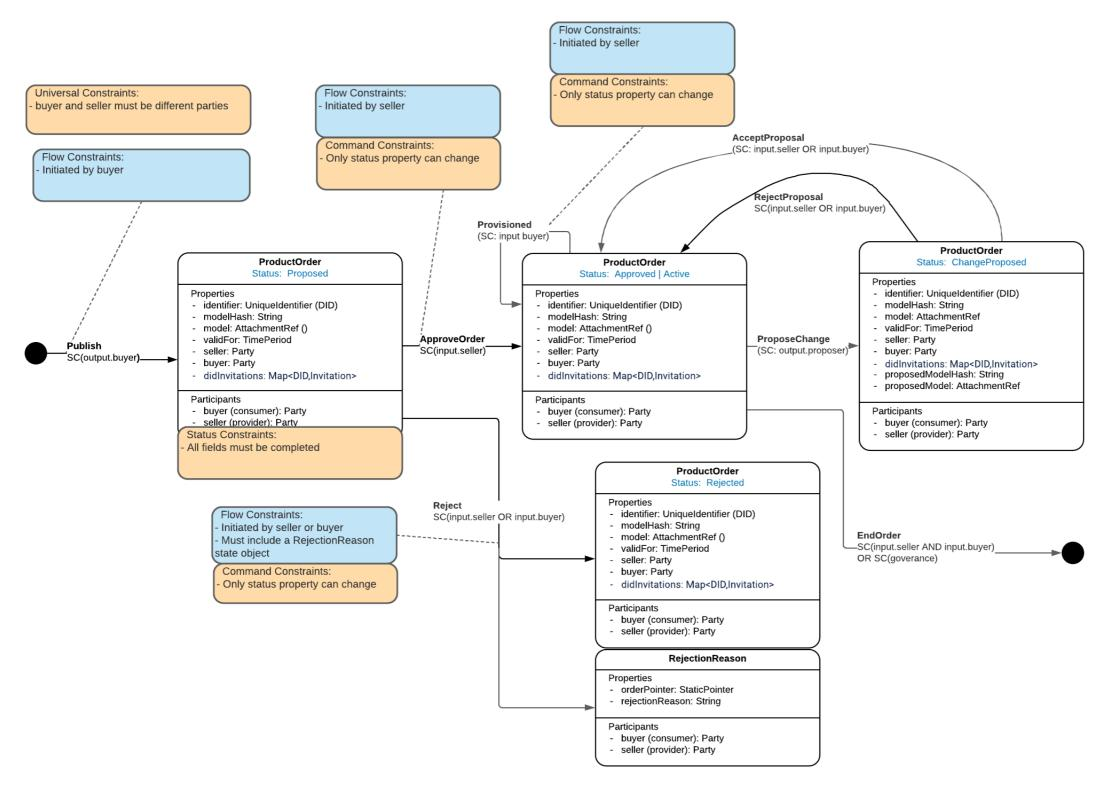


Figure 6-7: Product Order Object

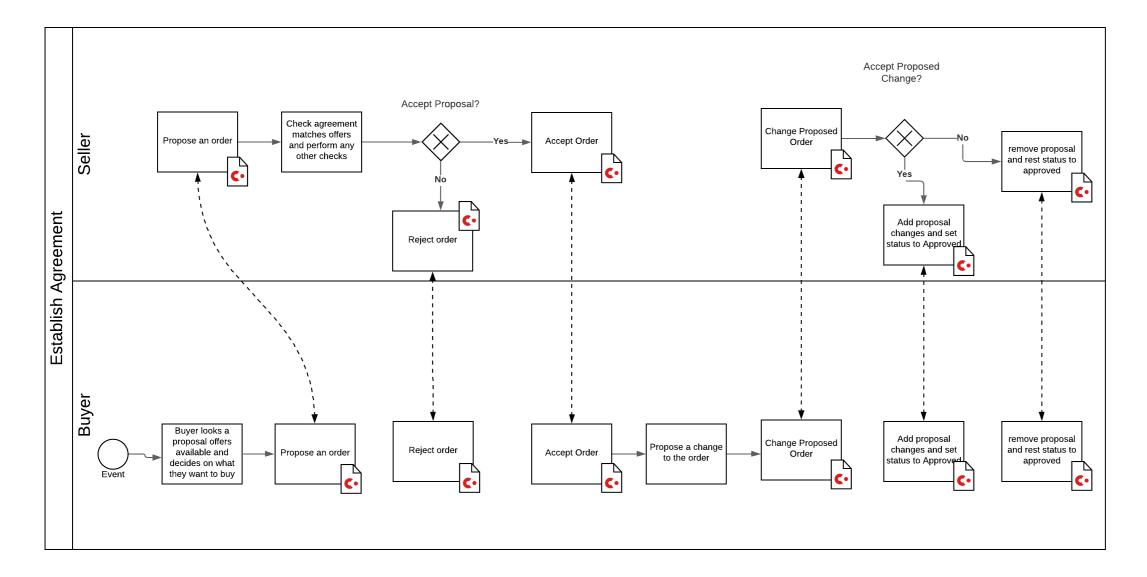


Figure 6-8: Product Order Actions

6.3.3 SLA Violation

When an SLA violation has been detected, this is recorded on the DLT. It references the product order, SLA and specific rule that was violated as well as the recorded – violating – value. Key to the acceptance of the transaction will be the signing by a DID Agent Oracle, whose role is to enforce that the violation state has been generated by the permitted monitoring service. Should the oracle determine that the generating monitoring entity is not permitted, then the transaction will be rejected.

Table 6-14: SLA violation Information Model

Parameter Type		Description	
productOrderRef StaticPointer		A pointer to the ledger state of the product order to which the violation relates	
monitoringServiceId DID		The identifier of the monitoring service recording the violation	
actualValue String		The value recorded	
slaid String		DID of the SLA in question	
ruleId	String	DID of the rule breached	

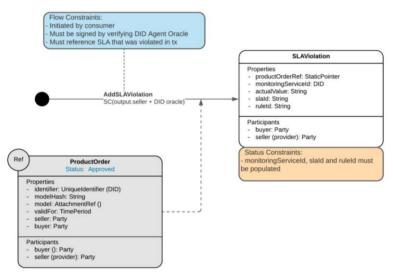


Figure 6-9: SLA Violation Object

The below sequence diagram depicts the expected flow of events on the DLT when publishing an SLA Violation to the ledger.

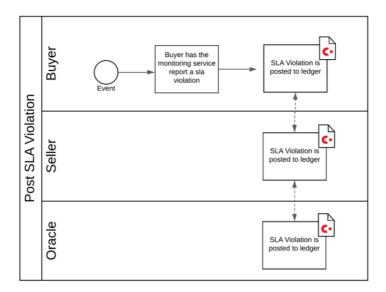


Figure 6-10: SLA Violation Flow

6.3.4 License Terms

If a product order has license terms associated with it then a LicenseTerms contract state (governed by a LicenseTerms contract) will be published to the ledger in order to track the lifecycle of any licensing actions. The below figure illustrates the contract state object and associated flows for state transitions:

Table 6-15: License Terms Information Model

Parameter	Туре	Description				
identifier	Unique	A Corda identifier made up of a Corda specific UUID and an "external id" ->				
	Identifier	the DID of the offer				
productOrderRef	Static Pointer	A pointer to the ledger state of the product order to which the violation				
		relates				
productOfferId	String	DID of the offer to which these license terms relate				
type	Enum	The type of license				
		Example: SUB LIMIT PAYG				
amountLimit	Integer	The max instances/users etc permitted				
durationLimit	Duration	An optional duration for the license				
current	Integer	A current record of provisioned instances/users				
lastUsageCalculation	Duration	Period usage was last calculated over				
amountTypeEnum	Enum	The type of unit to which the current and amountLimit fields relate				
		Example: USERS INSTANCES				

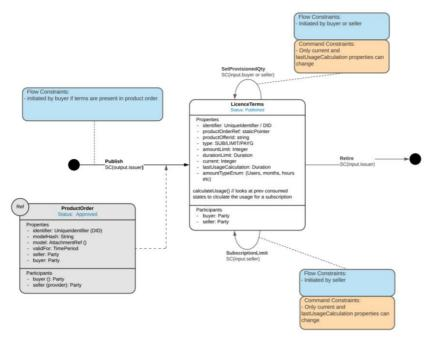


Figure 6-11: contract state object and associated flows

7 Conclusions

This report provides a detailed architecture for the 5GZORRO data-driven solution for DLT and distributed intelligent resource discovery and management. Specifically, this deliverable describes the Marketplace, the Governance and the Cross-domain Analytics & Intelligence for AlOps. This report describes the key interactions of their constituent modules to implement the envisaged Zero-Touch SLA Smart Contract, resource discovery, allocation and provisioning services offered by 5GZORRO platform.

The architecture presented in this document is based on deliverable D2.2, where the 5GZORRO high-level reference architecture was introduced. In this document we go to the next level of detail, beyond D2.2, to specify the 5GZORRO components.

The outputs of this deliverable will serve as input for the implementation work that will be carried out in deliverables D3.2 (*Prototypes of evolved 5G Service layer solutions*) and D4.3 (*Final prototype of Zero Touch Service Management with Security and Trust*), as well as WP5 (*Validation through Use Cases*).

7.1 Deliverable contribution to 5GZORRO objectives and KPIs

We summarize in this section how our various objectives are met by the design discussed in this document. Each objective is expanded out into its sub-objectives, and we point to the sections in the document that address the issue in the sub-objective.

Table 7-1: D3.1 contribution to 5GZORRO objectives and KPIs.

OBJECTIVE	Target KPIs	Applicable Design Artifact
OBJ-1. Define a system level architecture combining zero-touch automation solutions and distributed	 Support actual distributed multi-party service and business configurations (KPI target: more than 3 providers/operators of virtualized resources or services for spectrum, radio/edge/core compute & network). 	3.3 Legal Prose Management, 5.4 Intelligent SLA Monitoring and Breach
ledger technologies to enable a secure, flexible and multi-stakeholder combination and composition of resources and services in 5G networks.	 Inject and process operational service data (configurations and runtime monitoring and logging) into a multi-party 5G Operational Data Lake (KPI target: at least 10 heterogeneous and diverse operational data sets streamed into 5G Operational Data Lake from various data sources, at least one per provider/operator). 	5.1 Baseline Data Lake Platform, 5.2 Service & Resource Monitoring, 5.3 Monitoring Data Aggregator, 5.4 Intelligent SLA Monitoring and Breach
	 Expose open APIs to application layer for processing operational data for analytical processes, which discover and "inventorize" various types of resources (KPI target: all external 5GZORRO APIs are exposed via open and public specifications). 	5.5 Smart Resource and Service Discovery application
	 Automate the overall service lifecycle management with seamless use of heterogeneous virtualization platforms (i.e., VMs and containers, interconnected with various levels and forms of service meshes) across different providers (KPI target: completion of end-to-end provisioning in less than 5 mins, service deletion in less than 1 min). 	D4.1
	 Support a real-time market for dynamic spectrum allocation allowing business agents to trade on spectrum allocations in space and time (KPI target: Time from transaction to spectrum availability in less than 10 minutes; support of 5GNR, LTE and WiFi technologies). 	3.2 Identity and Permissions Manager, 4.1 Resource and Service Offer Catalogue
OBJ-2. Design and prototype a security and trust framework, integrated with 5G service management platforms, to demonstrate Zero-Day trust establishment in distributed multi-	 Provide mechanisms for zero touch trust automation in multi-domain scenarios on top of a 5G service management framework (KPI target: to cover up to 4 different stakeholders as part of the automated trust establishment process and to enable its automatic renegotiation when a stakeholder is joining or leaving the trust link). 	2.1 DLT for Smart Contracts and Resource offering, 02.2 DLT for distributed identities, 3.1 DLT Governance Manager, 3.2 Identity and Permissions Manager
stakeholder environments and automated security management to ensure trusted and secure execution	 Enhance a 5G service management framework enabling the detection of security vulnerabilities and compromises and the provision of a set of potential countermeasures to mitigate them using a zero-touch approach (KPI target: identifying 6 different types of common attacks to software 	D4.1

OBJECTIVE	Target KPIs	Applicable Design Artifact
of offloaded workloads across domains in 5G networks	infrastructures and provide a complete set of countermeasures -filter traffic, divert it to a honeynet, send an alert to the system admin, etc for each of them).	
	• Support the integration of zero trust hardware platforms (TEE - Trusted Execution Environments) as a root of trust for the monitoring of information and the establishment of end-to-end secure communications enabling critical workloads to go across different tenants and different stakeholders (KPI target: research on the integration evolution of three TEE platformsone provided by a project partner and two other commercial ones to support a fast and secure establishment of end-to-end cross-slice communications for critical workloads).	D4.1
OBJ-3. Define a Smart Contract ecosystem anchored on a native distributed ledger to allow commercial and technical data provided by 3rd-party users to be standardised and mapped into Smart Contracts, which can be initiated "at will" between multiple untrusted	 Ability for untrusted parties to negotiate, set-up and operate a new technical/commercial relationship via a Smart Contract for 3rd-party resource leasing/allocation with associated SLA (KPI target: Smart Contract for 3 or more untrusted parties). 	2.1 DLT for Smart Contracts and Resource offering, 3.3 Legal Prose Management, 4.1 Resource and Service Offer Catalogue, 4.2 Smart Contracts Lifecycle Manager, 5.4 Intelligent SLA Monitoring and Breach
parties.	 Availability of an Oracle data layer to enable external data sources, processing and results to be requested by SLA smart contracts (KPI target: Oracle data layer accessed by 3 or more parties). 	2.1.2 Oracles
	 Enable off-chain processing of transactions through payment channels using smart contract in order to enable faster and cheaper transactions compared to on-chain (KPI target: Twice the number of transactions performed over on- chain). 	Part of the Smart Contract DLT capabilities 2.1.2
OBJ-4. Define solutions for secure, automated and intelligent resource discovery, brokerage and selection, operation with SLA to facilitate workload offloading to 3rd-party	 Automatically discover and "inventorize" various types of resources (i.e., compute, storage, network at core, edge, far-edge), spectrum and services capabilities from different domains and service providers (KPI target: distribution of resource updates and discovery in less than 10 mins). 	4.1 Resource and Service Offer Catalogue, 4.2 Smart Contracts Lifecycle Manager, 5.5 Smart Resource and Service Discovery application
resources supporting pervasive computing across multiple 5G domains.	 Implement/correlate technical service configurations and SLA monitoring interactions between multiple parties (KPI target: SLA measurements and validation from at least 3 operators involved in a multi-party service chain). 	5.4 Intelligent SLA Monitoring and Breach

OBJECTIVE	Target KPIs	Applicable Design Artifact
	• Support intent-based API to guide the AI-driven resource discovery system (KPI target: open 5GZORRO API specification for resource discovery).	5.5 Smart Resource and Service Discovery application
OBJ-5. Define and prototype a secure shared spectrum market to enable real-time trading of spectrum	• Time to process and enforce new spectrum transactions (i.e., from the moment the transaction is settled until the spectrum becomes available) (KPI target: Complete new spectrum transactions in less than 10 minutes).	2.1N/A
allocations between parties that do not have a pre-established trust relationship.	 Number of transactions per second handled by the market, which will determine the volume of spectrum transactions processed by the market (KPI target: 20 transactions/second). 	N/A
	 The authenticity of the market agents, preventing double spending that would allow an agent to trade spectrum rights that it does not own (no explicit KPI target: verification of the built-in property of Blockchains). 	3.1 DLT Governance Manager, 3.2 Identity and Permissions Manager, 4.1 Resource and Service Offer Catalogue
	 Linkability between market agents and their associated radio access points, which will allow to provide the appropriate spectrum rights to each access point (KPI target: <10M cell towers should be linkable by the system, which is a reasonable EU nation-wide deployment). 	N/A
	 Ability to enforce the settled spectrum rights and obligations, which will build on lightweight Trusted Execution Environments (TEE) embedded in the radio access points to ensure that the reported spectrum measurements are faithful, and the spectrum allocations settled in the market are enforced (KPI target: Be able to detect spoofing attacks where a base station uses an allocation not authorized by the market). 	D4.1
	 Agnostic support of various radio technologies, to ensure that the market will work regardless of the considered radio technology (KPI target: 5GNR, LTE and WiFi will be supported). 	N/A
OBJ-6. Realize a cloud-friendly network software licensing framework for location independent	 Enable the creation of license agreement templates associated to VNF/NS instances (KPI target: create templates attached to eContract detailing name, context, license conditions, negotiation goal and constraints). 	3.3 Legal Prose Management
network appliances execution.	 Generate vendor independent license token to manage location independent VNFs from 3rd party edge to core datacenter (KPI target: license service creates generic tokens to latter run any vendor VNF across at least 2 network segments). 	D4.1

5GZORRO Grant Agreement No. 871533

Deliverable D3.1 – version 1.9

OBJECTIVE	Target KPIs	Applicable Design Artifact
	• Instantiate Network Services with VNFs from diverse providers (KPI target:	D4.1
	use eContract to include VNF licensed by at least 3 different providers).	
OBJ-7. Validate the 5GZORRO zero-	No specific target to be covered by architecture design	N/A
touch automation, security and trust		
in relevant use cases for the		
implementation of Smart Contracts		
for Ubiquitous		
Computing/Connectivity, Dynamic		
Spectrum Allocation, and Pervasive		
virtual CDN services over 3rd-party		
edge resources.		
OBJ-8. Ensure the long-term success	No specific target to be covered by architecture design	
of the project through		
standardization and dissemination in		
scientific, industrial, and commercial		
fora, and by contributing to relevant		
open-source communities & SDOs		
also exploring synergies with other		
EU initiatives and projects.		

8 Appendix: Examples of offer types Information Elements

This section introduces some examples of Information Models for specific types of product offers. The product offers analysed in the next paragraphs are offers for spectrum, cloud, RAN and VNF/CNF resources as well as for network slice and services. These Information Models are based on the general resource and service models illustrated in Section 6.2 and the product offer model explained in Section 6.3.1.

8.1 Information model for Spectrum product offers

The spectrum offer information model is used to indicate the characteristics, such as physical frequency and geographical location, of a licensed spectrum product offering.

Table 8-1: Spectrum Product Offering Information Model

Par	ameter	Туре	Description	Example
id		String	Unique identifier for the spectrum	"BCNxx77"
			product offering in the Catalogue	
hre	f	DID	Distributed identifier of the spectrum	
			product offering	
nar	ne	String	A name given to the spectrum product	"BCNxx77"
			offering	
des	cription	String	A string to describe the spectrum product	"A xx MHz
			offering	spectrum
				resource in
				band 77 in
				Barcelona"
val	idFor	Time Period [9]		
	startDateTime	String	The time instant the spectrum offering	"2020-08-
			starts	23T00:00"
	endDateTime	String	The time instant the spectrum offering	"2021-07-
			expires	22T23:59"
last	:Update	String	The last time the spectrum offering was	"2020-08-
			updated	22T10:00"
life	cycleStatus	String	Used to indicate the current lifecycle	"Active"
			status (e.g., Active, inactive)	
pla	ce	List of	A list of place references to	
		GeographicLocation	GeographicLocation objects indicating	
		objects [16]	where the spectrum resource is being sold	
	id	String	An id for the geographical location	
	href	String	Reference to the GeographicLocation	
Ī	name	String	A human-readable description of the	"Barcelona"
			GeographicLocation	
serviceLevelAgreement Object		Object	A reference to the SLA descriptor for	
			Spectrum Products (see Table 8-3)	
	id	String	An id for the SLA	
	href	String	Reference to the SLA	

	name	String	A human-reading description of the SLA	"Spectrum SLA by Telefónica of
				Spain"
re	sourceCandidate	Object	Reference to the spectrum resource	
			candidate in the catalogue (the spectrum	
			resource in TM Forum format)	
	id	String	The id of the spectrum resource candidate	
	href	String	DID of the spectrum resource candidate	
	name	String	A human-readable description of the spectrum resource candidate	
ca	tegory			
	name	String	The type of resource	"Spectrum"
pr	oductOfferingTerm	List of objects	A condition under which a ProductOffering is made available to Customers. For instance, a productOffering can be offered with multiple commitment periods	
	name	String	A human-readable name for the spectrum product offering term	
	description	String	A description of the spectrum product offering term	
	duration	Quantity [9] (one object)		
	amount	Integer	The number of units of the time duration	1
	units	String	Time units, e.g., Days, Weeks, Months, Years, etc	"Month"
	validFor	Time Period [9]		
	startDateTime	String	The time instant this spectrum offering term starts	"2020-08- 23T00:00"
	endDateTime	String	The time instant this spectrum offering term expires	"2021-07- 22T23:59"
pr	oductOfferingPrice	List of objects	The price that is asked for the spectrum product offering	
	id	String	The id of the spectrum product offering price	
	href String		The reference for the spectrum product offering price	
	name	String	A human-readable name for the spectrum product offering price	

The spectrum offer is modelled for a specific number of geographic locations. Based on [16], Table 8-2shows the information model used to describe a geographic location. A Geographic Location is a point, a surface or a volume defined by a group of geographic point(s). These points must be associated with a certain level of accuracy and a spatial reference.

Table 8-2: GeographicLocation Information Model

Parameter	Туре	Description	Example
id	String	Unique identifier of the geographic "8980"	
		location in the Catalogue	
href	DID	Distributed identifier of the spectrum	
		product offering	
name	String	A name given to the geographical	"Barcelona"
		location	

geometryType	String	Type of the geographic location - one	"Polygon"
		of: point, line, graph, ring polygon	
accuracy	String	Accuracy of the coordinate specified ""	
spatialRef	String	Geocoding referential "WGS84"	
geometry	eometry List of GeoPoints List of Geographical Points o		
		GeoPoints. A GeoPoint defines a	
		geographic point through coordinates	
X	String	x coordinate (usually latitude) "1.4309	
у	String	y coordinate (usually longitude) "43.5972	
Z	String	z coordinate (usually elevation) ""	

The approved SLA is described in terms of SLA rules which contains the metrics, their related values or range, thresholds, valid period or date, consequences in case of violation of any clause of the SLA. It is also assumed that all the metrics are the existing ones which are stored in the 5GZORRO's "Metrics Library" with their attached references. Besides, each metric is attached to a given Product in the Catalogue with a dedicated reference (DID).

Table 8-3: Spectrum Product Service Level Agreement Information Model

Parameter Type Description		Description	Example	
id	String	Unique identifier of the SLA		
name	String	Name of the SLA	"Spectrum SLA"	
description String		Description of the SLA	"The spectrum SLA provided by Telefónica of Spain and the Spanish National Regulator"	
validityPeriod	Time Period	The period when the clauses of the SLA are applicable		
startTime	String	Date/Time of the beginning of the validityPeriod	"2020-08-23T00:00"	
endTime	String	Date/Time of the end of the validityPeriod	"2021-07-22T23:59"	
template		SLA template characteristics		
name	String	Name of the template		
href	String	Reference of the template		
description	String	Description of the template		
relatedParty		Parties engaged in the SLA (Regulator, Spectrum Resource Provider)		
role	String	Role attached to each party	"Regulator"	
href	String	DID of the party		
state String		SLA state		
approved	Boolean	Boolean Indicates if SLA is approved (true) or not t (false)		
rule		Common pattern or Template of SLA parameter		
id	String	Unique identifier of the metric		
metric	String	Reference of metric stored in the Service Provider "metrics library," which might include, but not limited to, transmission power, interference level, radio coverage, 5G security,	"Transmission power"	
unit	String	Unit of measure of metric "dBm"		
referenceValue	String	Reference value of the metric "23"		
operator	String	Operator used when calculating the rule	un	
tolerance	String	Allowable variation of the metric	+0%	

consequence	String	Defines the action to take as a result of a	Hlink to the contract
		threshold crossing	specifying the action
			(SLA Violation rule?)

Table 8-4: Spectrum Product Offering Price Information Model

Parameter	Туре	Description	Example
id	String	Id of the spectrum product offering price	
	Chaire	•	Constant Official Date 1
name	String	A name given to the spectrum	SpectrumOfferingPrice1
desertation	Chaire	product offering price	((This position of a position when
description	String	A description of the spectrum	"This pricing describes the
		product offering price	recurring charging for a
			spectrum resource"
validFor	Time		
1	Period [9]		"
startDateTime	String	The time instant the spectrum	"2020-08-23T00:00"
		product offering price starts	
endDateTime	String	The time instant the spectrum	"2021-07-22T23:59"
		product offering price expires	4-
priceType	String	Describes the price: recurring,	"Recurring"
-		discount, allowance	
recurringChargePeriodType	String	The period of the recurring	12
		charge (e.g., 1)	
recurringChargePeriodLength	Integer	The period to repeat the	"Month"
		charging of the price. Possible	
		values are Day, Week, Month,	
		Year, Hour, Minute, Never, etc.	
percentage	Integer	Discount on the price value	0
price	Quantity		
unit	String	The price currency, e.g., "EUR."	"EUR"
		(ISO4217 norm uses 3 letters to	
		define the currency).	
amount	Float	A positive value determining the	"10,000"
		amount of money	
productOfferingTerm	List of	A list of conditions under which a	
	objects	ProductOfferingPrice is made	
	,	available	
name	String	Name of the	
		productOfferingTerm	
description	String	Description of the	"The Spectrum Offering
		productOfferingTerm	price will be available until
		- Freezestering	duration"
duration	Quantity	Duration of the	
	Qua,	productOfferingTerm	
amount	Integer	The number of units of the	"1"
	ce	duration of the	-
		productOfferingTerm	
units	String	Time units, e.g., Days, Weeks,	"Week"
units	Julig	Months, Years, etc	VVCCN
validFor	Time	The period for which the	
vallaroi	_	•	
atom Data Time	Period [9]	productOfferingTerm is valid	2020_00_22T00_00
startDateTime	String	The time instant this spectrum	"2020-08-23T00:00"
		product offering price starts	

endDateTime	String	The time instant this spectrum product offering price expires	"2021-07-22T23:59"
pricingLogicAlgorithm			
id	String	Unique id of the PricingLogicAlgorithm	
href	String	Hyperlink reference of this PricingLogicAlgorithm	
name	String	Name given to the PricingLogicAlgorithm	
description	String	Description of the PricingLogicAlgorithm	
plaSpecId	String	Id of corresponding PricingLogicAlgorithm specification	
validFor	Time Period [9]	The period for which the PricingLogicAlgorithm is valid.	
startDateTime	String	The time instant the PricingLogicAlgorithm starts	
endDateTime	String	The time instant the PricingLogicAlgorithm expires	
ax			
taxAmount	Quantity	Amount of tax expressed in the given currency	
unit	String	The tax currency. ISO4217 norm uses 3 letters (EUR)	"EUR"
value	Float	Numeric value	1,000
taxCategory	String	Tax category. E.g., VAT	"VAT"
taxRate Integer		Applied rate of the tax	10

Table 8-5: Spectrum resource ResourceCandidate Information Model

Parameter	Туре		Des	cription				
id	String		Unio	que identifier i	n the c	atalogue	9	
href	DID		Dist	ributed identif	ier of t	he spect	rum resource	candidate
name	String		A na	ame given to th	ne spec	trum re	source candida	ate
resourceSpecification	A list	of	Α	reference	to	the	spectrum	resource
	ResourceSpecificationRef		Res	ourceSpecifica	tion (se	ee Table	8-6)	
	[9] elements							

Table 8-6: Spectrum resource ResourceSpecification Information Model

Parameter	Туре	Description
href	DID	Distributed identifier of the spectrum resource
		specification
name	String	The name of the spectrum resource specification
resourceSpecCharacteristic	List of	Description of the spectrum resource, starting
	ResourceSpecCharacteristic	with the operation mode of the spectrum (TDD or
	[9]	FDD) in Table 8-7, then followed by the start
		(Table 8-8) and end (Table 8-9) downlink (DL)
		frequencies, and, finally, the start (Table 8-10) and
		end (Table 8-11) uplink (UL) frequencies. If the
		spectrum resource is in TDD mode, DL and UL start

frequency values must be the same, and the same
reasoning applies to the end frequency values. If
FDD operation, DL and UL bands cannot overlap.

Table 8-7: Spectrum operation mode ResourceSpecCharacterstic Information Model

Parameter	Туре	Description	
name	String	operationMode	
description	String	The operation mode of the spectrum. The accepted values at "TDD" or "FDD"	
configurable Boolean		False	
validFor Time Period		Date of expiration of the current description	
	[9]		
isUnique Boolean		True	
resourceSpecCharacteristicValue 1 object		Spectrum operation modality object	
valueType	String	String	
value	String	"TDD" or "FDD"	

Table 8-8: Start DL frequency ResourceSpecCharacterstic Information Model

Parameter	Туре	Description
name	String	startFreqDl
description	String	The start DL frequency of the spectrum resource
configurable	Boolean	False
validFor	Time Period [9]	Date of expiration of the current description
isUnique	Boolean	True
resourceSpecCharacteristicValue	1 object	
valueType	String	Numeric
<i>value</i> Float		A central frequency value
unitOfMeasure	String	Megahertz [MHz]

Table 8-9: End DL frequency ResourceSpecCharacterstic Information Model

Parameter	Туре	Description
name	String	endFreqDI
description String		The end DL frequency of the spectrum resource
configurable	Boolean	False
validFor Time Period [9] Da		Date of expiration of the current description
isUnique	Boolean	True
resourceSpecCharacteristicValue	1 object	
valueType	String	Numeric
value	Float	A central frequency value
unitOfMeasure String Megaho		Megahertz [MHz]

Table 8-10: Start UL frequency ResourceSpecCharacterstic Information Model

Parameter	Туре	Description
name	String	startFreqUI
description	String	The start UL frequency of the spectrum resource
configurable	Boolean	False
validFor	Time Period [9]	Date of expiration of the current description
isUnique	Boolean	True
resourceSpecCharacteristicValue	1 object	

valueType	String	Numeric
value	Float	A central frequency value
unitOfMeasure	String	Megahertz [MHz]

Table 8-11: End UL frequency ResourceSpecCharacterstic Information Model

Parameter	Туре	Description
name	String	endFreqUI
description	String	The end UL frequency of the spectrum resource
configurable	Boolean	False
validFor	Time Period [9]	Date of expiration of the current description
isUnique	Boolean	True
resourceSpecCharacteristicValue	1 object	
valueType	String	Numeric
value	Float	A central frequency value
unitOfMeasure	String	Megahertz [MHz]

8.2 Information model for Cloud product offers

This section analyses the cloud product offer information model that is used in the 5GZORRO Marketplace to describe the elements that compose the product to trade with. In Table 8-12 the fields that compose the cloud product are depicted.

Table 8-12: Cloud Product Offering Information Model

Parameter	Туре	Description	Example
id	String	Unique identifier for the cloud	
		product offering in the	
		Catalogue	
href	DID	Distributed identifier of the	
		cloud product offering	
name	String	A name given to the cloud	
		product offering	
description	String	A name to describe the cloud	Cloud resources
		product offering	description
validFor	Time Period [9]		
startDateTime	String	The time instant the cloud	"2020-08-
		offering starts	23T00:00"
endDateTime	String	The time instant the cloud	"2021-07-
		offering expires	22T23:59"
resourceSpecification	ResourceSpecificationRef	A reference to the cloud	
	[9]	resource ResourceSpecification	
		(see Table 6-5)	

8.3 Information model for RAN product offers

The RAN product offer information element is used to indicate the RAN infrastructure elements the RAN infrastructure provider is sharing in the 5GZORRO architecture.

Table 8-13: RAN Product Offering Information Model

Parameter	Туре	Description	Example
id	String	Unique identifier for the RAN	
		product offering in the Catalogue	
href	DID	Distributed identifier of the RAN	
		product offering	
name	String	A name given to the RAN product	
		offering	
description	String	A name to describe the RAN	"A RAN product
		product offering	offering "
validFor	Time Period [9]		
startDateTime	String	The time instant the RAN offering	"2020-08-
		starts	23T00:00"
endDateTime	String	The time instant the RAN offering	"2021-07-
		expires	22T23:59"
lastUpdate	String	The last time the RAN offering was	
		updated	
lifecycleStatus	String	Used to indicate the current	"Active"
		lifecycle status (e.g., Active,	
		inactive)	
place	List of	A list of place references to	
	GeographicalAddress	GeographicAddress objects	
	objects [17]	indicating where the RAN resource	
		is being sold	
id	String	An id for the geographical location	
href	String	Reference to the	
		GeographicAddress	
name	String	A human-readable description of	"Barcelona"
		the Geographical Address	
serviceLevelAgreement	Object	A reference to the SLA descriptor.	
		The SLA information model for	
		RAN products is given in Table 8-15	
id	String	An id for the SLA	
href	String	Reference to the SLA	
name	String	A human-reading description of	"Telefónica SLA"
		the SLA	
category			
name	String	The type of resource	"RAN"
productOfferingTerm	List of objects	A condition under which a	
		ProductOffering is made available	
		to Customers. For instance, a	
		productOffering can be offered	
		with multiple commitment periods	
name	String	A human-readable name for the	"RAN-BCN"
		RAN product offering term	
description	String	A description of the RAN product	"Telefónica's RAN
		offering term	resources in
			Barcelona"

amount	Integer	The number of units of the time duration	"1"
units	String	Time units, e.g., Days, Weeks, Months, Years, etc	"Year"
validFor	Time Period [9]		
startDateTime	String	The time instant this RAN offering term starts	"2017-08- 23T00:00"
endDateTime	String	The time instant this RAN offering term expires	"2018-08- 23T00:00"
productOfferingPrice	List of objects	The price that is asked for the RAN product offering	
id	String	The id of the RAN product offering price	
href	String	The reference for the RAN product offering price	
name	String	A human-readable name for the RAN product offering price	"RAN offering in Barcelona"

Typically, the RAN infrastructure is composed of physical (non-virtual) resources that are deployed somewhere. For this reason, the RAN offer shall include information describing the precise location of each RAN resource of the RAN offer. This location information becomes essential when selecting the right RAN resources for a service aiming at covering a specific geographic area. The RAN resource location information consists of an address and, optionally, the geographic coordinates, as specified by the TMForum in its Address Information Model [17]. Table 8-14 contains the different fields in the Address Information Model.

Table 8-14: Address Information Model [17]

Parameter	Туре	Description	Example
id	String	Unique identifier of the geographic location in the Catalogue	"8980"
streetNr	Integer	Number identifying a specific property on a public street. It may be combined with streetNrLast for ranged addresses	71
streetNrSuffix	String	The first street number suffix	un
streetNrLast	Integer	Last number in a range of street numbers allocated to a property	un
streetNrLastSuffix	String	Last street number suffix for a ranged address	un
streetName	String	Name of the street or other street type	"Rambla del Poblenou"
streetType	String	Alley, avenue, boulevard, brae, crescent, drive, highway, lane, terrace, parade, place, tarn, way, wharf?	un
streetSuffix	String	A modifier denoting a relative direction	un
locality	String	"An area of defined or undefined boundaries within a local authority or other legislatively defined area, usually rural or semi rural in nature." [ANZLIC-STREET], or a suburb "a bounded locality within a city, town	"Poblenou"

		or shire principally of urban character " [ANZLIC-STREET]	
city	ity String City that the address is in		"Barcelona"
postcode	String	A descriptor for a postal delivery "08005 area, used to speed and simplify the delivery of mail	
stateOrProvince	String	The State or Province that the address is in	"Catalonia"
country	String	Country that the address is in	"Spain"
geoCode	Geographic coordinates	Geographic coordinates to point to the address	
latitude	String	Latitude	"1.430937"
longitude	String	Longitude	"43.597208"
geographicDatum	String	Geocoding referencial	"WGS84"

Table 8-15: RAN Product Service Level Agreement Information Model

Parameter	Туре	Description	Example
id	String	Unique identifier of the SLA	
name	String	Name of the SLA	
description	String	Description of the SLA	"SLA for Telefonica's RAN"
validityPeriod	String	The period when the clauses of the SLA	
		are applicable	
startTime	String	Date/Time of the beginning of the	"2020-08-23T00:00"
		validityPeriod	
endTime	String	Date/Time of the end of the validityPeriod	"2021-07-22T23:59"
template		SLA template characteristics	
name	String	Name of the template	
href	String	Reference of the template	
description	String	Description of the template	
relatedParty		Parties engaged in the SLA (RAN	
		Resource Provider, RAN Resource	
		Consumer)	
role	String	Role attached to each party	"RAN Resource Provider"
href	String	DID of the party	
state	String	SLA state	
approved	Boolean	Indicates if SLA is approved (true) or not (false)	true
rule		Common pattern or Template of SLA	
		parameter	
id	String	Unique identifier of the metric	
metric	String	Reference of metric stored in the	"Transmission power"
		Service Provider "metrics library"	
unit	String	Unit of measure of metric	"dBm"
referenceValue	String	Reference value of the metric	"23"
operator	String	Operator used when calculating the rule	un
tolerance	String	Allowable variation of the metric	+0%
consequence	String	Defines the action to take as a result of a threshold crossing	Hlink to the contract specifying the action (SLA Violation rule?)

Table 8-16: RAN Product Offering Price Information Model

Parameter	Туре	Description	Example
id	String	Id of the RAN product offering price	
href	String	Distributed identifier of the RAN	
	_	product offering price	
name	String	A name given to the RAN product	
		offering price	
description	String	A description of the RAN product	
·		offering price	
validFor	Time Period		
	[9]		
startDateTime	String	The time instant the RAN product	"2017-08-23T00:00"
		offering price starts	
endDateTime	String	The time instant the RAN product	"2017-08-29T00:00"
		offering price expires	
priceType	String	Describes the price: recurring,	"Recurring"
,,,		discount, allowance	
recurringChargePeriodType	Integer	The period of the recurring charge	"1"
0 - 0		(e.g., 1)	
recurringChargePeriodLength	String	The period to repeat the charging of	"Month"
		the price. Possible values are Day,	
		Week, Month, Year, Hour, Minute,	
		Never, etc.	
lastUpdate	String	The last time the RAN product	"2017-08-23T00:00"
	- T	offering price was updated	
lifecycleStatus	String	Used to indicate the current	"Active"
mecyclestatas	361116	lifecycle status (e.g., Active,	rictive
		Inactive)	
isBundle	Boolean	It denotes if the RAN product	false
isbanaic	Boolean	offering represents a single	Taise
		productOffering (false), or a bundle	
		of productOfferings (true)	
percentage	Integer	Discount on the price value	"0"
price	Quantity	Discount on the price value	0
unit	String	The price currency (ISO4217 norm	"EUR"
umt	String	uses 3 letters to define the	EUK
		currency)	
amount	Float	A positive value determining the	100.0
umount	rioat	amount of money	100.0
productOfferingTerm	List of	A list of conditions under which a	
productoriering term	objects	ProductOfferingPrice is made	
	objects	available	
name	String	Name of the productOfferingTerm	
description		Description of the	
иезсприон	String	productOfferingTerm	
d	Ourantitu.		
duration	Quantity	Duration of the	
	Late	productOfferingTerm	
amount	Integer	The number of units of the duration	1
+		of the productOfferingTerm	<i>(6.</i>)
units	String	Time units, e.g., Days, Weeks,	"Year"
		Months, Years, etc	
validFor	Time Period	The period for which the	
	[9]	productOfferingTerm is valid	
startDateTime	String	The time instant this RAN product	"2017-08-23T00:00"
		offering price starts	

endDateTime	String	The time instant this RAN product offering price expires	"2018-08-23T00:00"
pricingLogicAlgorithm			
id	String	Unique id of the PricingLogicAlgorithm	
href	String	Hyperlink reference of this PricingLogicAlgorithm	
name	String	Name given to the PricingLogicAlgorithm	
description	String	Description of the PricingLogicAlgorithm	
plaSpecId	String	Id of corresponding PricingLogicAlgorithm specification	
validFor	Time Period [9]	The period for which the PricingLogicAlgorithm is valid.	
startDateTime	String	The time instant the PricingLogicAlgorithm starts	
endDateTime	String	The time instant the PricingLogicAlgorithm expires	
ax			
taxAmount	Quantity	Amount of tax expressed in the given currency	
unit	String	The tax currency. ISO4217 norm uses 3 letters	"EUR"
value	Float	Numeric value	10.0
taxCategory String		Tax category. E.g., VAT	"VAT"
taxRate	Integer	Applied rate of the tax	10

Table 8-17: RAN Product Specification Information Model

Parameter	Туре	Description	Example
id	String	Unique identifier for the RAN product specification in the catalogue	
href	String Distributed identifier of the RAN product specification		
name	String	A name given to the RAN product specification	"RAN product xx"
description	String	A name to describe the RAN product specification	"A RAN Product Specification"
isBundle	Boolean	It determines whether the RAN productSpecification represents a single productSpecification (false), or a bundle of productSpecifications (true)	false
lastUpdate	String	The last time the RAN product specification was updated	"2017-08- 23T00:00"
lifecycleStatus	String	Used to indicate the current lifecycle status (e.g., Active, inactive)	"Active"
validFor	Time Period [9]		
startDateTime	String	The time instant the RAN product specification starts	"2017-08- 23T00:00"
endDateTime	String	The time instant the RAN product specification expires	"2018-08- 23T00:00"
relatedParty	Object		

id	String	Id of the related party	
href	DID	DID of the related party	
role	String	The role of the offering related party	"RAN provider"
name	String	The name of the stakeholder providing	"Telefónica of
		the RAN offer	Spain"
resourceSpecification	A list of ResourceSpecificatio	A reference to the RAN resource ResourceSpecification references (see	
	nRef elements [9]	Table 8-18)	
	I to the state of	A list of ships defining the DAN MILL	
productSpecCharacteristic List of objects		A list of objects defining the RAN. Will match the RAN resourceCandidateSpecCharacteristics in Table 8-18	

Table 8-18: RAN resource ResourceSpecification Information Model

Parameter	Туре	Description	Example
href	DID	Distributed identifier of the RAN	
		resource specification	
name	String	The name of the RAN resource	"A Telefonica
		specification	RAN Resource"
resourceSpecCharacteristic	List of	Description of the RAN resource key	
	ResourceSpecCharact	features that are relevant for the	
	eristic [9]	definition of the applicable RAN range,	
		i.e., pairs of central frequency and	
		bandwidth Information Models (see	
		Table 8-19 and Table 8-20)	

Table 8-19: Operation band ResourceSpecCharacteristic Information Model

Parameter	Туре	Description	Example
name	String	operationBand	"n78"
description	String	In case of a cellular base station or Wi-Fi access point, the supported operation band (3GPP) or channel (Wi-Fi). Will contain as many values as supported	Operation in NR band 78
configurable	Boolean	Denotes whether the operation band is configurable or not. By default, the modification of the operation band is not permitted	false
validFor	Time period [9]	Date of expiration of the current description	
isUnique	Boolean	Denotes whether multiple Operation band ResourceSpecCharacterstic referred to the same RAN resource can have the same value (false) or not (true)	true
resourceSpecCharacteristicValue	List of objects	A list of operation band values	
valueType	String	The value type	"Numeric"
value	Integer	The band/channel number	"78"
unitOfMeasure	String	Integer	un

Table 8-20: Quota ResourceSpecCharacterstic Information Model

Parameter	Туре	Description	Example
name	String	quota	
description	String	The percentage of the passive resources shared (e.g., backhaul link capacity, baseband processing capacity, etc.)	"Processing capacity"
configurable	Boolean	Denotes whether the quota is configurable or not. The purchase might be smaller than the quota (maximum value)	true
validFor	Time period [9]	Date of expiration of the current quota description	
isUnique	Boolean	Denotes whether the quota value is unique or not	false
resourceSpecCharacteristicValue	List of objects	A list of quota values	
valueType	String	The type of the value	"Numeric"
value	Float	Quota value	20.0
unitOfMeasure	String	The unit of measure	"Percentage [%]"

8.4 Information model for VNF/CNF product offers

Table 8-21: VNF ResourceCandidate Information Model

Parameter	Туре	Description
id	String	Unique identifier in the catalogue
href	DID	Distributed identifier of the VNF resource candidate
name	String	A name given to the VNF resource candidate
resourceSpecification	ResourceSpecificationRef [9]	A reference to the VNF resource ResourceSpecification (see Table 8-22)

Table 8-22: VNF resource ResourceSpecification Information Model

Parameter	Туре	Description
href	DID	Distributed identifier of the VNF
		resource specification
name	String	The name of the VNF resource
		specification
resourceSpecCharacteristic	List of ResourceSpecCharacteristic [9]	Description of the VNF resource key
		features (see Tables Table 8-23
		through Table 8-35)

Table 8-23: vnfdld ResourceSpecCharacteristic Information Model

Parameter	Туре	Description
name	String	vnfdld
description	String	Unique identifier of the VNF Package that contains this VNFD
configurable	Boolean	true (any modification of the content of the VNFD or any other modification of the VNF Package shall result in a new VNFD Identifier)
validFor	Time period [9]	Date of expiration of the current description
isUnique	Boolean	true
resourceSpecCharacteristicValue		One object that represent the identifier
valueType	String	UUID
value	String	Identifier

Table 8-24: vnfProvider ResourceSpecCharacteristic Information Model

Parameter	Туре	Description
name	String	vnfProvider
description	String	Provider of the VNF and of the VNFD
configurable	Boolean	false
validFor	Time period [9]	Date of expiration of the current vnfProvider
isUnique	Boolean	true
resourceSpecCharacteristicValue		One object that represent the provider
valueType	String	String
value	String	Provider's name

Table 8-25: vnfProductName ResourceSpecCharacteristic Information Model

Parameter	Туре	Description
name	String	vnfProductName
description	String	Name to identify the VNF Product
configurable	Boolean	false (Invariant for the VNF Product lifetime)
validFor	Time period [9]	Date of expiration of the current vnfProductName
isUnique	Boolean	false
resourceSpecCharacteristicValue		One object that represent the VNF product name
valueType	String	String
value	String	VNF product name

Table 8-26: vnfSoftwareVersion ResourceSpecCharacteristic Information Model

Parameter	Туре	Description
name	String	vnfSoftwareVersion
description	String	Software version of the VNF
configurable	Boolean	true (This is changed when there is any change to the software that is included in the VNF Package)
validFor	Time period [9]	Date of expiration of the current vnfSoftwareVersion
isUnique	Boolean	false
resourceSpecCharacteristicValue		One object that represent the VNF software version
valueType	String	Version
value	String	Version of the VNF

Table 8-27: vnfdVersion ResourceSpecCharacteristic Information Model

Parameter	Туре	Description
name	String	vnfdVersion
description	String	Specifies the version of the VNFD
configurable	Boolean	false
validFor	Time period [9]	Date of expiration of the current vnfdVersion
isUnique	Boolean	false
resourceSpecCharacteristicValue		One object that represent the VNFD version
valueType	String	Version
value	String	Version of the VNFD

Table 8-28: vnfProductInfoName ResourceSpecCharacteristic Information Model

Parameter	Туре	Description
name	String	vnfProductInfoName
description	String	Human readable name for the VNF Product
configurable	Boolean	true (Can change during the VNF Product lifetime)
validFor	Time	Date of expiration of the current
	period [9]	vnfProductInfoName
isUnique	Boolean	false
resourceSpecCharacteristicValue		One object that represent the VNFD version
valueType	String	String
value	String	VNF product info name

Table 8-29: vnfProductInfoDescription ResourceSpecCharacteristic Information Model

Parameter	Туре	Description
name	String	vnfProductInfoDescription
description	String	Human readable description of the VNF Product
configurable	Boolean	true (Can change during the VNF Product lifetime)
validFor	Time period [9]	Date of expiration of the current vnfProductInfoDescription
isUnique	Boolean	false
resourceSpecCharacteristicValue		One object that represent the VNF product info description
valueType	String	String
value	String	VNF product info description

Table 8-30: vnfdRef ResourceSpecCharacteristic Information Model

Parameter	Туре	Description
name	String	vnfdRef
description	String	A reference to the VNF Descriptor
configurable	Boolean	false
validFor	Time period [9]	Date of expiration of the current vnfdRef
isUnique	Boolean	true
resourceSpecCharacteristicValue		One object that represent the reference to the
		VNF Descriptor
valueType	String	String
value	String	Reference to the VNF Descriptor

Table 8-31: localizationLanguage ResourceSpecCharacteristic Information Model

Parameter	Туре	Description
name	String	localizationLanguage
description	String	Information about localization languages of the
		VNF
configurable	Boolean	false
validFor	Time period [9]	Date of expiration of the current
		localizationLanguage
isUnique	Boolean	False
resourceSpecCharacteristicValue		A list of Strings that represents the localization
		languages of the VNF
valueType	String	String
value	String	Localization language of the VNF

Table 8-32: configurableProperties ResourceSpecCharacteristic Information Model

Parameter	Туре	Description
name	String	configurableProperties
description	String	Describes the configurable properties of the VNF
		(e.g., related to auto scaling and auto healing)
configurable	Boolean	false
validFor	Time period [9]	Date of expiration of the current
		configurableProperties
isUnique	Boolean	False

resourceSpecCharacteristicValue		A list of objects that represents the configurable
		properties of the VNF
valueType	String	ConfigurableProperty
value	Object	Property + Boolean

Table 8-33: cpuRequirements ResourceSpecCharacteristic Information Model

Parameter	Туре	Description
name	String	cpuRequirements
description	String	CPU requirements of the VM/ Virtualisation Container/OS Containers realizing this VNF (vdu)
configurable	Boolean	False
validFor	Time period [9]	Date of expiration of the current cpuRequirements
isUnique	Boolean	False
resourceSpecCharacteristicValue	List of Objects	A list of objects that represents the amount of CPU required based on the particular deployment modes
valueType	String	CpuRequirementsDeployBased
value	Object	Amount of CPU required + reference VDU/etc
unitOfMeasure	String	cpu_num * frequency [n * Ghz]

Table 8-34: memoryRequirements ResourceSpecCharacteristic Information Model

Parameter	Туре	Description
name	String	memoryRequirements
description	String	Memory requirements of the VM/ Virtualisation
		Container/OS Containers realizing this VNF (vdu)
configurable	Boolean	False
validFor	Time period	Date of expiration of the current
	[9]	memoryRequirements
isUnique	Boolean	False
resourceSpecCharacteristicValue		A list of objects that represents the amount of memory required based on the particular deployment modes
valueType	String	MemoryRequirementsDeployBased
value	Object	Amount of Memory required + reference VDU/etc.
unitOfMeasure	String	Memory size [GB]

Table 8-35: storageRequirements ResourceSpecCharacteristic Information Model

Parameter	Туре	Description
name	String	storageRequirements
description	String	Storage requirements of the VM/ Virtualisation Container/OS Containers realizing this VNF (vdu)
configurable	Boolean	False
validFor	Time period [9]	Date of expiration of the current storageRequirements
isUnique	Boolean	False
resourceSpecCharacteristicValue		A list of objects that represents the amount of storage required based on the particular deployment modes
valueType	String	StorageRequirementsDeployBased

8.5 Information models for Network Slice and Network Service product offers

These information models are based on work from the TMForum Information Framework. Following the TMForum service categories, network slices in 5GZORRO are mapped to Resource Facing Services (RFS) that reference to infrastructure resource objects (modelling compute or RAN elements) required to establish the considered network slice. Network services are abstracted as Customer Facing Services (CFS) that can be acquired and consumed by other 3rd party domains. These service entities are supported by RFS including network slices and VNF/CNF services.

Table 8-36 and Table 8-37 outline the main parameters of a network slice in the service catalogue, via the ServiceCandidate and the ServiceSpecificationIM, which is adopted as (reusable) core building block to assemble service catalogue and inventory entries in the 5GZORRO marketplace. Similarly, Table 8-38 and Table 8-39 depict the ServiceCandidate and the ServiceSpecification of network services, respectively.

Table 8-36: Network slice ServiceCandidate

Parameter	Туре	Description
id	String	Unique identifier in the catalogue (e.g., UUID)
href	DID	Distributed identifier of the network slice candidate
name	String	The name of the network slice candidate
resourceSpecification	ResourceSpecificationRef	A reference to the network slice ServiceSpecification

Table 8-37: Network slice ServiceSpecification Information Model

Parameter	Туре	Description
id	String	Unique Service Specification id in the catalogue
href	DID	Distributed identifier of the network slice specification
name	String	The name of the network slice specification
serviceSpecCharacteristic	List of ServiceSpecCharacteristic	Description of the network slice characteristics representing key features that are relevant for network services to be supported by the slice. Note that attributes here included (values, configurability, etc.) are inherited from the resource's specifications associated to the slice.

Table 8-38: Network service ServiceCandidate Information Model

Parameter	Туре	Description
id	String	Unique identifier in the catalogue
href	DID	Distributed identifier of the network service candidate
name	String	The name of the network service candidate
serviceSpecification	ServiceSpecificationRef	A reference to the network service ServiceSpecification

Table 8-39: Network service ServiceSpecification Information Model

Parameter	Туре	Description
id	String	Unique Service Specification id in the catalogue
href	DID	Distributed identifier of the network service specification
name	String	The name of the network service specification

serviceSpecCharacteristic	List of	Description of the network service characteristics
	ServiceSpecCharacteristic	representing key features that are relevant for
		customers obtaining this service via product offers.

By using the aforementioned service candidates and specifications, product offers are created to expose network slices and network services available for discovery and purchase in the 5GZORRO Marketplace. Relevant fields of the ProductOfferingInformation Model used for network slices and network services offers are shown in Table 8-40 and Table 8-41, respectively.

Table 8-40: Network slice ProductOffering information model

Parameter	Туре		Description
id	String		Unique internal id for the network slice offer in the
			catalogue
href	DID		Distributed identifier of the network slice offer
name	String		Name of the network slice offer
agreement	List of AgreementRef		Agreements of the network slice provider with network slice customers, for instance, service providers
place	List of PlacRef		Geographical places for which the network slice offer is valid
productOfferingPrice	List	of	Reference to the pricing models available for the network
	ProductOfferingPriceRef		slice offer.
serviceCandidate	ServiceCandidateRef		Reference to the network slice service candidate
productOfferingTerm	List	of	Business conditions for which the network slice offer is
	productOfferingTerm		valid
serviceLevelAgreement	List of SLA Ref		Service Level Agreements available for the network slice offer

Table 8-41: Network service ProductOffering information model

Parameter	Туре	Description
id	String	Unique internal id for the network service offer in the
		catalogue
href	DID	Distributed identifier of the network service offer
name	String	Name of the network service offer
agreement	List of AgreementRef	Agreements of the network service provider with network
		service customers
place	List of PlacRef	Geographical places for which the network service offer is
		valid
productOfferingPrice	List of	Reference to the pricing models available for the network
	ProductOfferingPriceRef	service product offer.
serviceCandidate	ServiceCandidateRef	Reference to the network service candidate
productOfferingTerm	List of productOfferingTerm	Business conditions for which the network service offer is
_		valid
serviceLevelAgreement	List of SLARef	Service Level Agreements available for the network
		service offer

8.6 Information models for data processed in the Data Lake

This section contains the information models passed to the Data Lake by various 5GZORRO components for storage and/or processing. These models represent the stakeholders that make use of the 5GZORRO applications but may also be specifications of products offered by the stakeholders of the platform, or informational data exchanged between components.

Table 8-42: SLA Breach Notification

Parameter	Туре	Description
slaID	String	Unique internal id of the SLA
transactionID	String	Unique id of the transaction
productID	String	Unique id of the service offered in the SLA
resourceID	String	Id of the resource as offered in the service
instanceID	String	Unique id of the instance where the service is offered
ruleID	String	String literal of the rule of the SLA
metric	String	URL of the rule
value	Number	Predicted value of the violation
datetimeViolation	Timestamp	Date when the violation will approximately take place
datetimePrediction	Timestamp	Date when the prediction was generated

The Breach Notification message is JSON formatted and contains the fields of the SLA it refers to. These are the transactionID, productID, resourceID, instanceID, ruleID and metric. These are complimented with the prediction value, as well as the date of the prediction and the date the prediction refers to. This message is not stored in the Data Lake as other information but rather pushed in a message queue located in the Data Lake

Table 8-43 shows the information related to the monitoring of a running VNF that can be collected and stored in the Data Lake.

Table 8-43: VNF Monitoring information

Parameter	Туре	Description
transactionID	String	Unique id of the transaction
productID	String	Unique id of the service offered in the SLA
resourceID	String	Id of the resource as offered in the service
instanceID	String	Unique id of the instance where the service is offered
metric	String	Possible values:
value	Number	Numerical value retrieved from the NFVO monitoring platform

The initial set of IDs is required to uniquely identify the VNF itself in different contexts such as Marketplace, Service and Resource catalogues and running environments (through InstanceID), while the last two fields define the metric type and its value respectively. The set of metrics proposed is aligned with the capability in

terms of performance management offered by OSM [46] which collects information directly from the VIM. In this sense, the metrics collected reflect the VNF usage of resources in terms of computation, memory and network resource consumption. This information is used by the 5GZORRO platform to determine if a network service/slice (which runs one or more VNFs) requires more resources in order to timely react accordingly.

Table 8-44 specifies the eLicensing tracking information that is persisted in the data lake. These actions are collected by the eLicensing Manager and represent the live usage performed by purchasers of the software. They have all the information related to the metrics that are being observed in each instance that compose the Network Service. The set of metrics to collect are deducted from the type of license agreement accepted at the time of signing the contract, resulting in a watcher. The purchasers are identified by the product ID since they are part of the transaction executed in the marketplace. It is worth to notice that for a product ID it is possible to have involved several domains or tenants, and of course several Network Service Descriptors or Instances.

Table 8-44: eLicensing Usage information

Parameter	Туре	Description
domainID	String	UUID-type id of a domain where the Product Offer (PO) may be deployed
productID	String	UUID-type id of the PO which has been registered in the Marketplace for a new set of domains
nsInstanceId	String	List of Network Service Descriptors which are bound by the PO
nsDescriptorId	String	Descriptor Id of the instances shown here
tenantID	String	Tenant Id on which this Network Service Instances (NSIs) are deployed
action		A list of actions sent by each e-Licensing Manager agent (ELMA)
instanceID	String	Instance identifier related to the action
watcher type	String	Type of watcher related to the action:
value	Object	Value of the metric
unitOfMeasure	String	Unit of measure of the metric
trigger type	String	Reason for the action: Product Offering Price expiration Product Offering Price configuration Service externally terminated ELMA error

Owing to the fact that no trust information models are available in state of the art, Table 8-45, Table 8-46 and Table 8-47 propose a novel information model considering the Trust Management Framework capabilities. In particular, Table 8-45 represents a subset of general characteristics that may be linked to any trust instance, regardless of the type of offer. Table 8-46 depicts information with respect to the service or resource provider. Therefore, this information is obtained from third-party recommendations. Finally, Table 8-47 introduces trustworthy data associated with the trustor who is the entity in charge of determining the most reliable provider to establish a new connection.

Table 8-45: Trust Management Framework Instance Information Model

Parameter	Туре	Description
trustorDID	String	Unique identifier for a resource or service consumer.
trusteeDID	String	Unique identifier for a resource or service provider.
trustValue	Double	Current trust value assigned.
evaluationCriteria	List of intra or inter- domain policies	Criterion selected by trust model to assign the values to the trustee.
initEvaluationPeriod	TimeStamp	The time when trust value was generated.
endEvaluationPeriod	TimeStamp	The time when trust value will be over and has to be reassigned, if required.

Table 8-46: Trustee Entity Information Model

Parameter	Туре	Description
trusteeDID	String	Unique identifier for a resource or service provider.
offerDID	String	Unique identifier for a particular product offer of the provider.
type	String	Kind of offer (RAN, spectrum, VNF/CNF, slice, or edge)
trusteeSatisfaction	Double	Truestee's satisfaction after x interactions with other providers.
recommendation	List of objects	A recommendation about a third-party.
recommender	String	Unique identifier for a recommender.
trustLevel	Double	Final trust score ranged from 0.0 to 1.0.
location	List of GeographicalAddress objects	It constitutes a group of Geographical Address.
recommendations	List of recommendations	Set of recommendations about a third entity from one or more external entities (recommenders).

Table 8-47: Trustor Entity Information Model

Parameter	Туре	Description
trustorDID	String	Unique identifier for a resource or service consumer.
trusteeDID	String	Unique identifier for a resource or service provider.
offerDID	String	Unique identifier for a particular product offer.
type	String	Kind of offer (RAN, spectrum, VNF/CNF, slice, or Edge)
directParameters	List of key-value features	Dictionary with direct trust data to calculate trust level.
directWeighting	Double	Direct weighting parameter.
userSatisfaction	Double	Internal assessment of the service or resource provided by a stakeholder (trustor).
providerSatisfaction (PS)	Double	Trustor satisfaction in a third-party provider (trustee).
PSWeighting	Double	Weighting factor ∈ [0,1], PS + OS = 1
offerSatisfaction (OS)	Double	Trustor satisfaction in a particular kind of offer of a third-party provider.
OSWeighting	Double	Weighting factor ∈ [0,1], PS + OS = 1
providerReputation	List (double)	Set of previous trust evaluations about a provider.

offerReputation	List (double)	Set of previous trust evaluations about a specific kind of offer of a provider.
availableAssets	Integer	The available assets (services and resources) of the trusteeDID when the trustor is determining the
totalAssets	Integer	reputation. The total assets of the trusteeDID when the trustor i determining the reputation (active and inactive).
availableAssetLocation	Integer	The available assets of the trusteeDID, at a specifi location, when the trustor is determining the reputation.
totalAssetLocation	Integer	The total assets of the trusteeDID, at a specific location, when the trustor is determining the reputation (active and inactive).
managedViolations	Integer	The total number of predicted SLA violations that wer finally managed successful, associated with the trusteeDID.
predictedViolations	Integer	The total number of predicted SLA violation associated with the trusteeDID.
executedViolations	Integer	The total number of predicted SLA violations that wer finally managed unsuccessful (violation), associated with the trusteeDID.
nonPredictedViolations	Integer	The number of SLA violations that were not predicted and turned out to be SLA violations, associated with the trusteeDID.
consideredOffers	Integer	The number of offers considered by the Smar Resource and Service Discovery (SRSD), for a particula type of offer, from the trusteeDID when trustor determining the reputation.
totalOffers	Integer	The available number of a particular offer type from the trusteeDID when trustor is determining the reputation.
consideredOfferLocation	Integer	The number of offers considered by the Smar Resource and Service Discovery (SRSD) for a particular type of offer from the trusteeDID, at a specifi location, when trustor is determining the reputation.
totalOfferLocation	Integer	The available number of a particular offer type from the trusteeDID, at a specific location, when trustor determining the reputation.
managedOfferViolations	Integer	The total offer number (for a particular kind of offer of predicted SLA violations that were finally manage successful, associated with the trusteeDID.
predictedOfferViolations	Integer	The total offer number (for a particular kind of offer of predicted SLA violations associated with th trusteeDID.
executedOfferViolations	Integer	The total offer number (for a particular kind of offer of predicted SLA violations that were finally manage unsuccessful (violation), associated with the trusteeDID.
nonPredictedOfferViolations	Integer	The total offer number (for a particular kind of offer of SLA violations that were not predicted and turne out to be SLA violations, associated with the trusteeDID.
interactionNumber	Integer	Number of interactions carried out by the trusteeDI with the other domains.
feedbackNumber	Integer	Number of feedbacks made by other providers about the trusteeDID.

feedbackOfferNumber	Integer	Number of feedbacks made by other providers about a particular kind of trusteeDID's offer.
location	List of GeographicalAddress objects	It constitutes a group of Geographical Address.
validFor	TimePeriod	The period for which this resource or service is valid.
indirectParameters	List of key-value features	Dictionary with indirect trust data to calculate trust level.
recommendationWeighting	Double	Recommender's weighting parameter(s).
recommendations	List of recommendations	Set of recommendation about a third entity from one or more external entities.
credibility	Double	Factor that determines how accurate the recommendations are.
transactionFactor	Double	The context factor adapted on the current transaction of the trustee (required by PeerTrust model).
communityFactor	Double	The context factor adapted on the community of stakeholders to which the trustee belongs (required by PeerTrust model).
trustPropagation	Boolean	Intra or inter-domain trust score and parameterTuple propagation (0 means intra, 1 means inter).
trustUpdate	List of objects	It indicates the triggers to recompute trust score.
trustEvaluation	List of objects	It identifies different evaluation algorithms such as PeerTrust reputation model.

Table 8-48: RAN Monitoring information

Parameter	Туре	Description
productID	String	Unique id of the resource offered in the SLA
resourceID	String	Unique id of the resource as offered in the service
address	GeographicalAddress object [17]	Location (address and geographical coordinates) of the radio station as in Table 8-14
technology	String	The base station radio technology: Wi-Fi, 4G, 5G
operationBand	String	The base station operation band (cellular) or channel (Wi-Fi)
startDlFrequency	Number	Starting downlink frequency (MHz)
startUlFrequency	Number	Starting uplink frequency (MHz)
endDlFrequency	Number	Ending downlink frequency (MHz)
endUlFrequency	Number	Ending uplink frequency (MHz)
txPower	Number	Transmission power (dBm)
services	List of objects	Information of the services deployed on the base station
instanceID	String	Unique id of the instance where the service is offered
transactionID	String	Unique id of the transaction
dlQuota	Number	Percentage of the total downlink radio resources allocated to the service
ulQuota	Number	Percentage of the total uplink radio resources allocated to the service

The RAN monitoring information in the datalake serves as a proof for RAN providers and consumers of the status of the radio infrastructure. The RAN Controller in the 5GZORRO platform continuously monitors its supervised RAN infrastructure and pushes the telemetry information to the platform. The RAN monitoring information is given at a base station granularity as structured in Table 8-48. As it can be seen, each base station is identified by its resource ID in the 5GZORRO platform. RAN data is structured on two differentiated levels. On one hand, the information model contains relevant physical parameters, including the location of the base station, its radio technology, the operation band, the exact starting and ending frequencies of the downlink and uplink bands, and the transmission power of the base station. On the other hand, the RAN monitoring data model includes the list of services that are instantiated on the base station. This information includes, for each service, the instance ID, product ID and transaction ID in the 5GZORRO platform, and the real percentage of downlink and uplink radio resource of the base station allocated to the service.

9 References

- [1] D2.2: Design of the 5GZORRO Platform for Security & Trust
- [2] D2.1 5GZORRO Use Cases and Requirements Definition
- [3] D4.1: Design of Zero Touch Service Management with Security & Trust Solutions
- [4] Gartner, Market Guide for AlOps Platforms, Published 7 November 2019 ID G00378587
- [5] TM Forum, ZOOM Information Model Snapshot, TD234 Release 14.5.1, 2015
- [6] ETSI GS MEC 010-2 V1.1.1, "Mobile Edge Computing (MEC); Mobile Edge Management; Part 2: Application lifecycle, rules and requirements management" (2017-07)
- [7] ETSI GS NFV-IFA 011 V4.1.1, "Network Functions Virtualisation (NFV) Release 4; ETSI, Zero-touch network and Service Management (ZSM); Reference Architecture, GS ZSM 002 - V1.1.1, August 2019.
- [8] ETSI, Zero-touch network and Service Management and Orchestration; VNF Descriptor and Packaging (ZSM); Means of Automation, GR ZSM 005 V1.1.1, May 2020.
- [9] Resource Catalog Management API REST Specification" (2020-11), TM Forum Specification, TMF634, Release 17.0.1, December 2017.
- [10] GSM Association, Official Document NG.116 Generic Network Slice Template, 2019
- [11] S. D'Oro, L. Bonati, F. Restuccia, M. Polese, M. Zorzi and T. Melodia, "SI-EDGE: Network Slicing at the Edge", ACM Mobihoc 2020
- [12] Service Catalog Management API REST Specification, TM Forum Specification, TMF633, Release 18.5.0, January 2019.
- [13] Product Catalog Management API REST Specification, TM Forum Specification, TMF620, Release 19.0.0, July 2019.
- [14] Product Ordering Management API REST Specification, TM Forum Specification, TMF622, Release 19.0.1. November 2019.
- [15] TM Forum, ODA Production Implementation Guidelines, GB999, Version 4.0.1, 2020
- [16] Geographic Location API REST Specification, TM Forum Specification, TMF675, Release 17.5.1, May 2018.
- [17] Geographic Address Management API REST Specification, TM Forum Specification, TMF673, Release 16.0.1, May 2016.
- [18] Decentralized Identifiers (DIDs) v1.0. Drummond Reed; Manu Sporny; Markus Sabadello; Dave Longley; Christopher Allen. W3C. 28 July 2020. W3C Working Draft. Available online: https://www.w3.org/TR/did-core/
- [19] Sporny, M., Longleyy, D., and Chadwick, D. Verifiable Credentials Data Model 1.0. Expressing verifiable information on the Web. W3C Recommendation 19 November 2019. Available online: https://www.w3.org/TR/vc-data-model/
- [20] Sovrin Fundation. Available online: https://sovrin.org/
- [21] Hyperledger URSA. Available online: https://www.hyperledger.org/use/ursa
- [22] Hyperledger Indy. Available online: https://www.hyperledger.org/use/hyperledger-indy
- [23] Hyperledger Aries. Available online: https://www.hyperledger.org/use/aries

- [24] Decentralized Identity Foundation. Available online: https://identity.foundation/
- [25] Universal Resolver. Available online: https://github.com/decentralized-identity/universal-resolver
- [26] Universal Registrar. Available online: https://github.com/decentralized-identity/universal-registrar
- [27] Identity Hub. Available online: https://identity.foundation/working-groups/storage-compute.html
- [28] DID Communication. Available online: https://identity.foundation/working-groups/did-comm.html
- [29] Trust Over IP Foundation. Available online: https://trustoverip.org/
- [30] Cordentity. Corda Marketplace. Available online: https://marketplace.r3.com/solutions/cordentity
- [31] SOFIE (Secure Open Federation for Internet Everywhere). Available online: https://www.sofie-iot.eu/en
- [32] PyDentity Project. Available online: https://github.com/OpenMined/PyDentity
- [33] TrustID Module. Available online: https://trustos.readthedocs.io/en/latest/id.html
- [34] Hyperledger Aries Cloud Agent Python (ACA-Py) . Available online: https://github.com/hyperledger/aries-cloudagent-python
- [35] Protocol on-the-fly Concept. Available online: https://rethink-project.github.io/specs/concepts/protofly/
- [36] reTHINK (Trustful hyper-linked entities in dynamic networks). Available online: https://rethink-project.eu/
- [37] Hyperledger ARIES RFC 0160 connection protocol. Available online: https://github.com/hyperledger/aries-rfcs/tree/master/features/0160-connection-protocol
- [38] Hyperledger ARIES RFC 0453 **issue credential** protocol. Available online: https://github.com/hyperledger/aries-rfcs/tree/master/features/0453-issue-credential-v2
- [39] Hyperledger ARIES RFC 0454 **present proof** protocol. Available online: https://github.com/hyperledger/aries-rfcs/tree/master/features/0454-present-proof-v2
- [40] R3 Corda. Available Online: https://www.corda.net/
- [41] Quorum. Available Online https://consensys.net/quorum/
- [42] Hyperledger Fabric. Available Online https://www.hyperledger.org/use/fabric
- [43] Accord Project. Available Online: https://accordproject.org/
- [44] Agreement Management API REST Specification, TM Forum Specification, TMF651, Release 19.0, July 2019.
- [45] SLA Management API REST Specification, TM Forum Specification, TMF623, Release 14.5.1, June 2015.
- [46] OSM Monitoring and autoscaling, https://osm.etsi.org/docs/user-guide/05-osm-usage.html#monitoring-and-autoscaling
- [47] Kaloxylos, Alexandros, Gavras, Anastasius, Camps Mur, Daniel, Ghoraishi, Mir, & Hrasnica, Halid. (2020).
 5G PPP Whitepaper, AI and ML Enablers for Beyond 5G Networks. Zenodo. https://doi.org/10.5281/zenodo.4299895

10 Abbreviations

AIOps Artificial Intelligence for IT operations

CNF Cloud Native Function
DID Distributed Identifier

DIF Decentralised Identity Foundation
DLT Distributed Ledger Technology
DPKI Decentralised Public Key Infrastructure

EC European Commission
ELMA E-Licensing Manager Agent
FaaS Function as a Service

ISSM Intelligent Slice and Service Manager

K8s Kubernetes

LCM LifeCycle Management

MANO Management and Orchestration
MEC Mobile Edge Computing
NBI Northbound Interface

NFV Networks Function Virtualization

NFVI Networks Function Virtualization Infrastructure
NFVO Networks Function Virtualization Orchestrator

NPM Node Package Manager

NS Network Service or Network Slice depending on the context

NSI Network Service Instance
NSM Network Service Mesh
PO Product-Offering
POP Product-Offering Price
RAN Radio Access Network
SC Smart Contract

SDO Standards Development Organization

SM Service Mesh

UTXO Unspent Transaction Output

VC Verifiable Claim

VDU Virtual Deployment Unit VNF Virtual Network Function

VNFM Virtual Network Function Manager W3C World Wide Web Consortium

WG Working group WP Work Package

ZSM Zero Touch Service Management

<END OF DOCUMENT>