

Development and evaluation of learning resources

# Human-centred design development of Informed Health Choices (IHC) learning resources for secondary school students: Protocol

Rosenbaum S, Oxman M, Oxman AD, Chelagat F, Mugisha M, Ssenyonga R, Nsangi A, Semakula D IHC Working paper, December 2019

www.informedhealthchoices.org

# Colophon

Title	Human-centred design development of Informed Health Choices (IHC) learning resources for secondary school students: Protocol
Authors	Rosenbaum, Sarah <sup>1</sup> Oxman, Matt <sup>1</sup> Oxman, Andrew D. <sup>1</sup> Chelagat, Faith <sup>2,5</sup> Mugisha, Michael <sup>3,5</sup> Ssenyonga, Ronald <sup>4,5</sup> Nsangi, Allen <sup>4</sup> Semakula, Daniel <sup>4</sup>
	<ol> <li>Norwegian Institute of Public Health, Norway</li> <li>Tropical Institute of Community Health and Development in Kisumu, Kenya</li> <li>University of Rwanda, Rwanda</li> <li>Makerere University College of Health Sciences, Uganda,</li> <li>University of Oslo, Norway</li> </ol>
Corresponding author	Sarah Rosenbaum <u>saro@fhi.no</u>
Keywords	Evidence-informed decision, human-centred design, critical thinking, learning resources,
Citation	Rosenbaum S, Oxman M, Oxman AD, Chelagat F, Mugisha M, Ssenyonga R, Nsangi A, Semakula D. Human-centred design development of Informed Health Choices (IHC) learning resources for secondary school students: Protocol. IHC Working paper, Norwegian Institute of Public Health. 2019. ISBN: 978-82-8406- 161-0
Article category	<ul> <li>About Informed Health Choices</li> <li>Key concepts and glossary</li> <li>Learning resources</li> <li>Systematic reviews</li> <li>Development and evaluation of learning resources</li> <li>Contextualising learning resources</li> <li>Claim evaluation tools</li> <li>Editorials and commentaries</li> <li>Grant applications</li> </ul>
Date	December 2019

Date December 2019

## Protocol - Human-centred design development of learning resources

#### Background

Previously, as part of the Informed Health Choices (IHC) project (www.informedhealthchoices.org), we developed learning resources for primary school children in Uganda and their parents/guardians, based on a framework of concepts that people should understand and apply to assess healthcare claims and make informed choices, named the IHC Key Concepts.(1-3) The primary school resources were a set of printed materials: a textbook and a workbook for children, a teachers' guide, a set of cards for one of the lessons, and a classroom poster. For the parents/guardians, we created a podcast.(4, 5)

Randomised trials in Uganda, conducted in 120 schools with over 10,000 children, showed that use of these learning resources, together with an initial teacher training workshop, resulted in a large improvement in the ability of children, teachers, and parents to assess treatment (health intervention) claims.(6, 7) Follow-up data show that the learning was retained by the children for at least one year,(8) while the performance of the parents/guardians who received the intervention declined.

Alongside the trials, we undertook process evaluations to explore barriers and facilitators for scaling up use of the learning\_resources, potential adverse effects, and potential additional benefits (see *Appendix 1*).(9, 10) Currently, over <u>20 teams in other countries</u> are translating or adapting IHC resources for their context.

Building on this body of work, we will develop a new set of learning resources for secondary school students in Rwanda, Kenya and Uganda, with the aim of enabling them to apply concepts from the same framework for thinking critically about health claims and making informed healthcare choices (see separate protocol for *Prioritization of Key Concepts*).

Design of these resources will also be informed by our previous work on creating understandable and useful evidence formats, (11-17) and creating a tool to help groups make transparent evidence-informed decisions. (18, 19)

Below are a some of the considerations that will guide resource development:

• Printing cost is a major barrier, so resources need to be digital.

Teachers and policymakers in Uganda expressed an immediate need for the learningresources that we developed for primary schools.(9) However, the cost of those resources is a major barrier to scaling up their use. The cost of \$4 per child is substantial in light of government expenditure per primary school student in Uganda (\$29.4) and estimates of the direct costs of primary school education in Uganda.(6) Using digital rather than printed learning resources would eliminate most of this cost. However, creating resources using digital technology brings in new information needs, such as: what characterizes digital resources that have been or can be used successfully by a large number of schools, teachers and students, including in low-resource settings; examples of digital content that teachers and students currently use, like, and find useful; and how we can plan for sustainability of digital resources.

 Access to technology in many parts of Uganda, Kenya and Rwanda is limited, but secondary schools are likely to have access to computers.

There is still limited if any access to computers of any kind in primary schools in low-income countries. On the other hand, access to computers is likely to be increasingly common in

secondary schools, making it potentially feasible to develop resources which could be widely used with small marginal costs. This is partly why we are focusing on secondary school students. However, we need to better understand the Information Communication Technology (ICT) landscape in secondary schools, for instance, what specific technology is available (in schools and outside of school) and examples of how it is used in teaching. We will not seek to conduct comprehensive analyses in each country, but we should identify variations between well-equipped and poorly-equipped schools in the three countries, find out how representative the schools participating in our project are likely to be, and establish a development strategy that, as far as possible, does not exclude schools with few resources or unstable connectivity.

• Considerations for scaling up should be uncovered early in the project.

In Uganda, the process evaluation for the trial of the primary school resources found that teachers, parents, and children supported expanding the IHC project to other schools and other age groups. However, a critical barrier is lack of time in school schedules for teaching new content, so connection to the current curriculum is important. We need to understand how the Key Concepts fit (or do not fit) in the existing curriculum, as well as explore other considerations that could impact scaling up, such as how decisions about what resources are used in schools are made and by who, and where teachers look for and access digital learning resources.

- We will aim to design resources that are based on effective teaching strategies. There is a body of evidence about the effectiveness of different teaching strategies that we should have an overview of so that it can inform our development choices.
- The resources should use examples of healthcare claims and choices that are interesting to and relevant for secondary students in Uganda, Kenya and Rwanda. Students are likely to be most engaged if we use examples that they find interesting.
- *Resources need to be translatable and adaptable to other contexts* We will design the learning resources to be suitable for teaching in secondary schools in East Africa. The resources will be in English. However, we need to design them in such a way that they can easily be translated and adapted for use in other contexts. This means at the very least planning functionality for language translation in IT development, but we also need to consider how decisions about content, or how we structure and represent content, may impact or facilitate translation/contextualisation. In the process of contextualising the IHC primary school resources for use in Norway, Spain and Ireland, students have expressed interest in examples of treatments, conditions and claims more common in other settings than their own (e.g. malaria), and in a non-European environment (i.e. East Africa). However, in some countries, gatekeepers - such as education and research funding decision makers have expressed scepticism about the perceived relevance of these resources for use in their context, because they assume the children will not identify with the East-African examples or setting. We need to continue to explore contextualisation needs during development (in collaboration with IHC Network partners), experiment with how to create flexibility for contextualisation where it is possible or necessary, and produce translation/contextualisation guidance when the resources are finalised.
- We will use a human-centred design approach to develop the resources.
   A central finding from the process evaluation for the IHC primary school resources was that children and teachers valued the resources, found them interesting, fun and beneficial, and that this was likely due to the human-centred design (HCD) approach that we used to develop the resources (See Appendix 1).(9) This approach is characterized by multiple iterations and close collaboration with users and other stakeholders.(20) We will strive to

closely involve these groups in the development work, particularly teachers and students, within the limitations of their capacity and schedules, as well as ours.

## Objectives

Our primary objective is to develop a set of accessible digital learning resources that are experienced as useful, usable, understandable, credible, desirable, and well-suited for use by secondary school students and teachers in Uganda, Kenya and Rwanda.

Secondary questions that we will address are:

- What are conditions in Uganda, Kenya and Rwanda for choosing and using IHC digital learning resources in secondary schools, including demand, fit to curriculum and status of digital resource use in schools ? (see *Context Analysis protocol*)
- What features and functionality characterize digital resources that teachers and students value for teaching and learning? (partly covered in *Context Analysis protocol*)
- What are the technical constraints and considerations for creating digital learning resources that can be readily accessed in a wide variety of secondary schools, including in low-resource settings, in Uganda, Kenya and Rwanda?
- What health claims and choices are secondary school students in Uganda, Kenya and Rwanda interested in? (see *Identification of claims and choices protocol*)
- How can we design resources that are easy to translate and contextualize for use in other settings?
- How can we create digital learning resources that are sustainable?

### Methods

#### Human-centred design

«The design mindset focuses on engaging people early and throughout the process of developing solutions for them. Design seeks to rapidly move from insights to action by translating learnings into concepts that can be tested, adapted, and improved directly with end users.» www.designforhealth.org(21)

We will use a human-centred design (HCD) approach to develop learning resources.(20) HCD can be defined as an approach to creating products, systems and services that places users and other important stakeholders at the centre of the design, innovation and implementation process. The International Organization for Standardization describes key principles of human-centred design:(22)

- The design is driven and refined by user-centred evaluation.
- The process is iterative.
- The design addresses the whole user experience.
- The design team includes multidisciplinary skills and perspectives.

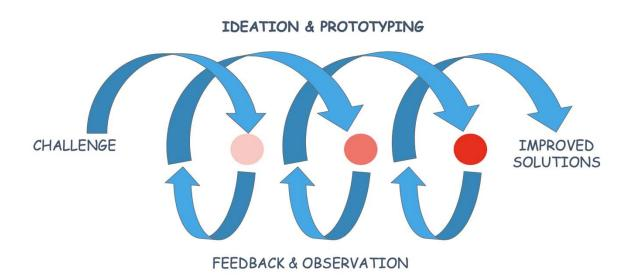
Although these principles are often referred to in describing HCD, the list has shortcomings. HCD implies a broader approach than focus on just a «user» - for instance a learning resource may provoke important reactions from other people than learners and teachers, such as parents or curriculum developers. Therefore, HCD is often characterised as an approach taking into consideration the concerns of a broader set of stakeholders, not just people who represent users.

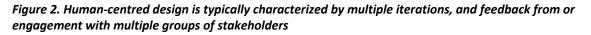
HCD has roots in user-centred design approaches in the fields of ergonomics and computer science. Today, these approaches are taught to and practiced by designers in a range of fields such as product, service and system design, as well as architecture and public planning. In recent years, HCD has gained traction as an approach to innovation in other fields than those traditionally associated with design practice, such as global health.(21, 23, 24)

Hard evidence of the impact of using an HCD approach is scant, (24) though there is increasing consensus on the ethical importance of engaging closely with people who stand to be impacted by research and development. (25) In the process evaluation for the trial of the IHC primary school resources, we sought to identify factors that contributed to the positive effect of IHC learning resources demonstrated in the trial. We concluded that 1) an important factor was that children and teachers *valued* the learning resources, and 2) their experience of value was likely a direct result of the sustained HCD approach over three years, involving many prototypes, extensive feedback from many perspectives, and multiple rounds of observation in classrooms. (9)

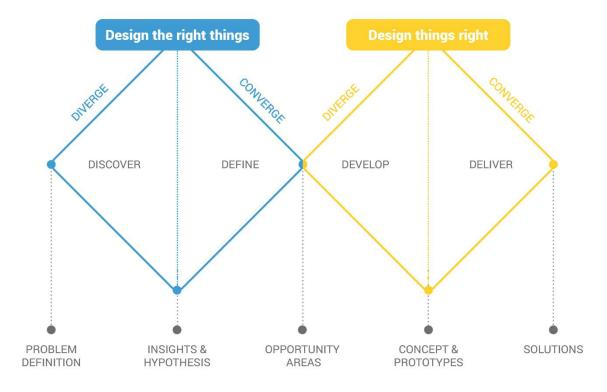
#### How to carry out HCD

There are several different ways of describing an HCD process(26-29), but they have many commonalities: immersion and information gathering; re-defining the challenge underway; and cycles of idea generation, prototyping and feedback, leading to increasingly refined solutions. See *Figure 2*.





Another way of thinking of a design process, is illustrated by the double diamond model developed by the British Design Council(30) (See *Figure 3*). Although this figure is not labelled specifically as a 'human-centred design' model, the description includes a very similar set of principles: putting people first, collaborating and co-creating when possible, and several iterations. The diamonds illustrate another characteristic of the process: «exploring an issue more widely or deeply (divergent thinking) and then taking focused action (convergent thinking).» The work rarely progresses in such a neat linear fashion, since learning something about the underlying problems will often necessitate a move back to the beginning of redefining the problem. However, these figures illustrate some of the features that are typical of the approach.



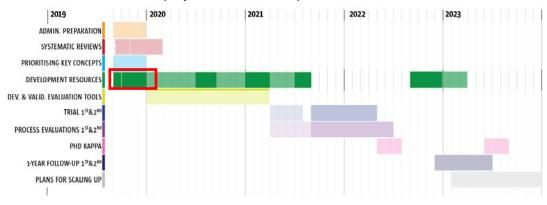
*Figure 3. British Design Council developed the* <u>Double Diamond</u> *model to describe two stages of divergent and convergent thinking in a design process.*(30)

Our work, drawing on these frameworks and on our previous experience developing other resources, will be organised in roughly three phases:

- Gaining insight
- Cycles of idea generation, prototyping and feedback
- Post-trial adjustments and guidance development for translation and contextualisation

#### 1) Gaining insight

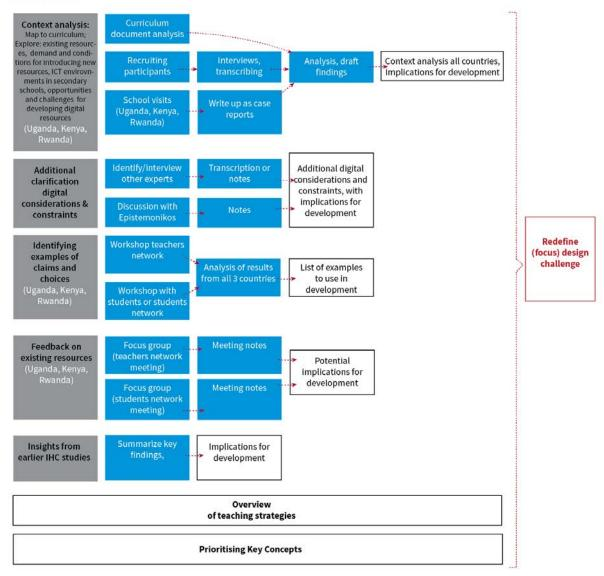
The work in this phase is described as individual activities below, some with separate protocols.



Schedule Phase 1: from the project start to January 2020.

#### Flow chart Phase 1:

#### **Gaining insight**



#### Context analyses (see Context analysis protocol)

Separate context analyses will be carried out in Uganda, Kenya and Rwanda. The objectives are to:

- Explore what demand there is for learning resources for teaching critical thinking about health in secondary schools in each country
- Map where teaching critical thinking about health best fits in the curriculum
- Identify and examine relevant resources already in use
- Explore conditions for introducing new learning resources
- Describe what ICT (e.g. devices, platforms, browser software, Internet connection) is likely to be accessible in [Kenyan/Rwandan/Ugandan] secondary schools for teaching and learning purposes, and what, if any, national plans there are for improvements
- Identify opportunities and challenges for developing digital learning resources

Methods include individual interviews, document analysis and school visits. Key informants may include national curriculum developers, people responsible for national IT strategy in secondary schools, science teachers of science and teachers of other relevant subjects, and people responsible for ICT in schools, as well as relevant stakeholders identified by our advisory boards, networks, and participants. For school visits, we will choose a varied selection of schools (from technically well-equipped to poorly-equipped). We will use a checklist of items to explore, and take field notes based on observation of classes using technology, and talking to teachers and head teachers (or people responsible for IT) at the school, and photos where permitted. See article from EduTech blog at the World Bank: Learning from a visit to a school using technology: Some questions to consider

#### Additional clarification of digital constraints and considerations

In order to develop resources that can be broadly accessible, also for those schools that are less wellequipped, we need to decide what the technical constraints will be for developing resources: what type of devices can we expect schools to have, what platforms, what browsers, etc. We also need to gain an understanding of how digital technology is used by teachers and students today, in the context of teaching and learning. These questions are for the most part covered in the context analyses. We will supplement findings from the context analysis with interviews of relevant experts in EduTech and in discussion with technical developer in this project (Epistemonikos).

#### Identifying examples of claims and choices

We need to identify appropriate examples of conditions (primarily illnesses and injuries), treatments (health interventions) and claims about the effects of treatments that can be used in the learning resources. We will collect examples via workshops that we run in meetings with the student and teacher networks in Kenya, Rwanda and Uganda. An example being appropriate means that an example is relevant and interesting to secondary school students and their teachers, in the three countries, at the same time as it will not cause conflict. We need to be careful to ask workshop participants to suggest examples in such a way that they do not reveal personal information regarding their health or the health of other individuals. (See protocol for *Identifying examples of claims and choices*).

#### Feedback on existing resources: The Health Choices Book and Thatsaclaim.org

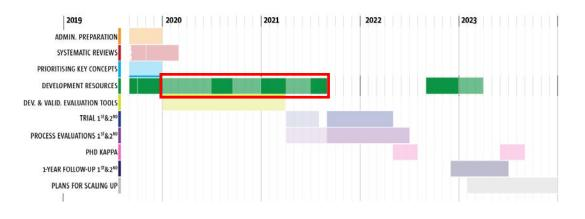
We will present previously developed resources to the student and teacher networks (or subgroups of these) in each country, and conduct structured group discussions. The aim is to explore how students and teachers experience those resources. This activity should be done early as it is a way of presenting the IHC Key Concepts, and giving them a better understanding of the project aim.

#### **Redefining design challenge**

Based on the gathered information in this phase, we will summarize the implications for development and focus the design challenge.

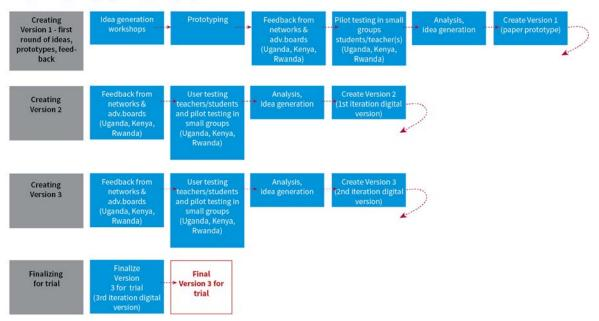
#### 2) Idea generation, prototyping, collecting & analysing feedback

#### Schedule Phase 2: January 2020 to September 2021.



#### Flow chart Phase 2:

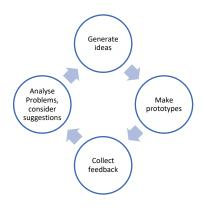
Idea generation, prototyping, collecting & analysing feedback



We will develop resources iteratively, through cycles of

- Idea generation
- Prototyping
- Collecting feedback through user testing, piloting with observation, and focus groups or less structured meetings.
- analysing the problems, then starting again with idea generation to resolve those issues.

In this project we have planned for three iterations. Version 1 of the resources will be a paper-based or low-tech digital (e.g. PowerPoint) prototype. Version 2 will be the first digital solution, programmed by the IT partner, and Version 3 will be an improved iteration of this solution.



#### Participants

For more in-depth description of participants and how we will recruit them, as well as consent and assent forms, see *Stakeholder engagement protocol*.

*Idea generation:* We will invite teachers and students from the teachersand student networks to participate in idea generation workshops. If they lack a sufficient understanding of the specific concepts to be able to generate ideas about how to teach those concepts, we can facilitate brainstorming around more generic topics, such as 'how might digital learning resources be designed to be useful for them for teaching in their school'.

*Feedback collection:* We will collect feedback on ideas and prototypes from the teacher and student networks in each country. We will also collect feedback from the advisory boards in each country, the international advisory board, and the IHC Network of partners around the world who are translating resources.

*User testing and prototyping:* We will pilot prototypes with small groups of students from participating schools or from the student network, with either a teacher or a member of the project team taking the part of the teacher. Likewise, we will pilot resources with teachers, either together with students at participating schools or from the student network, or with the other members of the teacher network to role-play as students.

When we have digital prototypes, we will conduct individual user tests with teacher and students (or pairs of students).

*Analysis:* We will invite teachers and students in the teacher and student networks, or ssubgroups of these, to comment on our analysis of the main issues found in the feedback, and to generate ideas about how problems might be resolved. This input would be gathered in form of group discussions.

#### **Idea generation**

We will use "creative thinking" methods(24) in idea generation and prototyping to generate a broad set of ideas for how we might design the resources. Brainstorming is one kind of creative thinking method that follows a set of steps: formulate an explicit challenge; generate many solution ideas; discard duplicates and group similar ideas; discuss how ideas might be combined to form better solutions; discuss/vote for those that hold the most promise using pre-determined criteria (e.g. 'most exciting', 'most feasible'); choose which ideas will be the basis for prototyping.(31)

#### Prototyping

A prototype is an early sketch or model of an idea or a concept. A prototype serves several purposes. It makes the idea more detailed and precise, and provides a common understanding of the concept for the team developing it. It also helps them identify areas that need more thought. In addition, a prototype makes the idea tangible so that users can interact with it and provide feedback. Early prototypes will be low-tech, using paper or simple software. Version 2 of the prototype will be a first draft of a programmed learning resource, and Version 3 will be a near final learning resource.

#### **User testing**

We will conduct individual user tests of the resources with teachers and the students to explore how they experience the prototypes. We will collect and analyse qualitative data with the aim of informing resource revision.(15)

#### Data collection - user testing

Using a semi-structured interview guide, we will facilitate participant's interaction with the prototype, posing a series of tasks and employing a think-aloud approach, as well as asking questions

to explore their user experience. Think-aloud technique is a form of observation that includes not just watching what the test person does, but encouraging them to articulate their thoughts – what they are looking at, thinking, doing, and feeling - while they are performing a task and capturing that speech through audio (and sometimes video) recording.(32, 33) The interview guide will be designed to explore different facets of "user experience", including usefulness, understandability, usability, credibility, desirability, and suitability, based on a revised version of Morville's honeycomb framework(15) (see Table 1). Follow-up questions will cover overall impressions and suggestions for improvement. With the participant's permission, we will audio-record the interviews and transcribe them. If we are testing digital prototypes on a computer screen, we will use screen-capture technology in addition to audio recording.

Facet	Description		
Usefulness	Does this product have practical value for the user?		
Usability	How easy and satisfying is this product to use?		
Understandability	Does the user recognize what the product is, and do they understand the content? own subjective experience of understanding)		
Credibility	Is it trustworthy?		
Desirability	Is it something the user wants - has a positive emotional response to?		
Suitability	Does the user feel the product is for "someone like me" or is it alienating/foreign- feeling? (e.g. age, gender, culture–appropriate)		

Table 1. Six facets from the revised version of Morville's honeycomb framework of user experience<sup>16</sup>

#### Data analysis – user testing

We will review all of the notes and transcriptions from both user testing and piloting (see below). We will look primarily for barriers and facilitators related to correct understanding, ease of use and favourable reception. We will trace findings back to specific features or characteristics of the resources that appeared to cause problems or facilitate use, and code the findings in three ways:

- 1) User problems, praise or suggestions, in three degrees of importance (rating importance means that the researcher must make a judgment about the potential impact of not addressing the issue) (see Table 2);
- 2) Location, feature or functionality where the finding occurs, such as 'home page', or 'offline use' or 'navigating from menu'. This is so that we can group findings that address the same pages or features or functionality, so they are not resolved in isolation from each other.
- 3) According to the six facets of user experience (See Table 1). (This final set of codes is helpful when writing up the results).

Categories		Description	Explanation
Problems	Very important negative finding ("Showstopper")	A problem that we should address	We need to make judgements about how important/serious we think problems are, in <i>terms of the resources being</i> <i>experienced positively and</i> <i>being effective</i> . These should be informed by our understanding of the participant's perspective, based on what they say and do, combined with our knowledge of the content and intent of the
	Important negative finding	A problem that we should probably address	
	Negative finding	A problem that we can easily address	

Table 2. Coding of the importance of observations and feedback for the next iterati	on of the resources
---	---------------------

			resources. For example, a participant may praise part of the content but have completely misunderstood it. Therefore, we would not code this as 'praise'; in terms of the analysis; it would be a 'problem' (negative finding).	
Praise	Important positive finding	Praise that should perhaps lead to action	Similar to making judgements about the importance of	
	Positive finding	Praise that should probably not lead to action	'problems', we need to make judgements about the importance of 'praise', in terms of the resources being experienced positively and being effective; should the praise lead to changes to the resources? For example, should we do more of something? If yes, your reasoning should be explained in a comment.	
Suggestions	Important constructive finding	A suggestion that should maybe lead to action	Should a 'suggestion' lead to changes to the resources? Yes or no, your reasoning should	
	Constructive finding	A suggestion that probably does not need any action	be explained in a comment cel This category is reserved for explicit suggestions from participants. If a suggestion is implicit, it should be explained in a comment.	

We will first analyse findings within each country and then combine findings from all three countries. We will discuss the combined findings until a consensus is reached about which issues are the most important, and what the underlying problems likely are. Based on this, we will begin the cycle again, with idea generation, to seek solutions to these problems and create a new version of the prototype.

#### Pilot testing with observation

We will conduct pilot tests of the resources with teachers and small groups of students from participating schools or from the student and teacher networks, to observe how they use the prototypes. If it is not practical for a teacher to participate in pilot testing, a researcher will assume the role of the teacher, so we can observe the interactions of teachers, students, and the technology. Piloting will take place at schools or other locations determined to be practical for the participants.

We may also gather additional insight from the perspective of the teacher by asking one teacher to pilot resources at a teacher network meeting, while the other teachers role-play as students.

#### Data collection - pilot testing

One or more researchers will observe the pilot session and take notes (non-participatory observation). Following each pilot session, we will conduct semi-structured focus group discussion and/or interview(s) to explore the students' and teacher's experience. These will have a similar design as the user testing data collection described above, but include a retroactive dimension – prompting students and teachers to remember what they have just experienced in the lesson. These interviews may be done separately, if we feel that the students are more likely to freely express their

opinions openly without the teacher present. We will audio-record the data collection and transcribe the recordings.

Data analysis – pilot testing Same as for user testing.

# 3) After the trial: Resource adjustments and development of guidance for contextualisation

# 2019 2020 2021 2022 2023 ADMIN. PREPARATION SYSTEMATIC REVIEWS 2000 2000 2000 SYSTEMATIC REVIEWS 2000 2000 2000 2000 PRIORITISING KEY CONCEPTS 2000 2000 2000 2000 DEVELOPMENT RESOURCES 2000 2000 2000 2000 PROCESS EVALUATION TOOLS 2000 2000 2000 2000 PROCESS EVALUATIONS 1<sup>19</sup>&2<sup>x00</sup> 2000 2000 2000 2000 PHD KAPPA 2000 2000 2000 2000 1YEAR FOLLOW-UP 1<sup>40</sup>&2<sup>x00</sup> 2000 2000 2000 2000 PLANS FOR SCALING UP 2000 2000 2000 2000

#### Schedule for Phase 3: September 2022 – March 2023

#### Flow chart for Phase 3:



We will make final adjustments to the learning resources after the trial and process evaluation are complete. We will pilot the translation functionality with teams from the IHC Network, and collect their feedback about where there are problems. We will then make adjustments to the secondary school resources, creating a final version.

Following this, we will draft guidance for teams who want to translate or contextualise the resources. We will collect feedback from teams in the IHC Network who will be using this guidance, and make adjustments based on their feedback. The output will be a guidance document for translation and contextualisation.

#### Choice of method, risks, and risk management

#### Uncertainty about end result

An inherent risk of a design process is that the solution is not described in the beginning - it evolves as the work progresses. Not knowing what the solution will be means there is a risk that nothing of value is actually developed.

However, in any innovation process, nothing new will evolve if all the decisions about what to make are fixed at the beginning. Successful design projects depend on the team tolerating the somewhat uncomfortable feeling of not knowing what they are going to make, especially early in the work. Success also depends on the team trying out many ideas, also ones that will fail, but doing this early enough that there is time to learn from that failure, generate new ideas and try these out. A risk is that the team decides on a direction too quickly, without having explored it sufficiently with end users.

We will mitigate these risks by establishing clear descriptions for how the work will be carried out, and by whom. We also will involve end users early enough so that we can identify ideas that don't work early enough to be able to change direction.

#### Not having sufficient time for user and stakeholder collaboration

Bringing stakeholders and users actively into the HCD process can take many different forms. At one end of the continuum is asking users for their reactions to prototypes we develop; on the other end is more action research oriented approach where stakeholders influence the aims of the project, or participatory/co-creation approaches where stakeholders generate ideas and create prototypes together with the research team.(34) Due to the complexity of the content and the limitations of time, this project will be is more closely aligned with the former. Although there are potential advantages of involving users in generating ideas and creating prototypes, this method can be very time-consuming for all involved.(24) Additionally, co-creation may not be feasible if the product/service/system is complex. In our earlier work, we have found that it is not always helpful to engage users in the very early idea generation stages until they have some grasp of IHC Key Concepts. Participants have limited time, and it is hard to know what type of engagement provides the best return on investment. In order to inform future projects, we will carry out a stakeholder engagement evaluation. (see *Stakeholder engagement protocol*).

#### References

- The Informed Healthcare Choices Group. Supporting informed healthcare choices in low-income countries – final report. IHC Update 2018 [updated 9 January 2018. Available from: <u>http://www.informedhealthchoices.org/wp-content/uploads/2016/08/IHC-Update-9-January-2018.pdf</u>.
- Austvoll-Dahlgren A, Oxman AD, Chalmers I, Nsangi A, Glenton C, Lewin S, et al. Key concepts that people need to understand to assess claims about treatment effects. Journal of evidence-based medicine. 2015;8(3):112-25.
- 3. Chalmers I, Oxman AD, Austvoll-Dahlgren A, Ryan-Vig S, Pannell S, Sewankambo N, et al. Key Concepts for Informed Health Choices: a framework for helping people learn how to assess treatment claims and make informed choices. BMJ Evid Based Med. 2018;23(1):29-33.
- 4. Nsangi A, Semakula D, Rosenbaum S, Oxman M, Morelli A, Oxman A, et al. Development of the Informed Health Choices resources to teach primary school children to assess claims about treatment effects in four countries.2017.
- 5. Semakula D, Nsangi A, Oxman M, Rosenbaum S, Oxman A, Austvoll-Dahlgren A, et al. Development of mass media resources to improve the ability of parents of primary school children in Uganda to assess the trustworthiness of claims about the benefits and harms of treatments. IHC Working Paper 2018.

- Nsangi A, Semakula D, Oxman AD, Austvoll-Dahlgren A, Oxman M, Rosenbaum S, et al. Effects of the Informed Health Choices primary school intervention on the ability of children in Uganda to assess the reliability of claims about treatment effects: a cluster-randomised controlled trial. The Lancet. 2017;390(10092):374-88.
- 7. Semakula D, Nsangi A, Oxman AD, Oxman M, Austvoll-Dahlgren A, Rosenbaum S, et al. Effects of the Informed Health Choices podcast on the ability of parents of primary school children in Uganda to assess claims about treatment effects: a randomised controlled trial. Lancet. 2017;390(10092):389-98.
- 8. Nsangi A, Semakula D, Oxman A, Austvoll-Dahlgren A, Oxman M, Rosenbaum S, et al. Effects of the Informed Health Choices primary school intervention on the ability of children in Uganda to assess the reliability of claims about treatment effects, one-year follow-up: a cluster-randomised trial. Trials. 2019 (in review).
- 9. Nsangi A, Semakula D, Glenton C, Lewin S, Oxman AD, Oxman M, et al. Informed health choices intervention to teach primary school children in low-income countries to assess claims about treatment effects: process evaluation. BMJ open. 2019;9(9):e030787.
- 10. Semakula D, Nsangi A, Glenton C, Kaseje M, Lewin S, Oxman A, et al. An educational podcast to improve the ability of parents of primary school children in Uganda to assess claims about treatment effects: Process evaluation protocol. IHC Working Paper2017.
- 11. Rosenbaum SE, Glenton C, Nylund HK, Oxman AD. User testing and stakeholder feedback contributed to the development of understandable and useful Summary of Findings tables for Cochrane reviews. Journal of Clinical Epidemiology. 2010(63):607-19.
- 12. Rosenbaum SE, Glenton C, Oxman A. Summary-of-findings tables in Cochrane reviews improved understanding and rapid retrieval of key information. Journal of Clinical Epidemiology. 2010(63):620-6.
- 13. Moberg J, Treweek S, Rada G, Rosenbaum S, Morelli A, Alonso-Coello P, et al. Does an interactive Summary of Findings table improve users' understanding of and satisfaction with information about the benefits and harms of treatments? Protocol for a randomized trial. IHC Working Paper2016.
- 14. The SURE Collaboration. SURE Guides for Preparing and Using Evidence-Based Policy Briefs. Version 2.1 [updated November 2011]. 2011.
- 15. Rosenbaum SE. Improving the user experience of evidence: A design approach to evidence-informed health care. Oslo: Arkitektur- ogdesignhøgskolen i Oslo; 2010.
- Glenton C, Santesso N, Rosenbaum S, Nilsen ES, Rader T, Ciapponi A, et al. Presenting the Results of Cochrane Systematic Reviews to a Consumer Audience: A Qualitative Study. Med Decis Making. 2010;30(5):566-77.
- 17. Rosenbaum SE, Glenton C, Wiysonge CS, Abalos E, Migniini L, Young T, et al. Evidence summaries tailored for health policymakers in low and middle-income countries. WHO Bulletin. 2011;89(1).
- 18. Alonso-Coello P, Schunemann HJ, Moberg J, Brignardello-Petersen R, Akl EA, Davoli M, et al. GRADE Evidence to Decision (EtD) frameworks: a systematic and transparent approach to making well informed healthcare choices. 1: Introduction. Bmj. 2016;353:i2016.
- 19. Rosenbaum SE, Moberg J, Glenton C, Schünemann HJ, Lewin S, Akl E, et al. Developing Evidence to Decision Frameworks and an Interactive Evidence to Decision Tool for Making and Using Decisions and Recommendations in Health Care. Global Challenges. 2018;2(9):1700081.
- 20. Giacomin J. What is Human Centred Design? The Design Journal. 2014;17(4,2014).
- 21. Gates Foundation. Design for health [Available from: https://www.designforhealth.org.
- 22. ISO. Ergonomics of human-system interaction Part 210: Human-centred design for interactive systems. Geneva; 2019.
- 23. Catalani C, Green E, Owiti P, Keny A, Diero L, Yeung A, et al. A Clinical Decision Support System for Integrating Tuberculosis and HIV Care in Kenya: A Human-Centered Design Approach. PloS one. 2014;9(8):e103205.
- 24. Bazzano AN, Martin J, Hicks E, Faughnan M, Murphy L. Human-centred design in global health: A scoping review of applications and contexts. PloS one. 2017;12(11):e0186744.
- 25. Boivin A, L'Esperance A, Gauvin FP, Dumez V, Macaulay AC, Lehoux P, et al. Patient and public engagement in research and health system decision making: A systematic review of evaluation tools. Health Expect. 2018;21(6):1075-84.

- 26. IDEO. Design Kit: The Field Guide to Human-Centered Design 2015 [Available from: https://www.ideo.com/work/human-centered-design-toolkit/.
- 27. IDEO & Riverdale. Design Thinking for Educators 2012 [Available from: <u>http://www.designthinkingforeducators.com</u>.
- 28. D. School at Stanford: Hasso Plattner Institute of Design at Stanford University; [Available from: https://dschool.stanford.edu/executive-education/dbootcamp. .
- 29. The Dalberg Group process 2019 [Available from: <u>https://www.dalberg.com/what-human-centered-design</u>.
- 30. British Design Council. The double-diamond [Available from: <u>https://www.designcouncil.org.uk/news-opinion/what-framework-innovation-design-councils-evolved-double-diamond</u>.
- 31. Wilson CE. Brainstorming pitfalls and best practices. Interactions. 2006;13(5):50-63.
- 32. Ericsson K, Simon HA. Verbal reports as data. Psychological Review. 1980;87(3):215-51.
- 33. Kuniavsky M. Observing the User Experience: A Practitioner's Guide to User Research. 1 ed. Kaufmann M, editor: Morgan Kaufmann; 2003. 575 p.
- 34. Verne GB, Bratteteig T. Inquiry when doing research and design: Wearing two hats. IxD&A. 2018;38:89-106.

#### Appendix 1.

Logic model built showing the main findings (barriers and facilitators) from the IHC primary school process evaluation.

		FACILITATO		
		Factors that facilitated implementation, o		
The IHC primary school intervent	tion	> Effect modifiers	Intermediate effects	Desirable effects
<ul> <li>Value of the intervention</li> <li>Most of the children, teachers, and parents liked the IHC materials because they found them beneficial, interesting, and fun for the children.</li> <li>Teachers valued that the IHC content addressed both social and academic issues.</li> <li>Compatability with the curriculun</li> <li>Science teachers felt that they were best suited to teach the IHC content and they saw value in the IHC content.</li> <li>Compatability with teachers' teaching styles.</li> <li>Most of the teachers found that the design of the IHC lessons was compatible with their teaching styles.</li> <li>Differentiated instruction</li> <li>The IHC materials facilitated flexibility to communicate in local languages. This enabled children to better understand the content.</li> <li>The IHC lessons facilitated the use of creative teaching methods that enabled children with different capabilities to participate in large classes. These included role playing, use of learning aids, and classroom discussions.</li> <li>Taning and understanding of the content.</li> <li>The IHC content was new for most teachers and some were concerned about their understanding of the content.</li> <li>The teachers' training workshop was useful and the methods used in the workshop were appropriate for introducing the project, and familiraising the teachers with the content and how to teach it to the children.</li> <li>Although teachers perceived the need for a longer training workshop, this might not be feasible or necessary.</li> </ul>		<ul> <li>Incentives</li> <li>Support of the school leadership and conducive working conditions, as well as feeling that the IHC lessons were important, appear to have been sufficient incentives for teaching the IHC lessons.</li> <li><b>Exachers' competencies</b></li> <li>The skills required to teach the IHC content are largely those that any good teacher would have, like caretivity, communication skills, and time management skills.</li> <li><b>Dositive learning environment</b></li> <li>Teachers created a positive learning environment for the children generally, and specifically during the IHC lessons.</li> <li><b>Eachers that could facilitate scaling up</b></li> <li>Teachers pointed out the importance of engaging families and communities for the lessons to be effective.</li> <li>Community involvement and sensitization of all of the school staff is important for scaling up the IHC program.</li> </ul>	<ul> <li>Teachers' motivation</li> <li>Teachers were motivated to teach the IHC lessons for several reasons, including their perception that the content was important, how the IHC program was introduced to them, and support from the IHC team and school authorities.</li> <li>Teachers' self-efficacy</li> <li>Some teachers started out lacking confidence teaching the content for the first time. However, many found that the children's enthusiasm for the lessons made them more confident.</li> <li>Teachers' attitudes</li> <li>Teachers' attitudes Desitive attitudes towards teaching the IHC lessons, particularly in relation to the content being new and valuable to them as well as to the children.</li> <li>Children's motivation to learn: The children that attended the IHC lessons were motivated.</li> <li>Positive experience</li> <li>Teachers experienced the IHC content as interesting and important.</li> <li>The children reported sharing what they learned and practicing it at home. Parents appeared positive about this.</li> <li>Teachers, parents, and children support spreading the IHC program to other schools and other ages.</li> </ul>	<ul> <li>Observed effects</li> <li>Use of the IHC learning resources led to a large improvement in the ability of children to assess claims about the effects of treatments, which was sustained for at least one year.</li> <li>Potential effects</li> <li>Nearly everyone interviewed thought that the children learned something important from the IHC resources and many thought that it improved their decision- making.</li> <li>Other potential benefits of the IHC program include learning and improved relationships between children and adults, and improvements in English and numeracy.</li> </ul>
		BARRIER		
The IHC primary school intervention	5	Effect modifiers	Intermediate effects	Undesirable effects
Adding on to the curriculum The IHC lessons were added on to what was already in the curriculum.	additiona as appro this. In a teachers' but Teachers but The majo were in o and som Concept, used tree been use effective Children's I > Children	tent that the IHC lessons require al work, it may be important (as well priate) to compensate teachers for ddition, certificates recognizing the achievements might be appreciated. eliefs rity of teachers had beliefs that conflict with some of the examples etimes directly in conflict with a Key particularly the concept that widely stments or treatments that have d for a long time are not necessarily or safe.	<ul> <li>Time constraints</li> <li>Nearly all the teachers in the trial were able to complete all nine IHC lessons, but not always to their satisfaction. Support from the school authorities was important for ensuring that they had time.</li> <li>The majority of the children confirmed that they attended all nine lessons, but some children did not have enough time to complete the exercises and classroom activities.</li> <li>Attendance</li> <li>Mostly resulting from the parents' failure to pay the school fees on time was a common problem</li> <li>Factors that could impede scaling</li> <li>It is important to collaborate with the Ministry of Education and the National Curriculum Development Centre to incorporate the IHC lessons onto the primary school curriculum.</li> </ul>	<ul> <li>Observed effects</li> <li>No adverse effects were reported by participants or observers in the trial.</li> <li>Potential effects</li> <li>Teachers experienced stress from their working conditions and teaching something new as an add on to what they were already doing.</li> <li>Teachers and parents expressed concerns about the potential for conflict between children and adults resulting from children challenging their authority. However, they did not report actual conflicts.</li> </ul>