

GALSPEC2021 16/4/21

MAVIS: Sharper than JWST, deeper than HST

Giovanni Cresci (INAF-Arcetri) on behalf of the MAVIS team











A brief History

- "ESO Community Days" annual workshop to discuss future instrumentation and upgrades:
 - 2015+2016, a visible MCAO capability gathered most interest
 - Concept initially presented by Simone Esposito (INAF Arcetri)
- July 2017: Australia joined ESO as strategic partner
- October 2017: consortium formed to address ESO phase A call, with INAF, LAM and Australian Astronomical Optics (AAO, including ANU, MQ & UniSyd)
- November 2018: MAVIS awarded agreement for phase A conceptual design study by ESO
- May 2020: Phase A review passed

× / △ \\ V

 April 2021: construction agreement with ESO and Phase B kickoff







PI: F. Rigaut

(AAO-STROMLO)

MAVIS CONSORTIUM

INAF
ISTITUTO NAZIONALE
DI ASTROFISICA
NATIONAL INSTITUTE
FOR ASTROPHYSICS



AO system engineering & numerical simulations Opto-mechanics Instrument Software NGS WFS

10h time difference!



Australian

University

National

Project Office (Stromlo) LGS WFS, AO expertise RTC & AO control Post-focal instrumentation: Imager, spectrograph, IFU front-end

MACQUARIE University



Post-processing

AO expertise

+ES+ 0 +

Observatory interfaces, LGSF, Deformable Mirrors



VLT Adaptive Optics Facility

- Upgrade of VLT UT4 since 2016 with AO fully integrated into the telescope
- Key technical components:
 - Deformable secondary mirror with high actuator density (1170 actuators)
 - Four laser guide stars, 20W each, operating above specifications with high photon return
 - Both key for high performance in the **optical**

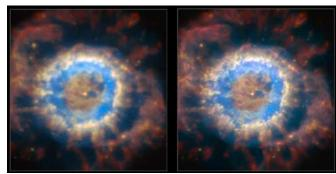
Full AOF science potential not being realized yet



MACQUARIE University

Australian National University -CM






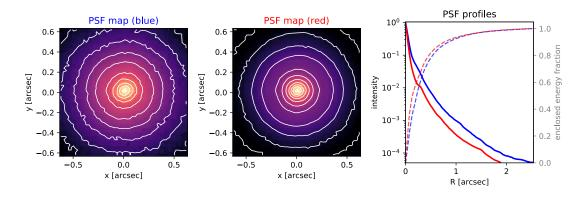




Single conjugate AO in the visible

- Optical AO much harder $(r_0 \sim \lambda^{6/5})$
- 650nm images from SHARK-VIS ForeRunner@LBT+FLAO
 - Adaptive secondary
 - 0.8" seeing
 - 50% Strehl ratio!
 - 18 milliarcsec FWHM
- Similar examples from:
 - SPHERE @VLT
 - MAG-AO @Magellan
 - MUSE Narrow Field Mode
- Visible AO is feasible!





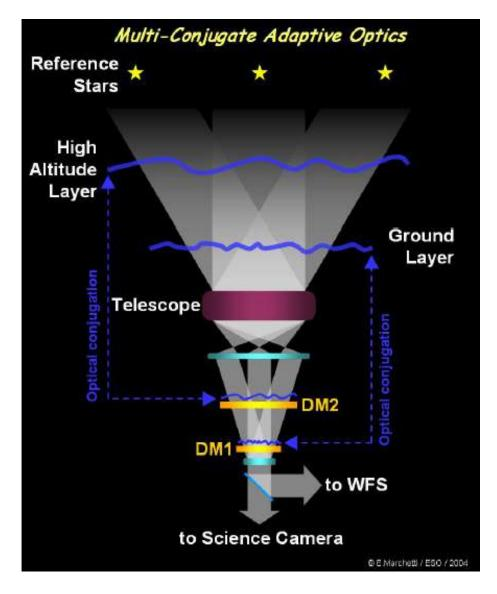
MAVÍS

MUSE NFM, Marasco, GC et al. 2020



MULTI conjugate ao (MCAO)

- Classical SCAO has limited corrected field of view and heavy PSF variations
- MCAO uses multi deformable mirrors, optically conjugated to different distances from the telescope, to correct aberrations produced by different layers
- Each mirror is driven by several wavefront sensors using different stars or LGS in the field, to reconstruct the 3D structure of the atmosphere








MCAO in the NIR

see also MAD@VLT with NGS



... MCAO in optical has never been done before!



Expected

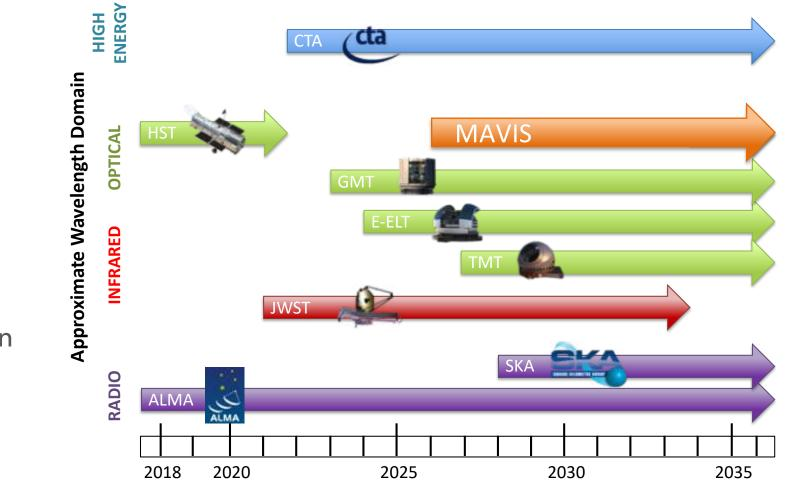
First Light

~2027



The need for MAVIS

MAVIS operations overlap with forthcoming era of high sensitivity, high resolution astronomy with large telescopes



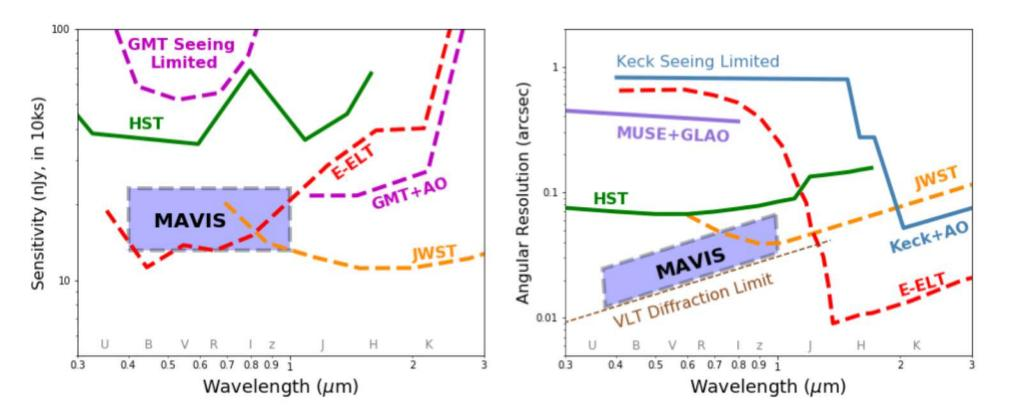
Expected Dates of Operation

MAVIS will fill the gap at optical wavelengths in the post-HST era





deeper than HST, Sharper than JWST



MAVIS in the optical will provide comparable sensitivity to JWST and ELTs, but with higher angular resolution





What is **MAVIS**

Uses VTL UT4 AO Facility


- Existing deformable secondary
- Existing laser guide star facility (4x2)

AO Module

- Visible (VRI, UB goal)
- 30"x30" field of view corrected
- FWHM ≈ 20mas (V band)
- Strehl ratio ≈ 15% (V band)
- Sky coverage ≈ 50% @ Gal. pole

Imager

- 30"x30" FoV, 7.3 mas pixel
- U-z bands (Diffraction limited V-z)
- 4Kx4K pixels
- Wide + narrow band filters
- V=29.5 in 1 hr (5 *σ*)



MAVIS - MCAO-Assisted Visible Imager & Spectrograph

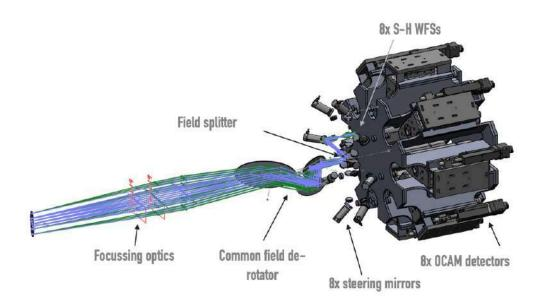
IFU Spectrograph

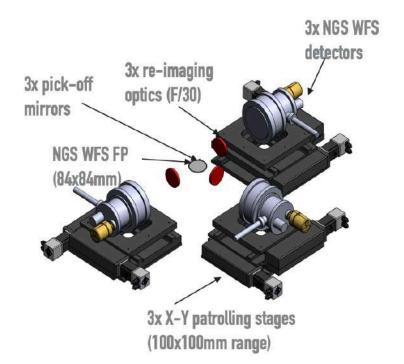
- image slicer IFU
- 25 mas and 50 mas spaxels
 - 2.5"x3.6" and 5"x7.2" FoV
- R~5000 and ~12000
- λ = 370-1000 nm
- 4 interchangeable VPH gratings
- 15% encircled energy in 50 mas spaxels

AO module

NGS Wavefront Sensors

- Up to 3 NGS sensed in J+H band
- H≈20 in 2 arcmin patrol field
- Tomographic truth sensing





LAM

AO-

LGS Wavefront Sensors

• 8 LGS S-H WFS

Australian National University

• INAF

ISTITUTO NAZIONALI DI ASTROFISICA

NATIONAL INSTITUT

- 17.5" radius circular asterism
- including FP steering mirrors and FoV derotation



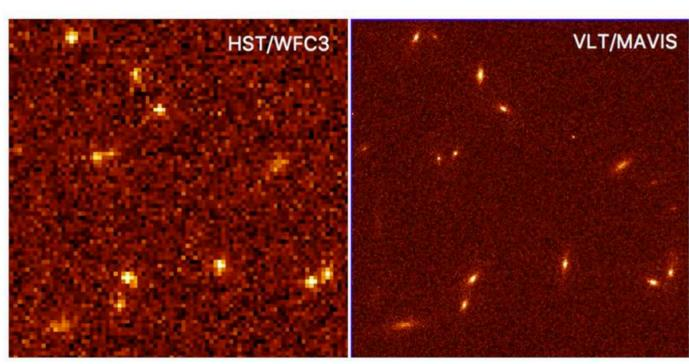
MACQUARIE University

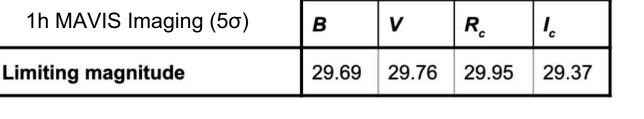
Imager

- 30"x30" FoV
- 7mas pixel
- U-z coverage (Diffraction limited imaging V-z)
- 4Kx4K detector pixels
- Wide + narrow band filters

12







-CAA

LAM

Australian National University

+ INAF

ISTITUTO NAZIO DI ASTROFISICA



In 10 hours, MAVIS can reach a 5σ limiting mag of 30.4 AB in the I band.

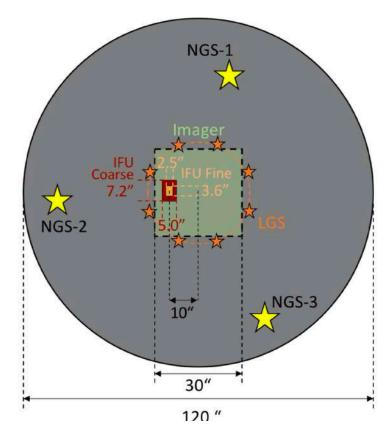
This is about 1 mag deeper than the HST UDF in i775 (96h)

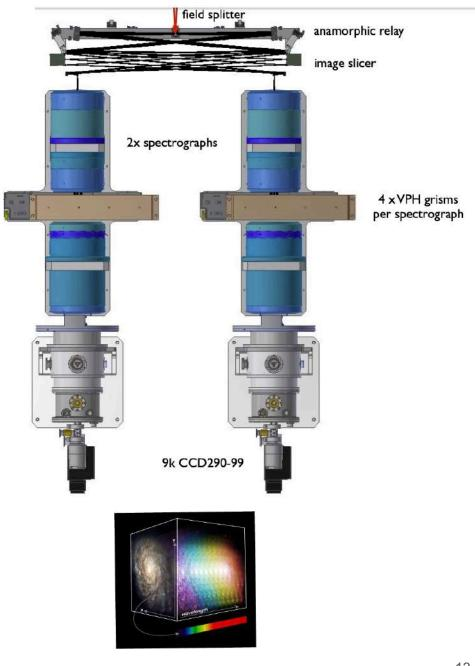




IFU Spectrograph

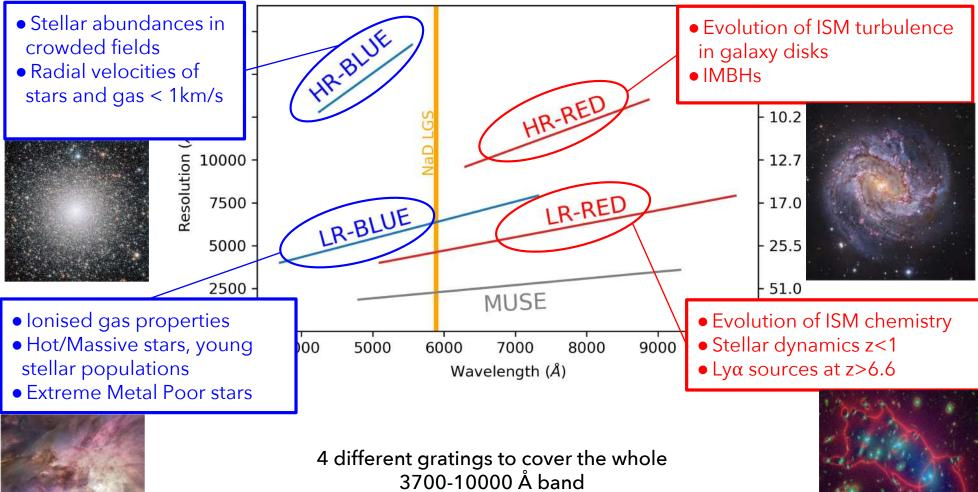
- Two spectrographs 9k x 9k detectors
- image Slicer IFU
- R band diffraction limit = 19 mas
- spaxel ~25 mas: fov ~3.6"x2.5"
- spaxel ~50 mas: fov ~7.2"x5"
- R~4000-15000
- $\lambda \sim 370 1000 \text{ nm}$







IFU Spectrograph

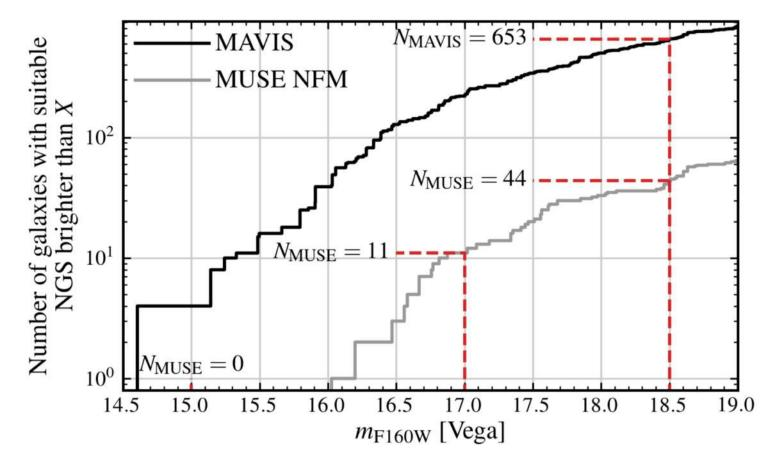


optimized for different science requirements





Sky Coverage



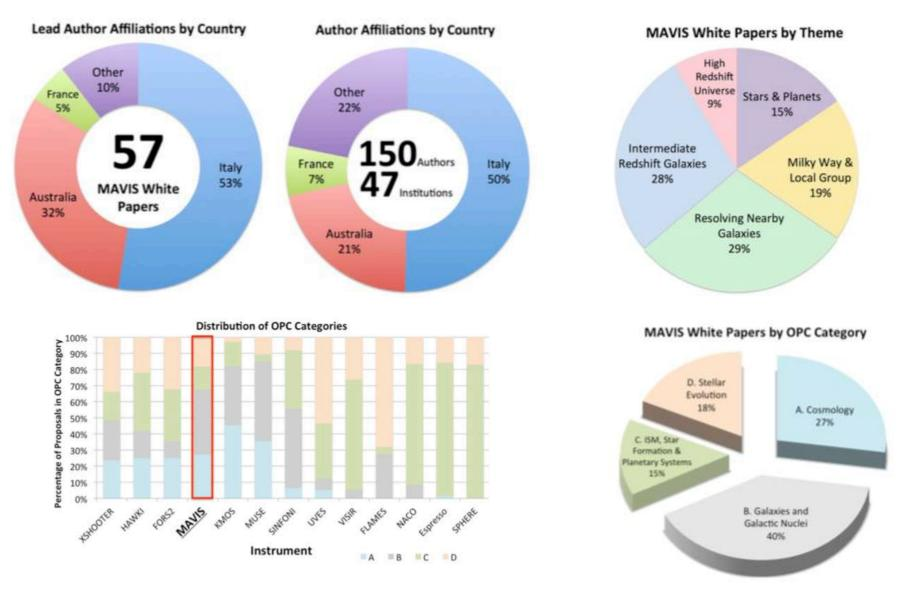
- Use Case: No. of observable intermediate-z galaxies in GOODS-S, COSMOS and UDS with MAVIS and MUSE-NFM as a function of (faintest) NGS magnitude
- MAVIS sky coverage gives > 1 order of magnitude more targets

⇒ MAVIS makes statistical samples possible



SCIENCE with MAVIS: White papers



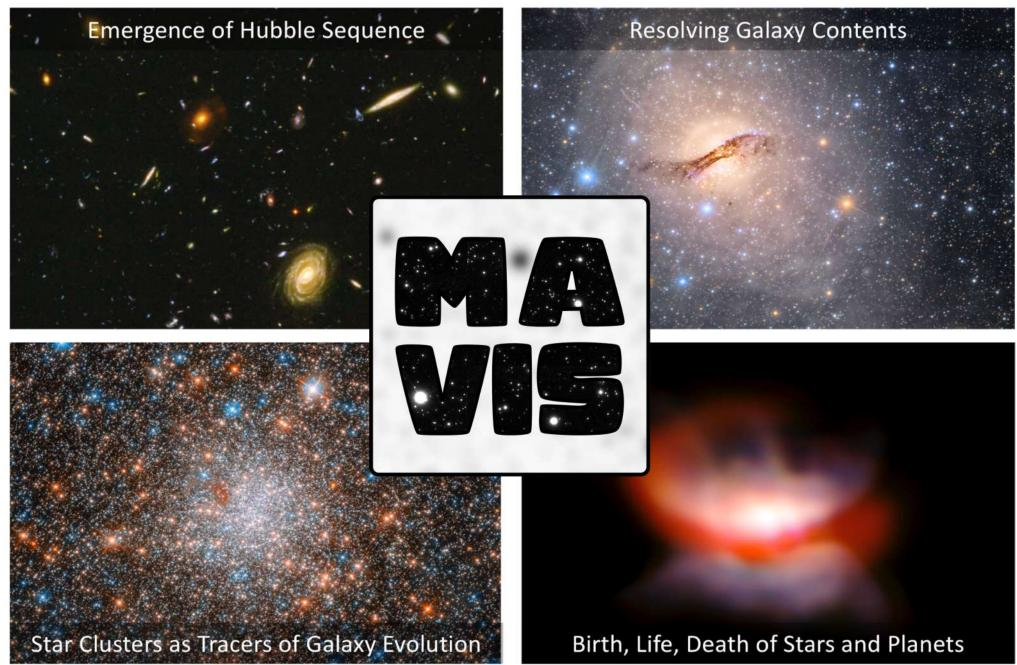




A general purpose instrument!



Complete science case: https://arxiv.org/abs/2009.09242

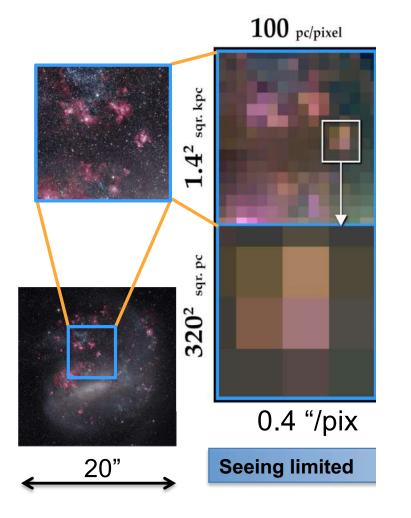




Resolving Galaxy Contents

Image Credits: M. Seibert

LMC at 48Mpc



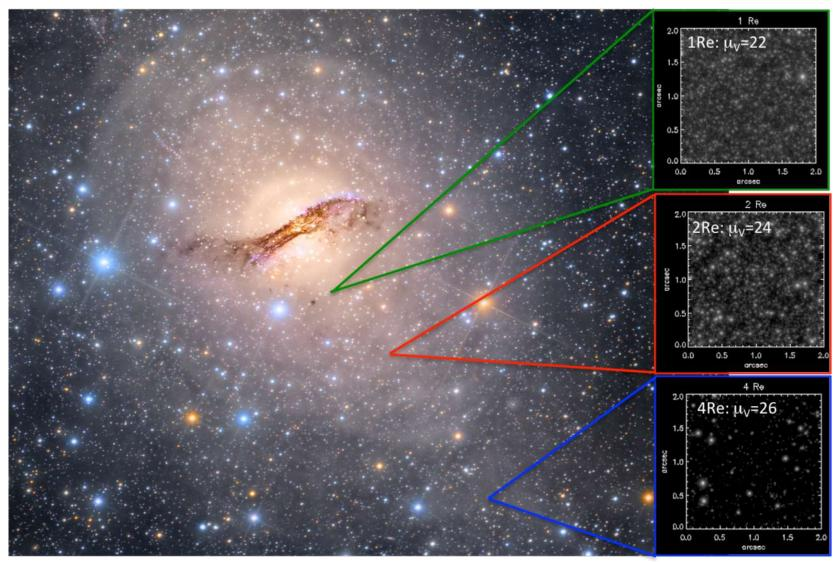
Resolving complexity in galaxies beyond the local group



Resolving galaxy contents: Beyond local group

+ INAF

ISTITUTO NAZIONALE DI ASTROFISICA



CEN A simulated MAVIS frames

Australian National University




MACQUARIE University

LAM 💉

AXO-

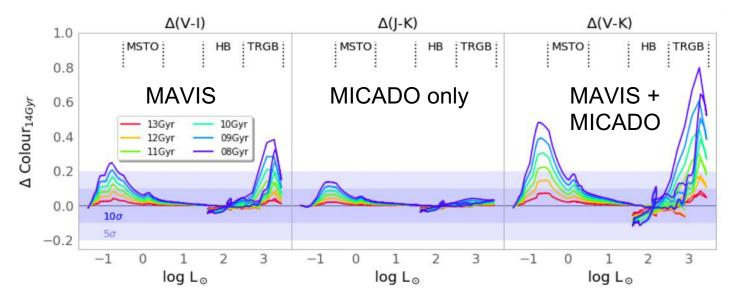
Resolving galaxy contents: Beyond local group



+ INAF

ISTITUTO NAZIONALE DI ASTROFISICA Australian National University

- Key future facilities JWST and ELT are not well-optimized for <1μm</p>
- MAVIS is <u>crucial</u> to provide optical coverage at matched angular resolution to ELT in the IR





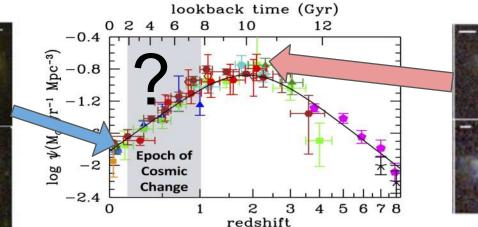
MACQUARIE University

LAM

AO-

Emergence of the Hubble Sequence

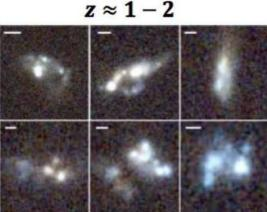
 $z \approx 0.3 - 0.6$



+ INAF

ISTITUTO NAZI DI ASTROFISIC Australian National University AXT-

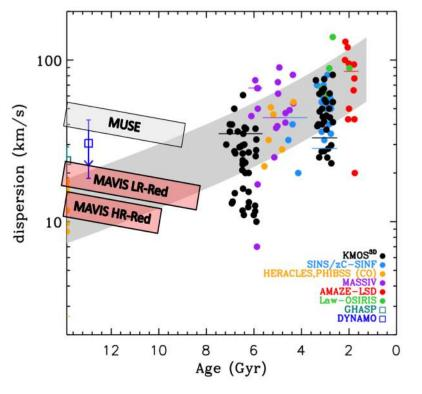
LAM



MACQUARIE University

- The Hubble Sequence becomes established between z=1 and today
- Galaxies change from turbulent and clumpy to regular and dynamically cold
- Change in feedback processes? Bulge formation and disk growth?

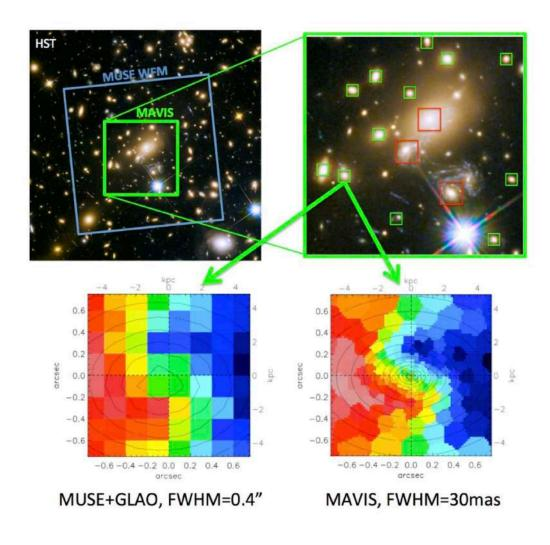
⇒ Only MAVIS has sufficient spectral and spatial resolution to disentangle gravitational and non-gravitational processes





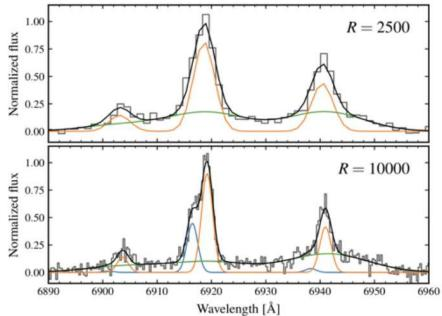


Emergence of the Hubble Sequence



Kinematics on Sub-Kiloparsec Scales at z~0.5:


- High spatial resolution <0.1" required for precise kinematic classification
- High spectral resolution needed to pin down cold disk dispersion and identify additional components







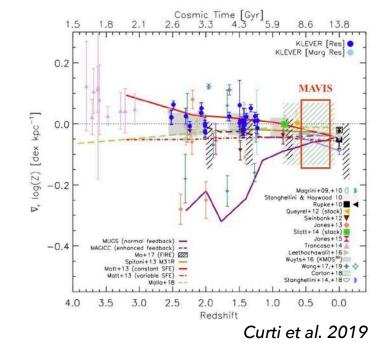
Emergence of the Hubble Sequence

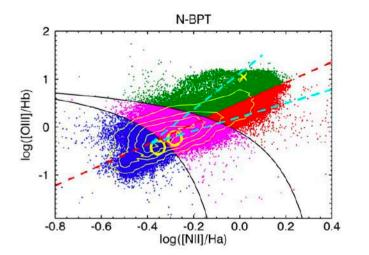


3 5 10 15 20 2 Integrated H α signal-to-noise


Resolved chemical and physical properties of the ISM (e.g. metallicity, ionisation, densities etc)

on scales <100 pc up to z~0.15!







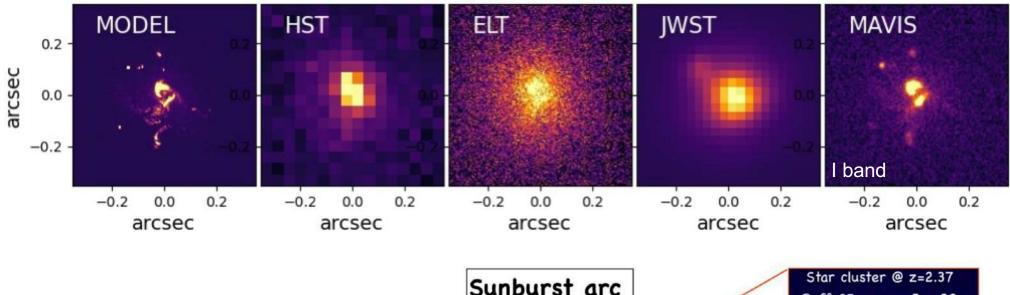




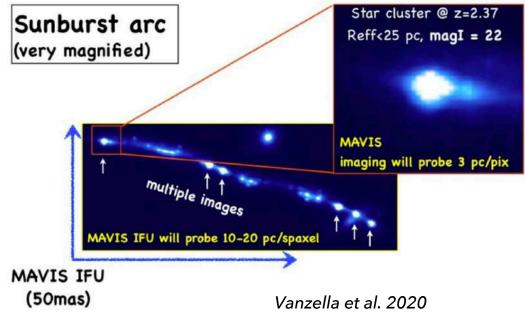


High-z Galaxies

Simulated galaxy at z~5 from Pallottini et al. 2017



MAVIS will **resolve** the internal rest frame UV structure of high-z galaxies, identify **globular cluster precursors** up to the reionization epoch and quantify their ionizing photon production efficiency







Schedule and Risks

Phase Name	Start	Finish	Dur.	2019	2020	2021	2022	2023	2024	2025	2026	2027
Phase A - Concept study	02/2019	06/2020	1.3yr									
Phase B - Preliminary design	08/2020	02/2022	1.4yr									
Phase C - Final design	03/2022	03/2023	1.1yr									
Long lead item procurement	07/2022	11/2023	1.4yr									
Phase D - MAIV	04/2023	12/2026	3.7yr									
Phase E - Installation & Commissioning	01/2027	08/2027	8mo									

- Agreement signature in few days (April 2021)
- Consortium has already started the phase B work
- Schedule brings us **in line with ELT commissioning** & MICADO SCAO
- Risks include:
 - Funding (missing €2-4M) may be challenging in time of COVID
 - International travel impossible because of COVID





Science Meeting

- First MAVIS Science Workshop November 2018 in Sydney
- Second Science Meeting November 2019 in Galileo Galilei's villa in Arcetri





• Given the current pandemic restrictions the second upcoming MAVIS Science Meeting will be fully online:

MAVIS online Science Meeting July 5-9, 2021 <u>https://indico.ict.inaf.it/event/1420/</u>

Registration open!





- Diffraction limit optical imaging and spectroscopy is coming
- A joined Australian, Italian and French effort in technology and science
- A new discovery window: sharper than JWST, deeper than HST
- An unique, multipurpose instrument, complementary with existing and forthcoming facilities
- Expected first light ~2027
- Upcoming Science Meeting July 5-9, 2021 (https://indico.ict.inaf.it/event/1420/)



Interested? Want more info? Science case: <u>https://arxiv.org/abs/2009.09242</u> Follow the blog: <u>www.mavis-ao.org</u> Subscribe to the mailing list: <u>http://eepurl.com/ghyq35</u> email: <u>project-scientist@mavis-ao.org</u> giovanni.cresci@inaf.it

