S. Nesmachnow *et al.*; Revista Facultad de Ingeniería, No. xx, pp. x-x, 20xx

# Title: Optimizing household energy planning in smart cities: a multiobjective approach

Authors: Sergio Nesmachnow<sup>1</sup> https://orcid.org/0000-0002-8146-4012 Giovanni Colacurcio<sup>2</sup> https://orcid.org/0000-0002-1489-0329 Diego Gabriel Rossit<sup>3\*</sup> https://orcid.org/0000-0002-8531-445X Jamal Toutouh<sup>4</sup> https://orcid.org/0000-0003-1152-0346 Francisco Luna<sup>5</sup> https://orcid.org/0000-0002-0455-7223

[1] Faculty of Engineering, Universidad de la República, Uruguay

[2] Faculty of Engineering, Universidad de la República, Uruguay

[3] INMABB, Department of Engineering, Universidad Nacional del Sur (UNS)-CONICET, Argentina

[4] Computer Science and Artificial Intelligence Laboratory, Massachusetts Institute of Technology, United States of America

[5] Department of Languages and Computer Science, Universidad de Málaga, Spain

Corresponding author: Diego Gabriel Rossit E-mail: <u>diego.rossit@uns.edu.ar</u>

## DOI: 10.17533/udea.redin.20200587

To appear in:

Revista Facultad de Ingeniería Universidad de Antioquia

Received:	December 10, 2019
Accepted:	June 05, 2020
Available Online:	June 05, 2020

This is the PDF version of an unedited article that has been peer-reviewed and accepted for publication. It is an early version, to our customers; however, the content is the same as the published article, but it does not have the final copy-editing, formatting, typesetting and other editing done by the publisher before the final published version. During this editing process, some errors might be discovered which could affect the content, besides all legal disclaimers that apply to this journal.

Please cite this article as: S. Nesmachnow, G. Colacurcio, D. G. Rossit, J. Toutouh and F. Luna. Optimizing household energy planning in smart cities: a multiobjective approach, *Revista Facultad de Ingeniería Universidad de Antioquia*. [Online]. Available: https://www.doi.org/10.17533/udea.redin.20200587





Revista Facultad de Ingeniería, June 5, 2020

# Optimizing household energy planning in Smart cities: a multiobjective approach



Optimización de la planificación energética en hogares inteligentes: un enfoque multiobjetivo

Authors: Double-blind review

#### **KEYWORDS**:

Smart cities, household energy planning, Evolutionary computation, Multiobjective optimization, Mixed integer programming

Ciudades inteligentes, Planificación energética de hogares, Algoritmos evolutivos, Optimización multiobjetivo, Programación mixta-entera

ABSTRACT: This article presents the advances in the design and implementation of a recommendation system for planning the use of household appliances, focused on improving energy efficiency from the point of view of both energy companies and end-users. The system proposes using historical information and data from sensors to define instances of the planning problem considering user preferences, which in turn are proposed to be solved using a multiobjective evolutionary approach, in order to minimize energy consumption and maximize quality of service offered to users. Promising results are reported on realistic instances of the problem, compared with situations where no intelligent energy planning are used (i.e., 'Bussiness as Usual' model) and also with a greedy algorithm developed in the framework of the reference project. The proposed evolutionary approach was able to improve up to 29.0% in energy utilization and up to 65.3% in user preferences over the reference methods.

RESUMEN: Este artículo presenta los avances en el diseño e implementación de un sistema de recomendación para planificar el uso de electrodomésticos, enfocado en mejorar la eficiencia energética desde el punto de vista tanto de las compañías de energía como de los usuarios finales. El sistema propone el uso de información histórica y datos de sensores para definir instancias del problema de planificación considerando las preferencias del usuario, que a su vez se proponen resolver mediante un enfoque evolutivo multiobjetivo, para minimizar el consumo de energía y maximizar la calidad del servicio ofrecido a los usuarios. Se informan resultados prometedores en casos realistas del problema, en comparación con situaciones en las que no se utiliza una planificación energética inteligente (es decir, modelo 'Bussiness as Usual') y también con un algoritmo goloso desarrollado en el marco del proyecto de referencia. El enfoque evolutivo propuesto fue capaz de mejorar hasta el 29.0 % en la utilización de energía y hasta el 65.3 % en las preferencias del usuario sobre los métodos de referencia.

# 1. Introduction

highly demanding environmental standards, energy management was initially initiated by all types of orga-<sup>5</sup> nizations worldwide to reduce both the incurred monetary costs and their carbon footprint in their operation (1). Lately, with the "smartization" of power  $_{25}$  as they target citizen engagement, environment progrids, the citizens come into play, as they can be encouraged to shape their demand profiles to increase the <sup>10</sup> sustainability of the domestic tasks (2: 3).

In order to guarantee increased access to energy resources at affordable costs, either for citizens or orga-30 has been 12,906 KWh of electricity (5), with an annual nizations, effective energy management policies must be implemented, together with easy-to-use computer-<sup>15</sup> assisted applications for both electricity producers and end-users. However, the requirements of these applica-

tions will be fairly different for each of these to agents. On the one hand, companies may want to be capable of performing realistic simulations, as well as control-Aiming at being economically competitive  $\operatorname{within}_{20}$  ling and planning the electricity market. On the other hand, citizens have to be provided with applications that ease them to monitor and manage the energy consumption at household level. These applications are clearly under the context of the smart city paradigm, tection, and economic considerations to provide a good Quality of Service (QoS) and user experience (4).

By 2018, the average household energy consumption reported by the US Energy Information Administration growing rate of approximately 0.9% (5). In Europe, the figure is less than 10,000 KWh, but also significant as it represents 21.4% of the total energy consumed by households, which is 27.2% of total energy consump-



tion in EU (6). Temperature control and electronic and kitchen appliances are those that most contribute to the consumption (ranging from 65% to 75%), and this pattern is fairly similar worldwide, even in devel-5 oping countries.

But energy efficiency at domestic level can be improved 55 this article, and a review of related works. by accurately planning the usage of deferrable appliances, that is, those devices whose demand for energy can be postponed or interrupted (dishwashers, wash-

<sup>10</sup> ing machines, etc.), with little-to-no impact on the QoS provided to the users (2; 3). In this context, citizens can be aware of different electricity prices and the availability of sustainable, yet not-storable energy generated by renewable sources, to properly schedule the <sup>60</sup> riod (e.g., daily, weekly, etc.). The problem consists 15 operation of these appliances.

The aim of this work is to extend our previous conference article (7) presented at the Ibero-American Congress of Smart Cities ICSC-CITIES 2019, which 65 period of time in which end-users prefer to use the addresses the problem of planning household appli-<sup>20</sup> ances considering user preferences. For the purpose of

- providing a recommendation system for the end-users, two conflicting objectives, namely maximizing the user satisfaction (measured in terms of the QoS provided<sub>70</sub> solve this problem. with respect to the given preferences) and minimizing
- <sup>25</sup> the total energy consumed (in terms of the total cost of the electricity bill), are considered. The novel contributions of this research include the formulation of a newly developed mixed-integer mathematical programming model of the problem. This has been addressed
- 30 with an exact solver that may serve as a baseline for comparing with the EA, on the basis of the smaller instances.

This work has been developed under the context of<sup>8</sup> the Cloud Computing for Smart Energy Management  $_{35}$  (CC-SEM) project (8; 9), which proposes building an integrated platform for smart monitoring, controlling, and planning energy consumption and generation in ur-

- computational intelligence, Internet of Things, High 40 Performance Computing and Cloud Computing, and
- specific hardware for energy monitoring/control are the key enabling pillars of the project.

The article is organized as follows. Section 2 presents the formulation of the multiobjective household energy <sup>45</sup> consumption planning and a review of related works. The proposed evolutionary approach for household en-

ergy planning is described in Section 3. The experi- $_{95}$  such a surplus are penalized. mental analysis is reported in Section 4. Finally, Section 5 presents the conclusions and the main lines of 50 future work.

#### 2. The household energy planning problem

This section introduces the household energy planning problem, the multiobjective formulation addressed in

#### 2.1 General considerations

The goal of the study is to develop a system to help end-users to take appropriate decisions concerning the use of household appliances in a given planning pein scheduling the use of different household appliances to minimize the energy household costs while considering end-user preferences (customer satisfaction). These can easily become conflicting interests (10) since the appliances might not be the one that minimizes the energy cost. Therefore, an optimization model that takes into account the end-user preferences, electricity prices, and the available contracted power is devised to

The planning period is divided in slots considering the user preferences. For every slot, each user can indicate a value that represents the priority of using a certain appliance in that time. Higher values of priority rep-<sup>5</sup> resent a higher desire of using the appliance. In case that users do not indicate their preferences, machine learning is applied to infer preferences from the analysis of historical utilization data. Classification methods can also be applied to characterize the household power consumption, regarding neighboring houses and socioeconomical data, such as for other public services (11). The problem formulation assumes that the energy cost is known for each time interval. In general, these values are publicly available from the energy companies, for ban scenarios. Technologies such as Big Data analysis, <sup>85</sup> example from the National Electricity Company (UTE for its Spanish acronym) in Uruguay. Also, the maximum contracted power for each user is known, from the contract details provided by the energy company. The contracted maximum power can only be surpassed <sup>90</sup> by a small amount in a short period of time, without causing a short circuit. In line with informal surveys performed to energy practitioners implemented for this study, the users are allowed to use up to 30% more than the maximum energy. However, schedules that include

### 2.2 Problem formulation

The multiobjective version of the household energy planning problem addressed in this article considers the following sets:



- sents a house in a city;
- a set of minutes  $T = (t_1 \dots t_{|T|})$  in the planning period;
- $\mathbf{5}$ each user u;

And the following parameters:

15

- a parameter  $W^u$  indicates the maximum electric power contracted by user u:
- 10 • a penalty term  $\rho$  applied to those users that surpass the maximum electric power contracted;
  - a parameter  $D_l^u$  indicates the average time of utilization for user u of appliance  $l \in L^u$ ;
  - a parameter  $C_t$  indicates the utilization cost (per kW) of the energy in time t;
  - a parameter  $P_l^u$  indicates the power (in kW) consumed by appliance l:
  - a parameter  $UP_{lt}^u$  indicates the preference of user u to use the appliance  $l \in L^u$  at time t.
- a parameter  $C_t$  indicates the energy cost at time 20 t.

Parameter  $UP_{lt}^{u}$  considers the energy consumption measurements of electrical devices reported by Kolter and Johnson (12). For each minute of the day, in the

<sup>25</sup> period of a month, the user preference is defined considering how many times each appliance was turned on for each appliance at that minute. Parameter D uses consumption values of user appliances from a representative day. The usage duration of the appliance was 30 studied, defined as the number of consecutive minutes in which it remained powered on (13).

Two alternatives are defined for defining the penalty model used for those situations in which the household consumption exceeds the maximum power contracted.

- <sup>35</sup> The first alternative (soft penalty) is when the user exceeds the maximum power contracted for less than 30%of it. This is the maximum value of energy consumption that can exist without a short circuit occurring. In that case, the solution is penalized by a 30% of  $\rho$ . The
- <sup>40</sup> second scenario (hard penalty) is when the user exceeds the maximum power contracted in a value greater than or equal to 30%. Therefore, those plannings are penalized entirely by the penalty term  $\rho$ .

Lets consider the binary variable  $x_{lt}^u$ , that indicates if 45 user u has appliance  $l \in L^u$  turn on at time t; and 65 for energy consumption and the penalization for exvariable  $y_{lt}^u$  that indicates the time period in which user u has appliance  $l \in L^u$  turned on continuously (without intermediate turn off) from time t.  $y_{lt}^u =$ 

• a set of users  $U = (u_1 \dots u_{|U|})$ , each user repre- m - j with  $m = \max r/\forall t' \in (t, r) x_{lt'}^u = 1$ . Addition-50 ally, lets consider binary variables  $\delta^u_{lt}$  which is 1 when the continuous usage appliance l by user u from time tis equal to or larger than the average time of utilization for user u of appliance  $l \in L^u$ , 0 otherwise;  $\psi_t^u$  which • a set of domestic appliances  $L^u = \left(l_1^u \dots l_{|L|}^u\right)$  for is 1 when the consumed energy by user *u* at time *i* is  $l_{55}$  exceeds the maximum power contracted by that user, 0 otherwise; and  $\Psi_t^u$  which is 1 when the consumed energy by user u at time t is exceeds in more than 30% the maximum power contracted by that user, 0 otherwise. Then, the problem can be formulated as a mixed-60 integer programming (MIP) model as follows:

$$\max f(X) = \sum_{u \in U} \sum_{l \in L^u} \sum_{\substack{t \in T \\ t \le |T| - D_l^u}} \left( \delta_{lt}^u \left( \sum_{\substack{t \in T \\ t \le t' < t + D_l^u}} UP_{lt'}^u \right) \right)$$
(1)

$$\min g(X) = \sum_{u \in U} \sum_{t \in T} \sum_{l \in L^u} \left( x_{lt}^u P_l^u C_t + \rho \left( 0.3 \psi_t^u + 0.7 \Psi_t^u \right) \right)$$
(2)

Subject to

l

u/u

$$y_{lt}^{u} = y_{l(t+1)}^{u} x_{lt}^{u} + x_{lt}^{u},$$
  
$$\forall \ u \in U, l \in L^{u}, t \in T, t < t_{|T|}$$
(3)

$$\int_{lt_{|T|}}^{u} = x_{lt_{|T|}}^{u}, \ \forall \ u \in U, l \in L^{u}$$
 (4)

$$y_{lt}^u \le D_l^u, \ \forall \ u \in U, l \in L^u, t \in T, t \le t_{|T| - D_l^u}$$

$$\tag{5}$$

$$\delta_{lt}^{u} \le 1 - \frac{D_l^u - y_{lt}^u}{D_l^u}, \ \forall \ u \in U, l \in L^u, t \in T$$

$$(6)$$

$$\psi_t^u \ge \frac{\sum_{l \in L^u} P_l^u x_{lt}^u - W^u}{\sum_{l \in L^u} P_l^u}, \ \forall \ u \in U, t \in T$$

$$(7)$$

$$\Psi_t^u \ge \frac{\sum_{l \in L^u} P_l^u x_{lt}^u - 1.3W^u}{\sum_{l \in L^u} P_l^u}, \ \forall \ u \in U, t \in T$$
(8)

$$\in \{0,1\}, \ \forall \ u \in U, l \in L^u \tag{9}$$

$$\Psi^{u} \subset \{0, 1\}, \quad \forall \ u \in U, l \in L^{u} \tag{10}$$

$$\begin{split} \mathbf{f}_t \in \{0,1\}, \forall u \in \mathcal{O}, v \in \mathcal{L} \end{split} \tag{10}$$

$$r_{u}^{u} \in \{0,1\}, \forall u \in U, i \in L, i \in I$$

$$(11)$$

$$r_{u}^{u} \in \{0,1\}, \forall u \in U, i \in L^{u}, i \in I$$

$$(12)$$

$$w_{lt} \in [0, 1], \quad \forall \ w \in 0, \quad v \in L, \quad v \in I$$

$$y_{lt}^{u} \ge 0, \ \forall \ u \in U, l \in L^{u}, t \in T$$

$$(13)$$

The problem proposes finding a planning function X = $\{x_{lt}^u\}$  for the use of each household appliance that simultaneously minimizes the cost of the total energy consumed, i.e., Equation (1) which include the charge ceeding the maximum power contracted, and maximizes the user satisfaction defined in Equation 2 (given the users' preference functions). In regard to restric-



tions, Equation (3) establishes the length of the interval of time that each appliance will be turn on for each user at each time slot. Equation (4) sets a boundary condition for variable  $y_{lt}^u$ . Equation (5) ensures that

- $_{5}$  the length of time an appliance will be on does not  $_{45}$  ences should adapt to the same planning. Additionally, exceed more than required by the user. Equation (6)sets  $\delta_{l_t}^u$  to be one when the length of time an appliance will be on is equal to the required by the user. Equation (7) enforces  $\psi_t^u$  to be one if the user exceeds
- tion (8) enforces  $\Psi_{I}^{u}$  to be one if the user exceeds the maximum power contracted for more than 30% (hard penalty). Equations (9)-(12) establish the binary nature of the variables. Equation (13) establishes that  $y_{lt}^u$ <sup>15</sup> is a non-negative continuous variable.

Equation (3) is not linear. In order to get a linear model, linearization of (14) is applied to obtain a linear model without increasing the number of integer variables. Therefore, continuous variable  $s_{l(t+1)j}^{u}$  is intro- $_{20}$  duced and Equation (3) is replaced by Equations (14)- $_{60}$  that it is possible to reduce the energy consumption (18).

$$\begin{aligned} y_{lt}^{u} &= s_{l(t+1)t}^{u} + y_{l(t+1)}^{u} - |T|(1 - x_{lt}^{u}) + x_{lt}^{u}, \\ &\forall \ u \in U, l \in L^{u}, t \in T, t < t_{|T|} \end{aligned} \tag{14}^{q} \\ s_{l(t+1)t}^{u} &\geq |T|(1 - x_{lt}^{u}) - y_{l(t+1)}^{u}, \\ &\forall \ u \in U, l \in L^{u}, t \in T, t < t_{|T|} \end{aligned} \tag{15} \\ s_{l(t+1)t}^{u} &\leq |T| - y_{l(t+1)}^{u}, \\ &\forall \ u \in U, l \in L^{u}, t \in T, t < t_{|T|} \end{aligned} \tag{16}^{T} \\ s_{l(t+1)t}^{u} &\geq 0, \ \forall \ u \in U, l \in L^{u}, t \in T, t < t_{|T|} \end{aligned} \tag{16}^{T} \\ s_{l(t+1)t}^{u} &\geq |T|(1 - x_{lt}^{u}), \\ &\forall \ u \in U, l \in L^{u}, t \in T, t < t_{|T|} \end{aligned} \tag{16}^{T} \end{aligned}$$

### 2.3 Related works

The analysis of the related literature allows identifying several hardware- and software-based methods <sup>25</sup> for household energy consumption characterization and <sup>80</sup> approach.

planning. The main related works are reviewed next. The main line of work related to the proposed research has been developed by Soares et al., who studied the household electricity demands and categorized a set 30 of appliances, according to their use and management<sup>85</sup> policy. strategies that can be applied to them (15). An ini-

- tial work (2) introduced a model based on integer nonlinear programming for energy utilization planning, with the aim of reducing cost. The authors applied
- to the maximum contracted power. The EA allowed to reduce up to 40% the energy cost for the users with respect to a reference scenario without demand management. Later, the authors proposed minimizing cost 40 and maximizing user satisfaction (3), which is the main 95 tainty associated with energy supply sources. Barbato

motivation for the work proposed in our research. Results showed that the cost reduction was 22-24%. However, no trade-off solutions were computed, so different users with equal contracted power and equal preferno studies were carried out in different urban levels (buildings, neighborhoods, etc.) or used real data.

Our previous work (16) presented a hardware and software platform for intelligent monitoring and planning <sup>10</sup> the maximum power contracted (soft penalty). Equa-<sub>50</sub> of energy consumption in homes. The proposed system integrates a hardware controller for energy efficiency, a communication protocol to improve data transmission, and a software module for planning and managing household devices. The proposed solution was <sup>55</sup> implemented applying the Internet of Things (IoT) paradigm, allowing the integration of computational intelligence techniques. A greedy algorithm was proposed for planning, considering user preferences and a maximum allowed power consumption. Results showed of a water heater to 38.9% and that two water heaters and an air conditioner can be optimized simultaneously without reducing QoS. These results suggest that the proposed approach is useful for energy consumption <sup>55</sup> planning in homes.

> Bilil et al. proposed a characterization of household appliances and a dynamic planning method for collaborative microgrids (17). Two multiobjective optimization problems were studied, accounting for the activation <sup>70</sup> and power profiles of appliances. A simulation procedure was applied to generate the instances of these problems and NSGA-II was used to solve them. The instances consisting in 40 microgrids that include a flexible deferrable appliance, such as a water heater, <sup>75</sup> and a non-flexible one (i.e., dishwasher). For the experiments, a residential load curve based on U.S. user profiles was used. The results showed that the load curve can indeed become very flat by applying the proposed bi-level multiobjective optimization scheduling

Geem et al. (18) proposed an Harmony search optimization algorithm to define charging schedule of an energy storage system with renewable power generators under dynamic electricity prices and demand charge

Although heuristic methods were generally used to solve energy scheduling problems (mainly due to the associated computational complexity (19)), other methods have also been applied to similar problems in the <sup>35</sup> an EA to minimize the cost of invoice and violations<sup>90</sup> related literature. For example, Guan et al. proposed an exact formulation for configuring the household energy planning while considering a variety of energy supply sources and electric demands (20). They solved the problem using CPLEX while considering uncer-



et al. modelled a problem of household energy planning with a non-cooperative game theoretical approach (21)where they considered dynamic energy prices in order to induce a reduction of demand peaks.

<sup>5</sup> The analysis of the related works indicates that there is room to contribute with solutions focused on the development of systems to implement the management of domestic demand through the integration of IoT technologies and computational intelligence algorithms.

# <sup>10</sup> 3. The proposed EA for household energy planning

This section describes the proposed EA to solve the household energy planning problem.

#### 3.1 Evolutionary algorithms

<sup>15</sup> EAs are stochastic techniques that emulate natural evolution to solve optimization, search, and learning problems. They are useful for solving complex realworld problems in multiple application areas (22).

<sup>20</sup> generation). In each generation, probabilistic operators are applied on a set of individuals (the population). The initial population is generated by applying a random procedure or using a specific heuristic for the

- problem to be solved. Each individual encodes a tenta-<sup>25</sup> tive solution to the problem and has a fitness value that determines its suitability to solve the problem. The goal of the EA is to improve the fitness of individuals in the population. In order to achieve this objective, 65 provide a useful search pattern. The main results of the evolutionary operators are applied iteratively, such as
- <sup>30</sup> the recombination of parts of two individuals and the random mutation of an individual's coding. These operators are applied to individuals selected according to their fitness, thus guiding the EA toward tentative so-
- <sup>35</sup> The stop criterion usually involves a fixed number of generations, a quality level on the fitness of the best individual, or detecting convergence. The EA returns the best solution found in the iterative process, taking into account the fitness function considered for the  $^{75}$  appliance to be ON than to be OFF allows starting the
- <sup>40</sup> problem. Algorithm 1 presents the generic schema of an EA with a population P.

## 3.2 The proposed EA for household appliances planning

The main features of the proposed EA for household <sup>45</sup> appliances planning are described next.

Solution encoding. A problem-specific encoding is used to represent solutions. The proposed encoding consid-s5 tournament was set to two individuals, and the best of ers for each user a vector  $X = (x_0, x_1, \ldots, x_T)$ , where them is selected.



Algorithm 1 Schema	of an	evolutionary	algorithm.
1: initialize( $P(0)$ )			

2:	$t \leftarrow 0$	$\triangleright$ generation counter
3:	while not stop criterion do	
4:	evaluate(P(t))	$\triangleright$ evolutionary cycle
5:	$parents \leftarrow selection(P(t))$	
6:	$children \leftarrow variation operator$	ors(parents)
7:	$newpop \leftarrow replacement(child)$	$\operatorname{dren}, P(t))$
8:	t++	
9:	$P(t) \leftarrow newpop$	
10:	end while	
11:	return best individual found	$\triangleright$ best fitness value

T is the total number of timesteps (i.e., minutes) in the 50 planning period. Each element  $x_i$  in the encoding is a vector of binary values  $x_i = (b_1, b_2, \dots, b_L)$ , where L is the number of appliances considered in the planning and each value  $b_i$  indicates if the appliance is on on timestep j.

<sup>55</sup> Fig. 1 presents an example of solution encoding for an instance of the problem considering five appliances. In the example, at timestep (minute) *i*, appliances #1, #2, and #5 are ON, while appliances #3 and #4 are OFF.

An EA is an iterative technique (each iteration is called 60 Fitness assignment. The fitness function of the proposed EA (F) corresponds to a linear aggregation of the power consumption and user satisfaction functions:

$$F = \alpha f(X) + \beta g(X) \tag{19}$$

Several combinations of weights  $(\alpha, \beta)$  were studied in order to properly weight each objective function and analysis are reported in Section 4.2. The combination that allowed computing the best results was ( $\alpha = 0.65$ ,  $\beta = 1$ ).

Initialization. The population of tentative solutions is lutions of higher quality that replace old individuals.<sup>70</sup> initialized by applying a randomized method that assigns to each appliance a probability  $\gamma = 0.6$  (value tuned in preliminary experiments) to be ON at each time step, following a discrete non-uniform distribution. Assigning a slightly larger probability to each evolutionary search for a more diverse set of solutions. The value of  $\gamma$  was set to provide an equal pressure to both objectives, considering the weights defined in the previous paragraph.

> <sup>80</sup> Selection. The standard tournament selection was applied in the proposed EA. Preliminary experiments demonstrated that tournament selection provides an appropriate selection pressure to guide the search. After a preliminary configuration analysis, the size of the

Revista Facultad de Ingeniería, Universidad de Antioquia, No. xx, pp. x-x, 20xx S. Nesmachnow et al.; Revista Facultad de Ingeniería, No. xx, pp. x-x, 20xx

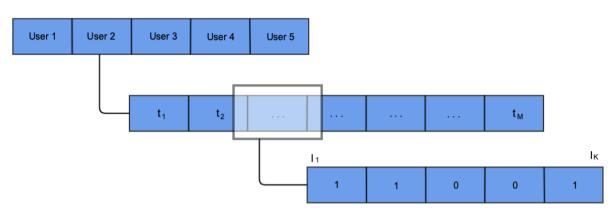


Figure 1 An example of the proposed solution encoding.

Evolutionary operators. Ad-hoc evolutionary opera-35 This Section presents the experimental analysis of the tors were conceived to provide efficacy and diversity to the search, working with the proposed solution encoding. The proposed evolutionary operators are:

- Recombination. An ad-hoc version of the Single 5 . bine solutions. A cutting point is selected for each user and a new planning is created for each user, using information from the first parent (before the
- cutting point) and from the second parent (after 10 the cutting point). Fig. 2 presents an example of the application of the proposed recombination stance with three users and six appliances for each user.
- 15

20

Mutation. The mutation operator modifies the current state of an appliance. First, a specific time cording to a uniform distribution. An appliance is then randomly selected (applying a uniform distribution) from all belonging to that user, and

its state is changed (on/off or viceversa). Fig. 3 presents an example of the mutation operator.

### 3.3 Development and execution platform

- <sup>25</sup> The evolutionary approach was implemented using the ECJ library, a Java-based evolutionary compu-60 crowave, dryer, air conditioning, oven, and refrigerator. tation system developed at George Mason University (cs.gmu.edu/~eclab/projects/ecj). ECJ includes easily modifiable classes for solving optimization prob-
- <sup>30</sup> lems. The experimental evaluation was performed on a Dell Power Edge server, Quad-core Xeon E5430 pro-65 sampled every three seconds, was discretized in fifteen cessor at 2.66GHz, 8 GB RAM, from Cluster FING, Universidad de la República, Uruguay (23).

# 4. Experimental analysis

proposed EA for household energy consumption planning in order to test the capability of developing an automated recommendation system for end-users. As aforementioned, this is a relevant problem for both en-Point Crossover operator was conceived to recom-<sup>40</sup> ergy companies and citizens under the novel smart city paradigm.

## 4.1 Problem instances

A set of six problem instances was built using real data (Table 1).

operator between two solutions for a problem in-45 First of all, a set of representative deferrable appliances of household consumption was chosen. For this purpose, the following information was consulted: i) the categorization of household appliances according to their operating profiles and purposes (2); ii) the averinterval is randomly selected for every user, ac- 50 age and maximum time of use of each appliance -which was computed (calculated from real energy household consumption data of the REDD dataset (12)) to determine those appliances that mostly contribute to the overall energy consumption-; and iii) other complemen-55 tary parameters, such as, the number of times that the appliance is turned in a month, the number of households where each appliance is present, the frequency of activation, etc. At the end of this procedure, six deferrable appliances were selected: dishwasher, mi-The planning period is one day.

> From REDD dataset (12), data of the energy consumption of one month was retrieved studied for the selected appliances. This data, that in REDD dataset (12) is minutes time intervals. For each time interval and for each appliance, the user's preference to have that appliance turned on was defined as directly proportional to the number of days in which that appliance was turned 70 on in that time interval. Since considerable differences were detected in the usage profile of the appliances on



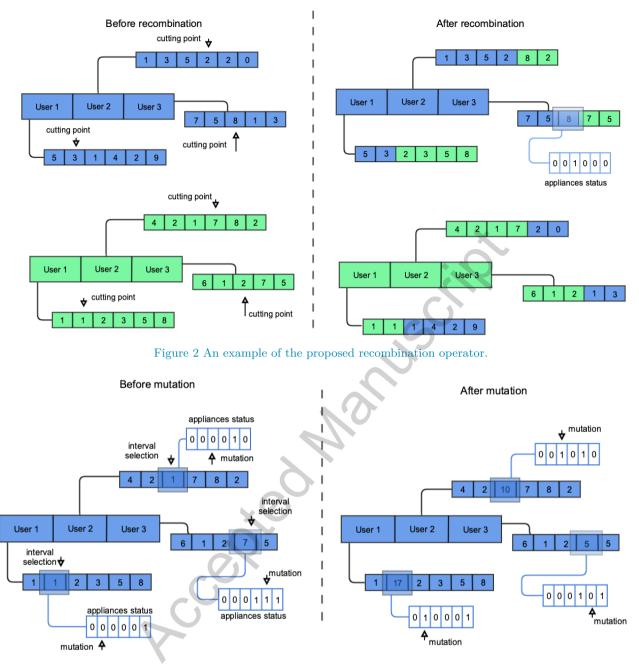


Figure 3 An example of the proposed mutation operator.

weekdays and weekend, different instances were made 10 satisfaction, a linear aggregation approach was used for these two parts of the week. Finally, data of the energy prices and maximum allowable electric power that can be used by a household were retrieved from <sup>5</sup> the National Electricity Company (UTE) in Uruguay (https://portal.ute.com.uy).

### 4.2 Linear aggregation of EA fitness function

Since the presented problem in Section 2.2 aims at simultaneously minimizing costs and maximizing user<sup>20</sup> executions of the proposed EA for the three instances

for handling this biobjective nature in the fitness function of the EA as stated in Eq. (19). An analysis was performed to set the best values of  $\alpha$  and  $\beta$ . Particularly, the candidate values considered for  $\alpha$  were  $_{15}$  {0.3, 0.65, 0.75, 1.0} and  $\beta$  were {0.3, 0.5, 1.0}. For this analysis, the EA was executed over three medium-size instances of the problem (two, four, and six devices). Table 2 reports the mean and interquartile range (IQR) of the best fitness value computed in 30 independent

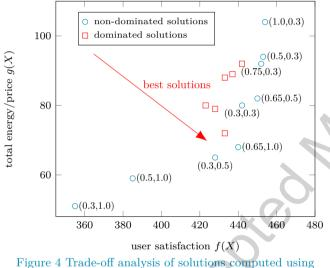


_								
#	name	users	appliances in the instance	consumption pattern				
$\frac{1}{2}$	small.1 $(s1)$ small.2 $(s2)$	$2 \\ 2$	(2,3) (2,3)	weekday weekend				
$\frac{3}{4}$	$\begin{array}{c} medium.1 \ (m1) \\ medium.2 \ (m2) \end{array}$	$\frac{4}{4}$	$(4,4,3,2) \\ (4,4,3,2)$	weekday weekend				
$5 \\ 6$	large.1 $(l1)$ large.2 $(l2)$		$\substack{(5,5,4,4,3,2)\\(5,5,4,4,3,2)}$	weekday weekend				

Table 1 Proposed problem instances

solved, using the studied configurations.

A graphical example is shown in Fig. 4, in which the trade-off analysis of different combinations of  $(\alpha,\beta)$  are presented for solutions for instance #3. These results  $_{5}$  are representative of those obtained for other tested instances. Finally, the combination (0.65,1.0) was chosen since it allowed computing the best trade-off solutions regarding user satisfaction and energy cost.



different values of  $(\alpha,\beta)$ 

### 4.3 Baseline algorithms for results comparison

- <sup>10</sup> Two baseline heuristics strategies were implemented for evaluating the results of the proposed EA for household appliances planning: a greedy algorithm and a Business-as-Usual (BaU) planning strategy, which are described next.
- <sup>15</sup> Greedy planning strategy. Greedy algorithms iteratively build solutions based on a taking optimal lo-<sub>30</sub> optimization problem. Although this kind of problems cal decisions in each step. For this particular case, a greedy algorithm from the literature (16) was adapted cially for real-world instances as the one used in this pa-
- . The proposed strategy searches the best time inter-<sup>20</sup> vals to switch on each appliance  $d_k$ , according to the user satisfaction and cost, considering the linear aggre-<sup>35</sup> sults. The MIP model is solved with Gurobi 8.1.1. (25) gation fitness function used for the EA (Eq. (19)) using  $\alpha = 0.65$  and  $\beta = 1$  (Algorithm 2).

BaU planning strategy. The BaU strategy proposes <sup>25</sup> assigning ON times to each appliance without plan-

Algorithm 2 Greedy algorithm for household appliances planning

```
procedure IntervalMaxPrefCost(initMin,ui,d,X)
    prefCost \leftarrow 0; duration \leftarrow 0
    for (m=initMin; m < t_M; m++) do
        if duration < D(d, u_i) then
             if \sum_{k=1}^{K} x_{km}^{i} \times P(d_{k}) + P(d) < E(u_{i}) then
                 \operatorname{prefCost} \leftarrow \operatorname{prefCost} + \alpha \times UP(u, d, m) - \beta \times
C(m)
                 duration \leftarrow duration + (t_{m+1} - t_m)
             else
                 prefCost \leftarrow 0
                 duration \leftarrow 0
             end if
        else
            return [m, prefCost]
                                                            ▷ interval found
        end if
    end for
    return [m, prefCost]
                                                        \triangleright no interval found
end procedure
   \leftarrow \vec{0}
for (i = 1; i < N; i++) do
                                                             \triangleright for each user
    for (k=1;i\leq K;k++) do
                                                      \triangleright for each appliance
        prefCost \leftarrow 0; bestPrefCost \leftarrow -1; bestmin \leftarrow 0
search best interval
        for (m=t_1; m < t_M - D(d_k, u_i); m++) do
             [\min, \operatorname{prefCost}] = \operatorname{IntervalMaxPrefCost}(m, d_k, u_i)
X)
             if prefCost > bestPrefCost then
                 bestPrefCost \leftarrow prefCost
                 bestmin \leftarrow min
             end if
        end for
        for (m=bestmin -D(d_k, u_i); m \leq bestmin; m++) do
                                                       \triangleright set appliance ON
            x_{km}^i \leftarrow 1
        end for
    end for
end for
```

ning considering only user satisfaction. These plannings have good user preference values, but suboptimal cost values.

The model presented in Section 2.2 is a combinatorial optimization problem. Although this kind of problems is known to be time-consuming for exact methods, specially for real-world instances as the one used in this paper (24), the EA solutions are also compared with the exact resolution for small instances to validate the results. The MIP model is solved with Gurobi 8.1.1. (25) through Pyomo as modelling language (26). For the purpose of comparison, the same combination  $(\alpha,\beta)$  that was used in the linear aggregation of the EA was used is Gurobi.



α β –		instance $\#1$		instanc	e #2	instanc	instance #3		
α	ρ	median	IQR		median	IQR	median	IQR	
0.3	0.3	15.81	1.09		179.83	0.55	132.35	6.68	
0.3	0.5	11.02	1.54		167.94	2.03	110.10	4.54	
0.3	1.0	4.27	6.39		128.55	28.66	54.82	13.56	
0.5	0.3	34.06	0.81		311.32	28.66	253.95	5.11	
0.5	0.5	26.75	1.06		298.80	23.71	224.47	12.21	
0.5	1.0	13.53	10.28		269.83	26.03	175.11	40.39	
0.65	0.3	47.28	2.08		409.91	1.76	342.66	6.57	
0.65	0.5	39.87	0.83		398.45	1.34	316.32	8.40	
0.65	1.0	25.48	6.12		369.21	3.91	257.55	39.03	
0.75	0.3	54.85	2.79		475.64	0.39	405.86	10.03	
0.75	0.5	48.52	3.20		462.74	35.73	373.95	4.11	
0.75	1.0	30.18	3.43		433.82	3.23	304.31	21.64	
1.0	0.3	81.21	4.41		640.62	0.59	548.20	5.64	
1.0	0.5	71.46	4.55		628.42	2.76	524.55	9.10	
1.0	1.0	52.05	2.89		597.33	0.24	454.48	20.50	

Table 2 Best fitness values computed using different values of  $(\alpha, \beta)$ 

#### 4.4 Parametric configuration analysis

4.5 Experimental results

figuration that allows computing the best results. The analysis was performed over three problem instances,

<sup>5</sup> different from those used in the evaluation to avoid bias. After an initial evaluation, the population size was fixed at 150 individuals after preliminary experi-45 as  $\Delta = (f(EA) - f(refA))/f(refA)$ . ment (27).

Three relevant parameters of the proposed EA were 10 studied: number of generations used as stopping criterion (G), recombination probability  $p_C$  and mutation

- probability  $p_M$ . Candidate values for each parameter 50 posed greedy algorithm, improvements of up to 42.0% were:  $p_C \in \{0.1, 0.25, 0.5\}; p_M \in \{0.1, 0.05, 0.01\};$  and  $G \in \{2500, 5000, 10000\}$ . All combinations of parame-
- <sup>15</sup> ter values were studied by performing 50 independent executions of the proposed EA for the three problem instances considered in the analysis. The metric con-55 This can be explained due to the interactive utilizasidered in the analysis was the linear aggregation fitness function defined in the previous subsection.
- <sup>20</sup> The methodology for selecting the best configuration included: i) the Shapiro-Wilk statistical test was applied to check normality, taken as a null hypothesis of allow reducing more than 20% the electric bill, and that the results followed a normal distribution; as pvalues less than 0.05 were obtained, the null hypothe-
- 25 sis was discarded and it was assumed that the fitness results follow a non-normal distribution; ii) the Friedman's rank test was applied, taken as a null hypothesis 65 good cost values, indicating that users do not take the that the fitness distributions for the different configurations were not different, as p-values less than 0.0530 were obtained, the null hypothesis was discarded and

the results significantly differ from each other.

Table 3 reports the fitness values computed in the pa-70 were 16–31% better than BaU. The obtained improverameter setting experiments for a representative problem instance. Overall, the best results (i.e., largest

<sup>35</sup> fitness median and also lower IQR) were obtained using configuration #11 (values  $G = 10000, p_C = 0.1$ , and  $p_M = 0.1$ ). Henceforth, these values were used in 75 instances with a execution timelimit of 1800 sec: in the validation experiments of the proposed EA.

EA parameters must be adjusted to determine the con- $_{40}$  Table 4 reports the median of the best fitness computed by the EA and the comparison with the reference heuristics algorithms. The relative improvement on fitness values  $(\Delta_f)$  and on each objective function  $(\Delta_{cost},$  $\Delta_{\rm pref}$ ) over each reference algorithm refA is computed

> Results in Table 4 indicate that the proposed EA is able to improve significantly over the greedy algorithm regarding the fitness values.

> Considering the baseline results computed by the prowere obtained in instance medium.1. Results also suggest that consumption patterns during the weekend are harder to plan for the EA, as the improvements over the greedy algorithm reduced to 5.1% in instance large.2. tion of household appliances in weekends, when people are at home a significantly larger periods than in weekdays. Regarding the improvements on user satisfaction and cost, the plannings computed by the proposed EA preferences improve more than 40% in all the studied scenarios.

> The EA computed significantly cheaper plannings than those of BaU, which systematically failed to provide correct decisions to turn on home appliances in this regard, and they can benefit of having an automated planning offered by a recommendation system. In addition, preferences on the solutions computed by the EA ments over a BaU strategy are consistent with results reported in previous works for a reduced subset of home appliances (air conditioner and water heater) (16).

> On the other hand, Gurobi was applied to the smaller small.1 obtained a fitness function of 17.3 (-18.5% dif-



configuration	fitness		configuration	fitness	
$(G, p_C, p_M)$	median	IQR	$(G, p_C, p_M)$	median	IQR
(2500, 0.1, 0.01)	7.88	10.45	(10000, 0.5, 0.1)	40.27	7.61
(5000, 0.1, 0.01)	38.74	11.71	(2500, 0.25, 0.1)	40.73	7.01
(10000, 0.1, 0.01)	40.04	6.98	(5000, 0.25, 0.1)	41.64	6.76
(2500, 0.5, 0.01)	9.26	11.17	(10000, 0.25, 0.1)	40.72	8.67
(5000, 0.5, 0.01)	39.22	9.37	(2500, 0.1, 0.05)	39.60	6.97
(10000, 0.5, 0.01)	39.28	9.88	(5000, 0.1, 0.05)	40.22	9.23
(2500, 0.25, 0.01)	9.06	9.22	(10000, 0.1, 0.05)	40.58	7.95
(5000, 0.25, 0.01)	39.39	10.18	(2500, 0.5, 0.05)	38.66	7.39
(10000, 0.25, 0.01)	38.69	11.76	(5000, 0.5, 0.05)	39.59	10.07
(2500, 0.1, 0.1)	41.77	8.88	(10000, 0.5, 0.05)	40.79	11.62
(5000, 0.1, 0.1)	41.30	8.46	(2500, 0.25, 0.05)	38.17	10.32
(10000, 0.1, 0.1)	42.57	6.46	(5000, 0.25, 0.05)	41.67	8.38
(2500, 0.5, 0.1)	40.62	7.22	(10000, 0.25, 0.05)	41.00	8.44
(5000, 0.5, 0.1)	41.28	8.65	· · · · ·	X	

Table 3 Parameter setting results for the proposed EA

Table 4 Experimental results: fitness values and improvements of the proposed EA over the baseline greedy algorithm and the BaU strategy.

instance		greedy				BaU			
instance	f(EA) -	f	$\Delta_f$	$\Delta_{\rm cost}$	$\Delta_{\rm pref}$	f	$\Delta_f$	$\Delta_{\rm cost}$	$\Delta_{\rm pref}$
			r	weekday			0		
small.1	14.1	11.0	28.3%	22.6%	56.2%	-7.6	284.6%	81.1%	16.0%
medium.1	340.0	239.4	42.0%	27.2%	65.3%	69.5	388.9%	77.9%	19.4%
large.1	407.8	347.9	17.2%	20.8%	47.3%	-187.1	317.0%	70.6%	22.0%
weekend									
small.2	323.7	252.1	28.4%	25.1%	44.9%	67.4	383.1%	76.6%	25.8%
medium.2	253.4	197.2	28.5%	29.0%	48.1%	153.8	64.7%	60.6%	20.8%
large.2	369.8	351.9	5.1%	19.7%	37.4%	-299.9	224.2%	72.2%	31.6%

ference with the EA) with an optimality gap of 9.79%, and in small.2 obtained a fitness function of 1320.36 of 0.23%.

<sup>5</sup> The obtained results suggest that the proposed evolutionary approach is accurate for computing household energy consumption plannings accounting for both energy costs and user satisfaction at the same time in 30 an exact approach based on Gurobi for small instances. comparison to the baseline heuristics. The proposed 10 approach is a first step towards designing an intelli-

gent recommendation system for end-users.

# 5. Conclusions and future work

This article presents a mathematical formulation based on mixed-integer programming to address the problem <sup>15</sup> of household energy planning that aims to optimize 40 40% in all the studied scenarios. Regarding the BaU

- the energy cost, which is affected by an electricity rate that varies along the day, and the user preferences. As a first approach to develop an automated recommendation system for end-users, this is a relevant problem
- 20 for both energy companies and citizens under the novel 45 consuming a larger amount of resources. smart city paradigm.

A specific EA was proposed to solve the problem, si-

multaneously optimizing both criteria using a linear aggregation multiobjective function and ad-hoc evolu-(-75.48% difference with the EA) with optimality gap 25 tionary operators. A set of six realistic problem instances built using real data were considered in the experimental evaluation of the proposed EA. The analysis compared the EA results with two baseline planning heuristic methods (greedy and business-as-usual) and The experimental results showed that the proposed EA is able to compute accurate plannings, accounting for significant improvements on the problem objectives in comparison to the baseline heuristics. Regard-<sup>35</sup> ing the baseline greedy algorithm, improvements of up to 42.0% were obtained in the proposed multiobjective function, accounting for an average reduction of more than 20% in the energy consumption (and thus, on the electric bill) and preferences improved more than strategy, the EA computed significantly cheaper plannings and user preferences improved up to 31%, in line with previous results from our research group. The exact approach was able to compute better solutions but

> The obtained results suggest that the proposed evolutionary approach is accurate for computing household



energy consumption plannings accounting for both energy costs and user satisfaction at the same time. Overall, the proposed algorithm showed to be effective for addressing the considered optimization problem. The  $_{55}$ 

<sup>5</sup> analysis demonstrated that users can significantly benefit of having an automated planning offered by a recommendation system.

The main lines for future work are related to study ex-60 plicit multiobjective algorithms to solve the problem,

- 10 in order to compute several trade-off solutions at the same time. The problem formulation can be extended to include the noisy nature of user preferences in or-65 der to define an uncertainty optimization problem. In this regard, robust evolutionary approaches should be
- <sup>15</sup> studied to solve this problem variant. Another important research line is to continue enhancing the exact 70 resolution either by implementing more advanced multiobjective approaches (such as augmented epsilon constraint method) or considering stochastic variations of
- 20 the exact model with extensive formulation. Future 75 [11] work also should include a more extensive computational experimentation to calibrate the parameters of the EA and a set of formal surveys to decision-makers (including users and practitioners) to estimate more ac-so [12]
- <sup>25</sup> curately some of the inputs of the model (such as, the usage patron of the appliances by the users' and the maximum amount of energy that can be used before producing a shortcut). 85

# Declaration of competing interest

 $_{30}$  None declared under financial, professional and per-  $^{90}\,[15]$ 

sonal competing interests.

### Acknowledgements

The authors thank to the CYTED Thematic Network "CIUDADES INTELIGENTES TOTALMENTE INTEGRALES, EFICIENTES V SOSTENIBLES (CITIES)" no 518RT0558. In turn, J. Toutouh research was partially funded by European Union's Horizon 2020 research and innovation program under the Marie Skłodowska-Curie grant agreement  $^{100}$ No 799078, by the Junta de Andalucía UMA18-FEDERJA-003, European Union H2020-ICT-2019-3, and the Systems that Learn Initiative at MIT CSAIL.

### References

- [1] W. Turner and S. Doty, Energy management handbook. The Fairmont Press, 2007.
- <sup>40</sup> [2] A. Soares, A. Gomes, C. Antunes, and H. Cardoso, "Domes<sup>110</sup> tic load scheduling using genetic algorithms," in European Conference on the Applications of Evolutionary Computation, 2013, pp. 142–151.
- [3] A. Soares, C. Antunes, C. Oliveira, and A. Gomes, "A
- multi-objective genetic approach to domestic load schedul<sup>115</sup> [22]  $^{45}$ ing in an energy management system," Energy, vol. 77, no. 1, pp. 144–152, 2014.
  - M. Deakin and H. Al Waer, "From intelligent to smart cities," Intelligent Buildings International, vol. 3, no. 3, pp. 140-152, 2011.

- [5] U.S. Energy Information Administration (EIA), "Energy use in homes," https://www.eia.gov/, Accessed November 2019.
- [6]Eurostat Statistic Explained, "Energy consumption households." https://ec.europa.eu/ in eurostat/statistics-explained/index.php?title=Energy consumption\_in\_households (Accessed November 2019).
- G. Colacurcio, S. Nesmachnow, J. Toutouh, F. Luna, and D. G. Rossit, "Multiobjective household energy planning using evolutionary algorithms," in Ibero-American Congress of Smart Cities ICSC-CITIES 2019. CCIS. Springer, 2019.
- E. Luján, A. Otero, S. Valenzuela, E. Mocskos, L. Stef-[8] fenel, and S. Nesmachnow, "Cloud Computing for Smart Energy Management (CC-SEM Project)," in Smart Cities, ser. Communications in Computer and Information Science. Springer, Cham, 2019, vol. 978.
- [9] "An integrated platform for smart energy management: the CC-SEM project," Revista Facultad de Ingeniería, 2019.
- [10]I. S. Bayram and T. S. Ustun, "A survey on behind the meter energy management systems in smart grid," Renewable and Sustainable Energy Reviews, vol. 72, pp. 1208-1232, 2017
- S. Nesmachnow, S. Baña, and R. Massobrio, "A distributed platform for big data analysis in smart cities: combining intelligent transportation systems and socioeconomic data for Montevideo, Uruguay," EAI Endorsed Transactions on Smart Cities, vol. 2, no. 5, pp. 1-18, 2017.
- J. Kolter and M. Johnson, "Redd: A public data set for energy disaggregation research," in Workshop on Data Mining Applications in Sustainability, vol. 25, 2011, pp. 59–62.
- [13]J. Chavat, J. Graneri, and S. Nesmachnow, "Energy disaggregation of household appliances based on pattern consumption similarities," in Iberoamerican Congress on Smart Cities, 2019.
- [14]F. Glover, "An improved MIP formulation for products of discrete and continuous variables," Journal of Information and Optimization Sciences, vol. 5, no. 1, pp. 69-71, 1984.
- A. Soares, A. Gomes, and C. Antunes, "Categorization of residential electricity consumption as a basis for the assessment of the impacts of demand response actions," Renewable and Sustainable Energy Reviews, vol. 30, pp. 490-503, 2014.
- 95 [16] E. Orsi and S. Nesmachnow, "Smart home energy planning using IoT and the cloud," in IEEE URUCON, 2017.
  - [17]H. Bilil, G. Aniba, and H. Gharavi, "Dynamic appliances scheduling in collaborative microgrids system," IEEE Transactions on Power Systems, vol. 32, no. 3, pp. 2276-2287, 2016.
  - [18]Geem, Zong Woo and Yoon, Yourim, "Harmony search optimization of renewable energy charging with energy storage system," International Journal of Electrical Power & Energy Systems, vol. 86, pp. 120-126, 2017.
- 105 [19] A. Barbato and A. Capone, "Optimization models and methods for demand-side management of residential users: A survey," Energies, vol. 7, no. 9, pp. 5787–5824, 2014.
  - X. Guan, Z. Xu, and Q. S. Jia, "Energy-efficient buildings [20]facilitated by microgrid," IEEE Transactions on smart grid, vol. 1, no. 3, pp. 243-252, 2010.
  - [21]A. Barbato, A. Capone, L. Chen, F. Martignon, and S. Paris, "A distributed demand-side management framework for the smart grid," Computer Communications, vol. 57, pp. 13-24, 2015.
    - S. Nesmachnow, "An overview of metaheuristics: accurate and efficient methods for optimisation," International Journal of Metaheuristics., vol. 3, no. 4, pp. 320-347, 2014.
  - "Computación científica de alto desempeño en la Fac-[23]ultad de Ingeniería, Universidad de la República," Revista de la Asociación de Ingenieros del Uruguay, vol. 61, no. 1,



50

Revista Facultad de Ingeniería, Universidad de Antioquia, No. xx, pp. x-x, 20xx S. Nesmachnow et al.; Revista Facultad de Ingeniería, No. xx, pp. x-x, 20xx

pp. 12–15, 2010.

- [24] L. A. Wolsey and G. L. Nemhauser, Integer and combinatorial optimization. John Wiley & Sons, 2014, vol. 55.
- [25] Gurobi Optimization, LLC, "Gurobi Optimizer Reference
   Manual," 2020, http://www.gurobi.com.
- [26] W. E. Hart, C. D. Laird, J. P. Watson, D. L. Woodruff, G. A. Hackebeil, B. L. Nicholson, and J. D. Siirola, Pyomooptimization modeling in python, 2nd ed. Springer Science & Business Media, 2017, vol. 67.
- 10 [27] Colacurcio, Giovanni, "Algoritmos evolutivos para la planificación de eficiencia energética en hogares," Bachelor Thesis, Faculty of Engineering, Universidad de la República., Montevideo, Uruguay., December 2019, In Press.



