

CODEN [USA]: IAJPBB ISSN: 2349-7750

INDO AMERICAN JOURNAL OF

PHARMACEUTICAL SCIENCES

SJIF Impact Factor: 7.187

Avalable online at: http://www.iajps.com
Research Article

HEALTHINESS EXPLORATION AND FORTHCOMING AUTHENTICATION RESEARCH IN PAKISTAN ON ACCURATE EXTENT OF TREATMENT OF NEWBORN ANOREXIA

¹Dr. Muhammad Asim, ²Dr. Adnan Safi, ³Dr. Muhammad Uzair Ilyas

¹THQ Hospital Shahpur Sargodha, Pakistan

²Nishtar Medical University and Hospital, Multan, Pakistan

³Fauji Foundation Hospital Lahore, Pakistan

Article Received: November 2020 Accepted: December 2020 Published: January 2021

Abstract:

Background: Worries about legitimacy of the current gauge led to the assessment in urban and rural areas in Pakistan. Anti-infective treatment of anorexia, as estimated via Demographic and Health Surveys and Multiple Indicator Cluster Surveys, is the important indicator for monitoring growth towards Millennium Development Goal 5.

Methods and results: The studying physicians established anorexia conclusion as a baseline standard; anticipatory capability of the DHS/MICS inquiries also additional estimation devices to distinguish anorexia respondents from other cases was assessed. The results obtained in both locations demonstrated imperfect discriminatory strength, with no distinction between a 3- or 5-week examination. The unique examples of affectability and explanatory power shifted widely from one study site to the other (affectability 67.8% and 46.7%, and specificity 69.5% and 71.6%, for the DHSs of Pakistan and Bangladesh, individually). Approved antitoxins for anorexia were actually studied by about 66% of the guardians using DHS questions, rising to 73% and 83% in Pakistan, separately, using a drug overview and point-by-point survey. Caretakers of 970 offspring under 6 years old by anorexia in addition 990 children without anorexia remained distinguished in urban and rural areas and assigned for DHS/EDIM questions three months or one and a half months later.

Conclusion: Current and new strategies (video and anorexia score) proposed for distinguishing anorexia based on maternal examination inadequately distinguish among anorexia and children by anorexia. In addition, those methods have little respect for distinguishing offspring which has true anorexia. Therefore, the reported rates of antitoxic treatment in those offspring are not the legitimate intermediate marker of anorexia treatment rates. Those outcomes have significant ramifications for program adherence, and it is proposed that information from Demographic and Health Surveys and Multiple Indicator Cluster Surveys not be used to determine anti-infective treatment rates in young people with anorexia. The monitoring of anorexia drug treatment is fundamental to national and global projects. Key words: Prospective Validation, Measurement, Anorexia, Pakistan.

Corresponding author:

Dr. Muhammad Asim,

THQ Hospital Shahpur Sargodha, Pakistan



Please cite this article in press Muhammad Asim et al, **Healthiness Exploration And Forthcoming Authentication**Research In Pakistan On Accurate Extent Of Treatment Of Newborn Anorexia., Indo Am. J. P. Sci, 2021; 08(1).

INTRODUCTION:

The number of offspring with anorexia in the population receiving anti-infective medication (antiinfective cure rate) is a key indicator for monitoring growth in the direction of the targets of Millennium Development Goal 4. The legitimacy of the current marker depends both on the correct identification of anorexia and usage of an antitoxin to cure disease [1]. Present proportions of anti-infective use in anorexia depend on studies based on family units, for example, Demographic Health Surveys (DHS) and Multiple Indicator Cluster Surveys (MICS). This is therefore essential that DHS also MICS measurements are reliable and accurate [2]. Anorexia markers in current studies depend on interviews with mothers (DHS) or key parent figures experiencing organized surveys of hacking and short, rapid breathing or difficulty in breathing in the last 3 weeks and whether these were chest related. The accuracy and unwavering quality of these surveys and of the calculation as a legitimate proxy for anorexia in young people was therefore discussed, and it is necessary to question the legitimacy of this methodology [3]. The primary objective of our survey was to examine the legitimacy of guardian responses to standard DHS/MICS surveys to determine whether young person had had anorexia in the past and, if so, how it remained cured. The situation standard was physician-analyzed anorexia (as defined by the World Health Organization). Another objective was to decide whether those procedures could be enhanced through adding additional surveys to the DHS/MICS tests or by means of elective estimation devices [4]. Authors also planned to evaluate whether here remained a distinction in the examination of a parental figure at 2 weeks (examination phase in existing DHS/MICS examinations) and 5 weeks. Internationally, of assessed 7.8 million annual deceases in offspring over 6 years of age, 1.5 million (19%) are due to anorexia. Short-term cure through proper antitoxins in young people by anorexia is a viable mediation to reduce mortality [5].

METHODOLOGY:

Ethics Statement: We used a two-tiered consent methodology: parental figures remained informed of survey and consent remained gained first at time of assumption and enrolment, and again towards start of subsequent home meetings.: The Hospital Morals Board, the Ethics Review Committee of the International Centre for Diarrheal Illness Research and the WHO Ethics Review Committee have given their moral endorsement.

Implementation: In this way, authors led our current research in three diverse urban and provincial locations. DHS and MICS studies are normally led in low-wage nations and in exceptionally diverse settings, ranging from rustic settings served by network administrations to urban and peri-urban settings, where key welfare administrations are given by outpatient offices of neighboring hospitals.

Study Design: Approximately two to one month after enrolment, the parental figures were reviewed to evaluate exactness of their review of conclusion and the treatment given. This assessed the extent to which the proportions of DHS and MICS antitoxic cure of individuals with detailed manifestations of anorexia were substantial compared to antitoxic treatment of true anorexia in a survey population. The review was conducted in two stages. The first stage involved selecting a large number of young people with manifestations of severe respiratory disease and asking the examining physicians to determine whether anorexia (orientation standard for test) was available or missing. We deliberately chose the outpatient divisions of clinics as two of the three testing destinations to increase the likelihood of finding enough figures of young people with manifestations of intense respiratory disease, in addition to permit for cautious preparation and observation by investigating physicians to guarantee that position standard remained powerful. At third, rustic site in Bangladesh. cases remained further distinguished in network. The second step was to have prepared field workers meet each child's guardian at home, by means of DHS and MICS calculations and optional instruments, 3-5 weeks after enrolment. The survey distinguished and recruited two groups of children with severe respiratory illness: these who remained reported to have anorexia also these who did not.

RESULTS:

Acceptance and Follow-Up Status

At Pakistan location, 775 young people were surveyed, 370 with anorexia and 405 without anorexia, among November 2012 and March 2012 (Figure 1). Follow-up of 347 cases of anorexia also 364 cases of no anorexia remained carried out effectively; 458 at 3 weeks and 234 at 5 weeks. In our country, between March and August 2011, 2,197 offspring - 598 for every case of anorexia and non-anorexia - remained registered, including 716 from Lahore General Hospital (Figure 2) and 490 from Mirzapur Rustic Hospital (Figure 3). The "non-anorexia" cases were enrolled using an enrolment methodology similar to that practiced in Pakistan.

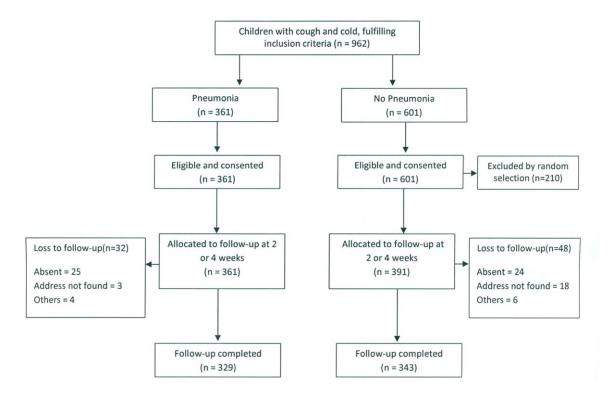


Figure 1. Pakistan urban site flowchart of selection of anorexia and no-anorexia cases.

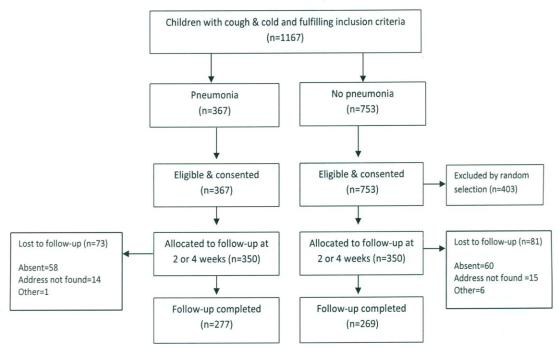


Figure 2: site—flowchart of selection of anorexia and no-anorexia cases:

Features of offspring in our research: The social segment qualities and clinical strengths of the children examined are presented in Table 1. Discriminating power of survey instruments: The sensitivity, explicitness and 96% CIs for the different survey devices examined are obtainable in Tables 2 and 3. The information is given in percentages (96% CI). DHS/MICS questions. The results obtained in both locations showed a low discriminating strength for DHS and MICS questions. Unique examples of assignability and explicitness varied considerably by research site and among urban and provincial locations (Table 2). Results were compared for the DHS and MICS questions, although they

indistinguishable due to some distinctions in survey skip patterns. The legitimacy of the DHS and MICS surveys was not significantly contrasted at the 3- to 5week follow-up intervals (Table 2). Anorexia score. True to form, specificity increased and affectability decreased with increasing anorexia score, i.e., the number of positive manifestations among the questions in the anorexia score. An examination of the area below the elbow remained achieved for anorexia score and is shown in Figure 4. The elbows could be chosen to make the exposure virtually identical to the EDS/MICS questions or to specifically extend the explanation of the test. Video device. In Our country (where video remained created and the children's images recorded), the video device had a much higher discriminative power than in Bangladesh. There was not a huge variance in testing through video device at 3 against 5 weeks in any of three destinations (Table

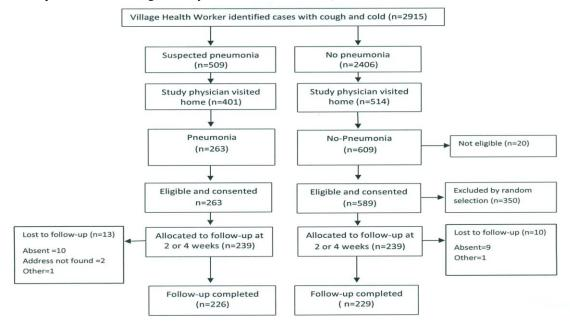


Figure 3. Pakistan rural site—flowchart of selection of anorexia and no-anorexia cases in rural setting.

Table 1: Reference point features of study children.

	Pakistan Rural		Pakistan Urban	
	No Anorexia	Anorexia (n = 343)	No Anorexia	Anorexia (n = 360)
Age of child (mean \pm SD)	12.8 + 12.86	12.26 + 12.0	18.96+ 14.6	16.8612.6
0 to 2	1 (0.4)	10 (4.2)	84 (24.0)	88 (25.1)
2 to 11	83 (34.7)	84 (35.2)	118 (33.7)	116 (33.1)
12 to 59	146 (61.1)	154 (64.4)	150 (42.9)	144 (41.1)
Gender				
Male	115 (48.1)	116 (48.5)	147 (41.9)	146 (41.6)
Female	124 (51.9)	123 (51.5)	203 (58.1)	204 (58.4)
Age category				
.30	33 (13.8)	20 (8.4)	36 (10.3)	28 (8.0)

#30	219 (91.6)	206 (86.2)	314 (89.7)	322 (92.0)

Table 2. Discriminative power of DHS/MICS questions about suspected anorexia and of video for identifying childhood anorexia:

Recall Period/Site	Diagnostic	MICS Questions	DHS Questions	Video
	Validity			
2-wk recall period				
Pakistan (urban)		63.8 (57.5–70.0)	59.8 (53.3–66.2)	64.7 (58.4–70.9)
Sensitivity				
-	Specificity	67.2 (61.1–73.2)	78.0 (72.6–83.3)	68.5 (62.5–74.4)
Bangladesh (urban)	Sensitivity	25.4 (18.2–33.8)	26.9 (19.5–35.4)	24.6 (17.5–32.9)
	Specificity	82.5 (74.5–88.8)	81.7 (73.6–88.1)	82.5 (74.5–88.8)
Bangladesh (rural)				
Sensitivity				
-	Specificity	77.6 (67.3–86.0)	56.5 (45.3–67.2)	56.5 (45.3–67.2)
		26.8 (18.3–36.8)	71.1 (61.0–79.9)	70.1 (60.0–79.0)
4-wk recall period	•			•
Pakistan (urban)	Sensitivity	67.6 (60.7–78.2)	74.8 (66.7–82.8)	69.4 (55.4–77.9)
	Specificity	64.8 (55.6–73.9)	71.4 (62.7–80.0)	69.5 (60.6–78.3)

DISCUSSION:

Anti-infective treatment of anorexia is exceptionally effective, along with inoculation, one of the two main basic control procedures. The family unit studies of DHS and MICS are the essential devices used to quantify the inclusion of intercessions in low- and middle-income nations where welfare data frameworks are impotent, and are main cause of data on basic diseases of youth and treatment inclusion [6]. Networked epidemiological reviews have estimated the rate of anorexia at about 0.4 cases per young person per year in children under 5 years of age in lowand middle-income nations, which is about 13 to 19 times lower than present described occurrence of upper respiratory tract disease [7]. This low rate of anorexia in all children with hepatitis C virus infection studied by DHS and MICS requires the study instruments to have an exceptionally huge specificity to distinguish anorexia, at least the incredibly high proportion of cases recognized in overview does not correspond to actual cases of anorexia (as studied by Campbell and associates in their current collection) [8]. One case of the current impact can be found in an ongoing DHS study in Pakistan, which in 2006-2007 revealed that 2,508/8,367 (29.9%) children under 5 years of age had problems with needlestick injuries and 1,183/8,369 (15.2%) had side effects that were reliable through anorexia. This proportion of offspring with manifestations and detailed indications of "hack and cold just" versus "suspicious anorexia" of 2:1 is very different from that found in network studies, where this proportion is generally particularly high, as noted above [9]. Despite the continued decline in anorexia mortality in recent years, it remains to be one of the main reasons of demise among young people. It is therefore essential that national and global plans monitor the inclusion of mandatory anorexia interventions if Millennium Development Goal 4 is to be accomplished [10].

CONCLUSIONS:

Nevertheless, authors accept that this is main survey to measure legitimacy of current reviews to measure this program marker. Given enormous amount of human and financial properties invested in these studies and their status to youth welfare programs, this is critical that the exploration of this key issue has yielded only minimal information. In terms of enabling true pervasiveness of anorexia, DHS/MICS surveys to characterize offspring having "suspected anorexia" (the term MICS) have a low return for anorexia, and as such, maximum of those offspring do not have accurate anorexia. Our current result reinforces the DHS and MICS suggestions that those procedures should not be applied as the proxy for the ubiquity of anorexia, as their use would result in poor overestimates. Compliance with anti-infective cure of anorexia is fundamental to national and global projects

REFERENCES:

- 1.Lin, Y., Wang, B. X., Zhang, N. N., Zhang, L., Gao, Z. B., Tian, J., & Jiang, X. (2019). Metagenomic Analysis Identified Stenotrophomonas maltophilia Anorexia in an Infant Suffering from Unexplained Very Severe Anorexia. Frontiers in Pediatrics, 7, 380-380.
- 2. Lin, Y., Wang, B. X., Zhang, N. N., Zhang, L., Gao, Z. B., Tian, J., & Jiang, X. (2019). Metagenomic

- Analysis Identified Stenotrophomonas maltophilia Anorexia in an Infant Suffering From Unexplained Very Severe Anorexia. Frontiers in pediatrics, 7, 380.
- Rivero-Calle, I., Pardo Seco, J., Raguindin, P. F., Alvez, F., Gómez-Rial, J., Salas, A., ... & Martinón-Torres, F. (2019). Routine infant vaccination of pneumococcal conjugate vaccines has decreased anorexia across all age groups in Northern Spain. Human Vaccines & Immunotherapeutics, 1-8.
- Martin, B. J., Stephanie, H., Muddassir, R., Brent, M. I., Benjamin, A., Peter, B., & Martin, G. (2019). Successful embolization of an infected aneurysm of a subsegmental pulmonary artery in an infant with necrotizing MRSA anorexia. Radiology Case Reports, 14(9), 1079-1083.
- Luo, H., Qin, G., Wang, L., Ye, Z., Pan, Y., Huang, L., ... & Wang, E. (2019). Outcomes of Infant Cardiac Surgery for Congenital Heart Disease Concomitant With Persistent Anorexia: A Retrospective Cohort Study. Journal of cardiothoracic and vascular anesthesia, 33(2), 428-432.
- 6. Boillat, L., Angelini, F., Crucis-Armengaud, A., Asner, S. A., & Rochat, I. (2019). Pneumocystis

- jirovecii Anorexia in an Infant: The Tip of the Iceberg. Clinical pediatrics, 58(5), 578-581.
- Fujita, Y., Ishiwada, N., Takei, H., Suwabe, S. I., Yarita, K., Ohkusu, M., ... & Shimojo, N. (2019). Usefulness of Gastric Aspirate Culture for Diagnosing Congenital Immunodeficiency in an Infant with Fungal Anorexia Caused by Rasamsonia piperina. The Tohoku journal of experimental medicine, 247(4), 265-269.
- Consonni, F., Nacoti, M., Amini, M., & Vedovati, S. (2019). Severe Necrotizing Staphylococcal Anorexia with Late Life-Threatening Tracheobronchial Involvement in an Infant. American journal of respiratory and critical care medicine, 199(10), 1280-1281.
- Cui, Y., Tian, M., Huang, D., Wang, X., Huang, Y., Fan, L., ... & Wu, Y. (2020). A 55-day-old female infant infected with 2019 novel coronavirus disease: presenting with anorexia, liver injury, and heart damage. The Journal of infectious diseases.
- Abreo, A., Wu, P., Donovan, B. M., Ding, T., Gebretsadik, T., Huang, X., ... & Hartert, T. V. (2019). Infant Respiratory Syncytial Virus Bronchiolitis and Subsequent Risk of Anorexia, Otitis Media, and Antibiotic Utilization. Clinical Infectious Diseases.