



#### **Integrating Structural Biology**

#### Instruct-ULTRA

#### WP5 – Reaching new user communities and industry

Lead Beneficiaries: 2-UOXF

**Deliverable D5.3:** Information campaign addressing SMEs

Contractual delivery date: 30 June 2019

Actual delivery date: first submitted 26 September 2019, resubmitted 8 January 2021

Authors of this deliverable: Stephanie Chapman, Naomi Gray, Francesca Morelli,

Ray Owens

#### **Project objective**

Deliverable 5.3 (D5.3) aims to increase engagement with small- to medium-sized enterprises (SMEs) in the life science industry. A targeted information campaign will develop interactions with SMEs in order to increase awareness of the Instruct-ERIC Research Infrastructure (RI) and promote uptake by industry. The information campaign (designed to be replicable across the wider Instruct RI) aims to expand the current industrial user group and establish new collaborations that will advance innovation in structural biology.

#### **Executive summary**

Deliverable 5.3 presents a step-by-step approach to initiate and undertake an outreach event that promotes Instruct-ERIC services to life science SMEs. A pilot networking event hosted in the UK demonstrates the efficacy of a targeted campaign in establishing new contacts in industry and generating industrial users for Instruct Centres. Furthermore, the campaign highlights the importance of connecting with established industry networks in order to reach a broader and more receptive audience. A list of external, industry events attended by Instruct is also presented, and Instruct representatives are encouraged to pursue initiatives to engage with industry. Finally, an update is given to describe initiatives taken by Instruct Centres during 2020 to widen the reach of the SME campaign.





#### 1. Introduction

#### 1.1 Background

The life science sector has experienced record growth in recent years, driven by advances in technology and the need for improved healthcare outcomes. In 2019, the Global Life Sciences Outlook highlighted 'innovative partnerships' and 'collaborative approaches' as a key driver for future advances in the field.<sup>1</sup> As such, there is a strategic opportunity for Instruct-ERIC to engage with industry, who are a potentially large (and relatively untapped) user group.

Promotion to industry is an important priority of the Instruct-ULTRA project and is encompassed in Work Package 5 (WP5), which focusses on reaching new user communities. To increase industry engagement, WP5 recognises the need to expand Instruct's network of industry users by raising awareness of the technologies and services that are available through the RI. As such, Task 5.2 sets out the directive for an information campaign that publicises Instruct-ERIC services to SMEs.

At the pre-planning stage (February 2018) an industry roundtable meeting was convened, including ULTRA partners with industrial connections, and two external consultants: John Harris a biotechnology consultant from OBN, and Maria Flocco from AstraZeneca, a member of the Instruct ULTRA Scientific Advisory Board. In discussions regarding European industry networks, it became clear that such networks function at a national level, with no Europe-wide networks currently available as a channel to promote Instruct. As such, efforts would need to be tailored to each individual country and spearheaded by staff at each Instruct Centre.

Given that the success of Task 5.2 would depend on the active participation of all Instruct Centres, outreach to industry was the central theme of the Instruct-ULTRA General Assembly in May 2019. The meeting included presentations highlighting the benefits and opportunities of engaging with industry, and the requirements of D5.3. A workshop facilitated some interesting discussions about the capabilities of each Centre to host industry, and also their preferred industry access routes (i.e. pay per service *versus* collaboration).

<sup>&</sup>lt;sup>1</sup>https://www2.deloitte.com/global/en/pages/life-sciences-and-healthcare/articles/global-life-sciences-sector-outlook.html, accessed 6 August 2019.





#### 1.2 Proposal to fulfil Deliverable 5.3

To meet D5.3, a national, industry-targeted networking event was conceived, and a 7-point plan outlined:

- 1. Produce targeted, promotional material to disseminate the Instruct-ERIC services to industry clients, with the aim that this material can be used by all Instruct Centre staff and partners.
- 2. Undertake a landscape analysis of SMEs working in the life science industry.
- 3. Shortlist those companies with an incentive to use Instruct-ERIC services.
- 4. Plan an event targeted at industry and send invitations to a shortlist of companies.
- 5. Identify and engage with local industry networks to promote Instruct-ERIC and the industry event.
- 6. Host the networking event for industry.
- 7. Follow up with attendees after the event to encourage industry access.

Given the scale of the life science industries in Europe, it was proposed that the SME campaign be initiated with a focussed, pilot event based in the UK. As well as hosting the largest proportion of Life Science companies in the EU,<sup>2</sup> the UK is the location of the D5.3 lead (UOXF), offering a logistical advantage for event organisation. Nevertheless, the aim was to establish a general framework for an industry event, which could be replicated by any of the Instruct Centres in Europe (Appendix 1). Given that the UK pilot had no preliminaries, attendance by 10 – 20 SMEs was considered a realistic target.

#### 2. Producing targeted promotional material

It was recognised that as part of the information campaign, targeted dissemination material would be required. Previously, promotional material for Instruct-ERIC had been largely tailored towards academic/general audiences, and thus some promoted aspects were not relevant for industrial users (e.g. funded research visits available for academic researchers). Equally, information that is relevant to industry (such as pricing, intellectual property and non-disclosure agreements) was not emphasised in the more generic material.

The communication strategy for industry consisted of three strands. Across all strands, branding and text was tailored to industry, using a straightforward, and professional style.

<sup>&</sup>lt;sup>2</sup>https://assets.kpmg/content/dam/kpmg/ch/pdf/site-selection-for-life-sciences-companies-europe-2018-en.pdf, accessed 6 August 2019.





1. Website: updates to the content available at <a href="https://instruct-eric.eu/industry/">https://instruct-eric.eu/industry/</a>, including information about services, legal agreements, and case studies from industrial collaborations (Figure 1).



Figure 1. A screenshot of the Instruct-ERIC webpage for services for industry.

2. Social media: a dedicated Twitter page (@InstructIndust) was established in order to advertise the event and Instruct-ERIC services for industry (Figure 2).



Figure 2. A screenshot of the Instruct-ERIC industry Twitter page.





3. Brochure: a brochure was designed in-house and printed professionally (Figure 3 and Appendix 2).



Figure 3. The front cover of the Instruct-ERIC industry brochure.

#### The content of the brochure included:

- **Introduction to Instruct**: a brief overview of the infrastructure and its broad applicability to life science research.
- **Incentives for Industry**: namely that Instruct offers a single point of access to a variety of technologies, which can be arranged within the established legal frameworks of our Centres, at a competitive price.
- Our Centres: highlighting the distribution of Instruct facilities across Europe.
- Technology Catalogue: a visual description of the three strands of technologies offered by Instruct (sample preparation, biomolecular analysis, and 3D structural analysis, Figure 4).





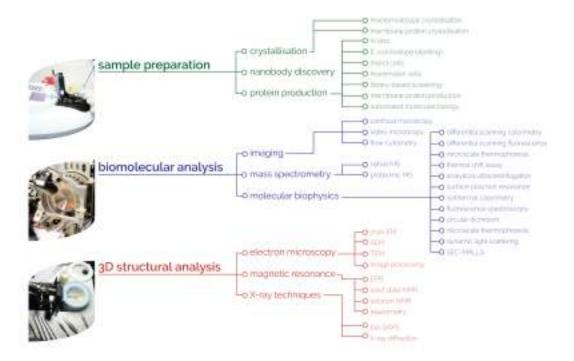


Figure 4. The catalogue of technologies offered by Instruct-ERIC.

- Technology Highlights: a summary of three of the most popular technologies that are accessed through Instruct (cryo-EM, NMR, bio-SAXS).
- Case studies: demonstrating the impact of industry access and collaboration with Instruct.
  - Glaxo-Smith-Kline: structure-based antigen design using NMR, leading to the development of a vaccine against Meningitis C.
  - Calixar: determining the structure of the KCC2 membrane protein by cryo-EM to develop new treatments for neurological diseases.
- Testimonials: third-party endorsement of Instruct-ERIC services from industry users.
- Contact information: for the dedicated industry liaison (industry@instructeric.eu).

The brochure primarily serves as a catalogue of the services that are offered through Instruct, with technology highlights drawing attention to techniques that are highly sought-after but often less accessible (due to cost or location, for example). Such technologies were considered to be of particular interest to SMEs, as Instruct provides access to both equipment and expertise, mitigating the investment of time and funds in





in-house facilities. Case studies and testimonials were considered a crucial part of the promotional literature, with third-party endorsements legitimising Instruct services.

All Instruct Centres were invited to contribute content for the industry brochure. Instruct Centres IT and FR2 provided case studies and testimonials (from GSK and Calixar, respectively), and information sheets from Instruct Centre IT were used to produce the NMR technology highlight. Significantly, the brochure was designed as a resource for all Instruct Centres and has been distributed as such.

The industry brochure has proved a popular resource amongst both the Instruct facilities and industry recipients. Since its launch at the Instruct Ultra General Assembly in May 2019, over 300 copies of the industry brochure have been distributed.

#### 3. UK Landscape Analysis

The UK government has undertaken a survey of the Health and Life Science Industries in the UK. These data, which are available online,<sup>3</sup> reported 5,649 Life Science businesses in the UK in 2017. Among the largest segments in the Life Science sector are companies focused on the discovery and development of Novel Chemical Entities (NCEs) and Novel Biological Entities (NBEs) as new therapeutics for the treatment of human diseases. Research in these areas is considered to most likely to benefit from access to Instruct-ERIC services. See Figure 5 for a summary of the survey. As part of the survey, the UK government compiled a Bioscience and Health Technology Database (2017), with details of all the companies working in the sector, including their segment, location, and contact details.

A number of other sources were also identified during the landscape analysis, including Companies House,<sup>4</sup> the OBN Network,<sup>5</sup> and the UK Biotech Database.<sup>6</sup> Other websites, such as the BioPharmGuy<sup>7</sup> and the Science Park Associations,<sup>8</sup> were identified as more applicable to the wider Instruct RI.

<sup>&</sup>lt;sup>3</sup>https://assets.publishing.service.gov.uk/government/uploads/system/uploads/attachment\_data/file/707076/life-sciences-infographic-2017.pdf. Accessed 7 August 2019.

<sup>&</sup>lt;sup>4</sup> https://www.gov.uk/government/organisations/companies-house. Accessed 7 August 2019.

<sup>&</sup>lt;sup>5</sup> http://obn.org.uk. Accessed 7 August 2019.

<sup>&</sup>lt;sup>6</sup> https://www.ukbiotech.com/uk/portal/index.php. Accessed 7 August 2019.

<sup>&</sup>lt;sup>7</sup> https://biopharmguy.com. Accessed 7 August 2019.

<sup>8</sup> http://www.unesco.org/new/en/natural-sciences/science-technology/university-industry-partnerships/science-parks-around-the-world/science-parks-in-europe/. Accessed 7 August 2019.





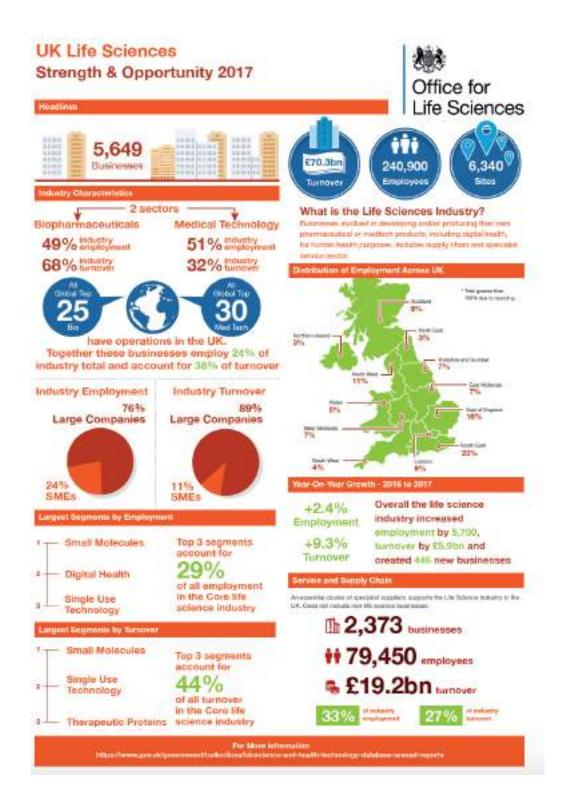


Figure 5. Infographic produced by the UK Office for Life Sciences, summarising the UK Life Science Industry in 2017.<sup>4</sup>





#### 4. Shortlisting

When shortlisting UK Life Science companies for invitation, a number of criteria were considered, including research area and company size. It was concluded that attendance at the event might be maximised by targeting industries in the South East of England, where there is the highest concentration of Life Science companies (Figure 5) and the Instruct UK facilities in Oxfordshire are more accessible. In doing so, the Life Science companies were shortlisted from > 5600 to just over 270 in the Oxfordshire area. A final shortlist of approximately 50 invitees was obtained on refining by research programmes, which included:

- Vaccines
- Therapeutic antibodies
- Assay development
- Pest control
- Immunooncology
- Drug discovery
- · Peptide display
- 3D printing of tissues
- Fibres and scaffolds
- Therapeutic proteins
- Recombinant protein expression
- Bacterial antigens

#### 5. Event preparation

#### 5.1 Event location

The criteria for choosing the location were accessibility, prestigious scientific location, proximity to Instruct facilities, support of on-site staff to help with logistics and promotion. Having targeted SMEs located in the Oxfordshire area, it was proposed that the event be hosted locally, at the Research Complex on the Harwell Campus. The Harwell Campus is home to a number of central research facilities, and the Research Complex itself home to the Membrane Protein Laboratory, one of the facilities offering research visits through Instruct-UK.

#### 5.2 Event format

The industry event was planned as an informal occasion, with a focus on networking to allow SME representatives to connect with each other and the Instruct-ERIC team.





Nonetheless, to familiarise the attendees with Instruct-ERIC services and RIs in general, two short presentations were scheduled:

- an overview of Instruct-ERIC services to industry, presented by a member of the Instruct hub team
- an outlook for structural biology and RIs, presented by Professor Jim Naismith, the Director of the Rosalind Franklin Institute, a leading expert in structural biology and a continued advocate of Instruct-ERIC.

In addition, it was proposed that posters disseminating research undertaken at the Instruct Centres would be displayed in order to facilitate discussions about Instruct's services for industry.

To minimise disruption to attendees' schedules, it was decided that the industry event would be three-hours in duration and held in the afternoon of a workday. On this basis, an informal programme was outlined:

15:00 - 15:30	Refreshments and Networking
15:30 - 15:40	An Introduction to Instruct
15:40 - 16:15	Talk from Prof Jim Naismith
16:15 - 17:00	Finger Buffet and Networking
16:30 - 17:00	Optional Tour of the Research Complex

To facilitate both presentations and networking, the event was hosted across two adjoining rooms in the Research Complex: a conference room (with projector) and the entrance foyer (with poster boards), respectively.

#### 5.3 Event invitations

Having shortlisted SMEs for invitation, appropriate contact persons were identified using company websites, LinkedIn, and web searches. These contacts, which included Chief Scientific Officers, Scientific Project Manges, and Chief Operating Officers, were each sent a personalised e-mail invitation. On the advice of the industrial liaison for CERIC (the Central European Research Infrastructure Consortium), the invitations made a particular effort to emphasise the exclusivity of the event.

Following e-mail invitation, each contact was sent a postal invite (Figure 6) and a copy of the industry brochure. Finally, a phone call was made to each of the invitees.







Figure 6. The postal invitation for the Instruct industry event.



Alongside the invitations, a webpage was produced for the event:

https://instruct-eric.eu/content/instructopen-for-industry-uk-launch

The webpage included information about Instruct-ERIC, the event programme, directions to the Harwell Campus, and a link to the registration form (Figure 7).

Figure 7. A screenshot of the Google form used to register attendees for the industry event.





#### 6. Connecting with local industry networks

At the outset of the SME engagement project, Instruct-ERIC had a limited number of preexisting connections with UK industries. As such, a focus of D5.3 was establishing links with local and regional industry networks that would provide a channel to promote Instruct services, as well as the industry event. Research into the UK life science and biotech networks revealed a surprising number of well-established organisations, with which a number of new connections were made (Figure 8).

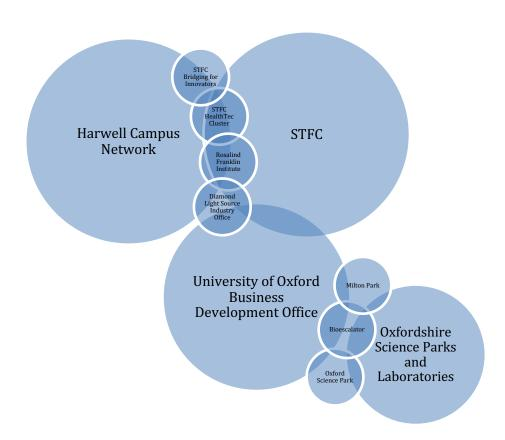


Figure 8. A graphic showing the relationship between the industry networks in the South East England / Oxfordshire area that Instruct-ERIC connected with during the pilot project.

Thus, in addition to sending personalised invitations, another strategy for outreach to SMEs was to exploit pre-existing networks that already engage with industry. Networks including the Industrial Liaison Office for the Diamond Light Source, the Harwell Campus network, the STFC HealthTec Cluster, and the Rosalind Franklin Institute were invited to advertise the industry event and were provided with a short news item and a generic invitation for dissemination. As a result, more attendees were registered for the event albeit from a wider background, including product design, business development and





public policy. In analysing the audience at the industry event, it was clear that the most effective invitation strategy was advertisement through pre-existing networks. Thus, it appears that Industry scientists respond more favourably to events publicised through trusted networks, although there is still a need for personalised emails sent to cold contacts. Therefore, for future events it will be important to connect with relevant networks in a given country or industrial segment, and craft promotional material for enewsletters collated by other organisations. Typically, it will be necessary to meet network representatives in person, before these third parties will include Instruct events in their materials.

From the invitations and advertisements that were circulated for one month prior to the industry event, 21 attendees were registered. The Industry Liaison Officer for CERIC indicated a 10% response rate on invitations, which aligned with the response for the Instruct industry event. Irrespective of the number of attendees, the process of engaging with industries and networks was invaluable in establishing new contacts and raising awareness of the role of Instruct-ERIC in structural biology and its services for industry.

#### 7. The UK Instruct for Industry event

The inaugural Instruct for Industry event was hosted on 26 June 2019 at the Research Complex on the Harwell Campus. On the day of the event, posters highlighting research from the Instruct Centres were displayed in the foyer of the Research Complex, and promotional material (including pens, mugs, notebooks leaflets and industry brochures) was provided in the conference room. Due to on-site security, attendees were first registered at the Main Gate of the Harwell Campus, before being directed towards the Research Complex. On arrival at the Research Complex, attendance was registered, photo permissions requested, and personalised lanyards (with name and organisation) were provided. Refreshments (tea, coffee and biscuits) were available on arrival, and posters proved of interest to the attendees during the first networking period. Of the 21 registered attendees, 11 arrived for the event.

Following two presentations in the conference room, attendees returned to the foyer for a second networking session and finger buffet. An optional tour of the Research Complex was well received by attendees.





#### 8. Follow-up

In the week following the event, a personalised thank you e-mail was sent to the attendees and all those who had supported the event. In particular, the follow-up e-mail to SMEs aimed to initiate and encourage access to Instruct services.

#### 9. Outcomes

Following the Instruct for Industry event, two new industry collaborations were established with Instruct-UK facilities: OMass Therapeutics initiated access to the Diamond Light Source, and Immuncore were connected with the NMR facility at the Astbury Biostructure Laboratory in Leeds. This was a significant achievement, as it represented the first two industry referrals through the Instruct Hub. Both companies have since proceeded to sign confidentiality agreements and take steps towards setting up service agreements. Such referrals demonstrate the effectiveness of the particular SME marketing campaign designed and executed through Instruct-ULTRA.

#### 10. Schedule of attendance at industry conferences and meetings

The pilot event is one element of the promotional campaign targeting European SMEs. Another aspect of industry outreach is maximising networking opportunities and increasing the visibility of Instruct by attending relevant meetings and conferences. For this reason, a schedule of industry events (Table 1) was established with the Instruct-ULTRA project. ULTRA project funding has been used for such meeting attendance, with a view to determining which meetings and conferences to recommend that Instruct-ERIC focus on in future.

Recently (9 - 12 September 2019), the Instruct Hub hosted a booth at the MipTec Exhibition at the BASEL LIFE, Switzerland. The MipTec exhibition offered a valuable opportunity to network with the representatives from Life Science industries from across Europe, increasing awareness of Instruct's services and promoting industry access.

All Instruct Centres are encouraged to identify and attend national events in order to maximise opportunities to network with industry.





Table 1. List of conferences past and future conferences with industrial interest.

Conference	Theme	Attendee (Instruct Centre)	Role	Location	Date
BioProNet	Academia-Industry networking in Bioprocessing	Ray Owens (UK/Hub)	Invited speaker	Warwick, UK	10 - 11 Oct 17
PSDI 2017	Protein Structure Determination in Industry	Ray Owens (UK/Hub)	Delegate	Cambridge, UK	12 - 14 Nov 17
BioProNet	Academia-Industry networking in Bioprocessing	Ray Owens (UK/Hub)	Delegate	London, UK	10 Oct-18
ELRIG 2018	European Laboratory Research & Innovation Group, a non-profit organisation serving the life science & drug discovery communities	Ray Owens (UK/Hub) and Naomi Gray (Hub)	Poster presentation	London, UK	9 - 10 Oct 18
PSDI 2018	Protein Structure Determination in Industry	Ludo Renault (NL)	Speaker	Versailles, France	11 - 13 Nov 18
PEGS Europe	Industry-Academia Protein & Antibody Engineering	Ray Owens (UK/Hub)	Invited speaker	Lisbon, Portugal	14 - 16 Nov 18
ELRIG Research & Innovation 2019	Innovations to drive future drug discovery	Ray Owens (UK/Hub)	Delegate	Cambridge, UK	2 -3 April 2019
PARI 2019	Public Awareness of Research Infrastructures	Naomi Gray and Stephanie Chapman (Hub)	Participant	Harwell Campus, UK	8 - 10 Apr 19





#### Table 1 continued. List of conferences past and future conferences with industrial interest.

Conference	Theme	Attendee (Instruct Centre)	Role	Location	Date
Women in Biotech	Engaging with the entrepreneur community in Oxford to inspire more women to take up founding roles and support those that have embarked on that mission.	Naomi Gray and Stephanie Chapman (Hub)	Participant	Oxford, UK	13 Jun 19
ICE	Interfaces in Cryo-EM: building a community of academic and industry researchers around Oxfordshire who are interested in cryo-EM.	Ray Owens (UK/Hub) and Claudia Alen Amaro (Hub)	Invited speaker (RJO)	Diamond Light Source, UK	3 Jul 19
MipTec (Basel Life)	A platform to get informed about the latest Life Sciences technologies and services for those active in the field of industrially relevant, translational, basic and applied research and development.	Naomi Gray and Stephanie Chapman (Hub)	Hosting a conference booth	Basel, Switzerland	9 - 12 Sep 19
PSDI	Protein Structure Determination in Industry	Andrew Quigley (UK)		Cambridge, UK	3 - 5 Nov 19
PEGS Europe	Industry-Academia Protein & Antibody Engineering	Ray Owens (UK/Hub)	Invited speaker	Lisbon, Portugal	19 - 21 Nov 19





#### 11. Summary of UK campaign and future European plans

The Instruct for Industry networking event was undertaken as a pilot project in the UK, with the intention that it could be replicated across the wider Instruct membership (Appendix 1). After completing a landscape analysis of the health and life science companies in the UK, it was decided that the industry event would target the relatively high density of SMEs in Oxfordshire, located near to Instruct-UK facilities. Potential invitees were identified using online resources, however known contacts and existing networks proved most effective in boosting registrations. Whilst the event was not attended by all registered participants, the general feedback from attendees was positive. Significantly, the event has facilitated two, new industry collaborations within Instruct-UK. Future events might seek to increase attendance by hosting in a location that is more accessible to SMEs from across the UK (e.g. London).

As part of the information campaign addressing SMEs, a new industry brochure was produced. The brochure, which has since been distributed to the Instruct Centres, details Instruct's services for industry. The brochure has also proven to be a useful resource when describing Instruct-ERIC services to industry representatives at conferences.

An important outcome of the pilot event has been the development of new contacts with industry networks. Some of these contacts were suggested by members of the Instruct team, and others obtained by networking at conferences (Table 1), meetings (Women in Biotech at the BioEscalator) and training courses (OBN Social Media Course).

Amongst the new connections with industry networks is the Business Development and Partnering Office of the Medical Sciences Division at the University of Oxford, who support research alliances between industry and academia. The Business Development and Partnering Office recently hosted an Interfaces in Cryo-EM Network Launch Event, and regularly arrange Academic Industry Meeting Days (AIMdays) – themed networking days to that offer an academic perspective on industry challenges. It is intended that Instruct will be involved in similar, joint events with the Business Development and Partnering Office in the near future.

To ensure the sustainability of the SME outreach project, industry engagement will be a central theme of the Instruct Managers Meeting in Amsterdam in 2020, with an external, industry consultant invited as speaker.

#### 12. Outreach to SMEs in other Instruct Member countries

An extension to the original deliverable was to roll-out the SME campaign to three other Instruct countries.





#### a) Netherlands

Staff at NeCEN had planned to host an industry outreach event in late 2020, to which they would invite SME contacts in the area. Due to COVID-19 restrictions it was not possible for NeCEN to host a physical event, and instead the event was postponed until 2021. Plans are underway for a joint event with ThermoFisher and other local industry, hosted at Leiden.

#### b) France

Although an SME campaign was planned for late 2020, this had to be cancelled due to COVID-19 restrictions, with staff working from home on a backlog of COVID-19 research activities, unable to give the time needed for the endeavour. The Instruct Centres in France remain committed to industry outreach, and will consider either an industry event, or participation at the CARNOT trade show during 2021.

#### c) Italy

Instruct Centre IT hosted an industry event on 16 December 2020. The original plan was to organise a meeting in-person immediately after the installation of the worlds' first 1.2 GHz NMR spectrometer, which was completed during the COVID-19 pandemic. When it became clear that it would be impossible to host a meeting in person due to restrictions, the event was rescheduled as an online meeting in December called "ZOOMing on services for large and small companies".

#### 12.1 The Instruct-IT event: "ZOOMing on services for large and small companies"

In 2020, COVID-19 restrictions dramatically increased online-event opportunities. However, it was clear that to catch the attention and participation of industry representatives it would be necessary to put in place a strong information campaign. As such, it was decided that the event would be promoted through intensive communication activities, mainly via social media, with ad hoc dissemination material about CERM-CIRMMP Infrastructure conceived for this specific purpose. Such materials included an "animated flyer" created by CIRMMP internal resources, and two short videos produced with the support of an expert external company (Figure 9). While the first video aims to capture the attention of the general public, depicting the main activities of the Italian Centre of Instruct-ERIC, the second is a video graphic addressing companies, promoting the Instruct-IT services available to industrial users. Both movies were produced in Italian, for promotion at the national level, as well as in English, in order to target a wider





European audience. Although the videos were predominantly used for posting on social media, they are also available on YouTube.<sup>9</sup>



Figure 9. Scenes from the two videos disseminating Instruct-IT activities and services.

The posts on Twitter resulted in an impactful campaign with several hundred views (Figure 10).

<sup>&</sup>lt;sup>9</sup> https://www.youtube.com/channel/UCw1d5VcoFDw4C6r5BLBCwuA







Figure 10. Summary of Twitter activities immediately after the industry event.

In parallel, the event was extensively publicised on Facebook and Instagram. A page dedicated to CERM/CIRMMP was created on LinkedIn, and news and videos were posted via personal accounts (Figure 11).

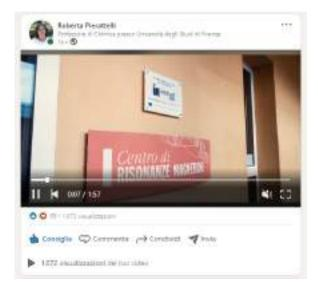


Figure 11. Example of a LinkedIn post to promote Instruct Centre IT to industry.





Alongside the social media campaign, a webpage for the event <a href="https://www.cerm.unifi.it/zooming">www.cerm.unifi.it/zooming</a> (Figure 12), as well as a registration page on Zoom, were prepared. Furthermore, the event was widely publicised through direct mailing.



Figure 12. Screenshot of the dedicated webpage for the industry event.

Through direct contact with local authorities, chamber of commerce and industry representatives, as well as trade associations, a list of SMEs for invitation was obtained. Furthermore, adverts for the event were posted on several other websites (Figure 13).







Figure 13. Screenshots of selected webpages advertising the industry event.

As a result of the information campaign, the event had 90 registrants, of which around 50% were representatives of 25 companies. In addition, registrants included important national stakeholders, e.g. representatives of the Ministry of Agriculture, of R&D, of hospitals, etc.

The two-hour event was divided into two main sessions: the first for all participants, and the second subdivided into three parallel sessions to better target the audience and stimulate an open discussion on specific topics (Figure 14).







Figure 14.The agenda of the industry event hosted by Instruct Centre IT.

The first session was intended to provide an overview of Instruct-IT services and the added value for a company accessing a large-scale research infrastructure (Figure 15). The subsequent lively round table sessions enabled a very instructive discussion on the experience of researchers from large companies (such as Dompe, GSK and Merck) and from SMEs (such as Steve Jones) regarding access to Instruct-IT or similar initiatives. Furthermore, the representative of the "Tuscany Life Sciences Cluster" and of the "Italian Chemical Society – Magnetic Resonance Division" stimulated discussions on the perception that companies have of academic research capabilities, including ways to improve external communication by academia to promote and facilitate technology transfer to SMEs, which could benefit the expertise and the innovation potential of large research infrastructure.







Figure 15. A screenshot of the presentation introducing Instruct's services for industry.

The focused breakout sessions were dedicated to structural biology, metabolomics and biomaterials, and aimed to describe in detail the possible areas where Instruct-IT services could be beneficial for a company. After a brief introduction, representatives of selected companies presented examples of their interaction with CERM/CIRMMP - from common research projects developed in synergy, to pay-for-services activities.

After the presentation, a Q&A session provided further insight into potential application areas and access modalities.

As a whole, the event was very successful with encouraging feedback from industry representatives on the CERM/CIRMMP services. Such feedback might be included as testimonials on the industry page of the Instruct-ERIC website.

The success of the event (and more generally of the information campaign) in addressing industry is evident from the requests for services from two companies, Aboca Spa (nutraceuticals, Italy) and Inotrem SA (biotechnology, France), in the days following the event. The information campaign is being further pursued by posting in the main social channels the outcome of the event and the main topics discussed.





#### 13. Conclusion

In summary, a successful SME campaign was delivered in the UK as a pilot in 2019. All the materials have been made available to Instruct Centres, and the initiative was promoted at the Facility Managers Meeting in February 2020. In addition, a successful online outreach event was hosted by the Instruct Centre IT in December 2020, and other Centres have plans for industry engagement in 2021, when COVID-19 restrictions are lifted.





#### **Appendix 1: SME Outreach Checklist**

Task	✓
1. LANDSCAPE ANALYSIS	
1.1 Web search	
1.1.1 BioPharmGuy	
1.1.2 LinkedIn	
1.1.3 Science Parks	
1.2 National industry networks	
2. SHORTLIST COMPANIES	
2.1 Segment	
2.2 Size	
2.3 Location	
3. IDENTIFY INVITEES	
3.1 Shortlisted companies	
3.1.1 LinkedIn	
3.1.2 Web search	
3.2 Known contacts	
3.3 Industry networks	
3. EVENT PLANNING	
3.1 Event location	
3.1.1 Audience location	
3.1.2 Audience size	
3.1.3 Local scientific infrastructure	
3.1.4 Accessibility (transport links)	
3.1.5 Venue capabilities	
3.2 Event invitations	
3.2.1 Send personalised e-mail	
3.2.2 Send Postal invite	
3.2.3 Advertise through industry networks	
3.3 Promotional material	
3.3.1 Request promotional material from Instruct Hub	
4. HOST EVENT	
5. FOLLOW-UP AFTER EVENT	
5.1 E-mail thanks to supporters	
5.2 E-mail thanks to attendees	
5.2.1 Promote access to Instruct-ERIC services	
6. REPORTING	
6.1 Attendance	
6.2 Industry networks	
6.3 Industry access	





**Appendix 2: Industry Brochure** 







With a portfolio of technology representing an investment of over €145 million, Instruct-ERIC offers the latest technologies for structural biology to our industry clients.

Instruct-ERIC is a network of excellence across Europe, delivering services in all aspects of structural biology, from protein production and purification, to cryo-electron microscopy, NMR and X-ray crystallography.

We offer a simple service, fast turnaround, and competitive pricing. Read on to find out more about our services, or contact us for more information.


industry@instruct-eric.eu

instruct-eric.eu

+44 (0)1865 981492

@InstructIndust





# Instruct-ERIC tailored for industry

Instruct Centres have a rich experience of over 10 years working with industry clients from a wide range of sectors including biotech, pharmaceuticals, health, chemistry, biomaterials and agrifood. The expert platforms have offered machine access to over 50 industry partners in the last 3 years, representing large companies, small- and medium-sized enterprises (SMEs) and recent university spin-outs.

### fast-track access

Instruct offers a single point of access to cutting-edge techniques and expertise, with tailored services for industry clients.

### established legal framework

IP, NDA, and Service Level Agreements are available with each Instruct Centre.

### competitive pricing

Benefit from huge investments made into university research infrastructures, made available at competitive prices.

### training by experts

Get training in the latest methods, including cryo-EM and NMR, with tailored courses available on-demand.



#### 1. Belgium

Nanobodies4Instruct, Brussels

#### 2. Czech Republic

BIOCEV, Vestec CEITEC, Brno

#### 3. France

IGBMC, Strasbourg IBG, Grenoble

#### 4. Israel

ISPC, Weizmann Institute of Science, Rehovot Center for Bioinformatics, Tel Aviv

#### 5. Italy

CERM/CIRMMP, Florence

#### 6. The Netherlands

Bijvoet Center, Utrecht NeCEN, Leiden NKI Protein Facility, Amsterdam

#### 7. Spain

Instruct Image Processing Center, Madrid

#### 8. United Kingdom


Astbury Biostructure Laboratory, Leeds
Diamond Light Source, Harwell
Molecular Biophysics Suite, Oxford
Oxford Particle Imaging Centre, Oxford
Oxford Mass Spectrometry Centre, Oxford
Research Complex, Harwell
STRUBI, Oxford



## Technology catalogue



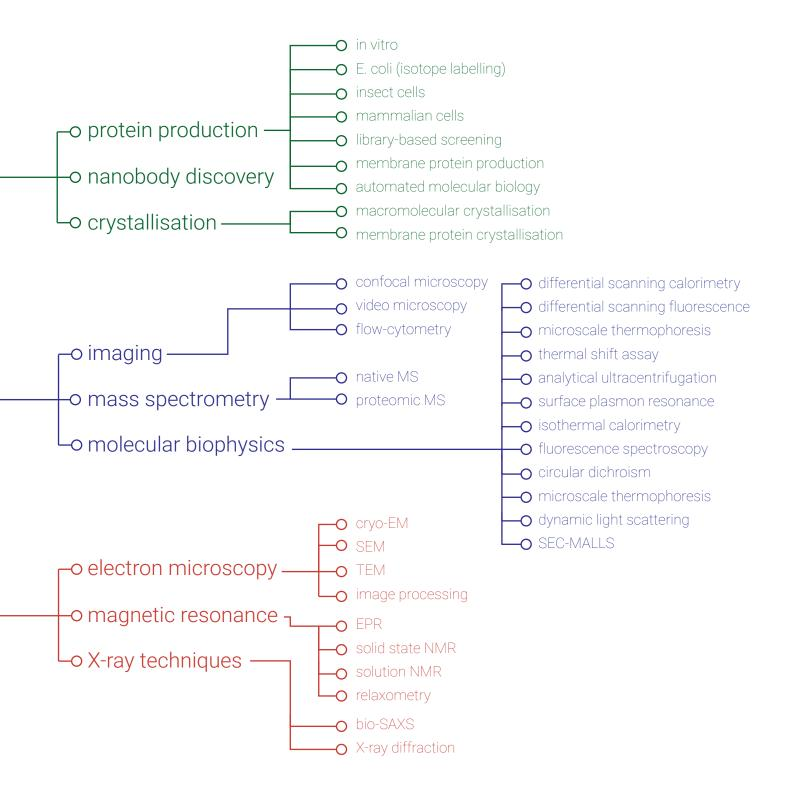
### sample preparation



### biomolecular analysis



3D structural analysis



Technology highlight

# electron microscopy

Electron microscopy (EM) has revolutionised the study of biological structures at the sub-cellular and molecular level

#### **SEM**

Scanning EM for surface topography and composition

#### **TEM**

Transmission EM for the structure and composition of thin samples

#### cryo-EM

Cryogenic EM for the structure of large, non-crystalline and dynamic biomolecules

ectron microscopy

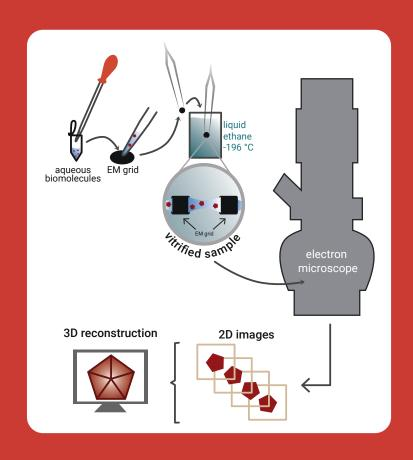
Cryo-EM map of the Hantaan virus nucleocapsid Arragain B. et al., 2019. eLife, 8, e43075

# cryo-electron microscopy

Cryo-EM is fast becoming an indispensible tool for the study of complex, dynamic biomolecular assemblies with atomic resolution

#### Why use cryo-EM?

- to study biomolecular interactions, conformations and dynamics
- to visualise complex biological systems
- to study biomolecules in near-native state
- to produce 3D images at atomic resolution
- · to mitigate sample crystallisation
- to improve preservation of biological structure
- to reduce risk of radiation damage



#### **Access through Instruct-ERIC**

Czech Republic (Brno), France (Grenoble, Strasbourg), Israel (Rehovot), The Netherlands (Leiden), UK (Oxford)

# Technology highlight

### magnetic resonance techniques

Resonance methods are renowned in structural biology, providing atomic-level resolution of biological structures and dynamics, and allowing functional processes to be monitored in living cells

#### solution NMR

three-dimensional structural and dynamical information

#### solid state NMR

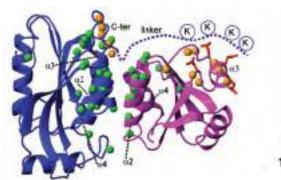
mechanistic and structural investigation of biological solids

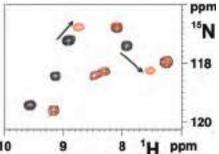
#### fast field cycling relaxometry

molecular reorientation and aggregation

#### electron paramagnetic resonance

molecular structures containing paramagnetic centres (metals, spin labels, radicals)





Backbone NHs (green spheres) experiencing reliable spectral changes in the 1H-15N HSQC spectra upon formation of a 1:1 complex between glutaredoxin-3 (magenta) and the N domain of anamorsin (blue).

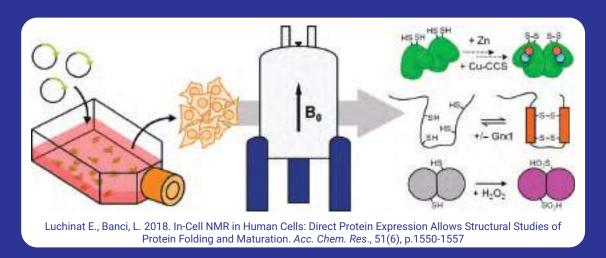
Banci L. et al., 2015. Nat. Chem. Biol. 11, p.772-778

# resonance spectroscopy

Magnetic resonance techniques allow 3D structural and dynamic information to be obtained under near-physiological conditions

#### Why use NMR?

- to obtain structural information about macrobiomolecules
- · to study weak and transient interactions
- to characterise functional processes directly in living cells
- to extract kinetic and thermodynamic parameters



#### **Access through Instruct-ERIC**

Czech Republic (Brno), France (Grenoble), Italy (Florence), The Netherlands (Utrecht)

# X-ray techniques

# Technology highlight

## X-ray techniques

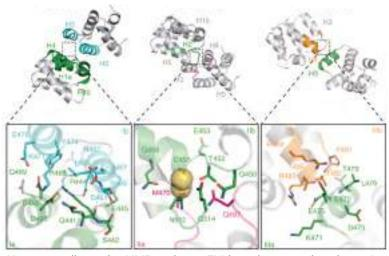
X-ray methods are powerful techniques for the elucidation of the 3D structure of complex biological macromolecules at atomic resolution

#### X-ray diffraction

accessing the atomic-level 3D structure of crystalline samples, defining interaction surfaces, conserved structural regions and protein modifications

#### bio-SAXS

investigating flexible biomolecules that are hard to crystallise, characterising multi-domain and multi-subunit biomolecules



X-ray crystallography, NMR and cryo-EM have been used to determine the atomic structure of the helical RIP2 CARD filament in order to develop new therapies to treat inflammatory diseases.

Pellegrini, E. et al. 2018, Nat. Commun., 9(1), p.4043.

# small-angle X-ray scattering

Using the brilliant X-ray source of the synchrotron, bio-SAXS is a powerful tool for rapid and detailed characterisation of biomolecular systems at atomic resolution

#### Why use bio-SAXS?

- · to study biomolecules in near-native state
- · to monitor structure changes due to ligand binding
- to analyse the size and shape of biomolecules
- to investigate biomolecule aggregation
- · for mass analysis
- · to study protein folding
- · to investigate protein stability



#### **Access through Instruct-ERIC**

Czech Republic (Brno, Vestec), France (Grenoble), UK (Oxford)

# Case study

#### Glaxo-Smith-Kline

#### structure-based antigen design

Neisseria meningitidis is the bacterial pathogen responsible for meningitis and septicaemia. Previously, a polysaccharide-based vaccine has been developed against Meningitis A, C, Y, W-135. However, the capsular polysaccharide of Meningitis B is a structural mimic of a human cell adhesion molecule, making it poorly immunogenic. As such, the development of Meningitis B vaccines has required a novel approach.

## the challenge

The factor H binding protein (fHbp) has been identified as a highly immunogenic antigen of Meninigitis B and a candidate for the development of the vaccine. However, the fHbp has over 300 variations across three antigenic classes of Meninigitis B, posing a challenge to develop a single antigen capable of inducing a broad response against all the variants.



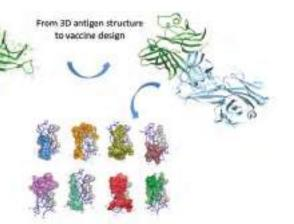
# the approach

- The 3D structures of some fHbp variants were determined by NMR spectroscopy and the interactions with antibodies were analyzed to describe the epitopes for the various Meninigitis B strains.
- A large number of surface mutants were designed to inserting epitopes for the different variants on a single antigen scaffold.
- The *chimera* antigens were assessed with respect to bactericidal activity and to their folding and structural stability by NMR. The most effective *chimera* protein was chosen for further implementation.









Through atomic-level structure determination, researchers have successfully engineered a single molecule of fHbp that induces protective immunity against all its antigenic variants. The detailed knowledge of the structural properties and of the antigen-antibody interactions contributed to vaccine approval. The development of a structure-based approach is expected to facilitate the design of vaccines against a variety of pathogens with high antigenic variation.

# Case study CALIXAR

#### cryo-EM for drug design

KCC2 is a neuron specific K<sup>+</sup>-Cl<sup>-</sup> co-transporter that controls neuronal chloride homeostasis. The expression level and the activity of the KCC2 transporters influence intracellular chloride concentration and the efficiency of GABAergic and glycinergic transmission. KCC2 is critically involved in many neurological diseases including brain trauma, epilepsies, autism, and schizophrenia.

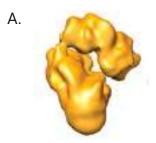


## the challenge

Despite significant accumulated data on the biology and electrophysiological properties of KCC2, its structure, oligomeric arrangement and functional relationships remain poorly understood.

## the approach

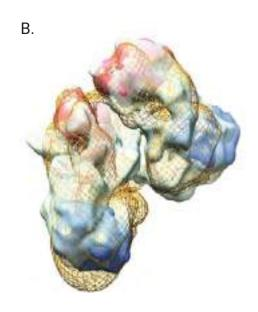
The protein was produced, solubilised and stabilised in the presence of calixarene detergent. Protein production and specimen preparation were optimised for single particle electron microscopy. A dataset of negatively stained particles was recorded and analysed to determine the oligomerisation state of the protein and reconstruct a 3D envelope of the protein.



(A) Electron microscopy of the KCC2 dimer. (B) Proposed fit of the KCC2 monomers within the dimer indicates an asymmetric interaction. Each monomer is composed of two domains shaded blue and red, respectively.



#### the outcome



Electron microscopy (EM) revealed that KCC2 exists as monomers and dimers in solution but not as higher homo-oligomers. Monomers are organised into head and core domains connected by a flexible linker. Dimers are asymmetrical and display a bent S-shape architecture made of four distinct domains and a flexible dimerisation interface.

The work serves as a starting point for a single particle cryo-EM study to better understand KCC2 functional domains. This information will help to delineate common mechanistic features within the cation chloride co-transporters family and enable new drug design to treat specific neurological disorders.

# **Testimonial**



The collaboration between our company and the Italian Instruct-ERIC centre has been key for determining the structure-based antigen design against *Neisseria meningitidis* serogroup B using NMR spectroscopy.

Thanks to the high-end NMR instruments and the expertise in structural biology available at CERM/CIRMMP, we have been able to deliver the first recombinant protein-based meningococcal vaccine targeting a challenging disease.

Ilaria Ferlenghi, GSK Vaccines, S.r.l.




# **Testimonial**

I was delighted to have access to the expertise and dedicated capabilities at the Instruct centre in Strasbourg, France. Thanks to this collaborative effort, we were able to describe the first molecular architecture of potassium chloride co-transporter KCC2. We have also collected high resolution data using their state-of-the-art facilities. We are confident that this work will enable structure-based drug discovery soon.

This type of collaboration with Instruct is a game-changer and will be certainly duplicated for other highly druggable targets.

Anass Jawhari, CSO, CALIXAR









# Why choose Instruct?

Latest technologies

▼ World-class scientific expertise

Single point of access

Fast turnaround

Flexible service

Competitive price

IP, NDA and Service Level Agreements available

Our dedicated Industry Liaison Office is available to answer questions, discuss pricing, and provide scientific advice to clients. If you have a problem to solve, challenge us to find a solution.

industry@instruct-eric.eu

🎁 instruct-eric.eu

+44 (0)1865 981492

@InstructIndust



Instruct-ERIC Hub, Oxford House, Parkway Court, John Smith Drive, Oxford, OX4 2JY, UK.











