Comparative study of metaheuristics methods applied to smart grid network in Morocco

Rachid Habachi, Achraf Touil, Abdellah Boulal, Abdelkabir Charkaoui, Abdelwahed Echchatbi

Laboratory of Engineering, Industrial Management and Innovation,

The Faculty of Sciences and Technology, Hassan 1st University, Morocco

Article Info	ABSTRACT
Article history:	The economic dispatch problem of power plays a very important role in the exploitation of electro-energy systems to judiciously distribute power
Received Mar 9, 2019	generated by all plants. The unit commitment problem (UCP) consists mainly
Revised Jul 8, 2019	in finding the minimum cost schedule for a set of generators by switching on
Accepted Nov 21, 2019	or off each one over a given time horizon to meet the demand and satisfy different operational constraints, This research article integrates the crow
Keywords:	search algorithm (CSA) as a local optimizer of Eagle strategy (ES) to solve unit commitment problem in smart grid system and economic dispatch of
Case study Crow search algorithm (CSA) Economic dispatch problem, Egale strategy	two electricity networks: a testing system 7 units and the Moroccan network The results obtained by ES- CSA are compared with various results obtained in the literature. Simulation results show that using ES-CSA can lead to finding stable and adequate power generated that can fulfill the need of both the civil and industrial areas.
Smart grid system, Unit commitment problem,	This is an open access article under the <u>CC BY-SA</u> license.

Corresponding Author:

Rachid Habachi,

Laboratory of Engineering, Industrial Management and Innovation University Hassan 1st, Faculty of Sciences and Technologies,PO Box 577, Settat, Morocco Email: habachirachid@gmail.com

1. INTRODUCTION

Morocco is a country where the energy policy takes a capital importance in the same way as the emerging ones. The evolution of electricity demand is due to several factors. The evolution of the population, increases the domestic consumption, the modernization of lifestyles and the rural electrification also accentuate the dependence of the citizens in their daily life of the electrical network. Moreover, the country agrees and knows the advantage strong demand at the industrial level. Development plans and support industries have been launched and have generated foreign and local investment in many heavy energy-intensive industries.

The awareness of these issues has led to strategic investment and development laws that allow and support the diversity of the electricity system in Morocco. Projects launched at the national level for several years and focused on renewable energy confirm an energy transition. They help reduce the dependence of the fossil fuel sector on huge fluctuations [1].

The electricity produced in Morocco is mainly produced by the National Office of Electricity and Drinking Water and three other independent electricity producers [2]: the wind power plant Abdelkhalek Torres (THEOLIA 50 MW), the energy Jorf Lasfar (JLEC 2020 MW) and basic electrical energy (EET 380 MW). Morocco adopted its with corresponding targets for 2020 in 2009 and renewed it in Paris at the end of 2015 with targets until 2030. The national energy strategy focuses on four main objectives: securing energy supply, controlling demand energy, generalize access to energy for all segments of the population at affordable and competitive prices and preserve the environment[3].

487

Smart grids are a set of technologies, concepts and approaches, allowing the integration the generation, transmission, distribution and use into one internet by full use of communications technology, advanced sensor measurement technology, computer technology, information technology, control technology, new energy technologies [4]. However, Smart Grid uses digital technology to control grid and choosing the best mode of power distribution to reduce energy consumption, reduce costs, increase reliability and also increase transparency in the network. Therefore, the system intelligent will have a significant impact in the fields of finance and economics of the power industry [5]. Although, the traditional network is a one-way network in which the electrical energy produced in power plants is channeled to consumers without information to create an automated and distributed network of advanced power supplies.

The unit commitment problem plays a significant role in optimizing the cost of generating electrical power by planning production units based on the allocation of the production cost of each unit and the actual output power [6]. They involves scheduling the on/off states of generating units to minimize the operating cost for a given time horizon. The committed units must meet the systems fore-casted demand and spinning reserve requirement at minimum operating cost, subject to a large set of operating constraints. The UC problem, one of the most important tasks in short-term operation planning of modern power systems, has a significant influence on the secure and economic operation of power systems [7]. Optimal commitment scheduling cannot only save millions of dollars for power companies; it also ensures system reliability by maintaining the proper spinning reserve.

The problem of economic dispatching is also applied in the integrated planning system of electrical energy production devices. Some methods have been published to solve the problem of economic dispatching and the optimal power flow. Researchers have published some methods to solve EDP and OPF problems. The direct method is precise and very simple but limited by the quadratic objective function [8]. The economic dispatch problem (EDP) is one of the power management tools that are used to determine real power output of thermal generating units to meet required load demand. The economic dispatch problem of power plays a very important role in the exploitation of electro-energy systems to judiciously distribute power generated by all plants [9]. The EDP results in minimum fuel generation cost, minimum transmission power loss while satisfying all units, as well as system constraints,[10-11].

The growing development of information networks and computer systems, power grids should also evolve in depth. Today, a substantial movement has begun to implement the smart grid industry around the world. Since with the creation of intelligent networks, it is possible to access the internal network from external spaces, it is also necessary to protect the data against unauthorized access and information. Therefore, a firewall must be used for information security.

The firewall, based on existing security regulations, Given the discussions on passive defense topics and the importance of information security in smart grids systems. Although the firewall plays a major role in establishing security, and its proper installation, we must also take advantage of other security mechanisms to improve the security of the Smart Grid system [12]. The rest of this paper is organized as follows. Section 2 presents the smart grid system In morocco, Section 3 contains the problem formulation of the ED and UCP. Section 4 briefly presents the basics of ES and CSA. Section 5 briefly presents the case study . Section 6 provides the computational results.Finally, Section 7 outlines the conclusions.

2. SMART GRID IN MOROCCO

2.1. Regulatory frameworks for the electricity sector

Some years after its independence, Morocco took the decision to take on its own account a strategic sector of the economy such as security. Thus he oversaw the organization of the transmission and distribution of electrical energy. It has, however, promoted a regulatory framework without which the management of this sector would be impossible. Through a legal arsenal in the form of laws, dahirs and official decrees, stakeholders in the sector have been defined by specifying their responsibilities, their fields of intervention and their responsibilities [13-14].

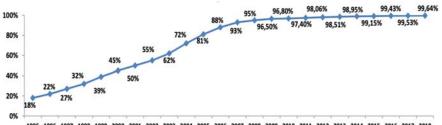
Indeed, by Dahir 1-63-226 of August 5, 1963, the National Office of Electricity (ONE) was created in January of the same year under the administrative supervision of the Minister of Public Works. According to the evolution of the sector over the years this dahir has been completed and modified by the decrees and dahirs of the years 1994, 2002, 2006, 2008, 2015, 2016. Except the restrictions of article 3 of the same dahir and renewable energies, managed by law 13-09, the ONE is responsible for the public service, the production of the transmission and the distribution of electrical energy [15]. Law N ° 48-15, appeared on July 7, 2016, gave birth to a national authority of regulation of the sector of electricity bearing the name ANRE. This law also prescribes the missions of the manager of the national electricity transmission network and the distribution network operators. In addition to the tasks assigned to it by Law No. 13-09, the National Transmission System Operator carries out its duties in accordance with the provisions of this law and the clauses of its specifications approved by regulation. The National Transmission System Operator is responsible for the operation, maintenance and development of the national transmission system and, where applicable, for its interconnections with the transmission networks of foreign countries. Similarly, he is responsible for [16]: Manage the flow of electrical energy on the national transmission grid,To ensure a real-time balance between production capacity and consumption needs, by making use of available production capacities and taking into account exchanges with other interconnected networks;Ensure the safety of the national transmission system, its stability, reliability and efficiency.

Law No. 13-09 on renewable energies, promulgated by the Dahir No. 1-10-16 of 26 Safar 1431 (February 11, 2010) published in the Official Bulletin No. 5822 of the 1st Rabii II 1431 (March 18, 2010) put end to the monopoly of electric power generation by the national office of electricity and drinking water at least for renewable energies. Thus, by this law the production of electric energy from renewable energy sources is provided by the ONE, concurrently with legal entities of public or private law or natural persons, in accordance with the provisions of this law and texts. Taken for its application.Table 1 details the laws and regulation realted to RE that were issued since 2006 [17].

Table	1. Moroccan	laws
-------	-------------	------

Law Name	Issue Date	Main aspects
Law 54-05	February 2006	Allows the government and the local authorities to delegate the management of electricity supply services to private entites
Law 13- 09	June 2010	This law concerned renewable energies. It allowed generation by the private sector in medium and high voltage. The generation of electricity needed to fulfill some characteristics regarding the capacity of the generation of the farm; a declaration is necessary if the farm capacity is between 20kW and 2MW and an authorization is needed when the capacity is equal or higher than 2MW
Law 16-09	June 2010	this law is published for the creation of the National Agency for the Development of Renewable Energy and Energy Efficiency (ADEREE). This institution was created in order to launch sectorial programs all over the country in order to seak the potential of each region in terms of renewable energies and energy efficiency so that new solar and wind projects can be installed in order toproduceelectricity
Law 57-09	June 2010	Concerned the creation of the Moroccan Agency for Solar Energy (MASEN) with the specific target to implement and reach the solar plan
Law 47- 09	May 2012	Described energy efficiency as a fourth energy after fossil fuels, renewable energies and nuclear energy. The law also emphasized on the importance of the implementation of energy efficiency measures in all sectors
Law 58-15	December 2015	Amendment and completing law 13-09. This latter allows the generation of electricity at the low voltage. It also presents the possibility of selling excess of electricity, but the producer can not sell morethan 20% of their total annual generation

Another Moroccan initiative is the program of rural electrification that started in 1996. At that time, the rural electrification rate was 11% only, at the end of 2017 this rate attained 99.64%, Figure 1 presents how this rate kept increasing during these last years [18].



1995 1996 1997 1998 1999 2000 2001 2002 2003 2004 2005 2006 2007 2008 2009 2010 2011 2012 2013 2014 2015 2016 2017 2018

Figure 1.Evolution of the rural electrification rate [18]

2.2. Moroccan electricity power industry

Before the 1990's Morocco faced shortage in its electricity supply and part of the country experienced regular power cuts. It was then imperative to reform the electricity sector in order to mitigate the shortage issue.Independent Power Producers (IPPs) were authorized to privately generate electricity which was monopolized by ONEE before. The reform aimed at reducing the electricity generation using oil and hydropower and shifting some of it to coal and natural gas. The reform set by Morocco did not cover only generation but it was extended to distribution. The privatization of the distribution sector helped establish and

improve the distribution infrastructure. At the transmission level, ONEE still has monopoly. As for generation ONEE contributed by 29% of the electricity generated in 2018, mainly from hydro, thermal and wind energy resources. IPPs, which are TAQA (also called JLEC (Jorf Lasfar Energy Company)), EET (Tahaddart Electric Power), CED (wind Company of the Straits), TAREC (Tarfaya Energy Company) and MASEN contributed by a total of 60 %. The remaining 7 % of energy were imported from the interconnections between Spain and Algeria. At the distribution level, ONEE covers 45%, another 42.5% is covered by different public and private utilities. The remaining 12.58% are direct customers. Figure 2 details the situation of the Moroccan electrical industry in 2018 [18].

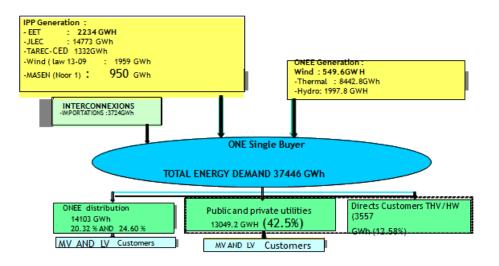


Figure2.Supply and demand of electricity in Morocco in 2018

3. PROBLEM FORMULATION

The problem of unit commitment solved ideally by acquiring a comprehensive test of all the solutions and the best solution is chosen among them. All possible units providing load and reserve requirements would be tested and would choose the optimal solution that has the minimum operating cost [19], The output power of the production units with system constraints over a period T and the on / off times at each step required for the unit engagement problem. The significant term of the operating cost of a thermal unit is the output power of the engaged units [20], the cost of the fuel, FCi is represented in a quadratic form of output power in a given time interval in (1)

$$F_{\rm T} = \sum_{i=1}^{\rm N} F_i(P_i) = \sum_{i=1}^{\rm N} a_i + b_i P_i + c_i P_i^2$$
(1)

Where a, b, c are unit cost coefficients and p is the unit generating power. The calculation of the start-up cost (SC) depends on the treatment strategy for a thermal unit during down time periods and an exponential cost curve shown in Equation (2) is its representation. where σ , δ , τ is the hot startup cost, the cold startupcost and the cooling time unit constant and T, is the time at which the unit has been turned off so The total production cost, F is the sum of the operating, startup and shut down costs for all the units illustrated in Equation (3)

$$SCi = \sigma i + \delta i * \{1 - \exp\left(-\frac{Toff}{\tau i}\right)\}$$

$$F_{T} = \sum_{k=1}^{T} \sum_{i=1}^{N} FCi, t + SCi, t + SDi, t$$
(2)
(3)

Where N is the number of generating units and the number of requests of different load is T at the estimated commitment, SD is the stop cost; some constraints must be taken into consideration to minimize F as:

a. Power balance equation is given by equation (4):

Int J Pow Elec& Dri Syst	ISSN: 2088-8694		491
$\sum_{i=1}^{N} Pi Ui = (P_D + P_L)$		(4)	
Where PD is the load der	mand and PL is the power loss of the system.		

b. The hourly spinning reserve (R) is given by equation (5):

$$\sum_{i=1}^{N} P_{i, \max} U_{i} = (P_{D} + P_{L}) + R$$
(5)

c. Unit rated minimum and maximum capacities as in equation (6):

$$P_{i.min} \le P_i \le P_{i.max} \tag{6}$$

The initial conditions of each unit and the minimum activation / deactivation times (MUT / MDT) of the units are given by equations (7) and (8) respectively.

$$(T_{t-1,i}^{on} - MUTi) * (U_{t-1,i} - U_{t,i}) \ge 0$$

$$(T_{t-1,i}^{off} - MUTi) * (U_{t-1,i} - U_{t,i}) \ge 0$$

$$(8)$$

Where the unit off/on time is Toff/Ton the and the unit off /on [0, 1] status is Ut,i. the enhancement of ELD problem is represented by equation (9):

$$F_{\rm T} = \sum_{i=1}^{\rm N} F_i(P_i) \sum_{i=1}^{\rm N} a_i + b_i P_i + c_i P_i^2$$
(9)

Subject to the equality and inequality contraints are given by equations (10) and (11) respectively.

$$\sum_{i=1}^{N} P_i = (P_D + P_L)$$

$$P_{i,\min} \le P_i \le P_{i,\max}$$
(10)
(11)

4. OVERVIEW OF EAGLE STRATEGY AND CROW SEARCH ALGORITHM

4.1. Egale strategy

Eagle strategy is a two-stage optimization strategy was presented by [21]. This algorithm mimics behavior of eagles in nature. In fact, eagles use two different components to search for their prey. The first one is a random search performed by flying freely and the second one is an intensive search to catch prey when they see them. In this two-stage strategy, the first stage explores the search space globally by using a Levy flight: if it finds a promising solution, then an intensive local search is employed using more efficient local optimizer, such as hill-climbing and the down-hill simplex method. Then, the two-stage process commences another time with new global exploration, followed by local search in a new area. One of the remarkable advantages of such a combination is to use a parallel balance between global search (which is generally slow) and a rapid local search. There is another advantage that is called a methodology or strategy, not an algorithm. In fact, there are different algorithms that can be used at different times and stages during iterations. The main steps of the ES are outlined in Algorithm 1.

	Algorithm 1 Eagle strategy
1:	Objective function f(x)
2:	Initialization and random initial guess xt=o
3 :	While (stop criterion) do
4:	Global exploration by randomization (e;g ;levy flights)
5:	Evaluate the objectives and find a promising solution
6:	Intensive local search via an efficient local optimizer
7:	If (a better solution is found) then
8:	Update the current best
9:	End if
10:	Update t=t+1
11:	End while

4.2. Crow search algorithm

The crow search algorithm (CSA) is a new population-based stochastic search algorithm recently proposed by [22]. The CSA is a newly developed optimization technique to solve complex engineering optimization problems [23-24]. It is inspired by the intelligent behavior of crows. The principles of CSA are listed as follows [22]:

- a. Crows live in the form of the flock.
- b. Crows memorize the position of their hiding places.
- c. Crows follow each other to commit thievery.
- d. Crows protect their caches from being pilfered through probability.

Following the above assumptions, the core mechanism of the CSA consists of three basic phases, namely initialization; generate a new position, and updating the memory of crows. At first, the initial population of crows represented by n dimension is randomly generated. At iteration t, the position of crow is specified by $x^{i,t} = [x_1^{i,t}, x_2^{i,t}, \dots, x_n^{i,t}]$ and it is assumed that this crow has memorized its best experience thus far in its memory $m^{i,t} = [m_{m1}^{i,t}, m_2^{i,t}, \dots, m_n^{i,t}]$ To generate a new position, crow i select randomly a crow j, for example, from the population and attempts to follow it to find the position of its hiding place (mj). In this case, according to a parameter named awareness probability (AP), two states may happen:

State 1: Crow j does not know that crow i is following it. As a result, the crow i will determine the hiding place of crow j.

State 2: Crow j knows that crow j is following it. As a result, to protect its cache from being pilfered, the crow j will fool crow i by going to another position whitin the search space.

According to States 1 and 2, the position of the crows is updated as follows:

$$x^{i,iter+1} = \begin{cases} x^{i,iter+1} + r_i \times fl^{i,iter} \times (m^{i,iter} - x^{i,iter}), \text{ IF } r_j \ge AP^{j,iter} \\ A \text{ random positonofsearch space, otherwise} \end{cases}$$
(12)

Where rj is a uniformly distributed fuzzy number from [0; 1] and AP^{j,iter} denotes the awareness probability of crow j at iteration iter. Finally, the crows update their memory as follows:

$$m^{i,iter+1} = \begin{cases} x^{i,iter+1}, \text{ if } f(x^{i,iter}) \text{ is better than } f(m^{i,iter}) \\ m^{i,iter}, \text{ otherwise} \end{cases}$$
(13)

Where f(-) denotes the objective function value. It is seen that if the fitness function value of the new position of a crow is better than the fitness function value of the memorized position, the crow updates its memory by the new position. The above process is repeated until a given termination criterion (itermax) is met. Finally, the best solution of the memories is returned as the optimal solution found by the CSA. The main steps of the CSA are outlined in Algorithm 2:

	Algorithm 2 Crow Search Algorithm
1:	Randomly initialize the position of a flock of (N_P) crows in the search space
2 :	Evaluate the position of the Crows
3 :	Initialize the memory of each Crow
4 :	While (<i>iter</i> \leq <i>iter</i> _{max}) do
5:	for $i=1$: to N_P do
6 :	Randomly choose one of the crows to follow (for example, j)
7:	Define an awareness probability
8:	if $(r_j \ge AP^{j,iter})$ then
9:	$x^{i,iter+1} = x^{i,iter} + r_i * f^{i,iter} * (m^{i,iter} - x^{i,iter})$
10:	else
11:	$x^{i,iter+1}$ =a random position of search space.
12 :	end if
13 :	end for
14 :	Check the feasibility of new positions
15 :	Evaluate the new position of the Crows
16 :	Update the memory of crows
17:	end while

5. CASE STUDY

In this section, we will use our three methods to solve the problem of Economic Dispatch and Unit Commitment Problem in Smart Grid System of the Moroccan Network. This network consists of 112 knots with 7 units of production, 120 lines and 15 transformers [18].

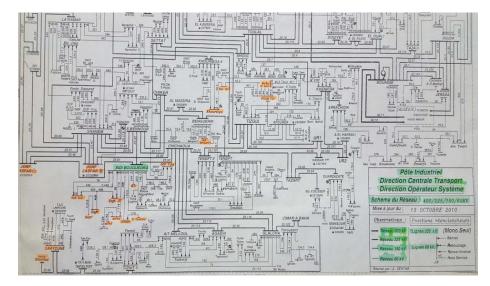


Figure 3. The topologies of the Moroccan network

6. RESULTS AND DISCUSSION

In this section, we present the results obtained based on ES-CSA for solving the economic dispatch problem and unit commitment problem and compare this result with the CSA [25] and ES [26]. A 7 unit's power unit system to explore our idea on using ES-CSA to find the optimal set of power generation of the system. ES-CSA will be used in this paper to solve the problem of economic dispatch and unit commitment. The programs are developed in MATLAB 7.9 environment.

This network supplies a total load of 4902 MW MW. The loss ratios are calculated directly using the calculation result of power flow. The tuning parameters for ESCSA are given in Table 2; the Table 3 shows the parameters of the cost function and the 7 generator, under study, while the matrix is the loss coefficient matrix of the 7 units power system. the generating unit data of the test system are given in Table 4 , From the results of Table 5, we notice that ES-CSA give us the same production cost, and CSA gives a slightly lower cost of \$ 0.7 / h, ES-CSA gives us a good production cost and good accuracy,In the meantime, we examine the variation in the total fuel cost of test system with evolutionary generation numbers. For different test systems, the convergence processes of the best solution in the 30 trials are listed in Fig. 4. From Fig 4, it is easy to see the ES-CSA has satisfactory

Con-vergence and the algorithm escaped from the local optima at the later iterations. It proved that the stochastic searching mechanism of ES-CSA, which is conducted by gravitational forces among agents, is efficient. And the proposed mutation strategies improved the performance of ES-CSA. In Figure 4, we show the convergence of the metaheuristic search process based on ES-CSA in both the best and average cases. To see the difference between our new approach and another known method, we will compare the production cost found by ES-CSA to that found by ES [27]. In this case, we will test the operation of ES-CSA. For this, we will use a simple network of 112 nodes with 7 production units. The total demand of the network is equal to 4902 MW and loss coefficients are as follows:

$$B_{mn} = 10^{-5} \begin{bmatrix} 4.9 & 1.4 & 1.5 & 1.5 & 1.6 & 1.7 & 1.7 & 1.8 & 1.9 & 2.0 \\ 1.4 & 4.5 & 1.6 & 1.6 & 1.7 & 1.5 & 1.5 & 1.6 & 1.8 & 1.8 \\ 1.5 & 1.6 & 3.9 & 1.0 & 1.2 & 1.2 & 1.4 & 1.4 & 1.6 & 1.6 \\ 1.5 & 1.6 & 1.0 & 4.0 & 1.4 & 1.0 & 1.1 & 1.2 & 1.4 & 1.5 \\ 1.6 & 1.7 & 1.2 & 1.4 & 3.5 & 1.1 & 1.3 & 1.3 & 1.5 & 1.6 \\ 1.7 & 1.5 & 1.2 & 1.0 & 1.1 & 3.6 & 1.2 & 1.2 & 1.4 & 1.5 \\ 1.7 & 1.5 & 1.4 & 1.1 & 1.3 & 1.2 & 3.8 & 1.6 & 1.8 & 1.8 \\ 1.8 & 1.6 & 1.4 & 1.2 & 1.3 & 1.2 & 1.6 & 4.0 & 1.5 & 1.6 \\ 1.9 & 1.8 & 1.6 & 1.4 & 1.5 & 1.4 & 1.6 & 1.5 & 4.2 & 1.9 \\ 2.0 & 1.8 & 1.6 & 1.5 & 1.6 & 1.5 & 1.8 & 1.6 & 1.9 & 4.4 \end{bmatrix}$$

The simulation results are presented in Table 5.

Table 2. Parameters of CSA and ES-CSA [27].					
Algorithms/parameters	AP	fl β			
CSA	0.2	2 -			
ES-CSA	0.2	21.5			

Table 3. The parameters of the cost function and generators limits of the 7 -unit system

	14010 5	. The parame	ters or th	e eost 10	anetion an	a Sener	atons mm	tes or the ,	anne by bee	/111	
Unit	P _{max} (MW)	P _{min} (MW)	с	b	а	t _{up} (h)	t _{down} (h)	S _{hr} (h)	S _{cr} (h)	$t_{cold}(h)$	i _{nit.st}
1	2056	205	1000	40.54	0.12951	8	8	4500	9000	5	8
2	300	30	950	39.58	0.10908	8	8	5000	10,000	5	8
3	1386	138.6	900	36.51	0.12511	5	5	550	1100	4	-5
4	495	49.5	800	39.51	0.12111	5	5	560	1120	4	-5
5	515	51.5	756	38.53	0.15247	6	6	900	1800	4	-6
6	300	30	451	46.15	0.10587	3	3	170	340	2	-3
7	120	20	1243	38.30	0.03546	3	3	260	520	2	-3

Table 4. Load data for 7 units, 24 h

	rubie 1. Ebud duta for 7 dilito, 2 f li									
Hour	Load (MW)	Hour	Load (MW)	Hour	Load (MW)	Hour	Load (MW)			
1	700	7	1150	13	1400	19	1200			
2	750	8	1200	14	1300	20	1400			
3	850	9	1300	15	1200	21	1300			
4	950	10	1400	16	1050	22	1100			
5	1000	11	1450	17	1000	23	900			
6	1000	12	1500	18	1100	24	800			

Table 5. Results of the economic dispatching of 7-unit system

	CSA	ES	ES-CSA	
P1 (MW)	47.8749	47.9492	47.9392	
P2 (MW)	62,1299	62,1460	61,1460	
P3 (MW)	67.8696	67,8343	67,8343	
P4 (MW)	58.8633	58.8639	58.9039	
P5 (MW)	50	50	52	
P6 (MW)	70	70	71	
P7 (MW)	206.8056	206.7936	206.7936	
PL (MW)	49.1165	49.1148	49.1148	
Fuel cost	131305.11	132245.85	131189.90	
(\$/h)				

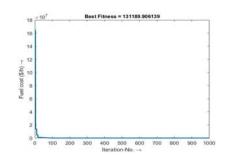


Figure 2. Convergence characteristic of fuel cost using Binary ES-CSA for 7-units based UC and EDP problem

7. CONCLUSION

In this paper, we proposed an eagle strategy based crow search algorithm (ES-CSA) to solve unit commitment problem and economic dispatch problem in smart grid system of the Moroccan electricity network, and for this we have proposed a binary hybrid metaheuristic based on two recent nature insperied methods namely Eagle strategy and Crow Serach Algorithm. The hybrid appraoch were developed using MATLAB and tested a network of 112nodes. The results have shown that our new method combines the advantages of CSA and ES to give us a better performance with optimal results in all cases, and respecting the constraints imposed.

495

ACKNOWLEDGEMENTS

The authors are very much thankful to the unanimous reviewers of the paper and editors of the journal for their constructive and helpful comments that improved the quality of the paper.

REFERENCES

- Rachid Habachi et al., "Management and control of smart grid systems: opportunities and challenges in Morocco,"*International Journal of Mathematics and Computational Science*, vol. 3, no. 2, pp. 6-14, 2017.ISSN: 2381-7011 (Print), ISSN: 2381-702X.
- [2] Minister of Energy of Mines, Water and Environment (MEMEE), *The strategy of renewable energy for self-consumption in the industry sector. Casablanca*, November 2014.
- [3] International Energy Agency, Morocco 2014: Energy policies beyond IEA countries, Paris, 2014.
- [4] C.He-Rui, P. Xu, "Study on smart grid system based on system dynamics," *TELKOMNIKA Indonesian Journal of Electrical Engineering*, vol. 12, no. 12, pp. 7979-7986, December 2014.
- [5] Shahinzadeh H, &Hasanalizadeh-Khosroshahi A. "Implementation of smart metering systems: challenges and solutions," *TELKOMNIKA Indonesian Journal of Electrical Engineering*, vol. 12, no. 7, 2014.
- [6] Ajenikoko G. A, &Olabode O. E. "Optimal power flow with reactive power compensation for cost and loss minimization on nigerian power grid system,"*Indonesian Journal of Electrical Engineering and Informatics*, vol. 5, no. 3, pp. 236-247, 2017.
- [7] A. J. Wood & B. F. Wollenberg, Power generation, operation, and control. John Wiley & Sons, 2012.
- [8] Hermagasantos Z, Yusra S, Ali M.,"Implementation of electricity competition framework with economic dispatch direct method," *Telkomnika*, vol. 10, no. 4, pp. 667-674, 2012.
- [9] R. Habachi, A. Echchatbi, A. Charkaoui, A. Boulal, A., "Touil:economic and emission dispatch using cuckoo search algorithm, " *International Journal of Electrical and Computer Engineering (IJECE)*, vol. 9, no. 4, Augut 2019.
- [10] Wollenberg B, & Wood A, Power generation, operation and control. Wiley, New York, 1996.
- [11] Dieu VN, Schegner P, Ongsakul W., "Pseudo-gradient based particle swarm optimization method for nonconvex economic dispatch," In *Power, control and optimization. Springer*, New York, pp. 1-27, 2013.
- [12] Ayla Hasanalizadeh-Khosroshahi et al.,"Security technology by using firewall for smart grid," *Bulletin of Electrical Engineering and Informatics*, vol. 5, no. 3, pp. 366-372, September 2016. ISSN: 2302-9285, DOI: 10.11591/eei.v5i3.615
- [13] Rachid Habachi et al., Recommendations and solutions to remove some barriers to the deployment of smart grid in Morocco," *International Journal of Power Electronics and Drive System*, vol.10, no.2, pp. 744-752, june 2019.
- [14] R.Habachi, A. Echchatbi, A.Charkaoui, A.Boulal, A.,"Touil: barriers to the adoption of smart grids in Morocco,"Advanced Intelligent Systems for Sustainable Development Applied in Energy and Electrical Engineering Springer Book: Lecture Notes in Electrical EngineeringChapter 5: (ID=23),vol. 7, 2019.
- [15] Official bulletin number 2650 of 09.08.1963 Dahir n ° 1-63-226 (14 rebia I 1383) creating the National Office of Electricity.
- [16] Official Bulletin No. 46-80-2 chaoual 1437 (7-7-2016) Law No. 48-15 on the regulation of the electricity sector and the creation of the National Electricity Regulatory Authority
- [17] Ministry of Energy, Mining, Water and Environment, "Regulatory Text: Electricity and Renewable Energies," Moroccan Kingdom.
- [18] National Office of Electricity, Annual Activity Reports of ONEE version; 2018 Electricity Branch, 2019.
- [19] Aruldoss T, Victoire A.A, Jeyakumar E., "A modified hybrid EP-SQP approach for dynamic dispatch with valvepoint effect," *International Journal of Electrical Power & Energy Systems.*, vol. 7, pp. 594-601, 2005.
- [20] Surekha P, N. Archana, S. Sumathi, "Solving unit commitment and economic load dispatch problems using ga and pso algorithms," *International Journal of Computer Science and Information Engineering*, vol. 3, no. 1, pp. 7-21, June 2012.
- [21] X.S. Yang & S. Deb, "Eagle strategy using levy' walk and firefly algorithms for stochastic optimization," in *Nature Inspired Cooperative Strategies for Optimization (NICSO 2010), Springer*, pp. 101-111, 2010.
- [22] A. Askarzadeh., "A novel metaheuristic method for solving constrained engineering optimization problems: crow search algorithm," Computers & Structures, vol. 169, pp. 1-12, 2016.
- [23] A. Askarzadeh., "Electrical power generation by an optimised au-tonomous pv/wind/tidal/battery system," IET Renewable Power Gener-ation, 2016.
- [24] D. Oliva, S. Hinojosa, E. Cuevas, G. Pajares, O. Avalos, J. Galvez., "Cross entropy based thresholding for magnetic resonance brain images using crow search algorithm," *Expert Systems with Applications*, vol. 79, pp. 164-180, 2017.
- [25] R. Habachi et al., "Resolution of economic dispatch problem of the moroccan network using crow search algorithm," *Indonesian Journal of Electrical Engineering and Computer Science*, vol. 13, no. 1, 2019.
- [26] R. Habachi et al.,"Eagle strategy based crow search algorithm for solving unit commitment problem in smart grid system,"*Indonesian Journal of Electrical Engineering and Computer Science*, vol. 12, no. 1, pp. 17-29, October 2018.
- [27] R. Habachi, A. Echchatbi, A. Charkaoui, A. Boulal, A., "Touil:solving economic dispatch and unit commitment problem in smart grid system using eagle strategy based crow search algorithm,"*Indonesian Journal of Electrical Engineering and Computer Science*, vol. 14, no. 3, June 2019.