

Nanocasting synthesis of mesoporous SnO_2 for humidity sensor application

<u>Slavica M. Savić¹, K. Vojisavljević², M. Počuča-Nešić², N. Knežević¹, V. Đokić³, V. Ribić², G. Branković²</u>

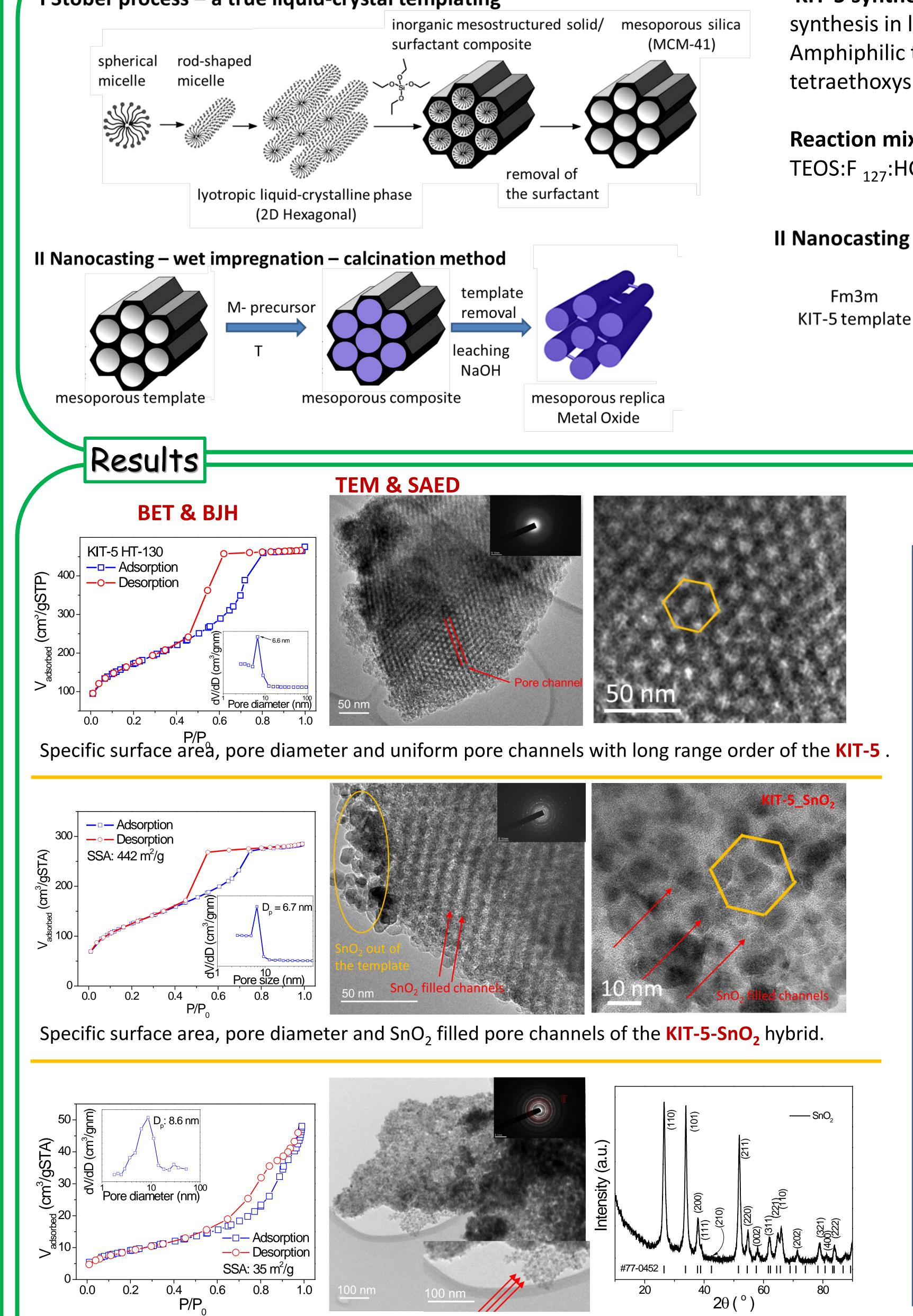
¹⁾ BioSense Institute, University of Novi Sad, Zorana Đinđića 1, 21000 Novi Sad, Serbia, e-mail:slavicas@biosense.rs
²⁾Institute for Multidisciplinary Research, Department of Material Science, University of Belgrade, Kneza Višeslava 1a, 11030
Belgrade, Serbia

³⁾ Faculty of Technology and Metallurgy, University of Belgrade, Karnegijeva 4, 11000 Belgrade, Serbia

Abstract

This work presents the fabrication of humidity sensor based on SnO₂ sensing material derived by nanocasting process using hydrothermally obtained KIT-5 as a hard template. In a typical wet impregnation process, the infiltration of Sn precursor into mesoporous silica KIT-5, and later evaporation of the solvent were conducted to fill pores to 15 % of the template pore volume. The calcination and removal of the template were performed to obtain the desired mesoporous SnO₂. The obtained powder (P) was mixed with a 10 % ethyl-cellulose in α- terpineol solution (S) and acetic acid (A) in the weight ratio P:S:A=7:69.7:23.3 to form a homogeneous paste which was further deposited by doctor blade technique onto alumina substrate with screen printed Pt/Ag electrodes. The film was subjected to a specific drying regime and finally thermally treated at 500 °C for 60 minutes. The obtained SnO₂ nanoparticles as well KIT-5 template were characterized using X-ray diffraction (XRD) spectroscopy, Brunauer–Emmett–Teller (BET) analysis and Transmission Electron Microscopy (TEM). The humidity sensing properties of the mesoporous SnO₂ sensor were investigated in a JEIO TECH TH-KE-025 temperature and humidity climatic chamber in the range 30–90 % RH. Complex impedance spectra of the as-fabricated sensor were analyzed at room temperature and 50 °C with a HIOKI 3532-50 LCR HiTESTER in a frequency range 42 Hz - 1 MHz.

Experimental



I Stöber process – a true liquid-crystal templating

KIT-5 synthesis with 3-D close-packed cage-type Fm3m mesostructure

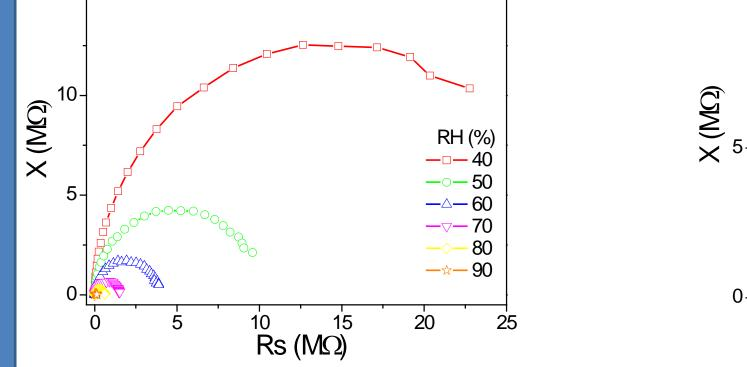
synthesis in low acid media Amphiphilic triblock copolymer, F 127 (a structure directing agent) tetraethoxysilane, TEOS, silica source

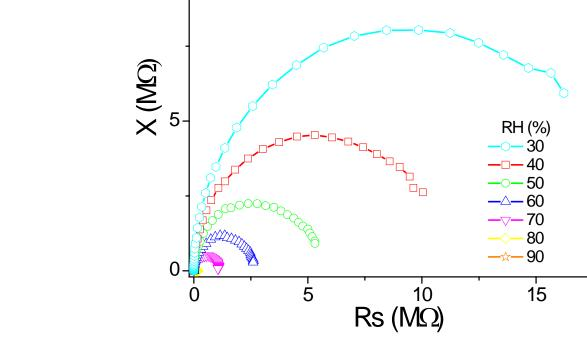
Reaction mixture molar composition: - stirred @ 45 °C (24h) \rightarrow mesostructured product TEOS:F₁₂₇:HCl:H₂O=1:0.0035:0.88:119 - hydrothermally treated @ 130°C (24h) \rightarrow the tailoring of SSA and D_{mesopore}

II Nanocasting – wet impregnation – calcination method

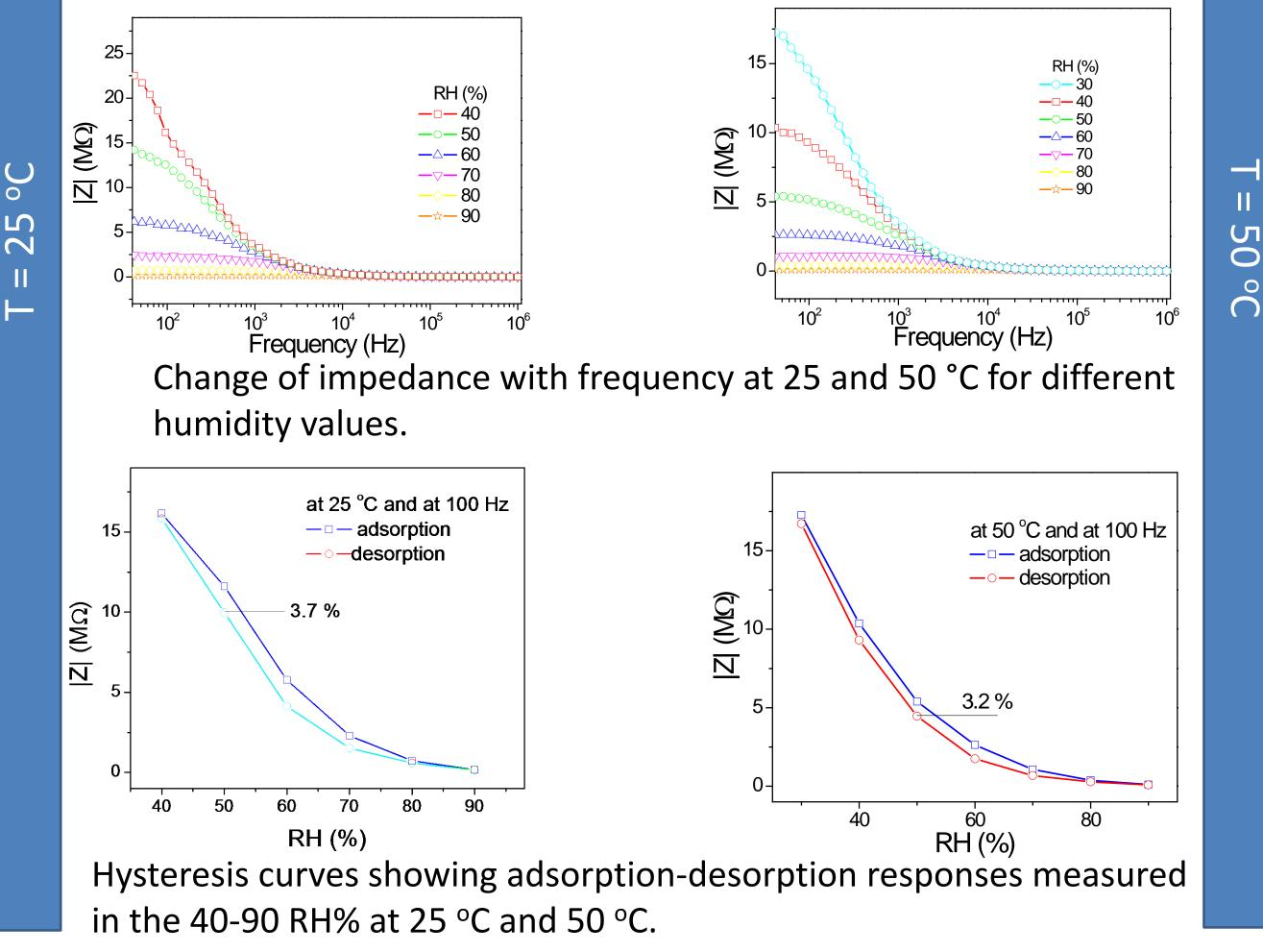


Sensor response to humidity Template-free mesoporous SnO₂



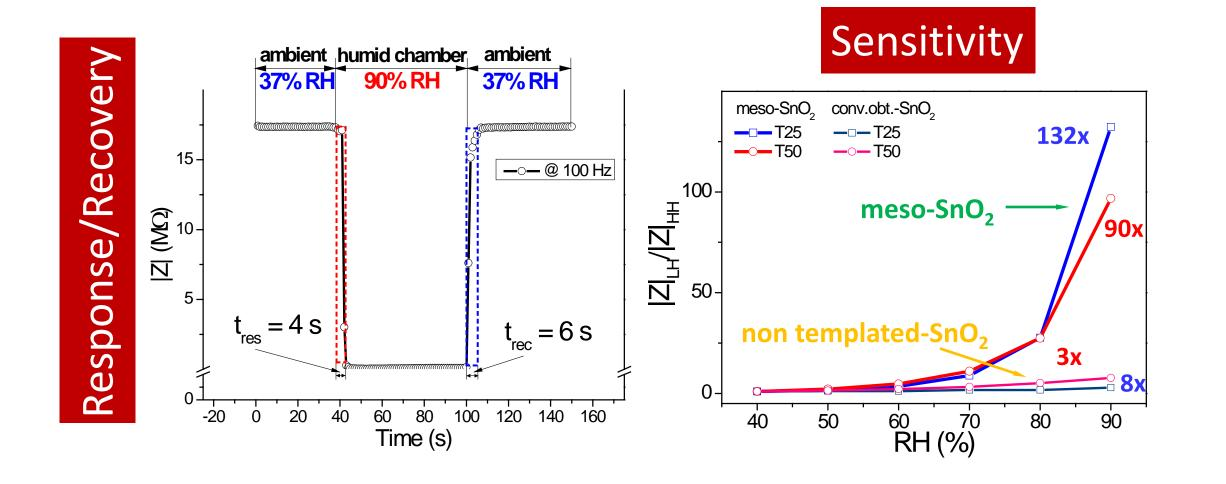


Complex impedance spectra of the mesoporous SnO₂ measured at different humidities and temperatures.



Template-free SnO₂ sample: Specific surface area, pore diameter, confirmation of crystallinity (XRD, SAED) and mesoporosity (TEM).

Sample	RH (%)	Order of impedance change	Response (s)	Recovery (s)	Hysteresis (%)
ordered-SnO ₂	11-96	2	32	42	< 5
² SnO ₂ -SBA15 _{WI}	11-98	4.5	33	50	2.9
³ In-SnO ₂ /mesoCN	11-96	5	3.5	1.5	1
This work	40-90	3	4	6	3.7



Conclusion

- Nitrogen adsorption isotherms of KIT-5 showed high specific surface area of 610 m²g⁻¹ and average pore diameter of 6.6 nm while those values for SnO₂ sample were 35 m²g⁻¹ and 6.7 nm respectively.
- Selective area diffraction analysis of template-free sample display well defined rings typical for cassiterite SnO₂.
- The impedance measured at 100 Hz, at room temperature, and in the range 40-90% RH reduced 132 times, while at 50 °C it reduced 90 times.
- The sensor exhibited quick response (4 s) and recovery time (6 s) when it exposed to humidity change from 37% RH to 90% RH, and relatively low hysteresis of
 - 3.7% observed above 50% RH and at room temperature showing its promising capacity as a humidity sensor.