
















MassBank Europe – a success story of community efforts

Tobias Schulze, UFZ, Germany Rene Meier, IPB, Germany Steffen Neumann, IPB, Germany Herbert Oberacher, MUI, Austria Emma Schymanski, LCSB, Luxembourg

ASMS 2020 Reboot, June 3, 2020 Live Webinar Workshop on Compound Identfication by Mass Spectral Library Searching



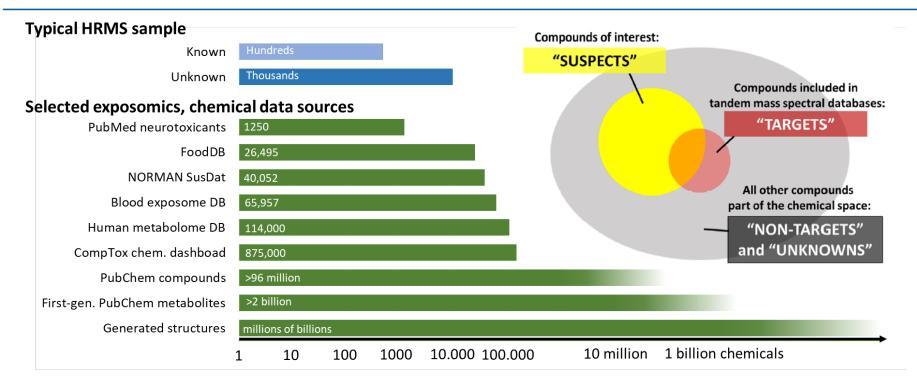
DOI: 10.5281/zenodo.3865489

Our (community) challenge: Identifying compounds









DOI: 10.1126/science.aay3166 (adapted)

DOI: 10.1186/s12302-020-00314-9

MassBank – library coverage



Record	d lı	ndex			
Home Sea	arch	Record Index Data Privacy Imprint	MassBank I Go		
Contributor	ī	AAFC (950) Athens Univ (5252) BGC Munich (903) BS (1318) Boise State Univ (4) CASMI_2012 (26) CASMI_2016 (622) Chubu Univ (2563) Eawag (11191) Eawag Additional Specs (895)	Env Anal Chem U Tuebingen (128) Fac Eng Univ Tokyo (12379) Fiocruz (898) Fukuyama Univ (340) GL Sciences Inc (174) HBM4EU (1925) IPB Halle (677) ISAS Dortmund (339) JEOL Ltd (44) KWR (207)	Kazusa (273) Keio Univ (4780) Kyoto Univ (184) Literature Specs (39) MPI for Chemical Ecology (691) MSSJ (328) MetaboLights (58) Metabolon (149) NAIST (621) NaToxAq (3756)	Nihon_Univ (706) Osaka_MCHRI (20) Osaka_Univ (449) PFOS_research_group (41 RIKEN_(11935) RIKEN_IMS_(1140) RIKEN_NPDepo_(1956) RIKEN_RESpect (4642) Tottori_Univ (16) UFZ_(1242)
Instrument Type	:	APCI-ITFT (69) APCI-ITTOF (1) APCI-Q (3) CE-ESI-TOF (20) CI-B (796) CI-Q (8) EI-B (11810) EI-EBEB (12) ESI-ITFT (62)	ESI-ITTOF (4) ESI-QIT (1) ESI-QTOF (252) ESI-TOF (128) FAB-B (26) FAB-BE (15) FAB-EE (5) FAB-EBEB (172) FD-B (41)	FI-B (1) GC-APCI-QTOF (94) GC-EI-Q (45) GC-EI-QD (19) GC-EI-TOF (954) GC-FI-TOF (6) LC-APCI-ITFI (50) LC-APCI-Q (12) LC-APCI-QTOF (633)	LC-APPI-QQ (287) LC-ESI-IT (664) LC-ESI-ITFT (16884) LC-ESI-ITTOF (262) LC-ESI-Q (2738) LC-ESI-QFT (7136) LC-ESI-QTT (413) LC-ESI-QQ (8867) LC-ESI-QQQ (1956)
MS Type Ion Mode	:	MS (19982) NEGATIVE (23266)	MS2 (59680) POSITIVE (57395)	MS3 (929)	<u>MS4</u> (70)

80661 unique spectra (MS2, MS1, some MSn; ESI, EI, APCI...) 14382 unique compounds (anthropogenic, metabolites, TPs)

MassBank - search



ch					
Search Record Index Data Privacy	Imprint MassBank I Go				
Search for:					
Basic Search	Peak List	Peaks	Peak Differences	InChIKey	SPLASH
Compound Information					
Compound Information Compound name					
				Tolerance	
Compound name				Tolerance	
Compound name Exact Mass	:N5, C5*)				

Similarity search:

 $W_i = [Intensity of peak_i]^m [m/z of peak_i]^n$

DOI: 10.1002/jms.1777

DOI: 10.1016/1044-0305(94)87009-8

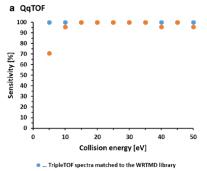
DOI: 10.1038/nbt.3689

Integration in tools such as MetFrag, MASST, MZmine, NIST MS Search possible by download from MoNA

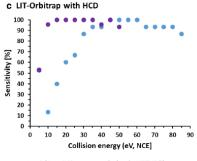
Reliability of library searches



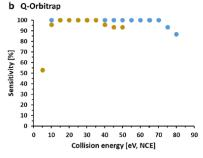




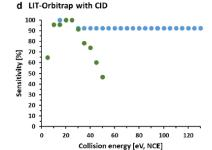
- ... WRTMD spectra matched to the TripleTOF hybrid library



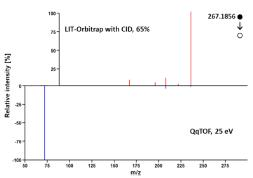
- ... Orbitrap-HCD spectra matched to the WRTMD library
- ... WRTMD spectra matched to the Orbitrap-HCD hybrid library

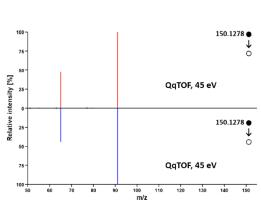


- ... Orbitrap-HCD spectra matched to the WRTMD library
- ... WRTMD spectra matched to the Orbitrap-HCD hybrid library

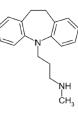


- ... Orbitrap CID spectra matched to the WRTMD library
- ... WRTMD spectra matched to the Orbitrap-CID hybrid library





Desipramine



Phentermine



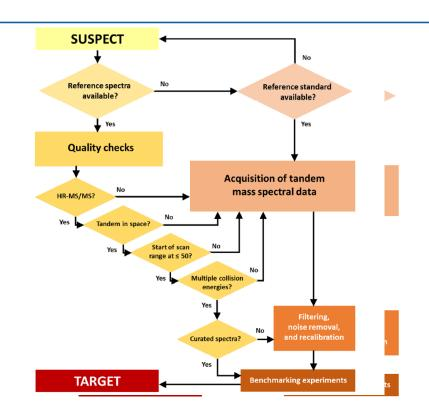
Methamphetamine

Smart strategy to grow community libraries





- Community MS libraries cannot grow as fast as commercial databases
- Smart collections of suspect lists (priority compounds) could help to focus on relevant compounds for different communities
- Shared MS acquisition will help to populate community MS libraries with relevant content more quickly




MassBank – data community









User upload to GitHub



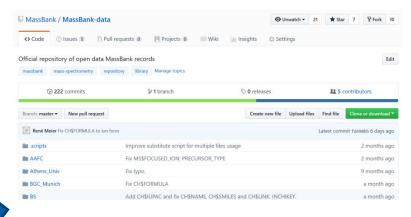




Share with friends

Automated deployment in MassBank









Automated validation and curation with Travis CI

https://www.travis-ci.org

MassBank – going FAIR













Full machine readable representation of each record and open access integration

```
"identifier": "AU248503",
"url": "https://massbank.eu/RecordDisplay?id=AU248503",
"name": "(Methoxymethyl)triphenylphosphonium",
"alternateName": ["(Methoxymethyl)triphenylphosphonium", "methoxymethyl(triphenyl)phosphanium"],
"molecularFormula": "[C20H200P]+",
"monoisotopicMolecularWeight": "307.12517689999998538041836582124233245849609375",
"inChI": "InChI=1S/C20H200P/c1-21-17-22(18-11-5-2-6-12-18,19-13-7-3-8-14-19)20-15-9-4-10-16-20/h2-16H,17H2,1H3/σ+1",
"smiles": "COC[P+](C1=CC=CC=C1)(C1=CC=CC=C1)C1=CC=CC=C1",
"@context": "http://schema.org",
"@tvpe": "MolecularEntity"
"identifier": "AU248503",
"url": "https://massbank.eu/RecordDisplay?id=AU248503".
"headline": "(Methoxymethyl)triphenylphosphonium; LC-ESI-QTOF; MS2; CE: 30 eV; R=35000; [M+H]+".
"name": "(Methoxymethyl) triphenylphosphonium",
"datePublished": "2019-04-08".
"license": "https://creativecommons.org/licenses",
"citation": "null",
"comment": ["CONFIDENCE standard compound", "INTERNAL ID 2485"],
"alternateName": ["(Methoxymethyl)triphenylphosphonium", "methoxymethyl(triphenyl)phosphanium"]
"@context": "http://schema.org",
"@tvpe": "Dataset"
```

Wikidata: Property proposal/MassBank Accession ID

MassBank Accession ID [edit]

Originally proposed at Wikidata: Property proposal/Natural science

Done: MassBank Accession ID (P6689) (Talk and documentation)

Description Accession number for entries in the MassBank database (records of mass spectrometry)

MassBank (Q24088019) Data type External identifier Domain chemical compound (Q11173) Allowed values [A-Z]{2}[A-Z0-9][0-9]{5}

Example 1 caffeine (Q60235) → EA030311 & Example 2 Kanamycin A (Q27094615) → SMI00011 Example 3 acetaminophen (Q57055) → AU112601

Source https://github.com/MassBank/MassBank-web/blob/master/Documentation/MassBankRecordFormat.md#2.1.1 ₽

Planned use Link Wikidata the MassBank (Q24088019) database entries

Number of IDs in source 53390

Expected completeness always incomplete (Q21873886)

Formatter URL https://massbank.eu/MassBank/RecordDisplay.jsp?id=\$1

Robot and gadget jobs Accession IDs will be added from a public CCZero dataset (to be compiled ₭) with QuickStatements

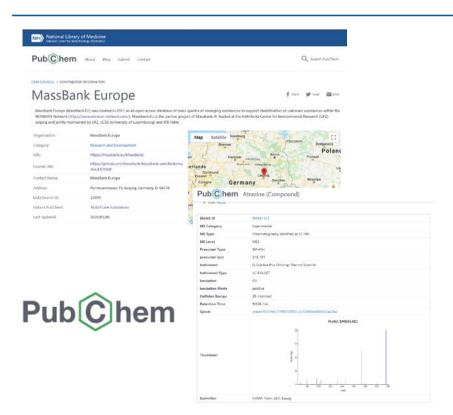
https://bioschemas.org

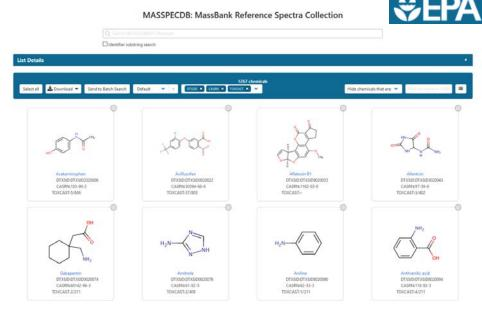
https://www.assembleplus.eu

https://elixir-europe.org/about-us/who-we-are/nodes/germany

https://www.wikidata.org/wiki/Wikidata:Property_proposal/MassBank Accession ID

MassBank – compound database integration





https://pubchem.ncbi.nlm.nih.gov/source/23999 https://comptox.epa.gov/dashboard/chemical_lists/MASSBANKREF

MassBank – Take home messages



- Open data mass spectral libraries are a great benefit for science
- Creating open data libraries is a big community effort, but they are growing
- Sharing smartly collated suspect lists will help to populate community mass spectral libraries with relevant content for users (in progress)
- Open data and strict implementation of FAIR principles guarantees full interopteratibility with external mass spectral libraries, compound databases and tools (in progress)

Acknowledgements











Hendrik Treudler (IPB)



- Werner Brack, Martin Krauss, Erik Müller, Marc Stöhr, and the IT team (UFZ)
- Takaaki Nishioka (MassBank Japan)
- Antony Williams (US EPA)
- Evan Bolton, Jeff Zhang, Paul Thiessen (NCBI/NLM/NIH)
- Egon Willighagen (Maastricht University)
- Sajjan Singh Mehta, Gert Wohlgemuth, Oliver Fiehn (UC Davis)
- Ming Wang, Pieter Dorrestein (UC San Diego)
- David Wishart (University of Alberta)
- Xiaoyu Yang, Steven Stein (NIST)
- MassBank community













MoNA - MassBank of North America



Contact: tobias.schulze@ufz.de emma.schymanski@uni.lu sneumann@ipb-halle.de



@tsufz









DOI: 10.5281/zenodo.3865489