



IMI2 Project 802750 - FAIRplus FAIRification of IMI and EFPIA data

WP1 – Identification of project data sources for FAIRification

D1.2 Selection criteria and guidelines for data sources from IMI projects and EFPIA internal databases

Lead contributor	Philip Gribbon (2 – Fraunhofer E.V)
Other contributors	Wei Gu (7 – University of Luxembourg)
	Ferran Sanz (8 – Barcelona Supercomputing Centre)
	Vassilios Ioannidis (6 – Swiss Institute of Bioinformatics)
	Ola Engkvist (17 - AstraZeneca AB)
	David Henderson (21 - Bayer)
	Dorothy Reilly (20 - Novartis Pharmaceuticals)
	Philippe Rocca-Serra (3 - University of Oxford)
	Andrea Zaliani (2 – Fraunhofer E.V)
	Gesa Witt (2 – Fraunhofer E.V)
	Manfred Kohler (2 – Fraunhofer E.V)
	Robert Giessmann (21 - Bayer)

Due date	31 Dec 2019
Delivery date	31 Dec 2019

This project has received funding from the Innovative Medicines Initiative 2 Joint Undertaking under grant agreement No. 802750. This Joint Undertaking receives support from the European Union's Horizon 2020 research and innovation and EFPIA companies.

🔅 efpta



Deliverable type	R
Dissemination level	PU

Description of Work	Version	Date
	V1.0	11 Dec 2019

Document History

Version	Date	Description									
V0.1	03 Dec 2019	irst Draft									
V0.2	11 Dec 2019	mments from Phil, Gesa, Manfred added									
V0.3	13 Dec 2019	Comments from Reviewers Paul Peeters and Jan Willem Boiten									
V0.4	17 Dec 2019	Version circulated for WPL feedback									
V1.0	31 Dec 2019	Final Version									



Table of Contents

Do	cumei	nt History	2
1.	Exe	cutive Summary	4
2.	Met	hods	4
2	2.1.	Extract IMI projects	4
2	2.2.	Extract publications for IMI projects	5
2	2.3.	Selecting IMI projects based on societal impact	6
-	2.4.	Scoring of IMI projects based on societal impact, technical and scientific criteria	11
3.	Res	ults	14
4.	Mot	ivation of EFPIA partners for selecting internal data for FAIRification	14
5.	Con	clusion	15
6.	Rep	ository for primary data	16
7.	Арр	endices	16



1. Executive Summary

Creating selection criteria and guidelines, to aid identification of IMI datasets with the potential to generate high societal impact upon FAIRification, is an important goal of FAIRplus. This deliverable report describes the process put in place to identify, evaluate and select projects. Two thirds of projects to be addressed by FAIRplus will cover societal priorities of H2020, namely; 1) promoting healthy ageing¹; 2) addressing chronic diseases; 3) neurodegenerative diseases and 4) emergence of antibiotic resistance. In addition, we have identified cross-cutting projects "Cross" which provide tools such as cell lines, biomarkers and animal models, which enable research progression in the primary priority areas. In the first period, some 25 projects have been identified based on the application of the criteria and discussions are ongoing with these consortia representatives in order to provide a steady flow of datasets into FAIRplus.

2. Methods

The number of IMI projects listed on the website <u>https://www.imi.europa.eu/projects-results/project-factsheets</u> was 110 at the first time point of evaluation in January 2019, where 3 projects (ND4BB, Ebola+ and BD4BO) are 'meta'-projects and 2 CSA (Coordination and Support Action) projects (ADAPT-SMART and DO->IT). For the remaining 105 projects a scoring scheme has to be applied to select the most relevant data sets for the FAIRification process. Several approaches were tested to find a suitable solution.

The approach involved 5 stages. Stage 1: extraction of basic information on IMI projects from public webpages then alignment with IMI records. Stage 2: text mining to identify project associated publications and citations. Stage 3: rank projects based upon keywords associated with H2020 priority areas. Stage 4: survey the projects directly and build a profile of the opportunities associated with available data sets and any relevant ELSI issues. Stage 5: score the projects internally and then make recommendations for cooperation.

The IMI project related data were extracted from the IMI webpage and the corresponding number of publications/number of citations were extracted from European PubMed Central (EPMC). The steps are described in more details in the following paragraphs. All KNIME workflows were prepared with KNIME (<u>https://www.knime.com/</u>, Version 3.5.3).

2.1. Extract IMI projects

All IMI project related data were extracted from webpage <u>https://www.imi.europa.eu/projects-results/project-factsheets</u> by a KNIME workflow (see Figure 1). This approach allows to re-run the workflow at future time points when more and more projects will be available on the IMI project factsheet website. The extracted data is stored in an Excel spreadsheet and used by another workflow as input.

¹ see <u>http://ec.europa.eu/programmes/horizon2020/en/h2020-section/health-demographic-change-and-wellbeing</u>



reate File Name	Java Edit Variable											
o 💽 🗕												This node appends all required
												Information to an Excel
												workbook in a separate sheet
Create filename for output	Create filename for output											AppendWorkflowDetails
ion coupor	ion coupor							Create Collection			Excel Writer (XLS)	
Table Creator	HttpRetriever	HtmiParser	XPath	XML TO JSON	JSON to Table	Column Filter	Column Rename	Column			515	
₩_			-> <mark>2</mark> >	X.				► [+] ►			-	Append Information
	₽ 👻 ►		6 H.	100		· · ·	LB		,			about workflow
							45	0.0			Write to Excel File	to output file
Write address	Retrieve data	Parse data	Retrieve data	create JSON	create table	Remove unused	Rename	Combine				
of webpage	as HTML	to XML	from XML	from XML	from JSON	columns	columns	keywords				
											1	
HttpRetriever	HtmlParser	XPath XP	ath XPath	String Manipu	lation String Manij	pulation String Mani	pulation String Mani	pulation String Manipulat	ion String Manipulation	n String Manipulation		
		<mark>א + א א</mark>	<mark>೩ ► ► ೩</mark>		b	81 🕨 🕨 🕨	si 🕨 🔸 👘	s 🕨 👘 👘				
	_			r	r -	<u> </u>	<u> </u>	<u> </u>				
					1 10							
Retrieve data			rieve Retrieve						Combine	Combine		
form primary link	to XML	Nodes d	ata data	keywords	EFF	PIA Universi	sittles SM	Es PatientOrgs	ThirdParties	Partners		

Figure 1: Extraction of IMI project related data from IMI website

2.2. Extract publications for IMI projects

Next, for each of the 105 remaining projects (see above) publications from European PubMed Central (EPMC) were retrieved (Figure 2). The extracted literature data was stored together with some summary data for each project in another spreadsheet.

• 📑 🗕	👌															Walt			
	_	-											_						
							Row Splitter												
Create filename	Add da															0.00			
for output	to filena	ne				(- <mark></mark> -							0	olumn Auto	Node 162			
xcel Reader (XLS)	Column Filte	Row Splitter	String Manipulation	Java Snippet	GET Request	XPath		XPath	XPath	XPath	XPath 8	tring Manipulation	g Manipulation	Column Filter	Type Cast	Excel Writer ()	IL \$)		
							For		N O N	-			-		-				
* <u>*</u>	<mark>- ▶ \}</mark> ▶		- H		P 📫 🕨		debug only	<mark>→ &</mark> ►	► <mark>ਸ਼</mark> ►	-> <mark>&</mark> >	· • <u>8.</u> •		- F - F	▶ 12 >	1				
												110	11.0						
read IMI projects	Remove	Remove projects	Create combined	Create	Get data	Remove		Retrieve	Retrieve	Betriew	Retrieve	Extract	Create		Retrieve	Write to Excel	File		
	unused columns		column	query string	from webpage	Wrapper		Information	Information	Information	Information	call no.	DOILINK		normation				
FAIRplus_V2		(-meta projects)						from XML	from Node	from Node	from Node			columns	from Node				This node appends all require
					Date&Time														Information to an Excel
	Constant				Difference													Excel Sheet	workbook in a separate sheet
ring to Date&Time	Value Column	Rule Engine	Row Splitter					GroupBy	Column Rena	me I	tath Formula	Math Formul						Appender (XLS)	AppendWorkflowDetalle
▶ 53 ►	- H -							+ 3 +	► 12		• @ •							> N.5	
- 0 F	- H		- -			Concatenate			- LB		1 1 <u>11</u>							**	
					Calculate	-													Append information
Convert to date	Add	decide whether	separate projects		difference		-	Calculate	Rename colum	ns	Calculate	Calculate						Append data	about workflow
	todays date	project is	by decision					Aggregations			no. of citations	rel. no. of publicati							to output file
		still running ror not		String to Date& Time	Date&Time Difference	concatenate				bj	runtime (days)	by runtime (days	9						
				string to Dates I ime	Difference	both tables													
				→ ⁵ 3 →	<mark>+</mark> @+														
				Convert to date	Calculate														
				Convertio date	difference														

Figure 2: Extraction of publications from IMI projects from the EPMC

The overall number of publications for 85 projects with publications in EPMC was 1400.

For each project the number of publications, sum, median, mode and mean of citations, no. of publications with/without supplements (no distinction between data or e.g. figures was made) and the runtime in days and no. of citation/day and no. of publications/day calculated (see Table 1).

Project	No of publications	Sum of citations	Median citations	Mode citations	Mean citations	No of publications with/without supplements	Runtime (days)	No. citation/day	No. publications/day
ULTRA-DD	98	578	3	0	5.9	Y(81), N(17)	1368	0.42	0.07
EU-AIMS	118	2086	5	0	17.7	N(38), Y(78)	2190	0.95	0.05
EMIF	97	1726	4	0	17.8	Y(60), N(34)	2006	0.86	0.05
DO->IT	25	82	2	0	3.3	N(21), Y(2)	665	0.12	0.04
BTCure	80	1016	5.5	0	12.7	Y(37), N(42)	2191	0.46	0.04
CANCER-ID	37	336	3	0	9.1	Y(16), N(18)	1427	0.24	0.03
DDMoRe	51	309	3	1	6.1	Y(35), N(16)	2010	0.15	0.03
STEMBANCC	42	372	3.5	1	8.9	Y(29), N(13)	2007	0.19	0.02
Open PHACTS	38	934	7	2	24.6	N(20), Y(18)	1826	0.51	0.02
INNODIA	22	46	1	0	2.1	Y(11), N(4)	1123	0.04	0.02

Table 1: Top10 projects sorted by number of citations/day

The following 7 projects were also listed the Top 10 in terms of number of publications/day: BTCure; CANCER-ID; EMIF; EU-AIMS; Open PHACTS; STEMBANCC; ULTRA-DD

Limitation of this approach:

• Unfortunately, the list of publications is not complete, e.g. for TRANSLOCATION only 36 out 131



publications found on the project website were found in EPMC. This is due to the fact that not all journals are represented in EPMC.

- Other sources for search term "115525 TRANSLOCATION":
 - NLM Pubmed: only 1 publication
 - Google Scholar: 210 publication
 - ScienceDirect: 0 publications
 - Scopus: 0 documents

Thus, the various databases give inconsistent results

- The above list of projects contains more projects (105) than the list provided by IMI (72), which at that point was also missing some projects that were actually already running, such as ReSOLUTE.
- During a discussion with partners from several FAIRplus work packages, we concluded that the number of publications is not a relevant strategy for selecting the most appropriate and impactful projects since:
 - Running projects will naturally have fewer publications, due to the fact that they just started, but the project may still have high value data sets
 - The number of publications might be biased by the number of project partners and overall budget of the project
 - A single clinical study might have more societal impact on patient health and well-being than several research pipeline or pre-clinical studies

2.3. Selecting IMI projects based on societal impact

Additional analyses extended the data selected from the IMI website and added additional data not found at the IMI website such as the projects website (Figure 3) and in a further step also by contact data from the IMI website (Figure 4).

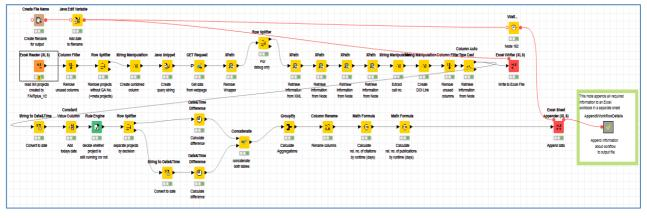


Figure 3: Extraction of project information from IMI projects' websites

The following information was extracted from the IMI webpage:

Project, ShortDescription, ProjectStatus, IMIProgram, IMICall, Keywords, StartDate, EndDate, TypeOfAction, GrantAgreementNo, IMIFunding, EFPIAFunding, OtherFunding, TotalCost, Summary, EFPIAcompanies, Universities, SMEs, PatientOrganisations, ThirdParties, Partners.

During the period of this analysis, the number of projects on the IMI website increased to 115.

Missing information about the internal website of the project was retrieved by a google search. Unfortunately, in some cases (for example where the project had been closed for some time) the webpage was not retrieved correctly by google as the project webpage was not on the main webpage (e.g. do-it ->



<u>https://bd4bo.eu/index.php/portfolio/do-it/</u>) or the project name was extended by another term (e.g. <u>http://www.iabcproject.com</u>). Manual curation was therefore performed.

The estimated level of FAIRification and some contact information was added from an IMI provided spreadsheet.

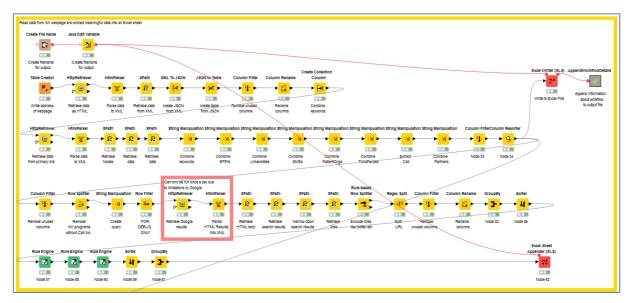


Figure 4: Extraction of contact information from IMI projects' websites

About 30 different contact information terms could be found directly on the IMI portal (e.g. Managing entity, Project Coordinator, Project leader, Project management, EFPIA coordinator, Project co-leader, Project contact, etc.). 'Project Coordinator Name' and 'Project Contact email' were taken from the automatically generated list and manually curated.

In another step, specific keywords (Table 2) for different areas with high social impact aligned with EU health priorities (healthy ageing; chronic diseases; neurodegenerative diseases antibiotic resistance) were searched for in the fields 'ShortDescription' and 'Keywords' of the extracted data from the IMI website (see Figure 5). In addition, key words were established for cross-cutting projects "Cross" which provide tools such as cell lines, biomarkers and animal models.



Table 2: Table of keywords used to identify high societal impact data sets.

Neurodegenerative	AMR	Chronic	Aging	Disease	Cross
Alzheimer	Antibiotic	Alzheimer	falls	Cancer	tool
Parkinson	Antimicrobial	Arthrit	physical activity	Cardiovascular	standard
Prion	Acinetobacter baumannii	Asthma	vaccination	Cardiopathy	platform
Neurone	Pseudomonas aeruginosa	Cancer	care	Asthma	develop
Huntington	Enterobacteriaceae	COPD	home care	COPD	train
ataxia	Enterococcus faecium	Crohn	self-care	Diabetes	quality
Spinal muscular atrophy	Staphylococcus aureus	Cystic	geriatrics	Alzheimer	access
Neurodegenerat	Helicobacter pylori	Diabet	gerontology	ADHD	academic
	Campylobacter	Epilep	social isolation	ulcerative colitis	algorithm
	Salmonellae	Heart	social exclusion	lupus	workflow
	Neisseria gonorrhoeae	HIV	dementia	Crohn	administration
	Streptococcus pneumoniae	AIDS	palliative	thyroiditis	biomarker
	Haemophilus influenzae	Mood disorders	elder maltreatment	polychondritis	stratificaton
	Shigella	Multiple sclerosis	ageing	Blindness	target
	AMR	Parkinson		hepatitis	toxicity
	Resistan	bipolar		arthritis	profiling
		cyclothymic		pain	pathway
		depression		psoriasis	genetic
		chronic		Deafness	modelling
				Endometriosis	immune response
				Epilepsy	susceptibility
				Fibromyalgia	diagnosis
				AIDS	digital
				Huntington	data
				Hypertension	
				Sclerosis	
				encephalomyelitis	
				Obesity	
				Osteoporosis	
				Parkinson	
				Resistance	
				Infect	

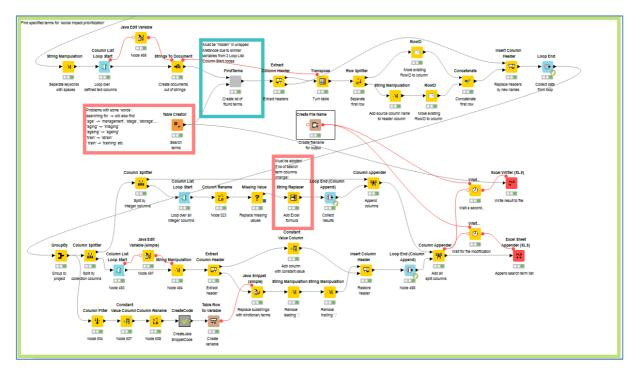


Figure 5: Identification of high societal impact projects based on keyword search (for keywords see Table 2).

The output was again written to a spreadsheet for further analysis (Table 3).



ម្លី ខ្លួ ABIRISK	5hortDescription_Neurodegenerative	¥	ShortDescription_AMR	×	ShortDescription_Chronic	•	ShortDescription_Aging	*	ShortDescription_Disease	ShortDescription_Cross		Keywords_Neur odegenerative	Keywords_AMR	¥	Keywords_Chronic	¥	Keywords_Aging	*	Keywords_Disease	A Keywords Cross		-	Summary_Neurodegenerative	Summary_AMR*	¥	Cupros Chronics Crohn's, Cancers cancers	Summary_A6ing*	and the set of the set	immune response, tools, quality, administration , genetic, development, develop, academic, data, databases, databases, databank
ADAPTED	Alzheimer				Alzheime	er			Alzheimer	developmen	r.	Veurodegene ative, Vlzheimer			Alzheimer				Alzheimer	Tar	get	A	lzheimer's					Alzheimer's	development, developing, develop
ADAPT-SMART										developmen										dat	a						care		development s, access, platform, pathway, development, pathways, developed, constraints
ADVANCE										developmer	×								Infectious								vaccination	infectious	academic, develop, data, tool, Data, databases, access, developing.

Table 3: Automated keyword evaluation and associated alignment to priority areas.

After reviewing the output, it was decided by the WP1 team to fine-tune the automatically created categorization by a final manual curation process. A new category 'Standard' was applied for projects which were not considered to be in strong alignment to the priority H2020 areas or which did not involve creation of supporting tools or resources.

The results are presented in a set of new columns beside the automatically generated data (Table 4).

Project	Summary_Neurodegenerative	Summary_AMR*		Summary_Agine*	Highest Summary count (col AF-AI)	Societal Impact Group based on key words	Manual Curation of the grouping	New grouping
ABIRISK			multiple sclerosis,		5	Group Chronic diseases	Cross	Group Cross
ADAPTED	Alzheimer's				1	Group Neurodegenerative diseases		Group Neurodegenerative diseases
ADAPT-SMART				care	1	Group Healthy ageing	Standard	Group Standard
ADVANCE				vaccination	1	Group Healthy ageing	Standard	Group Standard
AETIONOMY	neurodegene rative,			Dementia, ageing,	4	Group Healthy ageing	Neuro	Group Healthy ageing
AIMS-2-TRIALS			epilepsy, depression	care	2	Group Chronic diseases		Group Chronic diseases
AMYPAD	Alzheimer's			dementia	1	Group Neurodegenerative diseases		Group Neurodegenerative diseases
APPROACH			osteoarthritis, aids,	palliative	3	Group Chronic diseases		Group Chronic diseases
BD4BO	Alzheimer's		heart, cancers,	ageing, care,	4	Group Chronic diseases	Cross	Group Cross
BEAT-DKD			Diabetic, chronic		2	Group Chronic diseases		Group Chronic diseases
BigData@Heart			Heart		1	Group Chronic diseases		Group Chronic diseases
BioVacSafe			chronic, cancer	ageing	2	Group Chronic diseases	Cross	Group Cross
BTCure			Arthritis, chronic		2	Group Chronic diseases		Group Chronic diseases

Table 4: Keyword evaluation and associated alignment to priority areas, with manual curation step.

In the final version of the project list, 35 out of 115 IMI projects were categorized into new categories, most of these (30) were categorized as 'Standard'. Thus, the automatic categorization failed for 5 out of 115 projects (5%), while 30 projects (26%) were said to have a relatively lower priority for the FAIRification process.



The remaining 83 projects were filtered for closed/ongoing projects, and an initial prioritisation identified ongoing projects (40) for further evaluation. For the prioritised projects direct contacts to the project coordinators were identified either via personal contacts or via EFPIA companies. This resulted in 25 IMI projects being selected for the first round of interviews.

For each of the 25 projects an initial presentation of the FAIRplus project via web meeting or face-to-face meeting was conducted resulting in a decision to jointly complete a survey on available data sets for FAIRification.

The survey is split into 'general project information' (Figure 6) with 100 questions and "ELSI information", (120 questions, Figure 7) designed to reveal the existence of sensitive or personal data aspects.

JX	IMI FAIRplus data						
_	A	в	D	E	F	G	
	IMI FAIRplus data survey						
2	Aim of the project:	The utimate aim of the IMIFARplus consortium is to ofhive data reuse in scientific projects. Our ambition is to develop public and private capacity for high quality data management and provide the tools, standards and recipes that see FAR principles embedded in the actual generation of all research data across Europe.					
	What's FAIR?:	All researd	All research objects should be Findable, Accessible, Interoperable and Reusable (FAIR) both for machines and for people.				
		The FAIR	ding Principles				
		F1. (meta)data are assigned a globally un que and persistent identifier F2. data are des cribed vith rich metadata (defined by R1 below) F3. metadata (denay and explicitly in ludue the identifier of the data it des cribes			To be Interoperable: 11. (meta)data use a formal, accessible, shared, and broadly applicat language for knowledge representation. 12. (meta)data use vocabularies that follow FAR principles 13. (meta)data include qualified references to other (meta)data		
4		A1.1 the pr A1.2 the pr	ble: are retrievable by their identifier using a standardized communications protocol of sopen, free, and universitally implementable col allows for an authentication and authorization procedure, where necessary are accessible, even when the data are no longer available	relevant attributes R1.1. (meta)data are n license R1.2. (meta)data are a	R1. meta(data) are richly described with a plurality of accurate and relevant attributes R1.1. (meta)data are released with a clear and accessible data us ag		
5	_	(Wilkins on,	D. et al. The FAIR Guiding Principles for scientific data management and stewardship. Scientific Data, doi:10.1038/sda	ta.2014.9)			
6	Aim of the survey:	Support the	ue based process for identification and release of IMI project data suitable for FAIRification.				
7							
8	Start of the survey						
•		Name of th	ll project				
0		Project sta					
1		Does the d	relate to the IMI priority disease areas?				
2	General information	ls a Data M	gement Plan implemented in the project?				
3		Is an electr	lab notebook or LIMS used in the project?				
4		Please con	nt on the sus tainability plans of the project				
5					1		
6		Please des	e available datas et(s) [x]:	Dataset 1	Dataset 2	Dataset 3	
7		Bi	say related studies				
3			Protocols and metadata				
			Bioassay protocols and associated metadata				
			Chemical synthesis protocols and associated metadata				
			Biological and cellular reagent generation protocols and associated metadata				
			Chemical analytics protocols and associated metadata				
			Biological and cellular analytics protocols and associated metadata (eg DNA Construct sequence, SiRNA and CRISPI	R protocols)			
			Process-specific protocols (eg., storage of compounds or biologicals)				
			Analysis related protocols (eg., curve fitting, threshold setting, data quality criteria)				
5			Experimental results (general)				
5			Data from primary screening of compounds, biologicals, antibodies (single point)				
5 6			bata iron prinary screening or compounds, biologicais, antibodies (single point)				
5 6 7			Data from secondary and selectivity screening of compounds, biologicals, antibodies (single point) Data from secondary and selectivity screening of compounds, biologicals, antibodies (dose reponse)				
5 6 7 8	-						
4 5 6 7 9 0	-		Data from secondary and selectivity screening of compounds, biologicals, antibodies (dose reponse)				
	-		Data from secondary and selectivity screening of compounds, biologicals, antibodies (dose reponse) Physico-chemical assessments (solubility, Log P, pl etc.)				

Figure 6: General data questions used in the survey (100 questions in total).



	А	В		
1	PART 1. Information about the project			
2				
30				
31	GENERAL KIND OF DATA GATHERED/GENERATED IN THE PROJECT (CHECKBOX)			
32	ANIMAL DATA	Yes (fish and invertabrates)		
33	HUMAN DATA			
34	OTHER	Yes (in vitro)		
35				
36	ELSI (Ethical, Legal, and Social Implications) and RRI (Responsible Research and Innovation) ISSUES			
37	Research on Embryo/Foetus: (not applicable box available)			
	Did the project involve human Foetal Tissues/Cells?	No		
39	Did the project involve human Embryonic Stem Cells?	No		
40	Did the project involve human Embryonic Stem Cells cells in culture?	No		
41	Did the project involve the derivation of cells from Embryos?	No		
	Did the project involve human induced pluripotent stem cells?	No		
43				
	Research on humans:			
45	Did the project involve children?	No		
46	Did the project involve patients?	No		
47	Did the project involve persons not able to give consent?	No		
	Did the project involve adult healthy volunteers? No			
	Did the project involve Human genetic material?	No		
	Did the project involve Human biological samples?	No		
51	Did the project involve genetically edited human tissues/cells?	No		
52	Did the project involve Human data collection?	No		
	Did the project specifically involve clinical data? No			
54				
	Research using microorganisms:			
57	If yes, were these microorganism pathogens? (specify)	No		
<u> </u>	Info General project information ELSI Introduction ELSI Part 1 ELSI Part 2 ELSI Synthetic			

Figure 7: ELSI-related questions used in the survey (120 questions in total).

Scoring of IMI projects based on societal impact, technical and scientific criteria

Based on the survey, a scoring of the projects is prepared by at least two independent reviewers. Again this scoring is split into societal (Table 5a), technical (Table 5b) and scientific (Table 5c). Final results were aggregated and stored in a spreadsheet (Table 5d)

Does the project address area(s) of High Societal impact	Cross Cutting Impacts		Scale	Score
 i) Adressing Chronic diseases (#keyword associated with chronic) ii) Promoting healthy ageing iii) Addressing Neurodegenerative diseases iv) Combating emergence of Antibiotic resistance 	Does the project impact a priority area indirectly (eg. Through research on novel targets or development of general technology platforms which can subsequently be applied to advance a priority area)		High Intermediate Moderate Low	4 3 2 1
	Project addresses area of	High Societal need		
Project Name	Direct Project focus on area of priority need	Cross cuttting impact		
X Reviewer 1 X Reviewer 2	1 1	1 1		

Table 5a: Societal aspects scoring questions.



Table 5b: Technical aspects scoring questions.

Access Model (incl License)	Machine Friendly Data Formats	Data Management Plan
Guide:	Guide:	Guide:
Open Access: 5	DB system with API: 5	DMP + FAIR : 4
Low Admin controlled access:4	DB system without API: 4	DMP: 3
High Admin controlled Access: 3	Delimited files/XML/JSON: 3	DMP w/o compliance: 2
Reasonable License model: 3	Software specific files (images etc): 2	No DMP: 1
Difficult/High cost License model: 2	Text file/word/PDF: 2	
No Access: 1	Paper/scan: 1	
Technical Champion	Metadata Available	Pipelines/Workflows (for processed
Guide:	Guide:	data)
Full time + Curation: 4	Complete for all data: 4	Guide:
Part time + Curation: 3	Absent for a subset of data: 3	Documented and reproducible: 4
Part time: 2	Sparse for all data: 2	Documented and partially reproducible:
Not available: 1	Absent for all data: 1	3
		Documented and not reproducible: 2
		Not documented: 1
Availability Synthetic Data	Ontologies	Data Model applied
Guide:	Guide	Guide:
Yes for controlled access: 3	Use external ontologies: 3	Applied: 3
No, for controlled access: 1	Use internal (or mixed): 2	Not Applicable 2
	No ontologies: 1	Not applied: 1
Volume/Dimensionality	Complexity (and Fairness) of the	Data types
(Physical size, N_files,	depending data (e.g. ref)	(non scoring)
N_tables,N_records)	(non scoring)	
(non scoring)		

Table 5c: Scientific aspects scoring questions.

Uniqueness and novelty	Potential synergies	Coverage of a domain	Quality	Scientific Champion	Scale	Score
Enable knowledge	Potential synergies in	Coverage of a	How data were	Domain expert	High	4
discovery and	framework, not	domain: completeness, representativeness	obtained, available documentation	availability	Intermediate	3
(external) user needs					Moderate	2
	projects	p			Low	1

Table 5d: Final evaluation card.

Project Name	Societal Score (Max 10)	Scientific Score (Max 16)	Technical Score (max 36)	Technical "Must" subscore (max 10)	Total Score (62 Max)
X Reviewer 1	7	13	23	9	43
X Reviewer 2	7	12	23	9	42

The maximum achievable point score was 62. Projects will be ranked according to the total score as a guide to selection as collaboration partner of FAIRplus.

The overall decision process is shown in figure 8.



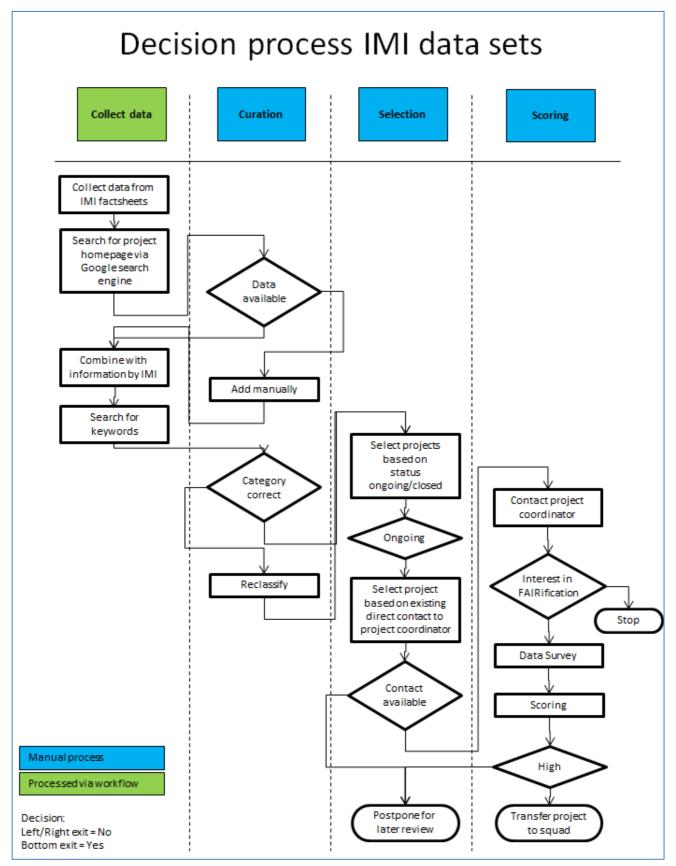


Figure 8: Swimlane diagram for the selection process



3. Results

Guidelines have been developed and selection criteria established to manage the selection of incoming projects for FAIRplus. This process has been formalised in a series of KNIME workflows, Excel-based survey documents and scoring tools. It has been successfully applied to 115 projects listed on the IMI factsheets website https://www.imi.europa.eu/projects-results/project-factsheets, and a set of 25 projects (see Appendix B) have been initially selected. Selection was based on the available technical information, the scientific value information and the societal impact of the projects relative to H2020 objectives. Following the initial contact process, preliminary indications are that the willingness of projects to collaborate with FAIRplus on FAIRification in the future will depend upon:

- general availability of data sets
- access to the data sets, especially for closed projects
- availability of resources for preparing the data sets
- benefits achievable for the projects

A first set of 25 projects were contacted (Appendix B) and 9 surveys prepared until December 2019.

4. Motivation of EFPIA partners for selecting internal data for FAIRification

FAIRification processes are an integral part of ensuring efficient utilization of data resources and are an ongoing activity at all EFPIA partners. Within the context of the FAIRplus project, EFPIA partners are asked to FAIRify exemplary internal data, with a focus on harmonizing data types between EFPIA and the IMI client projects. To this end, a prioritization of internal data sets and data types was conducted individually by each EFPIA partner.

A common emerging theme was the focus during selection on value chains: FAIRification of data was not considered a beneficial action *per se*, but only regarded as favourable when the full use case of the underlying data was considered promising (see Figure 9).

The ultimate aim of EFPIA partners is to generate value from the data. This is achieved via a specific use case or application which acts on data. The state of data is secondary to the actual user; what matters is the outcome. Commonly, the application / use case may not to be dependent on a fully FAIRified data set but could already work reliably with a partially FAIRified data set.

This trade-off between effort and generated value is the underlying basis of any decision of EFPIA partners. FAIRification of data is always application-driven in an industry environment.



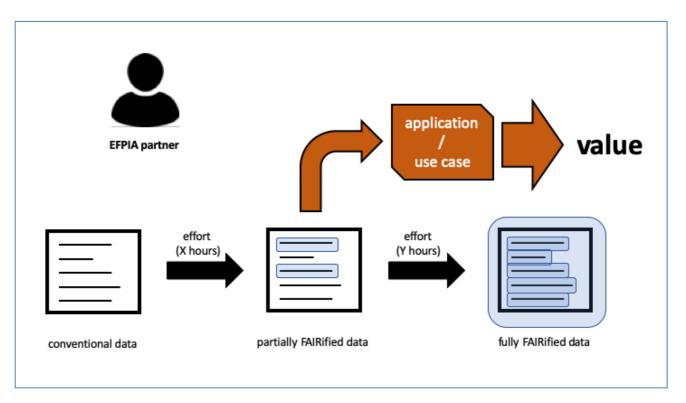


Figure 9: Illustration of considerations of EFPIA partner during decision process.

From an industrial or commercial perspective, any data FAIRification process is justified only by the underlying use case. Consequently, EFPIA partners may be hesitant to invest heavily in FAIRification processes if the use of the data is not known or established yet.

Based on the considerations set out above, the consensus was reached that EFPIA would develop a first series of use cases focussing on transcriptomic data:

- The EFPIA partners have invested heavily to improve our understanding of how modulation of the transcriptome is correlated with human health, disease and treatment. Data acquisition involving this readout forms an increasing part of the Drug Discovery workflow in industry and is a priority for the EFPIA partners in FAIRplus.
- Industry-scale data analysis and management workflows for this data type are in the process of being established this therefore represents an ideal opportunity to define and implement best practice in FAIR data management for this relatively recently adopted technology.
- Several IMI projects focus on these data (e.g. RESOLUTE), therefore there is an opportunity for synergies to be exploited between the public and EFPIA members of the consortia.

5. Conclusion

The process to select appropriate data sets for FAIRification was more complex and lasted longer than expected. In some cases, the publicly available data on which to base the decision to approach an IMI project was either incomplete or extraction was complicated (e.g. home page of the project) and required manual curation. However, a robust process has been established for identification of IMI projects and data sets which is focussed not on scientific publication records as the main component, but on:

- 1) identifying alignment of IMI projects with H2020 priorities and based on public information;
- 2) direct communication between FAIRplus WP1 teams and potential IMI projects followed by



completion of detailed surveys covering all aspects of the data sets, including ELSI status;

3) a scoring system which captures societal impact, technical tractability and scientific excellence using information provided by the IMI consortia.

6. Repository for primary data²

Primary data related to this deliverable are held on the secure FAIRplus project Google drive. Access to the data is via the project management team.

7. Appendices

Appendix A Acronyms and definitions used

ЕРМС	European PubMed Central
KNIME	Konstanz Information Miner
EFPIA	European Federation of Pharmaceutical Industries and Associations
FAIR	Findable, Accessible, Interoperable, Reusable
FAIR Cookbook	FAIRplus guidelines and collection of documents describing the details of the FAIRification process
FAIRification	Making a resource more FAIR
FAIR Cookbook	FAIRplus guidelines and collection of documents describing the details of the FAIRification process
FAIRification	Making a resource more FAIR
IMI	Innovation Medicine Initiative

² Suggested headings



Appendix B Initial list of 25 projects selected for contacting by FAIRplus WP1 team

IMI project	Website		
IMPRIND	https://www.imprind.org/		
SAFE-T	www.imi-safe-t.eu		
MACUSTAR	www.macustar.eu		
Aetionomy	https://www.aetionomy.eu		
ULTRA-DD	https://ultra-dd.org		
U-BIOPRED	https://www.europeanlung.org/en/projects- and-research/projects/u-biopred/home		
IMIDIA	https://www.imidia.org		
RHAPSODY	https://imi-rhapsody.eu		
APPROACH	https://www.approachproject.eu		
HARMONY	https://www.harmony-alliance.eu		
ImSAVAR	TBD		
PHAGO	https://www.phago.eu		
ADAPTED	https://www.imi-adapted.eu		
BEAT-DKD	https://www.beat-dkd.eu		
DIRECT	https://www.direct-diabetes.org		
EHDEN	https://www.ehden.eu		
ENABLE	nd4bb-enable.eu		
Hypo-RESOLVE	https://hypo-resolve.eu		
INNODIA	https://www.innodia.eu		
NeuroNet	https://www.imi-neuronet.org		
ROADMAP	https://roadmap-alzheimer.org		
SUMMIT	https://www.imi-summit.eu		
ABIRISK	www.abirisk.eu		
EBISC I and II	https://ebisc.org		
iPiE	http://i-pie.org/		