

DLR.de • Chart 2 > Tobias Schlauch • Pragmatic Software Architecture Documentation > 05.12.2019

#### License hint

The content of this presentation – if not explicitly noted otherwise – is licensed under the terms of the <u>CC BY 4.0 license</u>.






#### **DLR Simulation and Software Technology** Group Software Engineering



www.DLR.də/sc

Outline
What is software architecture?
Introduction to software architecture documentation
arc42 – A pragmatic template for software architecture documentation
Software architecture documentation in the development process
Summary



What is software architecture?

DLR.de · Chart 6 > Tobias Schlauch · Pragmatic Software Architecture Documentation > 05.12.2019

- "...an abstract system specification consisting primarily of functional components described in terms of their behaviors and interfaces and component-component interconnections." [Hayes-Roth]
- "Things that people perceive as hard to change." [Martin Fowler]
- "Software architecture is the set of design decisions which, if made incorrectly, may cause your project to be canceled." [Eoin Woods]
- "... Architecture represents the significant design decisions that shape a system, where significant is measured by cost of change." [Grady Booch]
  - There are many more definitions but there is no generally accepted one.
  - But there are recurring themes such as system structure, hard to change things, decisions including their rationale

DLR.de · Chart 7 > Tobias Schlauch · Pragmatic Software Architecture Documentation > 05.12.2019

What is software architecture? (Cont.)

- Software Architecture = Sum of all architectural decisions
- Architectural decisions = Fundamental decision which cannot be easily changed afterwards


DLR




• But what are these architectural decisions? How can I find them?

DLR.de · Chart 8 > Tobias Schlauch · Pragmatic Software Architecture Documentation > 05.12.2019 What are architectural decisions? **Check questions:** Examples: Usage of protocol XY to integrate 1. Is the decision hard to change later? system Z 2. Is the implementation of the decision expensive? Provision of functionalities via a Web API 3. Are there high quality requirements involved? Structuring of all Web interfaces using model view controller 4. Is it hard to map requirements to • Usage of the type "double" in all already existing functionality? algorithms 5. Is your experience in the solution Usage of ORM mapper XY spectrum rather weak? Source: Stefan Toth: "Vorgehensmuster für Software-Architekur", 1. Edition, p.87

- Control questions: a majority of "yes" answers indicates architectural significance
- Examples: It is \*\*NOT\*\* only about abstract things => its about important aspects including technology choices



- Software architecture as a process/activity guides the solution selection
- The decision making is typically heavily influenced by quality requirements and constraints => make sure you are aware of them!



DLR.de · Chart 11 > Tobias Schlauch · Pragmatic Software Architecture Documentation > 05.12.2019

## Effective software architecture documentation

- Guides development
- Makes architecture comprehensible and evaluable
- Supports architectural work

# But you have to take care that it does not turn into a useless burden!



## Good software architecture documentation:

- Provides hints to developers how to accomplish certain tasks
- Shows which decisions have been taken including their rationale.
- Provides sufficient information to help analyzing its suitability.

## Good software architecture documentation is particularly value when:

- New team members join
- Important knowledge carrier leave the team
- Larger changes have to be carried out

# But typical problems include:

- Wrong, inconsistent, outdated or even useless information
- High creation and maintenance costs

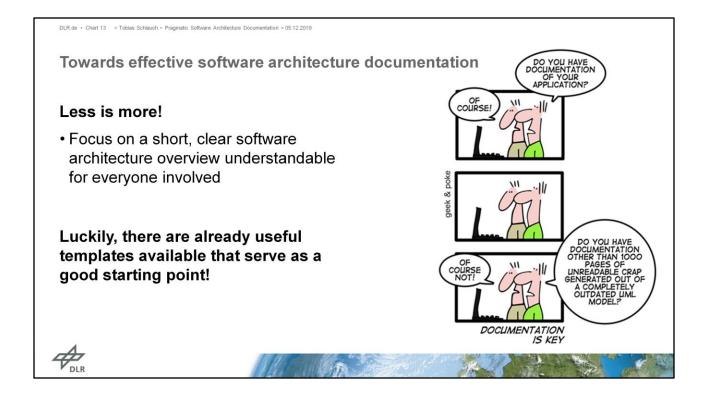
DLR.de • Chart 12 > Tobias Schlauch • Pragmatic Software Architecture Documentation > 05.12.2019

Seven rules for sound (technical) documentation

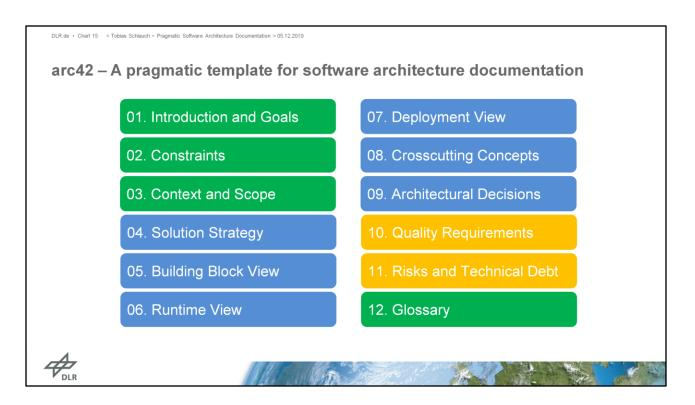
- 1. Write documentation from the reader's point of view
- 2. Avoid unnecessary repetition
- 3. Avoid ambiguity and explain your notation
- 4. Use a standard organization
- 5. Record rationale
- 6. Keep documentation current but not too current
- 7. Review documentation for fitness of purpose

Source: Paul Clements et al., "Documenting Software Architectures: Views and Beyond", Addison Wesley 2010









#### **Overview:**

- arc42: https://arc42.org
- Current version: 7.0
- Template for communication and documentation of software and system architectures
- · Process- and tool-agnostic
- · Made by practitioners
- · Well documented, many examples and books are available
- Available in 4 different languages (DE, EN, ES, RU)
- · Available in various formats: https://arc42.org/download
- Compatible with IEEE 1471
- Used in the iSAQB certification program
- License: CC BY-SA 4.0

#### Content structure / section meaning:

- · For more information, please see: https://arc42.org/overview/
- Green => requirements-related sections
- Blue => solution-oriented sections
- Yellow => evaluation-oriented sections

Target Group	Primary Goa	I			
Architecture Team	Support of an	chitectural work			
Developer	Guidance for	implementation			
Customer	Comprehensi	on and evaluation of archit	ecture		
			Architecture Team	Developer	Customer
		Block Build View	Overview	Detailed	Overview
		Runtime View	Overview	Overview	Overview
		Deployment View	Overview	Detailed	Overview

- The first table show exemplarily target groups and their goals with regard to the software architecture documentation.
- The second table depicts their potential interest in certain aspects of the software architecture documentation.

<section-header>

 Dt. Introduction and Goals

 Solar Controller is a universal solar field control software. It allows the safe and efficient operation of the whole the solar field.

 Dian features:

 9. Set up of the solar field and definition of standard operation procedures for solar fields up to 10000 heliostats and 10 receivers.

 9. Autonomous performance of standard operation procedures.

 9. Integrated monitoring, evaluation and alert functionalities.

 9. Support of a wide range of heliostat and receiver types.

- The product vision explains the purpose and the main features of the software.
- In general, it sums up the main selling arguments / reason for the software systems / why the system is built.
- In Open Source software, this information is typically shown in the README file.

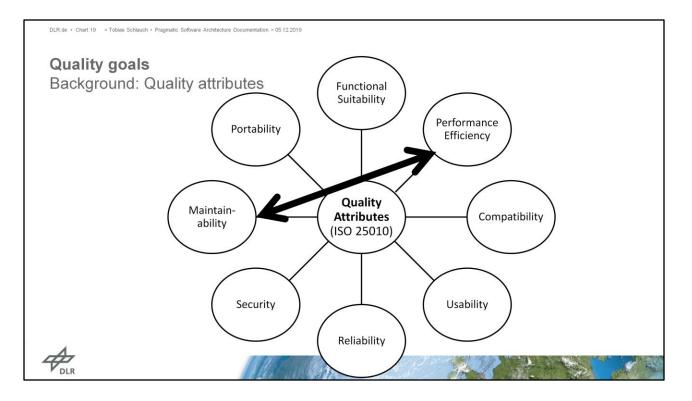
DLR.de • Chart 18 > Tobias Schlauch • Pragmatic Software Architecture Documentation > 05.12.2019

#### Quality goals

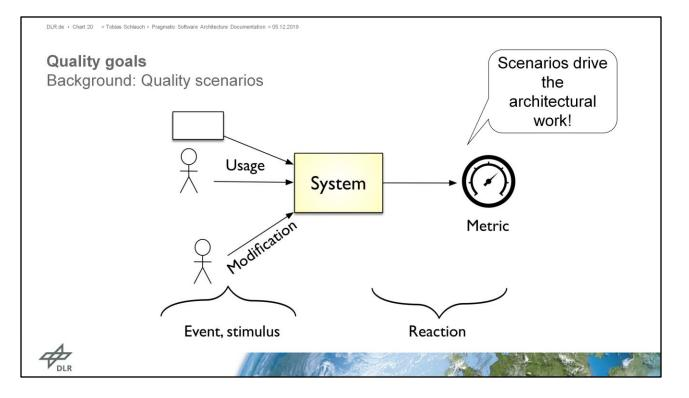
#### 01. Introduction and Goals

Quality Attribute	Goal	Quality Scenarios
Reliability	The system ensures the safe operation of the solar field. It guides the operators through the whole process and reliably protects them from operational errors. In addition, it takes into account typical operational conditions to prevent damages.	3, 4, 5, 10
Functional appropriateness	The system efficiently supports operators to maximize energy capture and to optimize lifetime of heliostats.	1, 2, 15

- Software quality has to be explicitly constructed. Quality attributes offer a starting point but you need to interpret and prioritize them in context of your software. This is the purpose of quality goals.
- The tables shows how you can document the quality goals. You should reference the quality attribute and describe the goal in this regard. In addition, it is useful to reference relevant quality requirements (here captured as quality scenarios). These scenarios are more concrete and allow a better understanding of the actual requirements.
- The order of the goals implies their priority. The most important goal is defined first.
- You should limit the number of quality goals to 3 5.



- ISO/IEC 25010 defines the quality attributes. For further details, please see: https://iso25000.com/index.php/en/iso-25000-standards/iso-25010
- Beware that quality attributes influence each other. For that reason, it is important to prioritize them.



- Quality scenarios describe the desired quality attributes in an informal, discussable way. They drive the architectural work and capture the quality requirements.
- Event/stimulus is the source of change.
- System is the (software) system which we actual want to describe.
- Reaction illustrates the response of our system to the incoming event/stimulus.
- Metric provides a measure for the response.

#### There different types of quality scenarios:

- Usage scenarios describe how the system is used and how it behaves in such situations. Example: "The customer uses the article search (event). The search (system) shows first matching articles (reaction) after one second (metric)."
- Change scenarios describe changes of the system's environment or operational infrastructure. Example: "The number of users doubles (event). The system (system) does not show significant performance decreases for typical actions (reaction + metric)."
- Failure scenarios describe failure situations of neighbor systems or the system's operational infrastructure. "Example: "A power plant indicates an overheat event (event). The control system (system) triggers the safe-mode immediately (metric).

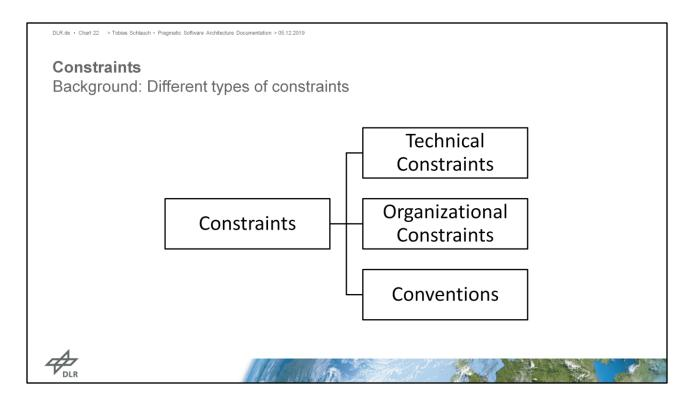
 For more information, please see: https://faq.arc42.org/questions/C-10-2/ and https://github.com/arc42/quality-requirements DLR.de • Chart 21 > Tobias Schlauch • Pragmatic Software Architecture Documentation > 05.12.2019

#### Constraints

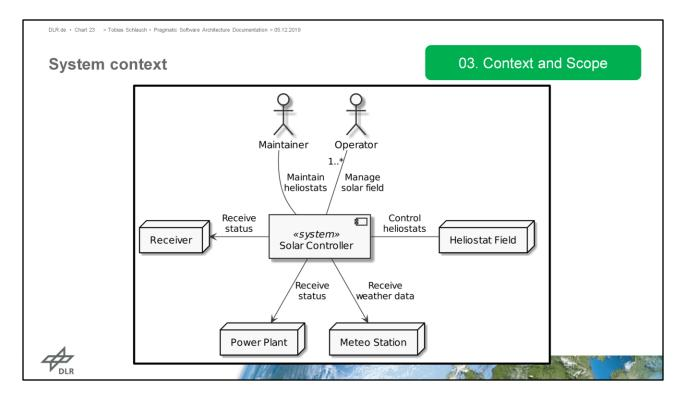
#### 02. Constraints

Recent FireFox ESR version	The Web clients have to support recent FireFox ESR versions. It is the officially supported Web browser available at the customer site.
Apache Tomcat 8	We re-use an existing software of the customer which already is built with Tomcat 8. There is no budget to change this.
Non-permanent Internet connection	The control server has only permanent access to the Intranet. It is an operational constraint of the datacenter in which the server is hosted.

- Constraints are requirements which limit your choices in building / architecting the software system.
- It is important to collect, discuss, and communicate them. Otherwise the system might never find its way into production.
- **Beware:** Some constraints might only be a preference of someone involved!
- The table illustrates how you can document constraints. In this case three technical constraints are listed. Try to keep it short and reference other documents as needed. Particularly, you should explain the rational of the constraint.



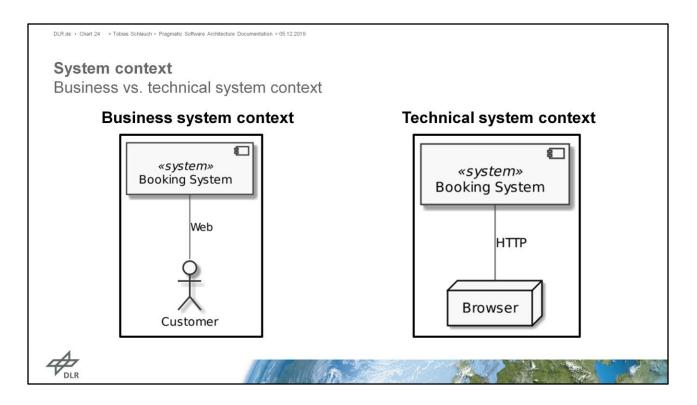
- Technical constraints are typically specifications concerning software, hardware, or operations.
- Organizational constraints might concern the organization/structure of the project or the available resources. In addition, they might require you to comply with organizational standards or legal aspects.
- Conventions include aspects such as programing or documentation guidelines.
- For further details, please see the arc42 documentation and Gernot Starke: "Effektive Software-Architekturen", Auflage 8, 2017.



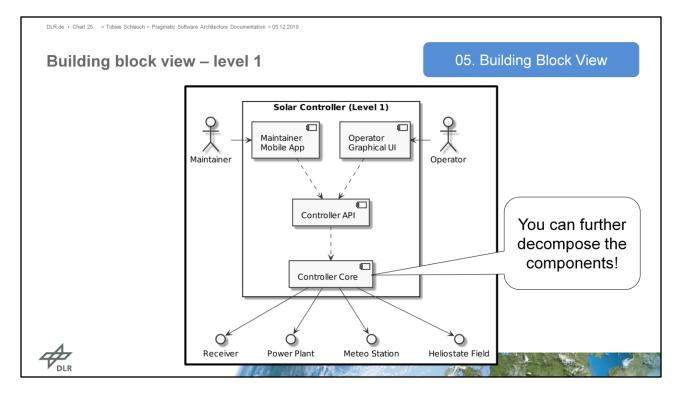
- The system context is used to differentiate want belongs into the system and what is outside the system. Particularly, it shows the involved stakeholders and third-party systems with which our software system has to interact.
- It is a very valuable view which should not change so often after the system is basically into production.
- The system context is a good starting point for architectural decisions.
- Make sure that you properly describe the diagram within your documentation!

#### Explanation of the diagram:

- In the middle is the software system we want to build (UML component).
- Lines show interactions with users/third-party systems outside the system.



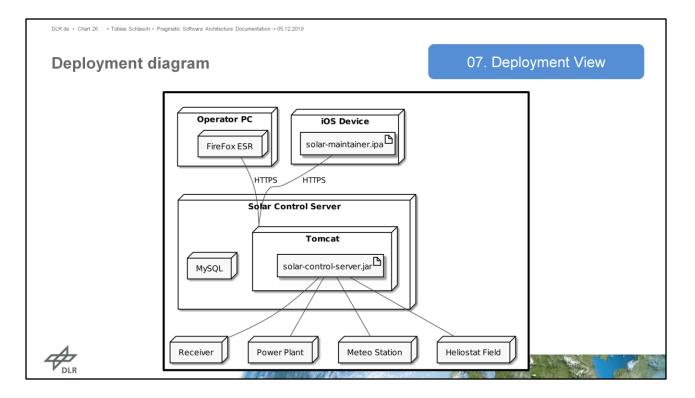
- You can differentiate between the business and the technical system context.
- Business context focuses on the domain.
- Technical context focuses on the technical protocols / details.



- The building block view shows the decomposition of system. Its static structure. Here we have used the UML component diagram syntax.
- You can define further levels showing the details of a component. For instance, we could show the further decomposition of the component "Controller Core" which would be part of building block level 2.
- There are different ways to approach the decomposition: domain-specific vs. technical decomposition. Here you see a typical technical decomposition.

#### Tips:

- Make sure that the names of the component can be directly mapped to your source code.
- You should avoid too many decomposition levels here particularly when you create them manually. 1-2 level should be sufficient. Otherwise it is hard to keep them up-to-date.
- The C4 model (https://c4model.com/) is a good alternative as it allows you to generate those views from your source code.
- Make sure that you properly describe the diagram within your documentation!



• The diagrams shows a UML deployment diagram which shows how the system is operated.

DLR.de • Chart 27 > Tobias Schlauch • Pragmatic Software Architecture Documentation > 05.12.2019

Tips using UML diagrams

#### General tips

- Use a reduced set of UML
- Explain your notation
- Describe your diagrams
- Only keep "valuable" diagrams

## Tooling

- Prefer analogue tools for creation
- Depends on the concrete case => I prefer textual UML tools (e.g., PlantUML) for smaller diagrams.

### UML in the arc42 template

- <u>System context:</u> component diagrams
- <u>Building block view:</u> component diagrams
- <u>Runtime view:</u> activity / state / sequence diagrams
- <u>Deployment view:</u> deployment diagrams

# C4 model could be a good alternative or complement!

- In general, arc42 makes no assumption whether you use or you do not use UML.
- There are also alternatives available such as C4 model https://c4model.com/ (focus on structure)
- PlantUML is a textual UML tool which is widely supported by different tools (e.g., editors/IDEs, development platforms, Wiki): https://plantuml.com/

DLR.de · Chart 28	> Tobias Schlauch • Pragmatic Software Architecture Documentation > 05.12.2019		
Archite	cture decision records	09. Architectural Dec	isions
	8. Use ISO 8601 Format for Dates		
	Date: 2017-02-21		
	Status		
	Accepted		
	Context		
	adr-tools seeks to communicate the history of architectural decisions of a project history is the time at which a decision was made.	t. An important component of the	
	To communicate effectively, adr-tools should present information as unambiguous culture-neutral data formats should be preferred over culture-specific formats.	usly as possible. That means that	
4	Existing adr-tools deployments format dates as dd/mm/yyyy by default. That form United Kingdom (where the adr-tools project was originally written), but is easily preferred in the United States.	5	
DLR	The default date format may be overridden by setting ${\tt ADR\_DATE}$ in ${\tt config.sh}$ .		

- Architecture decision records offer a compact/lean format to document architectural decisions. In addition, they offer you a way/template to approach those decisions.
- For more information, see Michael Nygard blog: http://thinkrelevance.com/blog/2011/11/15/documenting-architecturedecisions
- A good collection for ADR tools/templates is available here: https://github.com/joelparkerhenderson/architecture\_decision\_record


DLR.de • Chart 29 > Tobias Schlauch • Pragmatic Software Architecture Documentation > 05.12.2019

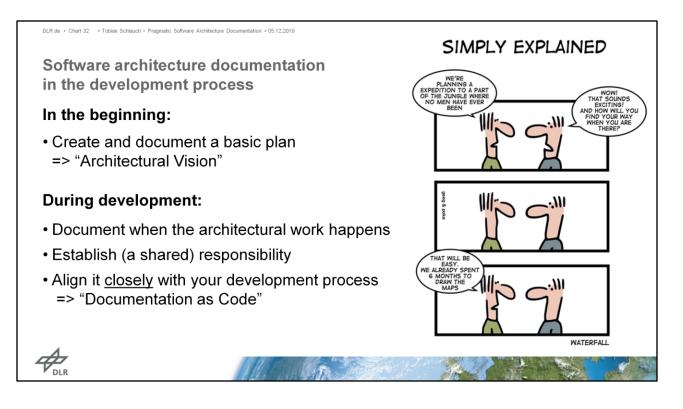
## Architecture decision records (Cont.)

#### 09. Architectural Decisions

adr-tools will use the ISO 8601 format for dates: yyyy-mm-dd	ADRs are the very minimum that you should
Consequences	really create!
Dates are displayed in a standard, culture-neutral format.	
The UK-style and ISO 8601 formats can be distinguished by their separator ch while the ISO dates use a hyphen (-).	haracter. The UK-style dates used a slash ( $7$ ),
	s. After adopting the ISO 8601 format, existing
	s. After adopting the ISO 8601 format, existing
deployments of adr-tools must do one of the following:	

DtRee - Chert 30 - \*Tables Softwards - Programed Software Architectures: Views and Beyond", Addison Wesley 2010
Seven rules for sound (technical) documentation
Write documentation from the reader's point of view
Avoid unnecessary repetition
Avoid ambiguity and explain your notation
Use a standard organization
Record rationale
Keep documentation current but not too current
Review documentation for fitness of purpose





- In the 90 the focus has been on rigorous planning (BUFD) which could easily lead to analysis paralysis.
- The introduction of agile methods shifted the focus. Unfortunately, in the direction of having no plan at all.
- To sump: You should have a plan (see also: iteration 0 etc.) but should keep its creation lean.

DLR.de • Chart 33 > Tobias Schlauch • Pragmatic Software Architecture Documentation > 05.12.2019

#### **Architectural vision**

#### What?

- ✓ System context
- ✓Constraints
- ✓Quality goals
- -Quality Scenarios
- –Risks

Source: Stefan Toth: "Vorgehensmuster für Software-Architekur", 1. Edition, p.98

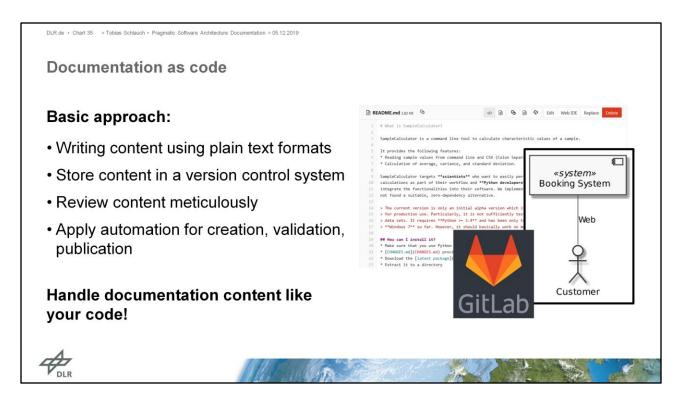


#### How?

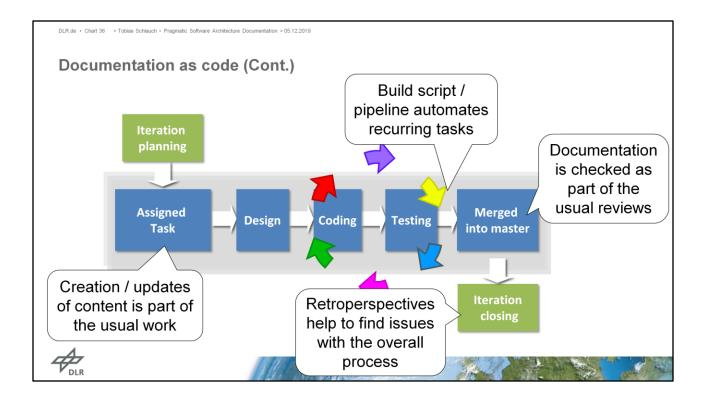
- ✓ Technology stack
- ✓Architectural style
- ✓ Design principles
- -Building block level 1
- -Domain model

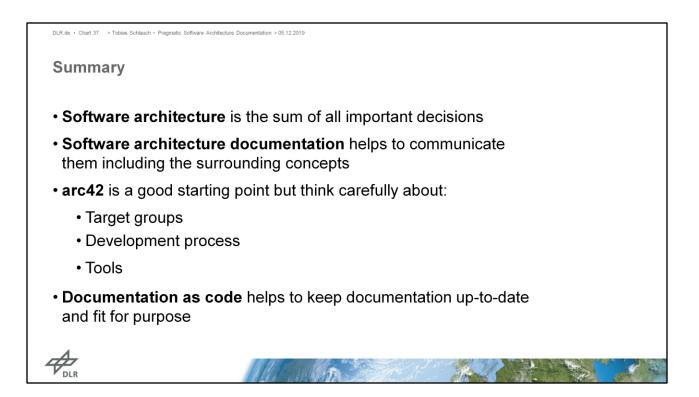


- Interactive workshops for requirement collection and performing architectural work are very effective ways to collect/create architectural content.
- You should involve all important stakeholders and should focus on interactive formats such as group work, brain writing etc.
- These workshops are particularly effective for prioritization and decision making.
- Stefan Toth: "Vorgehensmuster für Software-Architekur" provides some good ideas in this regard.



- The "Write the Docs" community provides a good overview about it: https://www.writethedocs.org/guide/docs-as-code/
- Suitable markup languages include AsciiDoc, MarkDown, and RestructredText.
- docToolchain provides an implementation of this approach: https://doctoolchain.github.io/docToolchain/





DLR.de • Chart 39 > Tobias Schlauch • Pragmatic Software Architecture Documentation > 05.12.2019

#### Image credits

- Serious and hard decisions, slide 11: Alinaderi158, <u>CC BY-SA 4.0</u>
- Papers Robot Documentation Work Office Documents, slide 11: <u>CC0</u>
- Documentation is key, slide 13: Oliver Widder, <u>CC BY 3.0</u>
- Schematic quality scenario, slide 20: Gernot Starcke, <u>CC BY-SA 4.0</u>
- ADR screenshots, slides 28/29: Nat Pryce, <u>CC BY 4.0</u>
- Waterfall, slide 32: Oliver Widder, <u>CC BY 3.0</u>
- GitLab logo, slide 35: GitLab, Inc., <u>CC BY-NC-SA 4.0</u>
- Philae landing on comet 67 P/Churyumov-Gerasimenko, slide 40: DLR, <u>CC BY 3.0</u>



