



Time Use and Energy Use in Austria 2010

International contexts of energy use: how much and what for? SS6 - Seminar room 251, Natura, 2nd floor Wednesday 19 June 2:30 PM until 4:00 PM

Barbara Smetschka Dominik Wiedenhofer Claudine Egger

Institute of Social Ecology Vienna



This project has received funding from the European Research Council (ERC) under the European Union's Horizon 2020 research and innovation programme (grant agreement No 741950).

International contexts of energy use: how much and what for?



Institute of Social Ecology

- How much direct and indirect energy is used?
- For which daily activities?
- In Austria 2010?

→

- Energy footprints of activities
- With a focus on differences between average women and men
- And on differences between rual and urban households



Time Use Research

Time is

- Iimited and equally divided for all humans
- can be useful in various inter- and transdisciplinary settings

Time-use as indicator for well-being, socio-economic structures and ...?

- Differences in time-use by age, gender, class, ... as indicator for well-being and inequality
- Changing amount of time used for either field ... as indicator for socioeconomic changes
- and for changes in environmental footprints?

Time-use research and sustainable development



Quality of life

 comprises indicators, which encompass different aspects of the social and economic situation of humans.

Energy footprints

- indicator for societal impacts on the environment and especially for climate change.
- Time-use research can provide a bridging concept and analysis, as ...
 - time use mostly time scarcity is a significant factor determining quality of life
 - time-use activities determined through time preferences, needs and practices can differ widely in their energy intensity.



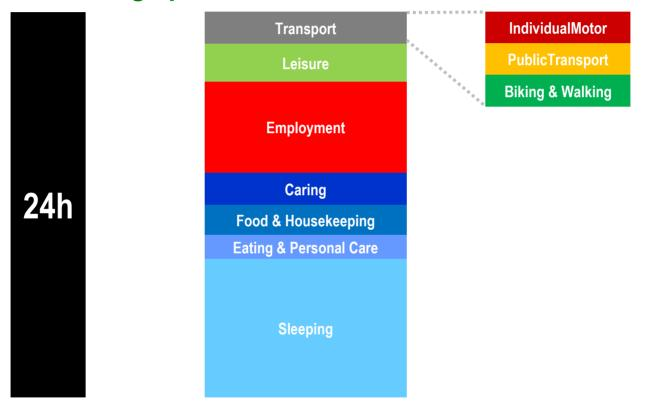
Functional Time Use

Re/production of system	Functional time-use category	Encompasses activities from time-use survey	And carbon footprints from (examples)		
Person	Personal time	Personal Care & Sleep	Food, hot water, personal hygiene products,		
Household	Committed time	Household; Family, Care & Support	heating and cooling, cooking, supply chain emissions from white goods, appliances, furniture, dwelling maintenance,		
Economy	Contracted time	Employment & Study	During employment incomes are eared, which enable consumption during all other activities.		
Community	Free time	Social activities, politics, culture, leisure	Entertainment activities, sports, socializing, expenditures related to various hobbies,		
<i>Mobility</i> time "enables" other activities by allowing people to perform spatially distinct activities		Various forms of travel	Direct emissions from fuels, embodied emissions in transport equipment and infrastructures,		

Table 1: Functional time use as re/production of systems, time-use categories, encompassing detailed activities and carbon footprints, adapted from (Aas, Ringhofer 2016, Haselsteiner et al., 2015; Wiedenhofer et al., 2018).

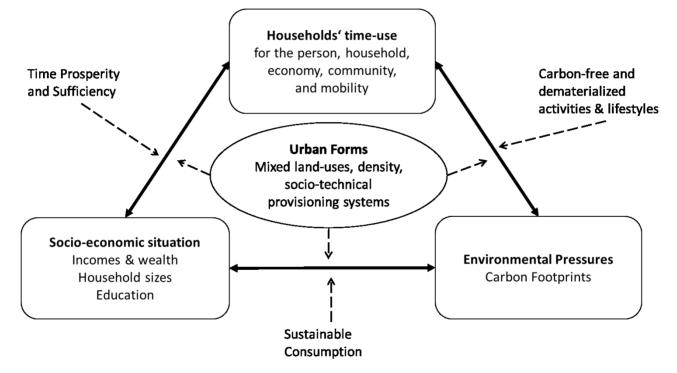


Time Use – average person/d





Sustainability triangle: linking environmental footprint & time use



Source: Wiedenhofer, D. Smetschka, B. et al. 2018. Current Opinion in Environmental Sustainability.



Energy footprints

- Based on the Austrian time-use survey (hours) and the Austrian household budget survey (money),
- we calculated energy footprints of household consumption using a consumers-price version of the environmentally extended multi-regional input-output model Eora
- resulting in the total volume of household related energy footprints (GJ) and the average carbon footprint of each time-use activity (MJ/h).



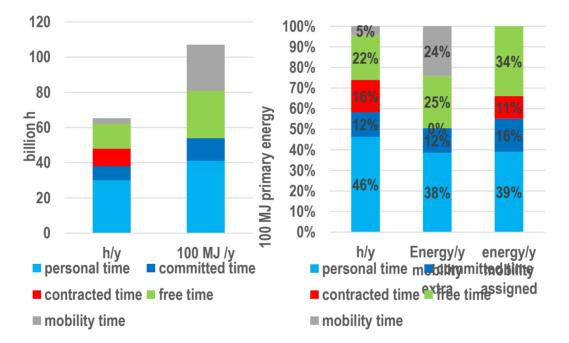
Energy footprint in Austria

Austria	GJ primary energy	GJ/d	GJ/cap y	MJ/cap d	MJ/cap h
urban	258.949.311	29.560	176	483	20,1
rural	811.956.156	92.689	137	374	15,6
all	1.070.905.467	122.249	144	396	16,5

Time use in h and energy footprint: Austria 2010



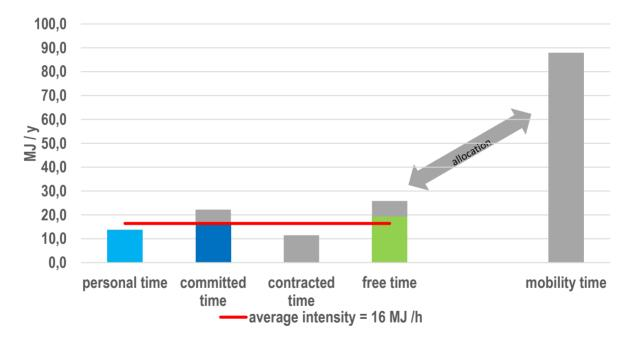




Total time use by activity in billion h/y and total energy footprint of households by activity in 100 MJ/y in absolute values (1a) and as shares of the total (1b) for Austria in 2010



Energy intensity of time-use categories



Average energy footprint intensity of functional time-use category, with mobility allocated (bars on the left, incl. grey component) versus all mobility time and footprint extra (right hand side, grey bar).

Energy intensity of activities



Institute of Social Ecology

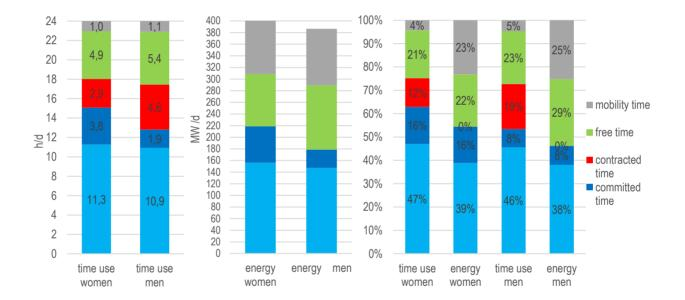
100.0 90.0 10,0 0,0 Cleaning home Cleaning home work * Pet care Reading Caring for others study* Sports & outdoors Recreational courses Hobbies & games Eating Out Sleep & rest Personal care Eating & drinking Repairs & gardening Cooking & dishes Entertainment & culture Socializing Volunteering TV, Radio, etc. Food & Drink Housing direct Goods committed time _____ contracted Services Holigays --_____ personal time Services free time --avrg

ESEE 2019 Turku | Barbara Smetschka

Energy footprints of average day of an avrg woman or man



Institute of Social Ecology

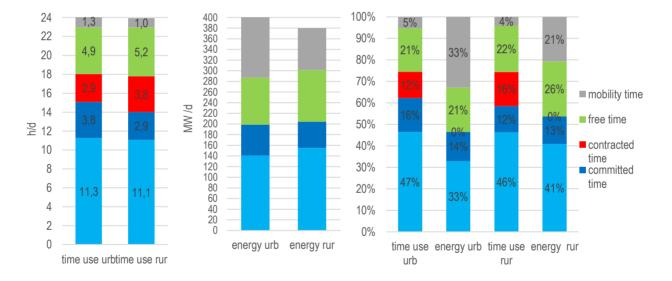


The energy implications of the average day of women and men in Austria, in hours per day (a), the respective average energy footprint in MW per day (b) their compositions (c).

Energy footprints of average day urban / rural Austria



Institute of Social Ecology



The energy implications of the average urban / rural person in Austria, in hours per day (a), the respective average energy footprint in MW per day (b) their compositions (c).

Learnings from analysing environmental footprints of activities



- Energy footprint of time use of Austrian households in 2010 estimated. We find an average direct and indirect energy intensity of time use of 16 MJ primary energy/hour
- Functional time-use research provides a systems perspective on household consumption and environmental footprints allowing to analyse
 - gendered division of labour and urban / rural differences
 - time- and infrastructure-related constraints are important
- A good quality of life requires goods and services which are available (distance), affordable (economy) and enough time to use them (time prosperity and sovereignty)
- Sustainable development needs changes in everyday life:
 - more time spent with low energy activities
 - Iow energy alternatives for necessary activities

Open questions and future plans for discussion



- Energy use and environmental footprints are related to available income, but we do not know time use per income
- A huge part of energy footprints relates to holiday making (hotels, gastronomy, air travel), but we do not have time-use data on holiday making
- Analysing changes over time would be valuable, but Austria just cancelled the next time-use survey
- With MRIO databases available cross-national comparisons would be interesting cooperation in projects?



Literature

- Druckman, A., Buck, I., Hayward, B., Jackson, T., 2012. Time, gender and carbon: A study of the carbon implications of British adults' use of time. Ecol. Econ. 84, 153–163.
- Haselsteiner, E., Smetschka, B., Remesch, A., & Gaube, V. (2015). Time-use patterns and sustainable urban form: A case study to explore potential links. Sustainability, 7(6), 8022-8050.
- Heinonen, J., Jalas, M., Juntunen, J.K., Ala-Mantila, S., Junnila, S., 2013a. Situated lifestyles: I. How lifestyles change along with the level of urbanization and what the greenhouse gas implications are—a study of Finland. Environ. Res. Lett. 8, 025003.
- Jalas, M., Juntunen, J.K., 2015. Energy intensive lifestyles: Time use, the activity patterns of consumers, and related energy demands in Finland. Ecol. Econ. 113, 51–59. https://doi.org/10.1016/j.ecolecon.2015.02.016
- Lenzen, M., Moran, D., Kanemoto, K., Geschke, A. (2013) Building Eora: A Global Multi-regional Input-Output Database at High Country and Sector Resolution, *Economic Systems Research*, 25:1, 20-49.
- Ringhofer, L., Fischer-Kowalski, M. (2016). Method Précis: Functional Time Use Analysis. In: Haberl, H., Fischer-Kowalski, M., Krausmann, F., Winiwarter V. (Eds.): Social Ecology. Society-Nature Relations across Time and Space, Springer, Cham, pp. 519 - 522.
- Smetschka, B., Wiedenhofer, D., Egger, C., Haselsteiner, E., Moran, D., Gaube, V. 2019: Time matters: the carbon footprint of everyday activities in Austria. *Ecological Economics*, in print.
- Wiedenhofer, D., Smetschka, B., Akenji, L., Jalas, M., Haberl, H., 2018. Household time use, carbon footprints, and urban form: a review of the potential contributions of everyday living to the 1.5 C climate target. *Current Opinion in Environmental Sustainability* 30, 7-17.





Thank you!

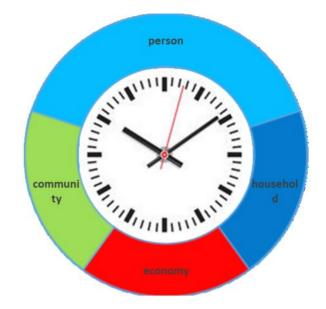
University of Natural Resources and Life Sciences, Vienna

Department of Economics and Social Sciences

Institute of Social Ecology

Barbara Smetschka

Schottenfeldgasse 29, 1070 Vienna +43 1 47654-73700 Barbara.smetschka@boku.ac.at , www.boku.ac.at





This project has received funding from the European Union's Horizon 2020 research and innovation programme under grant agreement No 730254 IN-SOURCE





URBAN EUROPE

