

CODEN [USA]: IAJPBB ISSN: 2349-7750

INDO AMERICAN JOURNAL OF PHARMACEUTICAL SCIENCES

Available online at: http://www.iajps.com
Research Article

THE VIABILITY OF STEROIDS WITHIN THE TREATMENT OF BRONCHIOLITIS

¹Dr. Somia Shoukat, ²Dr. Zain Raza Khan, ³Muhammad Osama Shabbir

¹Sahiwal Medical College Sahiwal ²Nishtar Medical University, Multan ³Dental Surgeon, DHQ Hospital Nankana Sahib

Article Received: June 2019 Accepted: July 2019 Published: August 2019

Abstract:

Objective: To decide the viability of steroids within the treatment of bronchiolitis.

Patients and Methods: We carried out this randomized control trial at Sir Ganga Ram Hospital, Lahore from March 2018 to September 2018. Ninety patients of bronchiolitis were inspected and arbitrarily partitioned into three groups. Each group was given the same treatment convention varying as it were within the steroid given (Group I - intravenous Hydrocortisone, Group II - nebulized Beclomethasone, Group III - no steroids). Information was compiled by implies of a proforma. Results were the length of healing centre remain (LOS), distinction in the clinical respiratory score (R), and time to end up wheeze free (W).

Results: Cruel LOS was most reduced in Group II (p = 0.259). The cruel term ended up wheeze free (W) was too least in Group II (p = 0.40). The greatest change in Respiratory Trouble Evaluation Instrument (RDAI) score at affirmation and release (R) was in Group I and the slightest change in Group II (p = 0.056).

Conclusions: Corticosteroids are not significantly effective in reducing the length of hospital stay, duration of wheezing and improvement in clinical severity. However, inhaled steroids may possibly have a potential advantage over parenteral steroids.

Keywords: Bronchiolitis, Beclomethasone nebulizer, steroids.

Corresponding author:

Somia Shoukat,

Sahiwal Medical College Sahiwal



Please cite this article in press Somia Shoukat et al., **The Viability Of Steroids Within The Treatment Of Bronchiolitis.**, Indo Am. J. P. Sci, 2019; 06(08).

INTRODUCTION:

Bronchiolitis may be a transcendently viral disease of the little aviation routes causing critical dreariness and mortality, particularly in newborn children [1], and is one of the commonest reasons for hospitalization [2]. Modern hone within the treatment of bronchiolitis in our locale incorporates the utilize of corticosteroids, which isn't prove based. The slightest questionable angle of its treatment is steady administration [3]. The fine line between bronchiolitis and bronchial asthma tends to perplex investigate and in this way blocks endeavours toward achieving a positive agreement treatment technique. The fiery reaction to viral replication within the bronchiolar epithelium is characterized by corruption and sloughing of the little aviation routes epithelium, with oedema and expanded emission of bodily fluid by challis cells, which blocks the stream of terminal aviation routes. The combination of flotsam and jetsam and oedema produces basic narrowing and hindrance of little airways [4]. Bronchiolitis tends to be constrained to the primary two to three age of life, isn't characteristically verbose (in spite of the fact that repetitive diseases may grant the impression of episodicity), is ordinarily related with a fever (50% of cases) and does not have the characteristic aviation route reversibility to bronchodilators associated with bronchial asthma. On the other hand, bronchial asthma isn't age-limited, is characteristically longwinded with aviation route reversibility to bronchodilators and more often than not happens in an afebrile setting; in spite of the fact that an accelerating bout of flu or common cold may show with fever. Hence, repetitive bronchiolitis in early age may imitate bronchial asthma. To assist include to the dim region, the affiliation of RSV bronchiolitis in early earliest stages with the ensuing determination of long term wheezing and the plausibility of its commitment towards the improvement of asthma is beneath assessment and has been the subject of a number of trials. There are two speculations with to the affiliation between respect contaminations in the earliest stages and respiratory anomalies afterwards in life. One states that repetitive wheezing and ensuing aviation route brokenness are caused by harm to the lung amid an infant's viral contamination. The other holds that hereditary qualities play a major part in inclining newborn children to long-term respiratory abnormalities [5]. In other words, the address is whether extreme RSV contamination amid earliest stages causes the respiratory sequelae or inalienable variations from the norm incline a newborn child to create extreme respiratory disease and sequelae, i.e. RSV is related with the advancement of pneumonic sequelae. This study was driven by the perception that a comparable slant is predominant in Pakistan where intravenous hydrocortisone (Solucortef) and nebulised Beclomethasone (Clenil) are routinely endorsed within the treatment of bronchiolitis. It was conducted to decide the efficacy of steroids within the treatment of bronchiolitis, to set up prove for its utilize or something else.

PATIENTS AND METHODS:

We carried out this randomized control trial at Sir Ganga Ram Hospital, Lahore from March 2018 to September 2018. The arbitrary purposive testing strategy was utilized. Inclusion criteria included already solid children between 3 months to 2 years of both sexual orientations having the clinical highlights of bronchiolitis. Patients with repetitive scenes of wheezy ARI, pre-existing cardiac or pneumonic malady, family history of bronchial asthma/atopy and combination on the chest x-ray were prohibited. Ninety patient's assembly the criteria were conceded for indoor administration and after educated assent, were partitioned into one of the three groups by arbitrarily picking up one of 90 fixed, unmarked envelopes that contained information relating to the group. Each group comprised of 30 patients each. Group 1 comprised of patients treated with intravenous (IV) Hydrocortisone sodium succinate (n = 30) in measurements of 5mg/kg/dose 6 hourly. Group 2 comprised of patients treated with nebulised Beclomethasone (n = 30) in a dosage of $400-1000 \mu g$ 8 hourly. Group 3 comprised of patients not given steroids in any frame (n = 30). All patients got a standard administration convention in expansion to the over. Pattern clinical parameters were recorded and treatment started as per the convention of each group i.e. intravenous Hydrocortisone (1), nebulised Beclomethasone (2) and no steroids, (3). Parameters of respiratory rate and nearness of wheeze were observed day by day and scored concurring to a Respiratory Trouble Appraisal Instrument (RDAI) in which the least score was zero and the most extreme score was 17 based on clinical parameters of respiratory distress [6]. Model for release was the normalization of the respiratory rate. Result measures were: Length of healing center remain (LOS), time taken to gotten to be wheeze free (W) and change in RDAI score at release compared to that at affirmation (R) which was calculated by subtracting the score at release from the score at affirmation. The information was entered and analyzed in SPSS. Frequencies and rates were computed for the subjective variable i.e. sexual orientation. Implies and standard deviations were computed for quantitative factors. Investigation of change (ANOVA) was connected to compare cruel distinction among free groups for the factors length

of clinic remain (in days) and term to gotten to be wheeze free (in days). P < 0.05 was studied critical.

RESULTS:

The normal age of the patients was found to be (9.91 ± 5.76) (extending from 3 to 24) months. Out of 90 patients, 67 (74%) were males and 23 (26%) were females appearing by and large 3.2:1 male to female proportion. The cruel lengths of clinic remain are appeared in Table 1. The cruel distinction was not

factually noteworthy among the groups (p= 0.259). The cruel term to gotten to be wheeze free (in days) is appeared in Table 2. The cruel contrast was not factually noteworthy among the groups (p= 0.40). A comparison of implies of respiratory trouble appraisal instrument (RDAI) score among groups is displayed in Table 3. The cruel distinction was not measurably critical between the groups (p = 0.056).

Table-1: Comparison of Mean Lengths of Hospital Stay Among Groups

	Length of hospital Stay (Days)			
	Mean ± SD	95% Confidence Interval for Mean	p-value	
Group I (n=30)	4.7 ± 1.97	3.97 - 5.43	0.259	
Group II (n=30)	4.13 ± 1.46	3.59 - 4.68		
Group III (n=30)	4.97 ± 2.43	4.06 - 5.87		

ANOVA used to compare mean difference among groups

Table 2: Comparison of mean duration to become wheeze free among groups

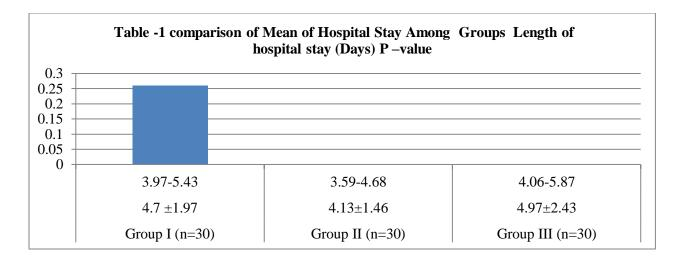
	Duration to become wheeze free (in days)			
	Mean ± SD	95% Confidence Interval for Mean	p-value	
Group I (n=30)	4.03 ± 1.61	3.43 - 4.63	0.40	
Group II (n=30)	3.50 ± 1.14	3.08 - 3.92	1	
Group III (n=30)	3.90 ± 1.90	3.19 - 4.61		

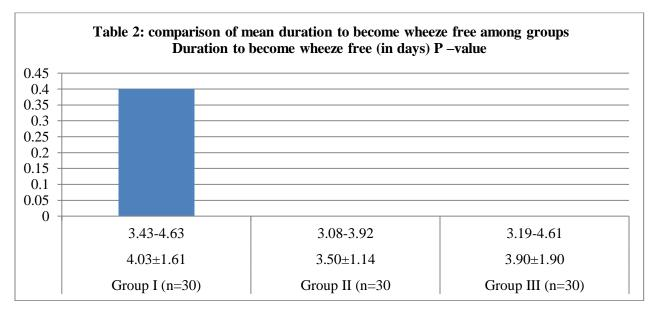
ANOVA used to compare mean difference among groups

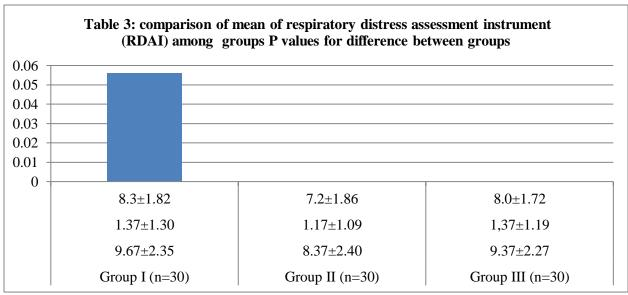
Table 3: Comparison of mean of respiratory distress assessment instrument (RDAI) among groups

GROUPS	Initial RDAI Score On Admission Mean ± SD	Final RDAI Score On Discharge Mean ± SD	Difference between Initial and final RDAI scores (R)	P values for difference between groups
Group I (n=30)	9.67 ± 2.35	1.37 ± 1.30	8.3 ± 1.82	0.056
Group II (n=30)	8.37 ± 2.40	1.17 ± 1.09	7.2 ± 1.86	
Group III (n=30)	9.37 ± 2.27	1.37 ± 1.19	8.0 ± 1.72	

Repeated measure ANOVA used to compare mean difference between groups







DISCUSSION:

The treatment of bronchiolitis in its intense stage is disputable, which is why there's no agreement prove based treatment approach [3]. Other nations confront the same situation. To audit administration hones for bronchiolitis in Ireland, a survey was sent to all specialist paediatricians. Answers uncovered that 90% of paediatricians felt that oxygen was fundamental, 84% endorsed bronchodilators, as it were 2% endorsed verbal steroids and 11% turn to nebulised steroids [7]. In Belgium a comparative appeared bronchodilators physiotherapy (76.2%) and anti-microbials (63.8%) were still generally endorsed in inpatient settings [8]. This outlines the schedule utilizes of nonevidencebased solutions for bronchiolitis. On our nearby and territorial situation, thinks about on bronchiolitis per se have been restricted to a study on the clinicalepidemiological designs. A multicentre think about in Bangladesh by Kabir et al, assessed 348 children. concentrating on the clinicoepidemiological parameters with treatment choices counting antimicrobials, oxygen and nebulised salbutamol and concluded that as it were clinics exterior the capital city utilized parenteral steroids but there's no information to recommend a comparative outcome [9]. A clinic-based imminent study in Darjeeling, India by Das, moreover centred on clinicoepidemiological angles, concluding that the reaction to nebulised salbutamol was more prominent within the 06 months to 12 month age group [10]. In Pakistan, many endeavors have been made to study bronchiolitis. Arif and Tajjamul (1998) examined the different parameters of its clinical introduction but treatment modalities were not touched upon in that study [11]. Rasul et al (2008) studied the part of antimicrobials in bronchiolitis by essentially giving verbal anti-microbials, parenteral anti-microbials and no antimicrobial to the subjects of three groupes and taking after their clinical parameters; the conclusion being that anti-microbials did not affect the course of the disease [12]. It is obvious that the part of steroids in bronchiolitis remains unexplored locally.

Be that as it may, a commentary by Sethi and Nagar, from Unused Delhi, India has broadly checked on the proof base for different treatment modalities in bronchiolitis, from which it can be determined that steroids stay disputable [13]. The comes about of our study appear that the length of healing centre remains is, in fact, lower in both steroid groups in spite of the fact that not factually critical (p = 0.259). The length of wheezing was most reduced in Group II through Group I appeared the longest term to ended up wheeze free in spite of the fact that not factually critical (p = 0.40). The course of the intense stage

was measured by the distinction between beginning and last RDAI scores implying the greatness of change in clinical status. There was no noteworthy distinction among three groups having comparable implies and a p esteem of 0.056 which is measurably immaterial. This recommends that the clinical course of the infection remains the same whether steroids are utilized or not which the change in clinical status is critical notwithstanding of length. In other words, the advancement in clinical status is a portion of the normal history of the illness and is unaffected by intercession with corticosteroids. These come about show that both Theories stand invalidated. The qualities of this study are: 1) It was interventional; 2) Randomization was accomplished. The confinement of this study is that RSV affirmation of nasal washings was not done and would have significantly fortified the determination of bronchiolitis in RSV positive patients. An audit of the writing on bronchiolitis recommends that most think about and meta-analyses don't back the utilize of steroids in the treatment of bronchiolitis [14-18]. A few studies, be that as it may, do appear a few advantageous effects [19, 20]. A later study by Somers et al (2009), endeavored to assess the impact of parenteral dexamethasone on the cytokine concentrations within the tracheal suctions of patients with RSV infection and connect these with the clinical course. The conclusion was that the organization dexamethasone did not have a steady impact on the concentrations of proinflammatory cytokines within the tracheal suctions of RSV contaminated patients. This think about is critical because it endeavors to clarify the reasons for the need of efficacy of steroids within the treatment of viral bronchiolitis [21].

CONCLUSIONS:

Bronchiolitis could be a noteworthy respiratory cause of hospitalization and horribleness in newborn children and youthful children. The pillar of treatment is steady administration. Corticosteroids are not altogether viable in lessening the length of clinic remain, length of wheezing and advancement in clinical seriousness. It is suggested that encourage thinks about to be done on a multicentre premise with bigger tests to assess the centrality of the adequacy of steroids within the treatment of bronchiolitis.

REFERENCES:

- Long CE, McBride JT, Corridor CB. Sequelae of respiratory syncytial infection contaminations: a part for intercession research. Am J Respir Crit Care Med. 1995; 151:1678-1681.
- 2. Howard M et al. A Multicenter, Randomized Controlled Trial of Dexamethasone for Bronchiolitis. N Engl J Med 2007; 357:331-339.

- 3. Paula C, Finan E, Loftus BG. Administration of Bronchiolitis: Current Hones in Ireland. IMJ. 2002 June; 95(6).
- De Bilderling G, Bodart E. Bronchiolitis administration by the Belgian paediatrician: inconsistencies between evidence-based pharmaceutical and hone. Acta Clin Belg. 2003; 58(2):98-105.
- Kabir ML, Haq N, Hoque M, Ahmed F, Amin R, Hossain A et al. Assessment of hospitalized newborn children and youthful children with bronchiolitis - a multi middle think about. Mymensingh Med J. 2003; 12(2):128-33.
- Das PK, Saha JB, Basu K, Lahiri S, Sarkar GN.
 A few clinicoepidemiological perspectives of bronchiolitis among newborn children and youthful children--a clinic-based study. Indian J Open Wellbeing. 2003; 47(2):6671.
- 7. Arif A, Tajammul A. Intense bronchiolitis a clinical study. Pak Ped J 1998; 22(4):175-7.
- 8. Rasul CH, Kabir A, Rashid AKMM, Mahboob AKMM, Hassan MA. Part of anti-microbial within the result of bronchiolitis. Pak J Med Sci 2008; 24(5):707-11
- 9. Sethi GR, Nagar G. Prove based treatment of bronchiolitis. Indian J Pediatr 2004; 71:733-737.
- Tamayo SEM, Avalos JMV, Mireles JR, Ruiz CR. Nebulised Beclomethasone in bronchiolitis: A randomized twofold daze-controlled trial. Bol Méd Hosp Newborn child Méx 2002; Vol. 59(2):98-103.
- 11. Cade A et al. Randomized fake treatment controlled trial of nebulised corticosteroids in intense respiratory syncytial viral bronchiolitis. Arch Dis Child 2000; 82:126-130.
- 12. Roosevelt G, Sheehan K, Grupp-Phelan J, Tanz RR, Listernick R. Dexamethasone in bronchiolitis: a randomized controlled trial. Lancet. 1996 3;348 (9023):292-5.
- 13. Davison C, Ventre KM, Luchetti M, Randolph AG. Viability of mediations for bronchiolitis in basically sick newborn children: an orderly audit and meta-analysis. Pediatr Crit Care Med. 2004; 5(5):482-9.
- Patel H, Platt R, Lozano JM, Wang EE. Glucocorticoids for intense viral bronchiolitis in newborn children and youthful children. Cochrane Database Syst Rev. 2004; (3): CD004878.
- 15. Kuyucu S, Unal S, Kuyucu N, Yilgor E. Added substance impacts of dexamethasone in nebulized salbutamol or L-epinephrine treated newborn children with intense bronchiolitis. Pediatr Int. 2004; 46(5):539-44.
- 16. Bentur L, Shoseyov D, Feigenbaum D, Gorichovsky Y, Bibi H. Dexamethasone inward

- breaths in RSV bronchiolitis: a double-blind, placebo-controlled study. Acta Paediatr. 2005; 94(7):866-71.
- Somers CC, Ahmad N, Mejias A, Buckingham SC, Carubelli C, Katz K et al. Impact of dexamethasone on respiratory syncytial virusinduced lung irritation in children: come about of a randomized, fake treatment controlled clinical trial. Pediatr Hypersensitivity Immunol. 2009; 20(5):477-85.
- 18. Martinez FD. Respiratory syncytial infection bronchiolitis and the pathogenesis of childhood asthma. Pediatr Contaminate Dis J 2003; 22 (2 Suppl): S76-S82.
- 19. Louden M. Pediatric Bronchiolitis. eMedicine.com (Diary on the web). 2001 May (overhauled Feb 28, 2005). Accessible from: http://www.emedicine.com/EMERG/topic365. htm#section~introduc time.
- 20. Dominic FA, Kilham HA. Bronchiolitis: appraisal and evidence-based administration. MJA. 2004; 180 (8): 399-404.
- 21. CarradaBravo T. The pathophysiology and pathogenesis of viral bronchiolitis. Later propels and points of view. Rev INER 2002; 15(3): 172-191.