Time Series Source Separation using Dynamic Mode Decomposition

Arvind Prasadan Raj Rao Nadakuditi University of Michigan, Department of EECS 1301 Beal Ave Ann Arbor. MI 48109 PRASADAN@UMICH.EDU RAJNRAO@UMICH.EDU

Editor: TBD

Abstract

The dynamic mode decomposition (DMD) extracted dynamic modes are the non-orthogonal eigenvectors of the matrix that best approximates the one-step temporal evolution of the multivariate samples. In the context of dynamic system analysis, the extracted dynamic modes are a generalization of global stability modes.

We apply DMD to a data matrix whose rows are linearly independent, additive mixtures of latent time series. We show that when the latent time series are uncorrelated at a lag of one time-step then, in the large sample limit, the recovered dynamic modes will approximate, up to a columnwise normalization, the columns of the mixing matrix. Thus, DMD is a time series blind source separation algorithm in disguise, but is different from closely related second order algorithms such as SOBI and AMUSE. All can unmix mixed ergodic Gaussian time series in a way that ICA fundamentally cannot.

We use our insights on single lag DMD to develop a higher-lag extension, analyze the finite sample performance with and without randomly missing data, and identify settings where the higher lag variant can outperform the conventional single lag variant. We validate our results with numerical simulations, and highlight how DMD can be used in change point detection.

Keywords: dynamic mode decomposition, time series, blind source separation, matrix factorization

1. Introduction

The Dynamic Mode Decomposition (DMD) algorithm was invented by P. Schmid as a method for extracting dynamic information from temporal measurements of a multivariate fluid flow vector (Schmid, 2010). The dynamic modes extracted are the non-orthogonal eigenvectors of a non-normal matrix that best linearizes the one-step evolution of the measured vector.

Schmid showed that the dynamic modes recovered by DMD correspond to the globally stable modes in the flow (Schmid, 2010). The non-orthogonality of the recovered dynamic modes reveals spatial structure in the temporal evolution of the measured fluid flows in a way that other second order spatial correlation based methods, such as the Proper Orthogonal Decomposition (POD), do not (Kerschen et al., 2005). This spurred follow-on work on other applications and extensions of DMD to understanding dynamical systems from measurements.

^{©0000} Arvind Prasadan and Raj Rao Nadakuditi.

1.1 Previous work on DMD and the analysis of dynamical systems

After the initial work proposing DMD, the first major analyses of the algorithm drew connections between the DMD modes and the eigenfunctions of the Koopman operator from dynamical system theory. Rowley et al. and Mezić et al. showed that under certain conditions, the DMD modes approximate the eigenfunctions of the Koopman operator for a given system (Rowley et al., 2009; Mezić, 2013). Related work in Bagheri (2013) studied the Koopman operator directly, analyzed its spectrum, and compared it against the spectrum of the matrix decomposed in DMD. The work in Rowley et al. (2009) also explained how the linear DMD modes can elucidate the structure in the temporal evolution in nonlinear fluid flows. The work in Črnjarić-Žic et al. (2017) provided a further analysis of the Koopman operator and more connections to DMD. More recently, Lusch et al. have shown how deep learning can be combined with DMD to extract modes for a non-linearly evolving dynamical system (Lusch et al., 2018).

There have been several extensions of DMD. The authors in Chen et al. (2012) developed a method to improve the robusness of DMD to noise. Jovanovic et al. proposed a sparsity-inducing formulation of DMD that allowed fewer dynamic modes to better capture the dynamical system (Jovanović et al., 2014). Tu et al. developed a DMD variant that takes into account systematic measurement errors and measurement noise (Tu et al., 2014); this framework was extended in Hemati et al. (2017). A Bayesian, probabilistic variant of DMD was developed in Takeishi et al. (2017), where a Gibbs sampler for the modes and a sparsity-inducing prior were proposed. Another recent extension of DMD includes an online (or streaming) version of DMD (Zhang et al., 2017).

Additionally, there have been applications of DMD to other domains besides computational fluid mechanics. The work in Bai et al. (2017) applied DMD to compressed sensing settings. A related work applied DMD to model the background in a streaming video (Pendergrass et al., 2017). The authors in Mann and Kutz (2016) applied DMD to finance, by using the predicted modes and temporal variations to forecast future market trends. The authors in Berger et al. (2015) brought DMD to the field of robotics, and used DMD to estimate perturbations in the motion of a robot. DMD has also been applied to power systems analysis, where it has been used to analyze transients in large power grids (Barocio et al., 2015). There are many more applications and extensions, and we point the interested reader to the recent book by Kutz et al. (2016).

1.2 Our main finding: DMD unmixes lag-1 (or higher lag) uncorrelated time series

Suppose that we are given multivariate observations $\mathbf{x}_t \in \mathbb{R}^p$ modeled as

$$\mathbf{x}_t = H \, \mathbf{s}_t = Q D \, \mathbf{s}_t,\tag{1}$$

where $H = QD \in \mathbb{R}^{p \times p}$ is a non-singular mixing matrix, and $\mathbf{s}_t \in \mathbb{R}^p$ is the latent vector of signals (or sources). The matrix $Q \in \mathbb{R}^{p \times p}$ has unit-norm columns and is related to H by

$$Q = \begin{bmatrix} \mathbf{q}_1 & \dots & \mathbf{q}_p \end{bmatrix} = \begin{bmatrix} \mathbf{h}_1 & \dots & \mathbf{h}_p \\ \|\mathbf{h}_1\|_2 & \dots & \|\mathbf{h}_p\|_2 \end{bmatrix}.$$
 (2)

Setting entries of the diagonal matrix $D = \text{diag}(d_1, \ldots, d_p)$ as $d_i = \|\mathbf{h}_i\|_2$ ensures that H = QD as in (1).

In what follows, we will adopt the following notational convention: we shall use boldface to denote vectors such as s_t . Matrices, such as H, will be denoted by non-boldface upper-case letters; and scalars, such as H_{11} , will be denoted by lower-case symbols.

We assume, without loss of generality, that

$$\mathbb{E}[\mathbf{s}_t] = \mathbf{0}_p \text{ and } \mathbb{E}[\mathbf{s}_t \, \mathbf{s}_t^T] = \mathbf{I}_p.$$
(3)

The lag- τ covariance matrix of s_t is defined as

$$\mathbb{E}[L_{\tau}] = \mathbb{E}\left[\mathbf{s}_{t} \, \mathbf{s}_{t+\tau}^{T}\right] = \mathbb{E}\left[\mathbf{s}_{t+\tau} \, \mathbf{s}_{t}^{T}\right],\tag{4}$$

where τ is a non-negative integer.

If we are able to form a reliable estimate \hat{H} of the mixing matrix H from the n multivariate observations $\mathbf{x}_1, \ldots, \mathbf{x}_n$ then, via Eq. (1), we can unmix the latent signals \mathbf{s}_t by computing $\hat{H}^{-1}\mathbf{x}_t$. Inferring Q and computing $\hat{Q}^{-1}\mathbf{x}_t$ will also similarly unmix the signals. Inferring the mixing matrix and unmixing the signals (or sources) is referred to as *blind source separation* (Choi et al., 2005).

Our key finding is that when the lag-1 covariance matrix $\mathbb{E}[L_1]$ in (4) is diagonal, corresponding to the setting where the latent signals are lag-1 uncorrelated weakly stationary time series, and there are sufficiently many samples of \mathbf{x}_t , then the DMD algorithm in (23) produces a non-normal matrix whose non-orthogonal eigenvectors are reliably good estimates of Q in (1). In other words, DMD unmixes lag-1 uncorrelated signals and weakly stationary time series. Theorems 2 and 5 summarize our findings in this regard by stating the problem in terms of the estimation of the matrix Q.

Our findings reveal that a straightforward extension of DMD, described in Section 4 and (37), allows τ -DMD to unmix lag τ uncorrelated signals and time series. This brings up the possibility of using a higher lag τ to unmix signals that might exhibit a more favorable correlation at larger lag τ than at a lag of one. Indeed, in Figure 4 we provide one such example where 2-DMD provides a better estimate of Q than does 1-DMD.

Our main contribution, which builds on our previous work in Prasadan and Nadakuditi (2018), is the analysis of the unmixing performance of DMD and τ -DMD (introduced in Section 4), when unmixing deterministic signals and random, weakly stationary time series in the finite sample regime and in the setting where there is randomly missing data in the observations \mathbf{x}_t .

1.3 New insight: DMD can unmix ergodic time series that ICA cannot

Independent Component Analysis (ICA) is a classical algorithm for blind source separation (Lee, 1998; Mitsui et al., 2017) that is often used for the cocktail party problem of unmixing mixed audio signals. Our analysis reveals that DMD can be succesfully applied to this problem as well because independent audio sources are well modeled as one-lag (or higher lag) uncorrelated (see Figure 8).

It is known that ICA fails when more then one of the independent, latent signals is normally distributed. A consequence of this is that ICA will fail to unmix mixed independent, ergodic time series with Gaussian marginal distributions. Our analysis reveals that DMD will succeed in this setting, even as ICA fails; see Figure 1 for an illustration where ICA fails to unmix two mixed, independent Gaussian AR(1) processes while DMD succeeds. Thus, DMD can and should be used by practitioners to re-analyze multivariate time series data for which the use of ICA has not revealed any insights.

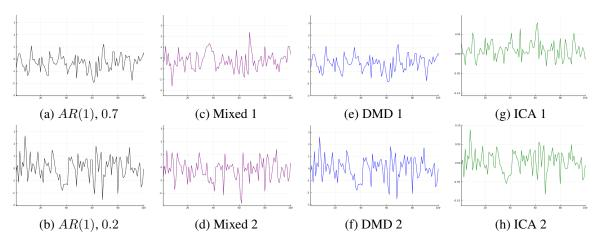


Figure 1: We generate two AR(1) signals of length n = 1000, with coefficients 0.2 and 0.7 respectively. We mix them orthogonally, and compare the performance of ICA and DMD at unmixing them. We observe that the squared error, defined in (48), of ICA is 0.41, whereas that from DMD is 0.0055. Indeed, ICA fails because the marginal distribution of each AR(1) process is Gaussian. In these plots, for ease of visualization we plot the first 100 samples.

1.4 New insight: DMD can unmix mixed Fourier series that PCA/SVD cannot

The eigenwalker model, described in Troje (2002b), is a linear model for human motion. The model is a linear combination of vectors, via

$$\mathbf{x}_t = \sum_{i=1}^k \mathbf{q}_i \cos\left(\omega_i t + \phi_i\right).$$
(5)

The vectors \mathbf{q}_i are the modes or principal components of the motion, and each has a sinusoidal temporal variation. We generate our model as follows:

$$\mathbf{x}_{t} = \mathbf{q}_{1} \cos\left(2t\right) + \mathbf{q}_{2} \cos\left(t/4\right),$$

for t = 1 to 1000, where

$$Q = \begin{bmatrix} \mathbf{q}_1 & \mathbf{q}_2 \end{bmatrix} = \begin{bmatrix} 1/3 & 2/\sqrt{5} \\ 2/3 & 1/\sqrt{5} \\ 2/3 & 0 \end{bmatrix}$$

This model has been decomposed with ICA, and used for video motion editing and analysis (Shapiro et al., 2006). Here, we apply PCA (the SVD), and compare it to DMD. In Figure 2, we display the results of unmixing with the SVD and with DMD. We observe that DMD successfully unmixes the cosines, while the SVD fails: note that unless the q_i are orthogonal, there is no hope of a successful unmixing. Moreover, the estimation of of Q from the SVD fails, as we find that

$$\widehat{Q}_{SVD} = \begin{bmatrix} -0.686895 & 0.624695 \\ -0.623497 & -0.243983 \\ -0.373399 & -0.741774 \end{bmatrix},$$

which has a squared error of 0.81, while the estimate from DMD has a squared error of 2.9×10^{-7} , where the error is computed according to (29).

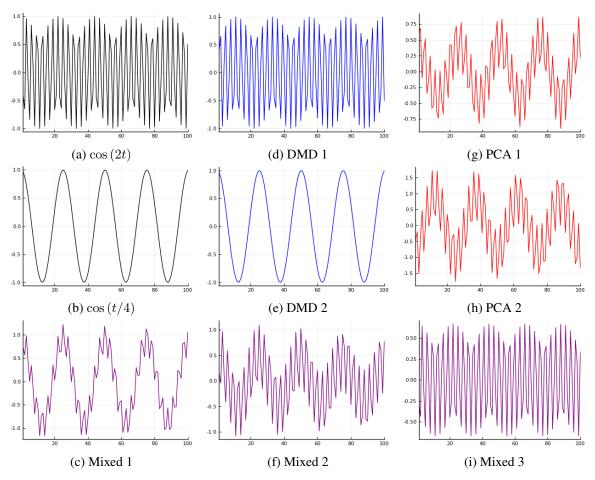


Figure 2: We generate data according to the eigenwalker model (5), and use DMD and the PCA (the SVD) to recover the cosine signals. We observe that DMD recovers the signals, while PCA does not. Indeed, we observe that the squared error for the recovered cosines, defined in (48), from PCA is 1.97, whereas that from DMD is 4.57×10^{-7} . For ease of visualization, we zoom in on the first 100 samples.

1.5 Connection with other algorithms for time series blind source separation

Let $H = U\Sigma V^T$ be the singular value decomposition (SVD) of H. Then, we have that $\mathbb{E}[\mathbf{x}_t] = \mathbf{0}_p$ and

$$\Sigma_{\mathbf{x}\,\mathbf{x}} = \mathbb{E}[\mathbf{x}_t\,\mathbf{x}_t^T] = HH^T = U\Sigma^2 U^T.$$
(6)

Given Σ_{xx} and \mathbf{x}_t , we can compute the whitened vector

$$\mathbf{w}_t = \Sigma_{\mathbf{x}\,\mathbf{x}}^{-1/2} \,\mathbf{x}_t,\tag{7}$$

whose covariance matrix is given by $\mathbb{E}[\mathbf{w}_t \mathbf{w}_t^T] = \mathbf{I}_p$. Then from (1) and (6) we have that

$$\mathbf{w}_t = (UV^T) \,\mathbf{s}_t,\tag{8}$$

where the mixing matrix UV^T is an orthogonal matrix because the U and V matrices, which correspond to the left and right singular vector matrices of H in (1) are orthogonal.

Equation (8) reveals that we can solve the blind source separation problem and unmix \mathbf{s}_t from observations of \mathbf{w}_t if we can infer the orthogonal mixing matrix UV^T from data. To that end, we note that

$$\mathbb{E}\left[\mathbf{w}_{t} \, \mathbf{w}_{t+\tau}^{T}\right] = (UV^{T}) \, \mathbb{E}\left[\mathbf{s}_{t} \, \mathbf{s}_{t+\tau}^{T}\right] (UV^{T})^{T} = (UV^{T}) \, \mathbb{E}[L_{\tau}] (UV^{T})^{T}.$$
(9)

Equation (9) reveals that when the latent signals s_t are lag-1 uncorrelated, *i.e.*, $\mathbb{E}[L_1]$ is a diagonal matrix, then the lag-1 covariance matrix of the whitened vector \mathbf{w}_t will be diagonalized by the orthogonal matrix UV^T . The sample lag-1 covariance matrix computed from finite data will, in general, not be symmetric and so we might infer UV^T from the eigenvectors of the symmetric part: this leads to the AMUSE (Algorithm for Multiple Unknown Signals Extraction) method (Tong et al., 1990).

A deeper inspection of (9) reveals that if \mathbf{s}_t are second order, weakly stationary time series that are uncorrelated for multiple values of τ (corresponding to multiple lags), then we can infer (UV^T) (which, incidentally corresponds to the polar part of the polar decomposition of the mixing matrix H in (1)) by posing it as joint-diagonalization of $\mathbb{E}\left[\mathbf{w}_t \mathbf{w}_{t+\tau_i}^T\right]$ for l lags corresponding to τ_1, \ldots, τ_l . This is the basis of the second-order blind identification (SOBI) method (Belouchrani et al., 1997) where the joint diagonlization problem is addressed by finding the orthogonal matrix Γ that minimizes the sums-of-squares of the off-diagonal entries of $\Gamma^T \mathbb{E}\left[\mathbf{w}_t \mathbf{w}_{t+\tau_i}^T\right] \Gamma$. Numerically, this problem is solvable via the JADE method (Cardoso and Souloumiac, 1993; Miettinen et al., 2017, 2016).

Miettinen et al analyze the performance of a symmetric variant of the SOBI method in Miettinen et al. (2016) and the problem of determining the number of latent signals that are distinct from white noise in Matilainen et al. (2018). Their results for the performance are asymptotic and distributional. That is, the limiting distribution of the estimated matrix Γ is computed, when the input signals are realizations of some time series, with zero mean and diagonal autocorrelations at every lag $\tau \in \{0, 1, 2, \ldots\}$. As will be seen in what follows, these assumptions are very similar to those that we impose on DMD. Our analysis for the missing data ssetting is new and has no counter-part in the SOBI or AMUSE performance analysis literature.

In Table 1, we summarize the various algorithms for unmixing of stationary time series. Table 1 brings into sharp focus the manner in which DMD and τ -DMD are similar to and different from the AMUSE and SOBI algorithms. All algorithms diagonalize a matrix; SOBI and AMUSE estimate orthogonal matrices while DMD and τ -DMD estimate non-orthogonal matrices. The SOBI and AMUSE algorithms diagonalize cross-covariance matrices formed from whitened time series data while DMD and τ -DMD works on the time series data directly. Thus SOBI and AMUSE explicitly whiten the data while DMD implicitly whitens the data. SOBI and DMD exhibit similar performance (see Figure. 7) – a more detailed theoretical study comparing their performance in the noisy setting is warranted.

A contribution of this is a non-asymptotic finite sample performance analysis for the DMD and τ -DMD algorithm in the setting where the mixed deterministic signals or erdodic time series are approximately (or exactly) one- or higher lag approximately uncorrelated.

1.6 Organization

The remainder of this paper is organized as follows. In Section 2, we introduce the time series data matrix model and describe the DMD algorithm in Section 2.2. We provide a DMD performance

Algorithm	Key Matrix	Fit for Key Matrix	Numerical Method
DMD	$\widehat{A} = X_{(1)} \left[X_{(0)} \right]^+$	QL_1Q^+, Q non-orthogonal	Non-Symmetric Eig.
au-DMD	$\widehat{A}_{\tau} = X_{(1)}^{\tau} \left[X_{(0)}^{\tau} \right]^+$	$QL_{\tau}Q^+$, Q non-orthogonal	Non-symmetric Eig.
AMUSE	$\widehat{A}_{\tau} = Y_{(1)}^{\tau} \left[Y_{(0)}^{\tau} \right]^T$	$\Gamma L_{\tau} \Gamma^{T}$, Γ orthogonal	Eig. of Symmetric part
	$\widehat{A}_{\tau_i} = Y_{(1)}^{\tau_i} \left[Y_{(0)}^{\tau_i} \right]^T, \\ i \in \{1, 2, \dots l\}$		
SOBI	$i \in \{1, 2, \dots l\}$	$\Gamma L_{\tau_i} \Gamma^T$, Γ orthogonal	Joint Diagonalization

Table 1: Comparison of the various second order algorithms for time series blind source separation. Here $Y = [XX^T]^{-1/2} X$, is the whitened data matrix and $Y_{(0)}^{\tau}$ and $Y_{(1)}^{\tau}$ are defined analogous to $X_{(0)}^{\tau}$ and $X_{(1)}^{\tau}$, as in (22), (36), and (40), respectively.

guarantee for unmixing deterministic signals in Section 3; a corollary of that result in Section 3.1 explains why DMD is particularly apt for unmixing multivariate mixtures of Fourier series such as the "eigen-walker" model. We extend our analysis to stationary, ergodic time series data in Section 3.2. We describe and analyze the performance of the higher lag extension of DMD, which we call τ -DMD, in Section 4 and extend its analysis to unmixing ergodic time series in Section 5. We analyze the setting where the time series data matrix has randomly missing data in Section 6. We validate our theoretical results with numerical simulations in Section 7. In Section 8, we describe how a time series matrix can be factorized using DMD to obtain a Dynamic Mode Factorization (DMF) involving the product of the DMD estimate of the (column-wise normalized) mixing matrix and the coordinates, which represent the unmixed latent signals. We show how DMF can be applied to the cocktail party problem in Choi et al. (2005) in Section 8 and how unmixing the latent series via DMF can help improve time series change point detection in Section 8.2. We offer some concluding remarks in Section 9. The proofs of our results are deferred to the appendices.

2. Model and Setup

Suppose that, at time t, we are given a p dimensional time series vector

$$\mathbf{x}_t = \begin{bmatrix} x_{1t} & x_{2t} & \dots & x_{pt} \end{bmatrix}^T,$$

where an individual entry x_{jt} , for j = 1, 2, ..., p, of \mathbf{x}_t is modeled as

$$x_{jt} = \sum_{i=1}^{k} b_{ij} c_{it},$$
 (10)

and b_{ij} is the j^{th} entry of a p dimensional vector \mathbf{b}_i . Each c_{it} is the t^{th} entry of an n dimensional vector \mathbf{c}_i , and the c_{it} are samples of a time series. Equation (10) can be succinctly written in vector

form as

$$\mathbf{x}_{t} = \sum_{i=1}^{k} \mathbf{b}_{i} c_{it} = B \begin{bmatrix} c_{1t} \\ \vdots \\ c_{kt} \end{bmatrix}, \qquad (11)$$

where the $p \times k$ matrix B is defined as

$$B = \begin{bmatrix} \mathbf{b}_1 & \cdots & \mathbf{b}_k \end{bmatrix}.$$

We are given samples $\mathbf{x}_1, \ldots, \mathbf{x}_n$ corresponding to uniformly spaced time instances t_1, \ldots, t_n . In what follows, without loss of generality, we assume that $t_i = i$. Let X be the $p \times n$ matrix defined as

$$X = \begin{bmatrix} \mathbf{x}_1 & \cdots & \mathbf{x}_n \end{bmatrix}. \tag{12}$$

We define the $n \times k$ matrix C with columns $\mathbf{c}_1, \ldots, \mathbf{c}_k$ as

$$C^{T} = \left\{ \begin{bmatrix} c_{1t} \\ \vdots \\ c_{kt} \end{bmatrix} \right\}_{t=1}^{n}$$
(13)

Consequently, we have that

$$X = B C^T, (14)$$

where C^T is the "latent time series" matrix given by (13). Equation (14) reveals that the multivariate time series matrix X is a linear combination of rows of the latent time series matrix.

Suppose that for $i = 1, \ldots, k$,

$$\mathbf{q}_i = \frac{\mathbf{b}_i}{\|\mathbf{b}_i\|_2} \text{ and } \mathbf{s}_i = \frac{\mathbf{c}_i}{\|\mathbf{c}_i\|_2},$$
 (15)

and the matrices

$$Q = \begin{bmatrix} \mathbf{q}_1 & \cdots & \mathbf{q}_k \end{bmatrix}$$
 and $S = \begin{bmatrix} \mathbf{s}_1 & \cdots & \mathbf{s}_k \end{bmatrix}$. (16)

Then, from (14), and from the definition of Q and S, it can be shown that

$$X = Q D S^T \tag{17}$$

where, for $i = 1, \ldots, k$,

$$D = \text{diag}(..., \|\mathbf{b}_i\|_2 \cdot \|\mathbf{c}_i\|_2, ...).$$
(18)

We will define

$$d_i = \| \mathbf{b}_i \|_2 \cdot \| \mathbf{c}_i \|_2, \tag{19}$$

and assume that, without loss of generality, the d_i and hence the \mathbf{b}_i , \mathbf{c}_i , \mathbf{q}_i , and \mathbf{s}_i are ordered so that

$$d_1 \ge d_2 \ge \ldots \ge d_k > 0. \tag{20}$$

Note that by construction, in (17), the k columns of the matrices Q and S have unit norm. In what follows, we assume that Q and S have linearly independent columns, that $k \le p \le n - 1$, that the columns of S have zero mean, and that the columns of Q are canonically *non-random* and *non-orthogonal*. Our goal in what follows is to estimate the columns of the matrices Q and S.

2.1 Technical Assumptions

We will require the following set of technical assumptions on the data.

1. Assume that k is fixed, with

$$k \le \min\left\{p, n-1\right\} \tag{21a}$$

2. Assume that the q_i are linearly independent, so that $\sigma_1(Q)/\sigma_k(Q)$ is a finite quantity:

$$1 \le \frac{\sigma_1(Q)}{\sigma_k(Q)} < \infty. \tag{21b}$$

Here, $\sigma_i(Q)$ denotes the i^{th} singular value of Q. Essentially, the conditioning of the \mathbf{q}_i is independent of n and p. Moreover, the \mathbf{q}_i are canonically *non-random* and *non-orthogonal*.

3. Assume that

$$\lim_{n \to \infty} \frac{d_1}{d_k} \nrightarrow \infty,$$
(21c)

i.e., that the limit of the ratio is finite.

4. Assume that columns of S (the s_i) each have zero mean (the sum of each column is zero), and that they are linearly independent. Moreover, assume that there exists an $\alpha > 0$ such that

$$\max_{i,j} |S_{ij}| \le O\left(\frac{1}{n^{\alpha}}\right).$$
(21d)

I.e., the s_i are not too sparse.

2.2 Dynamic Mode Decomposition (DMD)

From (11), we see that the columns of X represent a multivariate time series. We first partition the matrix X into two $p \times n - 1$ matrices

$$X_{(0)} = \begin{bmatrix} \mathbf{x}_1 & \mathbf{x}_2 & \cdots & \mathbf{x}_{n-1} \end{bmatrix},$$
(22a)

and

$$X_{(1)} = \begin{bmatrix} \mathbf{x}_2 & \mathbf{x}_3 & \cdots & \mathbf{x}_n \end{bmatrix}.$$
(22b)

We then compute the $p \times p$ matrix \widehat{A} via the solution of the optimization problem

$$\widehat{A} = \underset{A \in \mathbb{R}^{p \times p}}{\operatorname{argmin}} \left\| X_{(1)} - A X_{(0)} \right\|_{F}.$$
(23)

The minimum norm solution to (23) is given by

$$\widehat{A} = X_{(1)} X_{(0)}^+, \tag{24}$$

where the superscript + denotes the Moore-Penrose pseudoinverse. Note that \widehat{A} will be a nonsymmetric matrix with a rank of at most k because X, from which $X_{(1)}$ and $X_{(0)}$ are derived, has rank k from the construction in (17). Let

$$\widehat{A} = \widehat{Q}\widehat{\Lambda}\widehat{Q}^+,\tag{25}$$

be its eigenvalue decomposition. In (25), $\widehat{\Lambda} = \text{diag}(\lambda_1, \ldots, \lambda_k)$ is a $k \times k$ diagonal matrix, where the λ_i , ordered as $|\lambda_1| \ge |\lambda_2| \ge \ldots \ge |\lambda_k| > 0$, are the, possibly complex, eigenvalues of \widehat{A} and \widehat{Q} is a $p \times k$ matrix of, generically non-orthogonal, unit-norm eigenvectors, denoted by $\widehat{\mathbf{q}}_i$.

In what follows, we will refer to the computation of (24) and the subsequent decomposition (25) as the DMD algorithm.

3. Performance Guarantee

We now establish a recovery condition for the setting where the setting where c_i in (13) are deterministic. To that end, for S as in (17), a central object that governs when we are able to successfully recover Q is the $k \times k$ lag-1 covariance matrix L defined as

$$L_{ij} = \sum_{l=1}^{n} S_{i,l} S_{j,[l+1] \mod n}.$$
(26)

Note that we can succinctly express L as $L = S^T(PS)$ where P is the matrix formed by taking the $n \times n$ identity matrix and circularly right shifting the columns by one. We are now ready to state the DMD recovery condition.

Remark 1 In the following result and in all subsequent results, there is an ambiguity or mismatch between the ordering of the \mathbf{q}_i , \mathbf{s}_i , d_i , and L_{ii} with that of the $\hat{\mathbf{q}}_j$ and λ_j . Formally, there exists a permutation $\sigma(i)$ that reorders the $\hat{\mathbf{q}}_j$ and λ_j to correspond to the \mathbf{q}_i and other quantities, such that the error is minimal. In the statement of our results, without loss of generality, we will assume that $\sigma(i) = i$, i.e., that it is the identity permutation.

Theorem 2 For X as in (17) and L defined as in (26), suppose that the conditions in (21) hold. Further suppose that

$$\lim_{n \to \infty} |L_{ii}| \nrightarrow 0. \tag{27a}$$

Moreover, assume that for $i \neq j$ *we have that*

$$|L_{ij}| \le O(f(n)) \text{ and } \left|\mathbf{s}_i^T \mathbf{s}_j\right| \le O(f(n))$$
 (27b)

for some f(n) such that

$$\lim_{n \to \infty} f(n) = 0.$$
 (27c)

Let

$$p_i = sign\left(\widehat{\mathbf{q}}_i^T \, \mathbf{q}_i\right). \tag{28a}$$

a) Then, we have that

$$\sum_{i=1}^{k} \|\widehat{\mathbf{q}}_{i} - p_{i} \,\mathbf{q}_{i}\|_{2}^{2} \leq O\left(\left[\frac{d_{1}}{d_{k}}\right]^{2} \cdot \frac{k^{7}}{\delta_{L}^{2}} \cdot \left[f^{2}(n) + n^{-2\alpha}\right]\right),\tag{29a}$$

where δ_L is given by

$$\delta_L = \min_{i \neq j} |L_{ii} - L_{jj}|.$$
(29b)

b) Moreover, for each L_{ii} , we have that

$$\left|L_{ii} - \lambda_i\right|^2 \le O\left(\left[\frac{d_1}{d_k}\right]^2 \cdot k^6 \cdot \left[f^2(n) + n^{-2\alpha}\right]\right).$$
(29c)

3.1 Application of Theorem 2: DMD Unmixes Multivariate Mixed Fourier Series

Consider the setting where c_{it} in (10) is modeled as

$$c_{it} = \cos\left(\omega_i t + \phi_i\right). \tag{30}$$

The x_{it} is thus a linear mixture of Fourier series. This model frequently comes up in many applications such as the eigenwalker model for human motion: Troje (2002a, Equations (1) and (2)), Troje (2002b) and Unuma et al. (1995, Equations (1) and (2)).

This model fits into the framework of Theorem 2 via an application of Corollary 3 below. This implies the the DMD modes will correctly correspond to the non-orthogonal mixing modes. Using the SVD in this setting would recover orthogonal modes that would be linear combinations of the latent non-orthogonal dynamic modes.

Corollary 3 (Mixtures of Cosines) Assume that the c_i are given by (30). Then we have that

$$\sum_{i=1}^{k} \|\widehat{\mathbf{q}}_{i} - p_{i} \, \mathbf{q}_{i}\|_{2}^{2} \le O\left(\left[\frac{d_{1}}{d_{k}}\right]^{2} \cdot \frac{k^{7}}{\delta_{L}^{4}} \cdot \frac{1}{n}\right),\tag{31a}$$

where

$$\delta_L = \min_{i \neq j} \left| \cos \omega_i - \cos \omega_j \right|, \tag{31b}$$

and that for each ω_i , we have that

$$|\cos \omega_i - \lambda_i|^2 \le O\left(\left[\frac{d_1}{d_k}\right]^2 \cdot \frac{k^6}{n}\right).$$
 (31c)

Corollary 3 explains why DMD successfully unmixes the eigenwalker data in Figure 2. In that setting, PCA/SVD does not succeed because it returns an orthogonal matix as an estimate of the non-orthogonal mixing matrix. The ability of DMD to reliably unmix non-orthogonally mixed multivariate Fourier series, and the fact that the eigenvalues are cosines of the frequencies, provides some context for the statement that DMD is a spectral algorithm where the eigen-spectra reveal information on Fourier spectra (Rowley et al., 2009).

3.2 An Extension of Theorem 2: Stationary, Ergodic Time Series

We now consider the setting where c_{it} are elements of a stationary, ergodic time series and the c_i , thus formed. Consider the matrix

$$\mathbb{E} L_{ij} = \sum_{l=1}^{n} \mathbb{E} \left[S_{i,l} S_{j,[l+1] \mod n} \right].$$
(32)

When $\mathbb{E} L$ is diagonal, then DMD asymptotically unmixes the time series, as expressed in the Theorem below. We will require the assumptions from (21), with the following updates:

1. Assume that the \mathbf{b}_i , \mathbf{c}_i , \mathbf{q}_i , and \mathbf{s}_i are ordered so that

$$\mathbb{E} d_1 \ge \mathbb{E} d_2 \ge \ldots \ge \mathbb{E} d_k > 0, \tag{33a}$$

where

$$\mathbb{E} d_i = \| \mathbf{b}_i \|_2 \cdot \mathbb{E} \| \mathbf{c}_i \|_2.$$
(33b)

2. Assume that

$$\lim_{n \to \infty} \frac{\mathbb{E} \, d_1}{\mathbb{E} \, d_k} \nrightarrow \infty, \tag{33c}$$

i.e., that the limit of the ratio is finite.

Theorem 4 (Stationary, Ergodic Time Series) Let the \mathbf{c}_i be as described above, and let $\mathbb{E} L$ be as defined in (32). Assume that $\mathbb{E} L_{ii} \neq 0$, $\mathbb{E} L_{ij} = 0$, and $\mathbb{E} \mathbf{s}_i^T \mathbf{s}_j = 0$. Suppose that the conditions in (33) hold, in addition to conditions (1, 2, 4) from (21).

a) For some $\epsilon > 0$ and $r \ge 4$, we have that

$$f(n) \le o\left((\log n)^{2/r} (\log \log n)^{(1+\epsilon)2/r} n^{-1/2}\right).$$
 (34a)

Then for $i \neq j$,

$$|L_{ij}| \le O(f(n)) \text{ and } |\mathbf{s}_i^T \mathbf{s}_j| \le O(f(n))$$
 (34b)

with probability at least

$$1 - O\left(\left[\log n \left(\log \log n\right)^{1+\epsilon}\right]^{-1}\right).$$
(34c)

b) Then we have that

$$|d_i - \mathbb{E} d_i| \le f(n)[1 + o(1)]$$
 for $i = 1, \dots, k$,

with probability at least (34c).

c) For p_i given by (28a), we have that

$$\sum_{i=1}^{k} \|\widehat{\mathbf{q}}_{i} - p_{i} \, \mathbf{q}_{i}\|_{2}^{2} \leq O\left(\left[\frac{\mathbb{E} \, d_{1}}{\mathbb{E} \, d_{k}}\right]^{2} \cdot \frac{k^{7}}{\delta_{L}^{2}} \cdot \left[f^{2}(n) + n^{-2\alpha}\right]\right),\tag{34d}$$

where δ_L is given by

$$\delta_L = \min_{i \neq j} \left| \mathbb{E} L_{ii} - \mathbb{E} L_{jj} \right|, \qquad (34e)$$

with probability at least (34c).

d) Moreover, for each $\mathbb{E} L_{ii}$, we have that

$$\left|\mathbb{E}L_{ii} - \lambda_i\right|^2 \le O\left(\left[\frac{\mathbb{E}d_1}{\mathbb{E}d_k}\right]^2 \cdot k^6 \cdot \left[f^2(n) + n^{-2\alpha}\right]\right),\tag{34f}$$

with probability (34c).

If the c_i are samples from a stationary, ergodic ARMA process, we may simplify the results of Theorem 4 slightly.

Corollary 5 (ARMA Processes) Assume that the c_i are samples from an ARMA process. Then (34a) may be replaced with

$$f(n) \le o\left((\log \log n/n)^{1/2} \right). \tag{35}$$

The iterated logarithmic rate in our error bounds and accompanying probability, are consequences of the classical time series results in Hong-Zhi et al. (1982). Here, we have stated a result that is similar in spirit to that for SOBI, given in Miettinen et al. (2016). Our result says that time series s_i that are uncorrelated at lags 1 and 0 can be unmixed, provided that they are not sparse. The result for SOBI requires uncorrelatedness at all integral lags, and states an asymptotic distributional result; our result relies on looser assumptions, and is a finite sample guarantee. It should be noted that at the expense of using a single lag, our result is slightly weaker than the $1/\sqrt{n}$ convergence described in Miettinen et al. (2016, Theorem 1).

4. *τ***-DMD**

We have previously described and analyzed the DMD algorithm at a lag of 1. That is, we let $X_{(0)}$ and $X_{(1)}$ differ by one time-step. The proof of Theorem (2) reveals that DMD, in this formulation, unmixes signals that are uncorrelated at a lag of one time-step, but have non-vanishing autocorrelations at this lag. However, we may easily imagine and construct signals that have non-vanishing autocorrelations or autocorrelation functions that do not peak at a lag of 1, or signals that are uncorrelated at later lags. This is the basis for τ -DMD which we describe next.

From (11), we recall that the columns of X represent a multivariate time series. We first partition the matrix X into two $p \times n - \tau$ matrices:

$$X_{(0)}^{\tau} = \begin{bmatrix} \mathbf{x}_1 & \mathbf{x}_2 & \cdots & \mathbf{x}_{n-\tau} \end{bmatrix},$$
(36a)

and

$$X_{(1)}^{\tau} = \begin{bmatrix} \mathbf{x}_{1+\tau} & \mathbf{x}_{2+\tau} & \cdots & \mathbf{x}_n \end{bmatrix}.$$
(36b)

We then compute the $p \times p$ matrix $\widehat{A}(\tau)$ via the solution of the optimization problem

$$\widehat{A}_{\tau} = \underset{A \in \mathbb{R}^{p \times p}}{\operatorname{argmin}} \left\| X_{(1)}^{\tau} - A X_{(0)}^{\tau} \right\|_{F}.$$
(37)

The minimum norm solution to (37) is given by

$$\widehat{A}_{\tau} = X_{(1)}^{\tau} \left(X_{(0)}^{\tau} \right)^{+}.$$
(38)

Note that \widehat{A} will be a non-symmetric matrix with a rank of at most k because X, from which $X_{(1)}$ and $X_{(0)}$ are derived, has rank k from the construction in (17). Once again, let

$$\widehat{A}_{\tau} = \widehat{Q}\widehat{\Lambda}\widehat{Q}^+,\tag{39}$$

be its eigenvalue decomposition. In (55), $\widehat{\Lambda} = \text{diag}(\lambda_1, \ldots, \lambda_k)$ is a $k \times k$ diagonal matrix, where $|\lambda_1| \ge |\lambda_2| \ge \ldots \ge |\lambda_k| \ge 0$ are the (possibly complex) eigenvalues of \widehat{A}_{τ} and \widehat{Q} is a $p \times k$ matrix of, generically non-orthogonal, unit-norm eigenvectors that are denoted by $\widehat{\mathbf{q}}_i$.

In what follows, we will refer to the computation of (38) and the subsequent decomposition (55) as the τ -lag DMD algorithm.

Similarly to the standard DMD algorithm, our τ -lag DMD algorithm depends on a lag- τ cross covariance matrix. Let the $k \times k$ lag- τ covariance matrix L_{τ} defined as

$$[L_{\tau}]_{ij} = \sum_{l=1}^{n} S_{i,l} S_{j,[l+\tau] \mod n}.$$
(40)

Note that we can succinctly express L_{τ} as $L_{\tau} = S^T(P^{\tau}S)$ where P is the matrix formed by taking the $n \times n$ identity matrix and circularly right shifting the columns by one. After defining the following updates to the assumptions in (21, we are ready to state the DMD recovery condition.

1. Assume that k is fixed, with

$$k \le \min\left\{p, n - \tau\right\} \tag{41a}$$

2. Assume that

$$\tau n^{-2\alpha} \not\rightarrow \infty$$
 (41b)

and $n - \tau \approx n$ for large n. I.e., τ is small relative to n.

Theorem 6 (τ -lag DMD) For X as in (17) and L_{τ} defined as in (40), suppose that the conditions in (41) hold along with conditions (2, 3, 4) from (21). Further suppose that

$$\lim_{n \to \infty} |[L_{\tau}]_{ii}| \nrightarrow 0.$$
(42a)

Moreover, assume that for $i \neq j$ *we have that*

$$|[L_{\tau}]_{ij}| \le O(f(n)) \text{ and } |\mathbf{s}_i^T \mathbf{s}_j| \le O(f(n))$$
 (42b)

for some f(n) such that

$$\lim_{n \to \infty} f(n) = 0. \tag{42c}$$

a) Then, assuming that p_i is given by (28a), we have that

$$\sum_{i=1}^{k} \|\widehat{\mathbf{q}}_{i} - p_{i} \, \mathbf{q}_{i}\|_{2}^{2} \leq O\left(\left[\frac{d_{1}}{d_{k}}\right]^{2} \cdot \frac{k^{7}}{\delta_{L}^{2}} \cdot \left[f^{2}(n) + \tau n^{-2\alpha}\right]\right),\tag{43a}$$

where δ_L is given by

$$\delta_L = \min_{i \neq j} |[L_\tau]_{ii} - [L_\tau]_{ii}|.$$
(43b)

b) Moreover, for each $[L_{\tau}]_{ii}$, we have that

$$\left| \left[L_{\tau} \right]_{ii} - \lambda_i \right|^2 \le O\left(\left[\frac{d_1}{d_k} \right]^2 \cdot k^6 \cdot \left[f^2(n) + \tau n^{-2\alpha} \right] \right).$$
(43c)

4.1 Extensions of Theorem 6: Stationary, Ergodic Time Series

In Theorem 4, we provided a result for DMD applied to a stationary, ergodic time series. This result generalizes very simply to higher lags. Once again, we must define the expectation of the lag matrix:

$$\mathbb{E}\left[L_{\tau}\right]_{ij} = \sum_{l=1}^{n} \mathbb{E}\left[S_{i,l}S_{j,[l+\tau] \bmod n}\right].$$
(44)

Theorem 7 (Stationary, Ergodic Time Series at Lag τ) Suppose that the conditions in (33) hold, in addition to conditions (2, 4) from (21). Moreover, let τ satisfy the conditions in (41) in addition to

$$1 \le \tau \le n^{\frac{r}{2(r-2)}},\tag{45a}$$

for some value of $r \geq 4$.

Let the \mathbf{c}_i be as described above, and let $\mathbb{E} L(\tau)$ be as defined in (44). Assume that $\mathbb{E} [L_{\tau}]_{ii} \neq 0$, $\mathbb{E} [L_{\tau}]_{ij} = 0$, and $\mathbb{E} \mathbf{s}_i^T \mathbf{s}_j = 0$. Then, we have that

a) For some $\epsilon > 0$ and $r \ge 4$, we have that

$$f(n) \le o\left((\log n)^{2/r} (\log \log n)^{(1+\epsilon)2/r} n^{-1/2}\right).$$
 (45b)

Then,

$$\left| \left[L_{\tau} \right]_{ij} \right| \le O(f(n)) \text{ and } \left| \mathbf{s}_{i}^{T} \mathbf{s}_{j} \right| \le O(f(n))$$

$$(45c)$$

with probability at least

$$1 - O\left(\left[\log n \left(\log \log n\right)^{1+\epsilon}\right]^{-1}\right).$$
(45d)

b) Then we have that

$$|d_i - \mathbb{E} d_i| \le f(n)[1 + o(1)]$$
 for $i = 1, ..., k$,

with probability (45d).

c) For p_i given by (28a), we have that

$$\sum_{i=1}^{k} \|\widehat{\mathbf{q}}_{i} - p_{i} \,\mathbf{q}_{i}\|_{2}^{2} \leq O\left(\left[\frac{\mathbb{E}\,d_{1}}{\mathbb{E}\,d_{k}}\right]^{2} \cdot \frac{k^{7}}{\delta_{L}^{2}} \cdot \left[f^{2}(n) + \tau n^{-2\alpha}\right]\right),\tag{45e}$$

where δ_L is given by

$$\delta_L = \min_{i \neq j} \left| \mathbb{E} \left[L_\tau \right]_{ii} - \left[L_\tau \right]_{jj} \right|, \tag{45f}$$

with probability (45d).

d) Moreover, for each $\mathbb{E} L_{ii}(\tau)$, we have that

$$|\mathbb{E} [L_{\tau}]_{ii} - \lambda_i|^2 \le O\left(\left[\frac{\mathbb{E} d_1}{\mathbb{E} d_k}\right]^2 \cdot k^6 \cdot \left[f^2(n) + \tau n^{-2\alpha}\right]\right),\tag{45g}$$

with probability (45d).

If the c_i are samples from a stationary, ergodic ARMA process, we may simplify the results of Theorem 7 slightly.

Corollary 8 (ARMA Processes at Lag τ) Assume that the c_i are samples from an ARMA process. Then (45a) may be replaced with

$$1 \le \tau \le \left[\log n\right]^a,\tag{46}$$

for some a > 0, and (45b) may be replaced with

$$f(n) \le o\left((\log \log n/n)^{1/2} \right). \tag{47}$$

These results for stationary time series can be thought of as a finite-sample analogue of the SOBI results given in Miettinen et al. (2016). Our assumptions are similar, in that we also assume that the latent time series s_i have a diagonal autocorrelation $\mathbb{E} L_i$ for i = 0 and τ . We differ here in that we allow for $p \neq k$, but require non-sparsity of the s_i , as well as requiring only two lags at which the time series are uncorrelated. As before, at the expense of using a single lag, our result is slightly weaker than the $1/\sqrt{n}$ convergence described in Miettinen et al. (2016, Theorem 1).

5. Estimating the temporal behavior: S

We now establish a recovery condition for deterministic s_i .

Theorem 9 (Extending the bounds to *S*) Assume that the conditions of Theorem 6 hold for a lag τ with a bound $\epsilon_{d,v}^2$ for the squared estimation error of the \mathbf{q}_j . Moreover, assume that

$$kd_1^2\epsilon_{d,v}^2 < d_k^2$$

Then, given an estimate of the top k left eigenvectors of \widehat{A} , denoted by the rows of the matrix $\widehat{Q^+}$, let \widehat{S} be formed by normalizing the columns of $(\widehat{Q^+}X)^T$. The columns of \widehat{S} are denoted by \widehat{s}_i , and let

$$p_i = sign\left(\mathbf{s}_i^T \, \widehat{\mathbf{s}}_i\right)$$

Then, we have that

$$\sum_{i=1}^{k} \|\widehat{\mathbf{s}}_{i} - p_{i} \, \mathbf{s}_{i}\|_{2}^{2} \le O\left(k \left[\frac{d_{1}}{d_{k}}\right]^{2} \epsilon_{d,v}^{2}\right).$$

$$(48)$$

This result translates the results for the mixing matrix Q to the estimation of the signals S. For the practitioner intending to estimate the latent *signals* instead of the mixing matrix, this final result has a greater utility.

5.1 Applications of Theorem 9: Cosines

As we did for Theorem 2, we may restate Theorem 9 for the cosine model.

Corollary 10 (Cosines) Assume that the c_i are given by (30). Then we have that

$$\sum_{i=1}^{k} \|\widehat{\mathbf{s}}_{i} - p_{i} \, \mathbf{s}_{i}\|_{2}^{2} \le O\left(\left[\frac{d_{1}}{d_{k}}\right]^{4} \cdot \frac{k^{8}}{\delta_{L}^{4}} \cdot \frac{1}{n}\right),\tag{49a}$$

where

$$\delta_L = \min_{i \neq j} \left| \cos \omega_i - \cos \omega_j \right|. \tag{49b}$$

6. Missing Data Analysis

We now consider the randomly missing data setting. We assume that the data is modeled as

$$\tilde{X} = X \odot M = (QDS^T) \odot M, \tag{50}$$

where M is a masking matrix, whose entries are drawn uniformly at random:

$$M_{i,j} = \begin{cases} 1 & \text{with probability } q, \\ 0 & \text{with probability } 1 - q. \end{cases}$$
(51)

The notation \odot represents the Hadamard or element-wise matrix product.

6.1 The tSVD-DMD algorithm

A natural, and perhaps the simplest, choice to 'fill-in' the missing entries in \tilde{X} is to use a low-rank approximation, also known as a truncated SVD (Davenport and Romberg, 2016; Eckart and Young, 1936). That is, given \tilde{X} , we compute the SVD

$$\widetilde{X} = \widehat{U}\widehat{\Sigma}\widehat{V}^T,$$

and then the rank-k truncation

$$\widehat{X}_k = \sum_{i=1}^k \widehat{\sigma}_i \widehat{\mathbf{u}}_i \widehat{\mathbf{v}}_k^T, \tag{52}$$

where the columns of \widehat{U} and \widehat{V} are the $\widehat{\mathbf{u}}_i$ and $\widehat{\mathbf{v}}_i$, respectively, and the $\widehat{\sigma}_i$ are the non-zero entries of $\widehat{\Sigma}$. In what follows, \mathbf{u}_i , \mathbf{v}_i , and σ_i will denote the singular vectors and values of X. We assume that the number of sources k is known apriori.

After 'filling-in' the missing entries of \widetilde{X} and computing \widehat{X}_k , we may apply the τ -DMD algorithm to \widehat{X}_k . If \widehat{X}_k has columns

$$\widehat{X}_{k} = \begin{bmatrix} \widehat{\mathbf{x}}_{1} & \widehat{\mathbf{x}}_{2} & \cdots & \widehat{\mathbf{x}}_{n} \end{bmatrix},$$

$$\widehat{X}_{(0)}^{\tau} = \begin{bmatrix} \widehat{\mathbf{x}}_{1} & \widehat{\mathbf{x}}_{2} & \cdots & \widehat{\mathbf{x}}_{n-\tau} \end{bmatrix},$$
(53a)

and

we may define

$$\widehat{X}_{(1)}^{\tau} = \begin{bmatrix} \widehat{\mathbf{x}}_{1+\tau} & \widehat{\mathbf{x}}_{2+\tau} & \cdots & \widehat{\mathbf{x}}_n \end{bmatrix}.$$
(53b)

We have dropped the k-dependence for clarity. Then, we may define

$$\widetilde{A}_{\tau} = \widehat{X}_{(1)}^{\tau} \left(\widehat{X}_{(0)}^{\tau} \right)^{+},$$
(54)

and take an eigenvalue decomposition:

$$\widetilde{A}_{\tau} = \widehat{Q}\widehat{\Lambda}\widehat{Q}^+.$$
(55)

For the sake of naming consistency, we will refer to this procedure as the tSVD-DMD algorithm.

6.2 Assumptions

We now provide a DMD recovery performance guarantee. Before stating the result, we require some definitions and further conditions. In addition to the previous assumptions about S, the d_i , the relative values of k, n, p, and τ , and the linear independence of the \mathbf{q}_i , we require the following conditions that augment (21). For clarity and conciseness in what follows, we define the constant

$$\gamma = \frac{n^{2\alpha} p^{2\beta}}{d_1^2 k^2},\tag{56a}$$

and the quantities

$$g(n, p, k, q) = O\left(\sqrt[4]{q(1-q)}d_1k \times \max\left\{n^{1/4-\alpha}p^{1/4-\beta}, n^{-\alpha}, p^{-\beta}\right\}\right),$$
(56b)

$$\delta_{\sigma,q} = \min_{i=1,2,\dots,k-1} \left\{ q\sigma_k, q^2 \sigma_k^2, q^2 \sigma_i (\sigma_i - \sigma_{i+1}), q (\sigma_i - \sigma_{i+1}) \right\},$$
(56c)

and

$$\delta_{\sigma} = \min_{i=1,2,\dots,k-1} \left\{ \sigma_k, \sigma_k^2, \sigma_i(\sigma_i - \sigma_{i+1}), \sigma_i - \sigma_{i+1} \right\}.$$
(56d)

The quantity g(n, p, k, q) comes from bounding the size of $(\tilde{X} - \mathbb{E} \tilde{X})$, motivated by Nadakuditi (2014). The quantities δ_{σ} and $\delta_{\sigma,q}$ come from applications of the results in O'Rourke et al. (2018, Corollary 20, Theorem 23). The details of how these quantities arise and are used are deferred to the proof of Theorem 11, given in Appendix F.

Then, we require:

1. Assume that there is a $\beta > 0$ such that

$$\max_{1 \le i \le p, 1 \le j \le k} |Q_{i,j}| = O\left(p^{-\beta}\right).$$
(57a)

2. Assume that as p and n grow,

$$\frac{1}{\delta_{\sigma,q}}, \frac{q\sigma_1}{\delta_{\sigma,q}}, \frac{1}{\gamma\delta_{\sigma,q}} \nrightarrow \infty.$$
(57b)

3. Assume that

$$\lim_{p,n \to \infty} d_1 \cdot \max\left\{ n^{1/4-\alpha} p^{1/4-\beta}, n^{-\alpha}, p^{-\beta} \right\} = 0,$$
(57c)

but that

$$\lim_{p,n\to\infty} g(n,p,k,q)^2 \gamma \neq 0.$$
(57d)

Condition (57a), along with the analogous condition for the s_i given in (21d), corresponds to the low coherence condition in the matrix completion literature (Davenport and Romberg, 2016, Section 5.2). I.e., we require that the data matrix is sufficiently dense. Moreover, (57c) and (57d) imply that the s_i and q_i have values of α and β that are at least 1/4. For example, if we generate a matrix Q by uniformly drawing k vectors from the sphere in \mathbb{R}^p and setting these as the columns, and let S be comprised of cosines as in (30), we would anticipate that $\alpha = \beta = 1/2$.

Given these assumptions, if we apply the tSVD-DMD algorithm to X, we have the following result for the estimation of the eigenvectors \mathbf{q}_j and eigenvalues λ_i .

6.3 Main result

Theorem 11 (Missing Data Recovery Guarantee) Let the assumptions of Theorem 7 hold, with a bound $\epsilon_{d,v}^2$ for the squared estimation error of the \mathbf{q}_i and a bound $\epsilon_{d,e}^2$ for the squared error for the individual eigenvalues. Let the conditions in (57) hold, let a > 1, and let $c_0 > 0$ be some universal constant.

a) Then, if $L(\tau)$ is defined in (40), δ_L is defined in (43b), and p_i is defined in (28a),

$$\sum_{i=1}^{k} \|\widehat{\mathbf{q}}_{i} - p_{i} \,\mathbf{q}_{i}\|_{2}^{2} \leq O\left(\frac{\tau}{q^{2}} a^{2} \left(g(n, p, k, q)\right)^{2} \frac{\sigma_{1}^{2}}{\delta_{\sigma}^{2}} \frac{k^{8}}{\delta_{L}^{2}} + \epsilon_{d, v}^{2}\right),\tag{58}$$

with probability at least

$$1 - O\left(k^2 \cdot 81^k \exp\left(-\left(1 - \frac{1}{a}\right)^2 c_0 \gamma \frac{\tau \left(g(n, p, k, q)\right)^2}{16}\right)\right) - O\left(k^2 \cdot 9^k \exp\left(-c_0 \gamma \frac{\delta_{\sigma, q}}{64}\right)\right).$$
(59)

b) For each $L_{ii}(\tau)$, we have that

$$|L_{ii}(\tau) - \lambda_i|^2 \le O\left(\frac{\tau}{q^2} a^2 \left(g(n, p, k, q)\right)^2 \frac{\sigma_1^2}{\delta_\sigma^2} k^7 + \epsilon_{d, e}^2\right),\tag{60}$$

with probability at least (59).

Note that Theorem 11 indicates that the dependence of the squared estimation error on q is $O(q^{-3/2})$ for q close to 0. Moreover, for data such that d_1 , σ_1 , δ_{σ} and δ_L are not changing with n; Q has dense, linearly independent columns; and such that k and p are fixed, the right-hand sides of (58) and (60) behave like

$$O\left(q^{-3/2}n^{1/2-2\alpha}\right)$$

with probability at least

$$1 - O\left(\exp\left(-c_1\sqrt{n}\right)\right) - O\left(\exp\left(-c_2nq\right)\right),$$

for some constants c_1 and c_2 . Indeed, if the c_i are cosines, given by (30), we have that $\alpha = 1/2$, so that we have a rate of

$$O\left(q^{-3/2}n^{-1/2}\right).$$

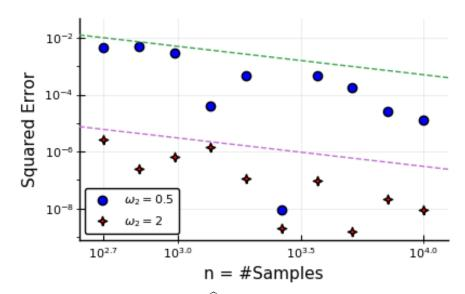
7. Numerical simulations

In this section, we provide numerical verifications of the theorems we have presented. There are two main objects of interest: the error in estimating the eigenvectors \mathbf{q}_i , and the error in estimating the eigenvalues λ_i . In the deterministic, fully observed setting, the error in estimating \mathbf{s}_i is also of interest. In what follows, unless otherwise noted, we fix p = 100 and k = 2, and vary n. We fix the mode magnitudes at $d_1 = d_2 = 1$. We also generate dense, non-orthogonal \mathbf{q}_i by sampling from the sphere in \mathbb{R}^p . Equivalently, we sample from the multivariate normal distribution $\mathcal{N}(\mathbf{0}_p, \mathbf{I}_p)$ and normalize the resulting vector to have unit ℓ_2 norm.

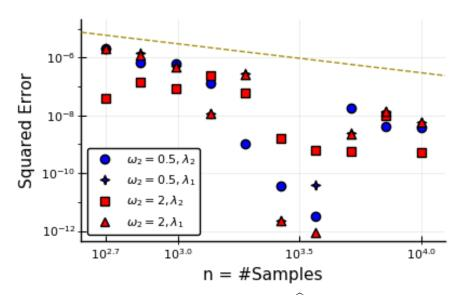
We first verify the deterministic error bounds for the cosine model with the DMD algorithm: i.e., Theorem 2 and Corollary 3, as well as Theorem 9 and Corollary 10. These verifications are presented in Figure (3). We let the columns of C be equal to $\mathbf{c}_{i,t} = \cos(\omega_i t)$. We consider two sets of frequencies: $\omega_1 = 0.25$ and $\omega_2 = 0.5$, as well as $\omega_1 = 0.25$ and $\omega_2 = 2$. We see that as expected, the squared estimation errors for the eigenvalues λ_i , eigenvectors \mathbf{q}_i , and the \mathbf{s}_i are bounded by O(1/n). Moreover, the role of δ_L (defined in (31b)) is visible, as $\omega_2 = 2$ leads to a lower error relative to $\omega_2 = 0.5$ when estimating the \mathbf{q}_i and \mathbf{s}_i . As expected, the non-zero eigenvalues are equal to $\cos \omega_i$.

We next consider the τ -DMD algorithn, and verify Theorems 4, 6, and 7, as well as Corollaries 5 and 8. We generate the columns of C as independent, length n realizations of AR(2) processes. That is, \mathbf{c}_1 is a realization of an AR(2) process with parameters (0.2, 0.7), and \mathbf{c}_2 is also a realization of an AR(2) process with parameters (0.3, 0.5). We compare operating at lags $\tau = 1$ and $\tau = 2$, and average over 200 realizations. Our results appear in Figure (4). Note that for a given lag, the non-zero eigenvalues are expected to equal the autocorrelation of the \mathbf{c}_i at that lag; invoking the role of δ_L once again, we observe that the \mathbf{q}_i are better estimated at a lag of $\tau = 2$, as the lag-2 autocorrelations are higher and more separated than the lag-1 values. As expected, the squared estimation errors are bounded by $O(\log \log n/n)$.

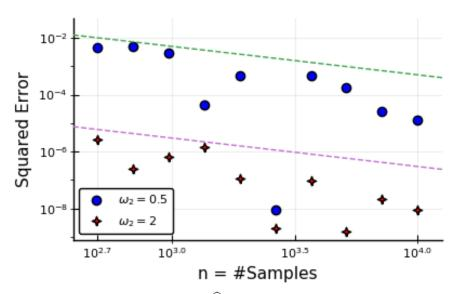
Finally, we consider the tSVD-DMD algorithm in the presence of missing data, and verify Theorem 11. Here, we fix p = 500 and let $d_1 = 2$ and $d_2 = 1$. We let the columns of C be equal to $\mathbf{c}_{i,t} = \cos(\omega_i t)$, for $\omega_1 = 0.25$ and $\omega_2 = 2.0$. Our results are averaged over 200 trials. We consider the effects of varying the entry-wise observation probability q (for $n = 10^4$) in Figure (5), and the effects of varying n (for q = 0.1) in Figure (6). As expected, we see that the squared estimation error decays like $O(1/\sqrt{n})$ for fixed q and like $O(q^{-3/2})$ for fixed n when using the truncated SVD as a preprocessing step. Note that the error of DMD without the SVD is orders of magnitude larger than it is with the SVD.



(a) The squared estimation error of \hat{Q} as in (31a). We plot lines above the samples indicating that the error is bounded by O(1/n). Note that as ω_1 is fixed, $\omega_2 = 2$ leads to a lower error relative to $\omega_2 = 0.5$, due to the greater separation of the frequencies: the error is proportional to $\frac{1}{|\omega_1 - \omega_2|}$.

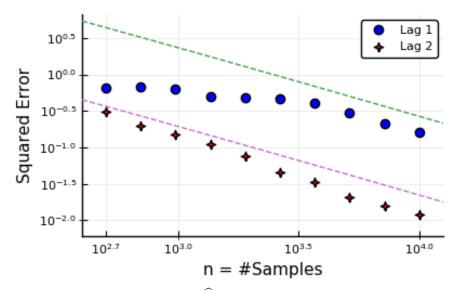


(b) The squared estimation error of the eigenvalues $\hat{\lambda}_i$ as in (29c). We plot lines above the samples indicating that the error is bounded by O(1/n).

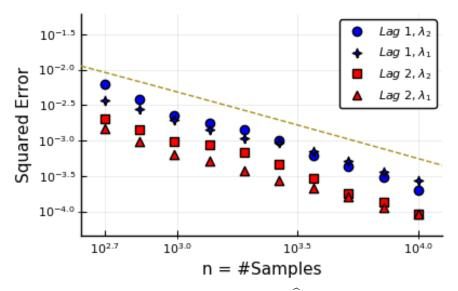


(c) The squared estimation error of \widehat{S} as in (48). We also plot lines above the samples indicating that the error is bounded by O(1/n). Note that $\omega_2 = 2$ leads to a lower error relative to $\omega_2 = 0.5$, due to the greater separation of the frequencies: the error is proportional to $\frac{1}{|\omega_1 - \omega_2|}$.

Figure 3: Here, we verify Theorem 2 and Corollary 3, as well as Theorem 9 and Corollary 10. We simulate from model (11) with a rank 2 cosine signal, first using $\omega_1 = 0.25$ and $\omega_2 = 0.5$, and second using $\omega_2 = 2$. We fix p = 100 and use a non-orthogonal Q.



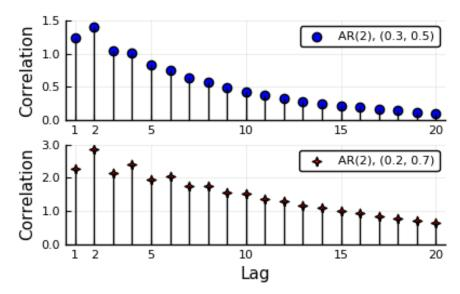
(a) The squared estimation error of \widehat{Q} as in (45e). We plot lines above the samples indicating that the error is bounded by $O(\log \log n/n)$. The lag-2 DMD algorithm leads to a lower loss, as expected, since the autocorrelations at lag-2 are higher than that at lag-1 for both signals, and the difference is also higher at a lag of 2 than at a lag of 1.



(b) The squared estimation error of the eigenvalues $\hat{\lambda}_i$ as in (45g). We plot lines above the samples indicating that the error is bounded by $O(\log \log n/n)$.

7.1 Comparison with SOBI

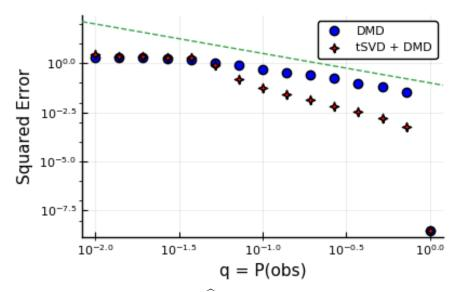
We end this section with a comparison of DMD with the SOBI method for source separation (Miettinen et al., 2016). Once again we simulate from model (11) with a rank k = 2 cosine signal, using $\omega_1 = 0.25$ and $\omega_2 = 2$. We fix p = 500, use a Q with non-orthogonal columns, and $d_1 = 2$ and



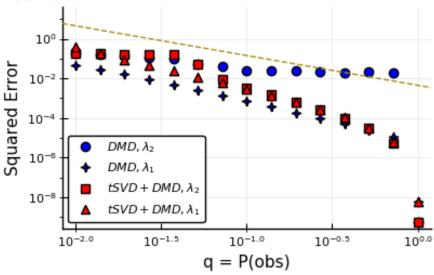
(c) The autocorrelation function of the processes in C. Note that the autocorrelation at lag-2 is higher than that at lag-1 for both signals.

Figure 4: Here, we verify Theorems 4, 6, and 7, as well as Corollaries 5 and 8. We simulate from model (11) with a rank 2 signal. The signals in C are drawn as realizations from AR(2) processes, the first with parameters [0.3, 0.5] and the second with parameters [0.2, 0.7]. We fix p = 100 and use a non-orthogonal Q.

 $d_2 = 1$. We use a lag of 1 for the SOBI algorithm. We present these results in Figure 7, where we observe that DMD outperforms SOBI.

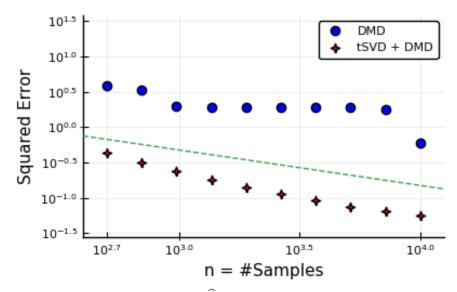


(a) The squared estimation error of \hat{Q} as in (58). We plot lines above the samples indicating that the error from the rank-2 tSVD + DMD algorithm is bounded by $O(1/q^{3/2})$.

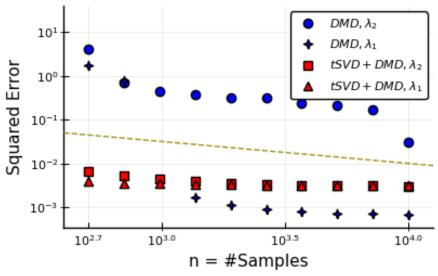


(b) The squared estimation error of the eigenvalues $\hat{\lambda}_i$ as in (60). We plot lines above the samples indicating that the error from the rank-2 tSVD + DMD algorithm is bounded by $O(1/q^{3/2})$.

Figure 5: Here, we verify Theorem 11. We fix the sample size $n = 10^4$, and vary the observation probability. We simulate from model (11) with a rank 2 cosine signal, using $\omega_1 = 0.25$ and $\omega_2 = 2$. We fix p = 500 and use a non-orthogonal Q. We fix $d_1 = 2$ and $d_2 = 1$. We plot the error for the rank-2 truncated SVD (tSVD) followed by DMD, and for just DMD. The results show that the truncated SVD offers a tangible benefit over vanilla DMD.

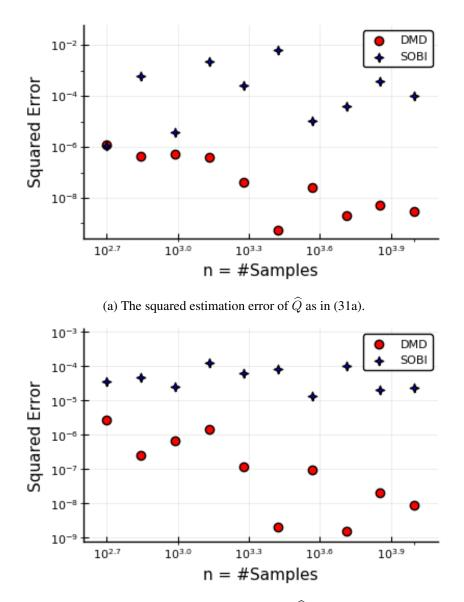


(a) The squared estimation error of \hat{Q} as in (58). We plot lines above the samples indicating that the error from the rank-2 tSVD + DMD algorithm is bounded by $O(1/\sqrt{n})$.



(b) The squared estimation error of the eigenvalues $\hat{\lambda}_i$ as in (60). We plot lines above the samples indicating that the error from the rank-2 tSVD + DMD algorithm is bounded by $O(1/\sqrt{n})$.

Figure 6: Here, we verify Theorem 11. We fix the observation probability q = 0.1, and vary the sample size n. We simulate from model (11) with a rank 2 cosine signal, using $\omega_1 = 0.25$ and $\omega_2 = 2$. We fix p = 500 and use a non-orthogonal Q. We fix $d_1 = 2$ and $d_2 = 1$. We plot the error for the rank-2 truncated SVD (tSVD) followed by DMD, and for just DMD. The results show that the truncated SVD offers a tangible benefit over vanilla DMD.



(b) The squared estimation error of \widehat{S} as in (48).

Figure 7: Here, we present results for DMD and SOBI. We simulate from model (11) with a rank 2 cosine signal, using $\omega_1 = 0.25$ and $\omega_2 = 2$. We fix p = 500 and use a Q with non-orthogonal columns. We fix $d_1 = 2$ and $d_1 = 1$. We plot the estimation error of \hat{Q} and \hat{S} and compare the performance of DMD with SOBI for a lag of 1. DMD clearly outperforms SOBI.

8. Dynamic Mode Factorization of a Time Series Data Matrix

We present the Dynamic Mode Factorization (DMF) algorithm for real data in Algorithm 1. We take the data matrix X and a lag τ as inputs, and return a factorization of X. Our goal is to write $X = QC^T$, where the columns of Q have unit norm. If the matrix has missing entries then we fill in the missing entries with zeroes and then compute the rank k (assumed known) truncated SVD approximation of the matrix as suggested by the analysis in Section 6. We assume henceforth that we are working with this filled-in matrix. If the data matrix zero mean columns, then we estimate the column-wise mean of X as

$$\widehat{\boldsymbol{\mu}} = \frac{1}{n} \sum_{i=1}^{n} \mathbf{x}_i,\tag{61}$$

and operate on

$$\overline{X} = X - \widehat{\boldsymbol{\mu}} \, \mathbf{1}_n^T \,. \tag{62}$$

Next, we define $\overline{X}_{(0)}^{\tau}$ and $\overline{X}_{(1)}^{\tau}$ analogously to (36), and form

$$\widehat{A}_{\tau} = \overline{X}_{(1)}^{\tau} \left[\overline{X}_{(0)}^{\tau} \right]^+.$$

The eigenvectors of \hat{A}_{τ} are the columns of \hat{Q} , so that

$$\widehat{C}^T = \widehat{Q}^{-1}\widehat{\boldsymbol{\mu}}\,\mathbf{1}_n^T + \widehat{Q}^{-1}\overline{X},$$

Note that for a real dataset, we care about C rather than S: the scale of our data matters, as does the mean.

Algorithm 1 Dynamic Mode Factorization

Input: Data $X = \begin{bmatrix} \mathbf{x}_1 & \mathbf{x}_2 & \dots & \mathbf{x}_n \end{bmatrix}$, Integer lag $0 < \tau < n$. Goal: $X = \widehat{Q}\widehat{C}^T$. 1: Compute $\widehat{\mu}$ as in (61) and $\overline{X} = \begin{bmatrix} \overline{\mathbf{x}}_1 & \overline{\mathbf{x}}_2 & \dots & \overline{\mathbf{x}}_n \end{bmatrix}$ as in (62). 2: Form $\overline{X}_{(0)}^{\tau} = \begin{bmatrix} \overline{\mathbf{x}}_1 & \overline{\mathbf{x}}_2 & \dots & \overline{\mathbf{x}}_{n-\tau} \end{bmatrix}$ and $\overline{X}_{(1)}^{\tau} = \begin{bmatrix} \overline{\mathbf{x}}_{1+\tau} & \overline{\mathbf{x}}_{2+\tau} & \dots & \overline{\mathbf{x}}_n \end{bmatrix}$.

3: Compute

$$\widehat{A}_{\tau} = \overline{X}_{(1)}^{\tau} \left[\overline{X}_{(0)}^{\tau} \right]^+.$$

4: Compute $\hat{A}_{\tau} = \hat{Q}\hat{\Lambda}\hat{Q}^{-1}$ with eigenvalues sorted by decreasing order of magnitude.

5: Compute

$$\widetilde{C}^T = \widehat{Q}^{-1}\overline{X}.$$

6: Compute

$$\widehat{C}^T = \widehat{Q}^{-1}\widehat{\boldsymbol{\mu}}\,\mathbf{1}_n^T + \widetilde{C}^T.$$

Return: \widehat{Q}, \widehat{C} .

8.1 Application: Source Separation

Next we illustrate that Algorithm 1 can unmix mixed audio signals. The first signal contains the sound of a police siren, and the second contains a music segment. The two signals have n = 50000 samples taken at 8 kHz, for a duration of 6.25 seconds each. We de-mean and scale the signals to the range [-1, 1], and form an $n \times 2$ matrix C with these scaled signals as columns. We mix the signals with

$$Q = \frac{1}{\sqrt{5}} \begin{bmatrix} 1 & 2\\ 2 & 1 \end{bmatrix}$$

and generate a $2 \times n$ data matrix $X = \hat{Q}C^T$ of the mixed signals, as in (17). Note that the Q matrix does not have orthogonal columns. Figures (8-e) and (f) show the estimates

$$\widehat{C} = \left(Q^+ X\right)^T$$

produced by the DMF algorithm with a lag of $\tau = 1$, when X is the input as in Figures (8-c) and (d). Employing PCA on X does not work well here because the mixing matrix Q is not orthogonal. Figures (8-g) and (h) show that PCA fails where the DMD algorithm succeeds. For completeness, in Figures (8-i) and (j) we also display the results from using ICA to unmix the signals (Hyvarinen, 1999). We observe that ICA performs well, but not as well as DMF (or as quickly).

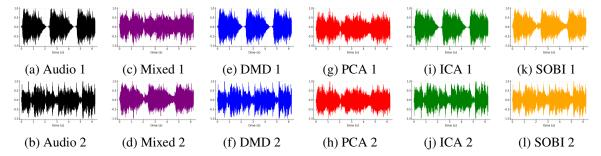


Figure 8: We mix two audio signals (a police siren and a music segment), and observe that DMD successfully unmixes the signals. The squared estimation error for the unmixed signals is 2.978×10^{-5} . However, we observe that the SVD cannot unmix the signals: the squared estimation errors for the unmixed signals is 1.000. We also display the results of ICA, which has a squared estimation errors for the unmixed signals of 0.0015, and SOBI, which has an error of 0.00125.

8.2 Application: Changepoint Detection

Often, real time series contain one or more changepoints. That is, there are points in time at which the distribution or characteristics of the signal changes. In the context that we are working in, perhaps the data may exhibit a transition between modes. In this setting, we fix p = 4, k = 4, and use

$$Q = \frac{1}{\sqrt{5}} \begin{bmatrix} 1 & 0 & 0 & 2\\ 2 & 1 & 0 & 0\\ 0 & 2 & 1 & 0\\ 0 & 0 & 2 & 1 \end{bmatrix}.$$

We fix n = 1000, and generate C as follows. The first 500 samples of c_1 are a realization of an AR(2) process with parameters (0.2, 0.7), and the remaining 500 samples are identically zero.

The first 500 samples of c_2 are identically zero, and the remaining 500 are a realization of an AR(2) process with parameters (0.3, 0.5). The first 500 samples of c_3 are generated as $\cos 2t$, and the remaining 500 are identically zero. The first 500 samples of c_4 are identically zero, and the remaining 500 are generated as $\cos t/2$.

We hope that our algorithm estimates Q and S with low error, and that our estimated S correctly captures the changepoints. That is, we hope to *visually* be able to pick out when a changepoint occurs. Indeed, we find that the squared error for both Q is approximately 0.069 and that for S is 0.035, and that the estimated signals are correctly identified. Moreover, the changepoints are clearly visible. Note that PCA (the SVD) fails to pick out the individual signals, while preserving the changepoints; this is expected behavior, due to the non-orthogonality of the mixing. ICA also fails, as the two AR processes have Gaussian marginals.

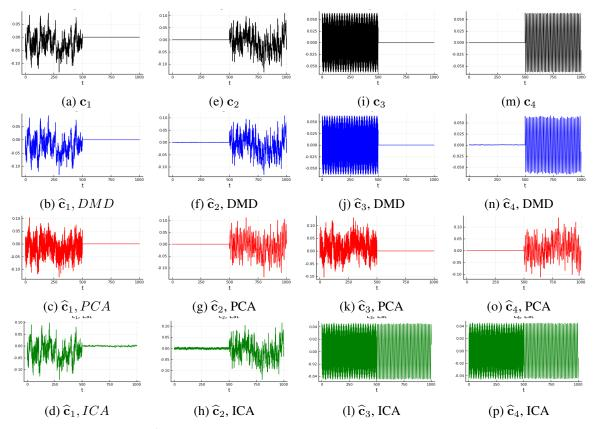


Figure 9: We generate k = 4 signals of length n = 1000, and mix them. Each signal has a changepoint, in that it switches from all zeros to a definite, non-zero signal. We find that the DMF algorithm perfectly captures the underlying signals, in addition to estimating Q and S (squared errors of 0.0098 and 0.0096, respectively) very well. We plot the estimated c_i beside the true signals, and observe perfect overlap. As a comparison, we plot the results from using PCA (the SVD) and ICA below those from DMD. We observe that PCA fails dramatically, due to the non-orthogonality of the mixing, and that ICA does as well, due to the Gaussianity of the marginal distributions of the AR(2) processes.

9. Conclusions

Our analysis has revealed that DMD unmixes deterministic signals and ergodic time series that are uncorrelated at a lag of 1 time-step. We have analyzed the unmixing performance of DMD in the finite sample setting with and without randomly missing data, and have introduced and analyzed a natural higher-lag extension of DMD. We have provided numerical simulations to verify our theoretical results. We have shown how the higher lag DMD can outperform conventional (lag-1) DMD for time series for which there is a higher autocorrelation at higher lags than at lag 1: this is a natural extension of DMD that practitioners should adopt and experiment with. Moreover, we showed how DMD (like ICA) can successfully solve the cocktail party problem. Our results reveal why DMD will succeed in unmixing Gaussian time series while ICA fails, and also why applying DMD to a multivariate mixture of Fourier series type data, like in the eigen-walker model, can better reveal non-orthogonal mixing matrices in a way that PCA/SVD fundamentally cannot.

There many directions for extending this research. Analyzing and improving the performance of DMD and comparing it to that of SOBI in the noisy, finite sample setting is a natural next step. Additionally, selecting a lag at which to perform DMD is an open problem. Note that the performance of SOBI is known to be sensitive to the choice of the lag parameter (Tang et al., 2005), and that in Figure 4, we presented an example of a mixed time series for which τ -DMD with $\tau = 2$ outperforms conventional ($\tau = 1$) DMD. One might recast the lag selection problem into a problem of optimal weight selection for a weighted multi-lag DMD setup where we consider the eigenvectors of the matrix

$$\widehat{A}_{\text{agg}} = \sum_{i=1}^{l} w_i \widehat{A}_{\tau_i},$$

where \widehat{A}_{τ_i} is the matrix in (38) and we optimize for the weights w_i which yield the best estimate for the mixing matrix Q in (16). There are intriguing connections between this formulation and spectral density estimation in time series analysis (Parzen, 1957) and multi-taper spectral estimation (Babadi and Brown, 2014; Hanssen, 1997; Andén and Romero, 2018) that suggest ways of improving the performance of DMD, and also SOBI, in the presence of finite, noisy data in a manner that makes it robust to the lag selection misspecification.

Finally, non-linear extensions of this work, particularly in the design and analysis of provably convergent DMD-based unmixing on non-linearly mixed ergodic time series are of interest and would complement related works on non-linear ICA (Almeida, 2003; Eriksson and Koivunen, 2002; Hyvarinen, 1999; Hyvarinen and Morioka, 2016; Matsuda and Hyvarinen, 2018; Hyvarinen and Morioka, 2017; Brakel and Bengio, 2017; Hyvarinen et al., 2018; Mardt et al., 2018; Grais et al., 2014; Amari et al., 1995; Yang et al., 2019) and non-linear DMD (Williams et al., 2015; Tu et al., 2014).

Acknowledgements

We thank Amit Surana and J. Nathan Kutz for introducing us to and intriguing us with their research applying the DMD algorithm during their respective seminars at the University of Michigan. We thank MIDAS and the MICDE seminar organizers for inviting them and especially thank J. Nathan Kutz for his thought-provoking statement that "DMD is Fourier meets the Eigenvalue Decomposition". This thought-provoking comment seeded our inquiry and led to the formulation in Section 3.1, from which the rest of our results flowered.

We thank Hao Wu and Asad Lodhia for their detailed comments and suggestions on earlier versions of this manuscript, and particularly Florica Constantine for her suggestions and numerous edits. We thank Harish Ganesh for his perspectives and thoughts on the use of DMD in its original domain of experimental fluid mechanics. We thank Alfred Hero and Jeff Fessler for feedback and suggestions, and Shai Revzen for his thought-provoking comments and insights about when DMD does and does not work in real-world settings-they have provided us with fodder for many more questions than this work answers.

This research was supported by ONR grant N00014-15-1-2141, DARPA Young Faculty Award D14AP00086 and ARO MURI W911NF-11-1-039.

A Julia implementation of the DMF algorithm as well as code to reproduce the simulations and figures in this paper, is available at https://github.com/aprasadan/DMF.jl.

Appendix A. Proof of Theorem 2

Recall the definitions of $X_{(0)}$ and $X_{(1)}$ from (22). Noting that $X = QDS^T$, we may define $S_{(0)}$ and $S_{(1)}$, where

$$S_{(0)} = \begin{bmatrix} s_{1,1} & s_{2,1} & \cdots & s_{k,1} \\ s_{1,2} & s_{2,2} & \cdots & s_{k,2} \\ \vdots & \vdots & \cdots & \vdots \\ s_{1,n-1} & s_{2,n-1} & \cdots & s_{k,n-1} \end{bmatrix} \text{ and } S_{(1)} = \begin{bmatrix} s_{1,2} & s_{2,2} & \cdots & s_{k,2} \\ s_{1,3} & s_{2,3} & \cdots & s_{k,3} \\ \vdots & \vdots & \cdots & \vdots \\ s_{1,n} & s_{2,n} & \cdots & s_{k,n} \end{bmatrix}.$$
(63)

Then, we have that

$$X_{(0)} = QDS_{(0)}^T \text{ and } X_{(1)} = QDS_{(1)}^T.$$
(64)

We make the key observation that

$$S_{(1)}^{T} = \begin{bmatrix} \mathbf{s}_{1,2} & \mathbf{s}_{1,3} & \cdots & \mathbf{s}_{1,n-1} & \mathbf{s}_{1,1} \\ \vdots & \vdots & \dots & \vdots & \vdots \\ \mathbf{s}_{k,2} & \mathbf{s}_{k,3} & \cdots & \mathbf{s}_{k,n-1} & \mathbf{s}_{k,1} \end{bmatrix} + \begin{bmatrix} 0 & \cdots & 0 & \mathbf{s}_{1,n} - \mathbf{s}_{1,1} \\ \vdots & \dots & \vdots & \vdots \\ 0 & \cdots & 0 & \mathbf{s}_{k,n} - \mathbf{s}_{k,1} \end{bmatrix}.$$
 (65)

Let P be the $(n-1) \times (n-1)$ lag-1 circular shift matrix as described in the construction of the lag-1 inner-product matrix L in (26). A comparison of the first term on the right-hand side in the decomposition of $S_{(1)}^T$ in (65) with the column partition decomposition of $S_{(0)}^T$ in (63) reveals that this first term is a lag-1 circular shift of the matrix $S_{(0)}^T$. Consequently, we may express $S_{(1)}^T$ as

$$S_{(1)}^T = S_{(0)}^T P + \Delta_1, (66)$$

where $S_{(0)}^T P$ is the lag-1 circular shift of $S_{(0)}^T$ and Δ_1 is the rank 1 error matrix given by the second term in the right-hand side of (65). Thus, from (64) we have that

$$X_{(1)} = QD(S_{(0)}^T P + \Delta_1) = QDS_{(0)}^T P + \Delta_X,$$
(67)

where

$$\Delta_X = QD\Delta_1. \tag{68}$$

Consequently, by substituting the expression of $X_{(1)}$ from (67) and $X_{(0)}$ from (64), we can express \widehat{A} as

$$\hat{A} = X_{(1)}X_{(0)}^{+} = QL_DQ^{+} + \hat{\Delta}_X$$
(69)

where

$$\widehat{\Delta}_X = \Delta_X \left(S_{(0)}^T \right)^+ D^+ Q^+ \tag{70}$$

and

$$L_D = DS_{(0)}^T P\left(S_{(0)}^T\right)^+ D^+.$$
(71)

Let $Diagonal(\cdot)$ denote the diagonal matrix determined by the main diagonal of its argument. Then, the matrix L_D can be decomposed as

$$L_D = \underbrace{\operatorname{diag}(L_D)}_{=:\Lambda} + \Delta_L. \tag{72}$$

Substituting the expression of L_D in (72) into the first term on the right hand side of (69) gives us the expression

$$\widehat{A} = Q\Lambda Q^+ + \widehat{\Delta}_A,\tag{73}$$

where

$$\widehat{\Delta}_A = Q \Delta_L Q^+ \widehat{\Delta}_X. \tag{74}$$

The essence of our proof lies in bounding the size of $\widehat{\Delta}_A$. To this end, we first unpack $\widehat{\Delta}_A$. A key observation, to be substantiated in what follows, is that we may write

$$S_0^+ = S_0^T + \Delta_{Sp},$$

where $\|\Delta_{Sp}\|_2$ is small. When we substitute this quantity into the definition of $\widehat{\Delta}_X$ in (70) and expand the terms in $\widehat{\Delta}_A$, we obtain:

$$\widehat{\Delta}_{A} = QD\Delta_{L}D^{-1}Q^{+} + QDS_{0}^{T}P_{1}\Delta_{Sp}^{T}D^{-1}Q^{+} + QD\Delta_{1}S_{0}D^{-1}Q^{+} + QD\Delta_{1}\Delta_{Sp}^{T}D^{-1}Q^{+}.$$
(75)

It is now relatively straightforward to bound the size of $\widehat{\Delta}_A$: we bound each term individually by bounding the factors therein. The most involved part of this argument comes from bounding the size of Δ_{Sp} , as we will do next. Then, we will state a bound on the size of $\widehat{\Delta}_A$. Given the bound on $\widehat{\Delta}_A$, we will appeal to results from perturbation theory to bound the deviation of the eigenvectors $\widehat{\mathbf{q}}_i$ of \widehat{A} from \mathbf{q}_i .

A.1 Bounding Δ_{Sp}

We now bound the size of Δ_{Sp} . We proceed in three steps, separated into lemmas. Through our lemmas, we characterize the singular vectors and values of S_0 , so that we may understand the pseudoinverse S_0^+ .

Lemma 12 (The right singular vectors of S_0) The right singular vectors of S_0 are, up to a bounded perturbation, the columns of the $k \times k$ identity matrix, I_k , with the j^{th} column denoted by $\mathbf{e}_{j,k}$.

Proof $S_0^T S_0$ is a $k \times k$ matrix with diagonal entries between $1 - O(n^{-\alpha})$ and 1, and off-diagonal entries bounded in size by O(f(n)). I.e.,

$$S_0^T S_0 = \mathbf{I}_k + \Delta_V,$$

where

$$\|\Delta_V\|_F^2 = O\left(k^2 f(n)^2 + kn^{-2\alpha}\right).$$

Then, the eigenvectors of $S_0^T S_0$ are the columns of the identity matrix, up to a perturbation Δ_V : $I_k + \Delta_V$.

To see that $\mathbf{e}_{j,k}$ is almost an eigenvector of $S_0^H S_0$:

$$\|\mathbf{e}_{j,k} - S_0^T S_0 e_{j,k}\|_2^2 = O\left(kf(n)^2 + n^{-2\alpha}\right).$$

Hence,

$$\|\Delta_V\|_F^2 = O\left(k^2 f(n)^2 + kn^{-2\alpha}\right).$$
(76)

Before considering the left singular vectors and singular values, we need the following fact.

Lemma 13 For a > 0 and $a \neq 1$, there exists a constant b(a) such that

$$\frac{1}{1-a} \le 1 + b(a) \times a.$$

Choosing $b(a) \geq \frac{1}{1-a}$ is sufficient.

Lemma 14 (The left singular vectors and the singular values of S_0) *The left singular vectors of* S_0 *are approximately the columns of* S_0 *, and the non-zero singular values are approximately* 1.

Proof The left singular vectors of S_0 are found by normalizing the columns of S_0 times the right singular vectors. I.e.,

 $S_0\left[\mathbf{I} + \Delta_V\right],$

but normalized. The size of $S_0 \Delta_V$ can be bounded by

$$||S_0 \Delta_V||_F^2 = O\left(k^3 f(n)^2 + k^2 n^{-2\alpha}\right),\,$$

since

$$||S_0||_F^2 \le ||S||_F^2 = k.$$

Moreover, the norms of individual columns are bounded above by 1 and below by

$$\sqrt{1 - O(kf(n)^2 + n^{-2\alpha})} \ge 1 - O\left(k^{1/2}f(n) + n^{-\alpha}\right)$$

Using Lemma (13) and assuming that $O(k^{1/2}f(n) + n^{-\alpha})$ is bounded away from 1, e.g., by 9/10, a normalized column of $S_0 + S_0\Delta_V$ has norm

$$1 + O(k^{1/2}f(n) + n^{-\alpha}).$$

Then, writing the normalization as multiplication by a diagonal matrix, we have

$$(S_0 + S_0 \Delta_V)(\mathbf{I} + \Delta_N) = S_0 + S_0 \Delta_V + S_0 \Delta_V \Delta_N.$$

The norm of Δ_N is bounded by

$$\|\Delta_N\|_F^2 = O(k^2 f(n)^2 + kn^{-2\alpha}).$$

Then, the norm of S_0 minus the error terms is:

$$||S_0 - S_0 \Delta_V - S_0 \Delta_V \Delta_N||_F^2 = O\left(k^3 f(n)^2 + k^2 n^{-2\alpha}\right)$$

Now, we may combine the previous results to bound Δ_{Sp} .

Lemma 15 (The Pseudoinverse of S_0) The pseudoinverse of S_0 is $S_0^+ = S_0^T + \Delta_{Sp}$, where $\|\Delta_{Sp}\|_F$ is small.

Proof Writing the SVD as

$$(S_0 + \Delta_U)(\mathbf{I} + \Delta_N)(\mathbf{I} + \Delta_V)^T,$$

the pseudoinverse is

$$(\mathbf{I} + \Delta_V)(\mathbf{I} + \Delta'_N)(S_0 + \Delta_U)^T,$$

where we have applied Lemma (13) to the individual elements of $I + \Delta_N$ and note that $\|\Delta'_N\|_F = \Theta(\|\Delta_N\|_F)$. Once again assuming that $f(n) \to 0$ and noting that $f(n) \leq 1$,

$$\|\Delta_{Sp}\|_F^2 = O\left(k^3 f(n)^2 + k^2 n^{-2\alpha}\right).$$
(77)

A.2 Bounding the size of $\widehat{\Delta}_A$

Now that we have computed the pseudoinverse of S_0 , we may return to the main computation. Recall that we wrote

$$\widehat{\Delta}_A = QD\Delta_L D^{-1}Q^+ + QDS_0^T P_1 \Delta_{Sp}^T D^{-1}Q^+ + QD\Delta_1 S_0 D^{-1}Q^+ + QD\Delta_1 \Delta_{Sp}^T D^{-1}Q^+.$$
(78)

First, note that each factor of Q and Q^{\dagger} adds a factor of k to the squared Frobenius norm. The preand post-multiplication by D and D^{-1} respectively adds a factor of $(d_1/d_k)^2$. By assumption,

$$L = \left[S_0^T P_1 S_0\right]$$

is a $k \times k$ matrix with diagonal entries that are $\Theta(1)$ and off-diagonal entries that are bounded as O(f(n)), so that

$$\|\Delta_L\|_F^2 \le O(kf^2(n)).$$

Once again by assumption,

$$\|\Delta_1\|_F^2 \le O(kn^{-2\alpha}),\tag{79}$$

and S_0 and $S_0^H P_1$ each contribute factors of k to the squared Frobenius norm. Then, we have

$$\|\widehat{\Delta}_A\|_F^2 = O\left((d_1/d_k)^2 k^6 \times [f(n)^2 + n^{-2\alpha}]\right).$$
(80)

A.3 Eigenvectors and Eigenvalues

We have written \hat{A} as $Q\Lambda Q^{\dagger} + \hat{\Delta}_A$, and we know the size of $\hat{\Delta}_A$. The next step is to compute the eigenvectors of \hat{A} . Ideally, these are the columns of Q, notated by \mathbf{q}_j and estimated by $\hat{\mathbf{q}}_j$, which are stacked into \hat{Q} .

There are two basic propositions from the perturbation theory of eigenvalues and eigenvectors that we need to complete our analysis. First, we have the following proposition bounding the error in the eigenvalues as a consequence of Demmel (1997, Theorem 4.4):

Proposition 16 Let λ_i be a simple eigenvalue of

$$A = Q\Lambda Q^+,$$

where the columns of Q, denoted by \mathbf{q}_i , are unit-norm, fixed, and linearly independent. Then, there is a eigenvalue $\hat{\lambda}_i$ of the perturbed matrix

$$\widehat{A} = A + \widehat{\Delta}_A,$$

such that

$$\left|\lambda_{i}-\widehat{\lambda}_{j}\right|^{2} \leq O\left(\left\|\widehat{\Delta}_{A}\right\|_{2}^{2}\right).$$

Proof From Demmel (1997, Theorem 4.4), we have that

$$\widehat{\lambda}_{i} = \lambda_{i} + \frac{\mathbf{y}_{i}^{H} \widehat{\Delta}_{A} \mathbf{q}_{i}}{\mathbf{y}_{i}^{H} \mathbf{q}_{i}} + O\left(\left\|\widehat{\Delta}_{A}\right\|_{2}^{2}\right),$$

where \mathbf{q}_i is the corresponding unit-norm right eigenvector to λ_i , and \mathbf{y}_i is the corresponding unitnorm left eigenvector. Hence,

$$\left|\widehat{\lambda}_{i}-\lambda_{i}\right|=O\left(\frac{\mathbf{y}_{i}^{H}\widehat{\Delta}_{A}\mathbf{q}_{i}}{\mathbf{y}_{i}^{H}\mathbf{q}_{i}}\right).$$

Noting that λ_i is simple and that the \mathbf{q}_i are linearly independent, we have that $\mathbf{y}_i^H \mathbf{q}_i$ is fixed and non-zero (see (Wilkinson, 1965, Chapter 2) for a discussion of this quantity), and we obtain the desired result.

Then, we have the following proposition as a consequence of Meyer and Stewart (1988, Theorem 2):

Proposition 17 Let λ_i be a simple eigenvalue of

$$A = Q\Lambda Q^+,$$

where the columns of Q, denoted by \mathbf{q}_i , are unit-norm, fixed, and linearly independent. Let \mathbf{q}_i be the corresponding unit-norm right eigenvector \mathbf{q}_i to λ_i , and $\hat{\mathbf{q}}_i$ is the estimated eigenvector from

$$\widehat{A} = A + \widehat{\Delta}_A.$$

Then, we have that

$$\|\mathbf{q}_{i} - p_{i} \widehat{\mathbf{q}}_{i}\|_{2}^{2} \leq O\left(\frac{\left\|\widehat{\Delta}_{A}\right\|_{2}^{2}}{\delta_{L}^{2}}\right),$$

where

and

$$\delta_L = \min_{j \neq l} |\lambda_l - \lambda_j|.$$

 $p_i = sign\left(\widehat{\mathbf{q}}_i^T \mathbf{q}_i\right)$

Proof As a consequence of Meyer and Stewart (1988, Theorem 2), we may write

$$\widehat{\mathbf{q}}_{i} = \mathbf{q}_{i} + \frac{\left(\lambda_{i} \operatorname{I}_{p} - A\right)^{D} \widehat{\Delta}_{A} \mathbf{q}_{i}}{\mathbf{y}_{i}^{H} \mathbf{q}_{i}} + O\left(\left\|\widehat{\Delta}_{A}\right\|_{2}^{2}\right),$$

where \mathbf{y}_i is the corresponding unit-norm left eigenvector for λ_i , and A^D denotes the Drazin Inverse (also called the Group Inverse) of $A = Q\Lambda Q^+$. The discussion in the proof of Meyer and Stewart (1988, Corollary 4) indicates that we may bound $(\lambda_i I_p - A)^D$ in Proposition 17 by

$$\left\| (\lambda_i \operatorname{I}_p - A)^D \right\|_2 \le \frac{1}{\delta_L}.$$

Noting that λ_i is simple and that the \mathbf{q}_i are linearly independent, we have that $\mathbf{y}_i^H \mathbf{q}_i$ is fixed and non-zero; see Wilkinson (1965, Chapter 2) for a discussion of this quantity. Hence, we may bound

$$\left\|\frac{(\lambda_i \operatorname{I}_p - A)^D \widehat{\Delta}_A \mathbf{q}_i}{\mathbf{y}_i^H \mathbf{q}_i} + O\left(\left\|\widehat{\Delta}_A\right\|_2^2\right)\right\|_2^2 \le O\left(\frac{\left\|\widehat{\Delta}_A\right\|_2^2}{\delta_L^2}\right).$$
(81)

Proposition 17 provides a bound on the individual eigenvector errors. Summing over the eigenvector errors, we have that

$$\sum_{i=1}^{k} \|\mathbf{q}_{i} - p_{i}\widehat{\mathbf{q}}_{i}\|_{2}^{2} \leq O\left(k\frac{\left\|\widehat{\Delta}_{A}\right\|_{2}^{2}}{\delta_{L}^{2}}\right).$$

Noting that $\|\widehat{\Delta}_A\|_2^2 \leq \|\widehat{\Delta}_A\|_F^2$, we may substitute our bound from (80) to complete the proof.

Appendix B. Bridging Corollary 3 and Theorem 2

When C is a matrix of cosines, we may bridge the gap as follows. To apply Theorem 2 to a matrix C with columns c_i of the form

$$c_{it} = \cos\left(\omega_i t + \phi_i\right),\tag{82}$$

we need to show that L_{ii} does not tend to zero, that L_{ij} does tend to zero for $i \neq j$, and that size of the elements of S is bounded. Moreover, we need bounds on the convergence of the L_{ij} and the elements of S. Recall that L was defined in (26), and is the matrix of circular inner products of the \mathbf{s}_i , where the \mathbf{s}_i , defined in (15), are the normalized \mathbf{c}_i and form the columns of the matrix S.

To tackle these three tasks, we require the following two identities governing sums of products of cosines:

$$\sum_{t=1}^{n} \cos(\omega_{1}t + \phi_{1}) \times \cos(\omega_{2}t + \phi_{2})$$

$$= \frac{1}{2(\cos\omega_{1} - \cos\omega_{2})} \left(\cos(\omega_{1}[n+1] + \phi_{1}) \cos(\omega_{2}n + \phi_{2}) - \cos(\omega_{2}[n+1] + \phi_{2}) \cos(\omega_{1}n + \phi_{1}) - \cos\phi_{2}\cos(\omega_{1} + \phi_{1}) + \cos\phi_{1}\cos(\omega_{2} + \phi_{2}) \right),$$
(83)

when $\omega_1 \neq \omega_2$, and

$$\sum_{t=1}^{n} \cos^2\left(\omega_1 t + \phi_1\right) = \frac{n}{2} + \frac{1}{2} \frac{\sin\left(\omega_1 n\right)}{\sin\omega_1} \cos\left(\omega_1 [n+1] + 2\phi_1\right).$$
(84)

We first consider the simplest of the three tasks: the bound on the size of S_{ij} . Since the c_i have entries of the form (82), applying (84), we have that

$$\|\mathbf{c}_{i}\|_{2}^{2} = \frac{n}{2} + \frac{1}{2} \frac{\sin(\omega_{i}n)}{\sin\omega_{i}} \cos(\omega_{i}[n+1] + 2\phi_{i}).$$
(85)

Note that if ω_i is not 0 or π , (85) behaves like $\Theta(n)$. If ω_i is 0 or π , (85) is equal to $n \cos^2 \phi_1$, which is also $\Theta(n)$: if $\cos^2 \phi_i = 0$ and $\omega_i = 0$ or π , \mathbf{c}_i is identically zero, and not part of a linearly independent set of vectors. Hence, the square of the norm of each \mathbf{c}_i is $\Theta(n)$, and the elements of \mathbf{c}_i are bounded in size by 1. It follows that the elements of S cannot be larger than $O(1/\sqrt{n})$, or that $\alpha = 1/2$.

Next, we consider the bound for L_{ij} for $i \neq j$. Assuming that $\omega_i \neq \omega_j$, we may bound the right-hand size of (83) by

$$\frac{2}{\left|\cos\omega_{i} - \cos\omega_{j}\right|}.$$
(86)

But (83) is exactly the inner product of \mathbf{c}_i and \mathbf{c}_j , for $i \neq j$. Since the elements of L_{ij} are the inner products of the \mathbf{s}_i with \mathbf{s}_j , dividing (86) by the norm of each \mathbf{c}_i yields a bound on the size of L_{ij} . Since the norm of each \mathbf{c}_i is $\Theta(\sqrt{n})$, the size of L_{ij} is bounded by

$$|L_{ij}| = O\left(\frac{1}{\sqrt{n}} \cdot \frac{1}{|\cos \omega_i - \cos \omega_j|}\right).$$

Taking the maximum over i and j yields that

$$|L_{ij}| \le O\left(\frac{1}{\sqrt{n}} \cdot \frac{1}{\delta_L}\right),$$

where

$$\delta_L = \min_{i \neq j} \left| \cos \omega_i - \cos \omega_j \right|.$$

Hence, we have that

$$f(n) = \frac{1}{\sqrt{n}} \frac{1}{\delta_L}.$$

Note that f(n) in the corollary contains a factor of δ_L : this is the origin of the δ_L^4 dependence, relative to Theorem 2, which has a δ_L^2 dependence.

Finally, we characterize the elements L_{ii} . The third and final identity we need is a version of (83) with $\omega_1 = \omega_2$ and $\phi_2 = \phi_1 + \omega_1$:

$$\sum_{t=1}^{n} \cos(\omega_1 t + \phi_1) \times \cos(\omega_1 [t+1] + \phi_1) = \frac{n}{2} \cos\omega_1 + \frac{1}{2} \frac{\sin(\omega_1 n)}{\sin\omega_1} \cos(\omega_1 [n+1] + 2\phi_1).$$
(87)

Unless ω_1 is $\pi/2$, L_{ii} will not have limit 0. For $\omega_1 \neq \pi/2$, (87) is $\Theta(n)$. Dividing by (84) yields that L_{ii} is the ratio of two $\Theta(n)$ quantities: for large n, the mixed sine-cosine terms in both equations are negligible, so that L_{ii} has limit $\cos \omega_i$.

Combining these steps, we obtain the result of Corollary (3) from Theorem (2).

Note that more generally, we may write a version of (87) for larger lags τ . That is, let $\omega_1 = \omega_2$, and $\phi_2 = \phi_1 + \tau \omega_1$, so that

$$\sum_{t=1}^{n} \cos(\omega_1 t + \phi_1) \times \cos(\omega_1 [t+\tau] + \phi_1) = \frac{n}{2} \cos(\tau \omega_1) + \frac{1}{2} \frac{\sin(\omega_1 n)}{\sin\omega_1} \cos(\omega_1 [n+\tau+1] + 2\phi_1)$$
(88)

That is, looking ahead to Theorem 6, unless $\omega_1 \tau$ is an odd multiple of $\pi/2$, $L_{ii}(\tau)$ will not have limit 0. Moreover, in the large n limit, we would have $L_{ii}(\tau) = \cos(\tau \omega_1)$.

Appendix C. The proof of Theorem 6

We may define

$$S_{(0)}^{\tau} = \begin{bmatrix} s_{1,1} & s_{2,1} & \cdots & s_{k,1} \\ s_{1,2} & s_{2,2} & \cdots & s_{k,2} \\ \vdots & \vdots & \cdots & \vdots \\ s_{1,n-\tau} & s_{2,n-\tau} & \cdots & s_{k,n-\tau} \end{bmatrix} \text{ and } S_{(1)}^{\tau} = \begin{bmatrix} s_{1,1+\tau} & s_{2,1+\tau} & \cdots & s_{k,1+\tau} \\ s_{1,2+\tau} & s_{2,2+\tau} & \cdots & s_{k,2+\tau} \\ \vdots & \vdots & \cdots & \vdots \\ s_{1,n} & s_{2,n} & \cdots & s_{k,n} \end{bmatrix}.$$
(89a)

Then, we have that

$$X_{(0)}^{\tau} = QW \left(S_{(0)}^{\tau}\right)^{T} \text{ and } X_{(1)} = QW \left(S_{(1)}^{\tau}\right)^{T}.$$
 (90)

We make the key observation that

$$\left(S_{(1)}^{\tau}\right)^{T} = \begin{bmatrix} s_{1,1+\tau} & s_{1,2+\tau} & \cdots & s_{1,n-\tau} & s_{1,1} & \cdots & s_{1,\tau} \\ \vdots & \vdots & \cdots & \vdots & \vdots & \cdots & \vdots \\ s_{k,1+\tau} & s_{k,2+\tau} & \cdots & s_{k,n-\tau} & s_{k,1} & \cdots & s_{k,\tau} \end{bmatrix}$$

$$+ \begin{bmatrix} 0 & \cdots & 0 & s_{1,n-\tau+1} - s_{1,1} & \cdots & s_{1,n} - s_{1,\tau} \\ \vdots & \cdots & \vdots & \vdots & \cdots & \vdots \\ 0 & \cdots & 0 & s_{k,n-\tau+1} - s_{k,1} & \cdots & s_{k,n} - s_{k,\tau} \end{bmatrix},$$

$$(91)$$

so that $\left(S_{(1)}^{\tau}\right)^{T}$ can be written as a τ -times shift of $\left(S_{(0)}^{\tau}\right)^{T}$, plus an error term, Δ_{τ} , where Δ_{τ} is the second term in (91). Mimicking the proof of Theorem (2) and assuming that τ is sufficiently small reveals that the only change is that Δ_{1} is replaced with Δ_{τ} in (78) and (79). Hence, we replace $n^{-2\alpha}$ with $\tau n^{-2\alpha}$ in the final result.

Appendix D. The Details of Theorems 4 and 7

In this section, we provide the details behind the results of Theorems 4 and 7. Relative to the deterministic Theorems 2 and 6, Theorems 4 and 7 differ only in that the quantities $L(\tau)$ and d_i are random variables, where these quantities are defined in (26) and (18) respectively. Hence, we will demonstrate that L_{τ} and the d_i are close to their expected values with high probability. In what follows, we suppress the τ dependence of L and other related quantities.

D.1 Conditions for the convergence of L to $\mathbb{E} L$

We first consider the convergence of L. For convergence of L to its expectation, we need a series of technical assumptions on the c_i . In stating these, we mimic the notation and state the conditions for Theorem 2 (equations (1) through (4)) in Hong-Zhi et al. (1982). Essentially, at each time t, we have p values: we have a p-dimensional time series. We will denote this series as \tilde{c}_t , with

$$\widetilde{\mathbf{c}}_t = \begin{bmatrix} \mathbf{c}_{1,t} & \mathbf{c}_{2,t} & \dots & \mathbf{c}_{p,t} \end{bmatrix}^T.$$

We require that each coordinate of $\tilde{\mathbf{c}}_t$ is individually an ergodic, wide-sense (covariance) stationary process with zero mean and finite variance. Formally, if $\boldsymbol{\epsilon}_t \in \mathbb{R}^p$ is the sequence of linear innovations, we are able to write

$$\widetilde{\mathbf{c}}_t = \sum_{j=0}^{\infty} \kappa_j \, \boldsymbol{\epsilon}_{t-j},\tag{92}$$

where the κ_j are $p \times p$ matrices. We require

$$\sum_{j=0}^{\infty} \|\kappa_j\|_F^2 < \infty \text{ and } (\kappa_0)_{il} = 1.$$
(93a)

Moreover, if we define

$$K(z) = \sum_{j=0}^{\infty} \kappa_j z^j,$$

for |z| < 1, we require that the determinant of K(z) is non-zero:

$$\det K(z) \neq 0. \tag{93b}$$

We further require that if \mathcal{F}_{t-1} is the σ -algebra generated by ϵ_s for $s \leq t$,

$$\mathbb{E}\left[\boldsymbol{\epsilon}_{t} \mid \mathcal{F}_{t-1}\right] = \mathbf{0}_{p},\tag{93c}$$

$$\mathbb{E}\left[\boldsymbol{\epsilon}_{t} \mid \mathcal{F}_{t-1}\right] = \boldsymbol{\Sigma}_{\boldsymbol{\epsilon}},\tag{93d}$$

and

$$\mathbb{E}\left[\left|(\boldsymbol{\epsilon}_{t})_{i}\right|^{r} \mid \mathcal{F}_{t-1}\right] \leq \infty, \tag{93e}$$

for $r \geq 4$. Moreover, Σ_{ϵ} is a fixed, deterministic $p \times p$ matrix.

D.2 The convergence of L to $\mathbb{E} L$

Given these many conditions, what can we say? We first consider all of the entries of L, diagonal and off-diagonal. Recall that the elements of L are (up to a scaling of 1/n and some neglected terms from the circularity) the auto- and cross-correlations of the c_i at the lag τ . Let $\mathbb{E} L_{ij}$ be the expected value of L_{ij} , for all i and j. Applying Theorem 2 of Hong-Zhi et al. (1982) (a strengthening of Theorems 1 and 2 from Hannan (1974)), we have that

$$\max_{i,j} \max_{0 \le \tau \le n^{\frac{r}{2(r-2)}}} |L_{ij} - \mathbb{E}L_{ij}| = o\left((\tau \log n)^{2/r} (\log \log n)^{(1+\delta)2/r} n^{-1/2} \right), \tag{94}$$

almost surely, for some $r \ge 4$ and $\delta > 0$. I.e., for any reasonably small lag, as n grows (and p is fixed), we expect the auto- and cross-correlations to converge to their expected values, with strongly bounded deviations. Indeed, for a threshold

$$\psi = (\tau \log n)^{2/r} (\log \log n)^{(1+\delta)2/r} n^{-1/2},$$

we have that

$$\mathbb{P}\left[\max_{i,j} \max_{0 \le \tau \le n^{\frac{r}{2(r-2)}}} |L_{ij} - \mathbb{E}L_{ij}| \ge \psi\right] \le O\left(\left[\log n \left(\log \log n\right)^{1+\delta}\right]^{-1}\right).$$
(95)

Hence, as n increases, the L matrix is close to its expected value with high probability.

There are two more quantities of interest. First, the separation δ_L : from the discussion above, it follows that the empirical value of

$$\min_{i\neq j} |L_{ii} - L_{jj}|$$

is close to

$$\delta_L = \min_{i \neq j} |\mathbb{E} L_{ii} - \mathbb{E} L_{jj}|$$

with high probability. Moreover, the lag-0 auto-covariance provides values of $\mathbb{E} d_1^2$ and $\mathbb{E} d_k^2$. It follows that the d_i are within f(n)[1 + o(1)] of the $\mathbb{E} d_i$.

D.3 The desired properties of $\mathbb{E} L$

We have established that L and the other quantities has the desired convergence properties. Next, we discuss what properties we want $\mathbb{E} L$ to have. Assume that we are operating at a reasonable lag τ (per the conditions above). Then, we consider the lag τ autocorrelations and cross-correlations of the \mathbf{c}_i . We want the cross-correlations to be 0 in expectation, and the autocorrelations to be nonzero. Note that we do not demand that the \mathbf{c}_i be independent or uncorrelated at every lag: just at the desired lag τ . In this setup, the right-hand side of (94) provides the bounding function f(n) for the Theorem, as $\mathbb{E} L_{ij} = 0$ for the off-diagonal elements.

D.4 Special Case: ARMA

From Theorem 3 in Hong-Zhi et al. (1982), in the special case of a stationary ARMA process, we may strengthen these bounds. That is, if the c_i are drawn as contiguous realizations of an ARMA process, we may replace the right-hand side of (94) with

$$o\left((\log\log n/n)^{1/2}\right),$$

for lags τ such that

$$0 \le \tau \le O\left(\left[\log n\right]^a\right)$$

for some a > 0, and with no further work reuse the same probability bound as in (95), with $\delta = 0$.

D.5 Obtaining the Theorem Statements

We have computed f(n) and shown that with high probability L is close to $\mathbb{E} L$. We have further discussed the desired properties of $\mathbb{E} L$, and shown that the d_i are close to $\mathbb{E} d_i$ and that

$$\min_{i \neq j} |L_{ii} - L_{jj}|$$

is close to

$$\min_{i\neq j} \left| \mathbb{E} L_{ii} - \mathbb{E} L_{jj} \right|.$$

Essentially, we have computed all of the quantities that appear in Theorem 6 with relevant probabilities. In Theorem 6, we replace these quantities with their expectations, and obtain the desired result.

Appendix E. Proof of Theorem 9

Proof Recall that the proofs of Theorem 2 and 6 begin by bounding the perturbation of \widehat{A} from $Q\Lambda Q^+$, as in written in (73). Hence, we may note that

$$\widehat{A}^T = \left(Q^+\right)^T \Lambda Q^T + \widehat{\Delta}_A^T,$$

and note that $\widehat{\Delta}_A^T$ has the same norm as $\widehat{\Delta}_A$. Following the rest of the proof to its conclusion reveals that we may estimate the left eigenvectors of \widehat{A} with the same error bound as for the right.

Assume that our estimate of the left eigenvectors $\left(\widehat{Q^+}\right)^T$ has normalized columns. Then, writing

$$\left(Q^{+}\right)^{T} = \left(\widehat{Q^{+}}\right)^{T} + \Delta_{Q^{+}}^{T},$$

we may write

$$\left(\widehat{Q^+}X\right)^T = SD + X^T \Delta_{Q^+}^T.$$
(96)

Let ϵ_i denote the i^{th} column of $X^T \Delta_{Q^+}^T$, so that

$$\widehat{\mathbf{s}}_i = \frac{d_i \, \mathbf{s}_i + \boldsymbol{\epsilon}_i}{\|d_i \, \mathbf{s}_i + \boldsymbol{\epsilon}_i\|_2}$$

We may write

$$\left\|\mathbf{s}_{i}-\widehat{\mathbf{s}}_{i}\right\|_{2} = \left\|\mathbf{s}_{i}\left(1-\frac{d_{i}}{\left\|d_{i}\,\mathbf{s}_{i}+\boldsymbol{\epsilon}_{i}\right\|_{2}}\right)+\boldsymbol{\epsilon}_{i}\,\frac{1}{\left\|d_{i}\,\mathbf{s}_{i}+\boldsymbol{\epsilon}_{i}\right\|_{2}}\right\|$$

where we have implicitly assumed (without loss of generality) that $\mathbf{s}_i^T \, \widehat{\mathbf{s}}_i$ is positive. By the triangle inequality, we may write

$$d_i - \|\boldsymbol{\epsilon}_i\|_2 \le \|d_i \mathbf{s}_i + \boldsymbol{\epsilon}_i\|_2 \le d_i + \|\boldsymbol{\epsilon}_i\|_2.$$

Then, we have that

$$\|\mathbf{s}_{i} - \widehat{\mathbf{s}}_{i}\|_{2} \le \max_{\pm} \left\{ \left| 1 - \frac{d_{i}}{d_{i} \pm \|\mathbf{\epsilon}_{i}\|_{2}} \right| + \frac{\|\mathbf{\epsilon}_{i}\|_{2}}{|d_{i} \pm \|\mathbf{\epsilon}_{i}\|_{2}|} \right\},$$
(97)

where the maximum is taken over combinations of the \pm signs in both terms.

Before proceeding, we need the following lemma:

Lemma 18 Let 0 < y < x, and assume that there is a constant c > 0 such that x > 1/c. Then,

$$\left| 1 - \frac{x}{x \pm y} \right| < cy,$$

and

$$\left|\frac{y}{x \pm y}\right| < cy.$$

Continuing, if $\| \epsilon_i \|_2 < d_i$ for all i = 1, 2, ..., k, then by applying the lemma to each term in the right-hand side of (97) with

$$c = \frac{2}{d_k},$$

we have that

$$\|\mathbf{s}_i - \widehat{\mathbf{s}}_i\|_2 \le \frac{4}{d_k} \|\boldsymbol{\epsilon}_i\|_2.$$

Hence, summing over all *i* yields that

$$\sum_{i=1}^{k} \|\mathbf{s}_{i} - \widehat{\mathbf{s}}_{i}\|_{2}^{2} \leq \frac{4}{d_{k}^{2}} \sum_{i=1}^{k} \|\boldsymbol{\epsilon}_{i}\|_{2}^{2} = \frac{16}{d_{k}^{2}} \|X^{T} \Delta_{Q^{+}}^{T}\|_{F}^{2}.$$

Recall that we have bounded $\|\Delta_{Q^+}^T\|_F^2$ by $\epsilon_{d,v}^2$, and $\|X^T\|_F^2$ by kd_1^2 . It follows that

$$\sum_{i=1}^{k} \|\mathbf{s}_{i} - \widehat{\mathbf{s}}_{i}\|_{2}^{2} \le \frac{16d_{1}^{2}}{d_{k}^{2}}k\epsilon_{d,v}^{2}.$$
(98)

We have assumed that $\| \epsilon_i \|_2 < d_i$ for all i = 1, 2, ..., k; a sufficient condition is that

$$\|X^T \Delta_{Q^+}^T\|_2^2 \le \|X^T \Delta_{Q^+}^T\|_F^2 < d_k^2,$$

or that

$$kd_1^2\epsilon_{d,v}^2 < d_k^2.$$

Appendix F. Proof of Theorem 11

Before proceeding, we remind the reader that the relevant notation and setup were presented in Section 6, and that (56) and (57) contain the required definitions and assumptions for the proof of the theorem.

Following the proof of Theorem 2.4 in Nadakuditi (2014), we write

$$\widetilde{X} = \mathbb{E}_M \,\widetilde{X} + \left(\widetilde{X} - \mathbb{E}\,\widetilde{X}\right) = qX + \left(\widetilde{X} - \mathbb{E}\,\widetilde{X}\right) = qX + \Delta_S,\tag{99}$$

where we define $\Delta_S = (\tilde{X} - \mathbb{E}\tilde{X})$. We will first control the size of $\mathbb{E} ||\Delta_S||_2$. Then, noting that the tSVD-DMD algorithm performs DMD on a truncated SVD \hat{X}_k of \tilde{X} , we will bound the error in estimating X and X^+ from the low rank approximation of \tilde{X} . That is, we will bound the deviation of the estimated singular vectors $\hat{\mathbf{u}}_i$ and $\hat{\mathbf{v}}_i$ and values $\hat{\sigma}_i$ from the true values \mathbf{u}_i , \mathbf{v}_i , and σ_i , respectively, using the results from O'Rourke et al. (2018). We will then compute the estimation error in $(\hat{X}_{(0)}^{\tau})^+$ and $\hat{X}_{(1)}^{\tau}$, and hence write

$$\widetilde{A} = \widehat{X}_{(1)}^{\tau} \left[\widehat{X}_{(0)}^{\tau} \right]^+ = \widehat{A} + \Delta_A.$$

We will bound the size of Δ_A , and then bound the error in the eigenvectors of \widetilde{A} from those of \widehat{A} . The final result will follow by an application of the triangle inequality.

F.1 Bounding $\mathbb{E} \|\Delta_S\|_2$

The first tool is a result of Latała (Latała, 2005):

$$\mathbb{E}\,\sigma_1(\Delta_S) \le C \left[\max_i \sqrt{\sum_j \mathbb{E}(\Delta_S)_{i,j}^2} + \max_j \sqrt{\sum_i \mathbb{E}(\Delta_S)_{i,j}^2} + \sqrt[4]{\sum_{i,j} \mathbb{E}(\Delta_S)_{i,j}^4} \right],\tag{100}$$

for some constant C > 0. We find that

$$\mathbb{E}\,\sigma_1(\Delta_S) \le g(n, p, k, q) \tag{101}$$

where

$$g(n, p, k, q) = O\left(\sqrt[4]{q(1-q)}d_1k \times \max\left\{n^{1/4-\alpha}p^{1/4-\beta}, n^{-\alpha}, p^{-\beta}\right\}\right),$$
 (102)

Next, we need a bound on the probability that $\mathbb{E} \|\Delta_S\|_2$ is close to $\|\Delta_S\|_2$. Noting that the first singular value is a 1-Lipschitz, convex function, and that

$$|(\Delta_S)_{i,j}| \le O\left(d_1 n^{-\alpha} p^{-\beta} k\right),$$

we may apply Talagrand's concentration inequality (Tao, 2012, Theorem 2.1.13, pp. 73):

$$\mathbb{P}\left[\left|\sigma_1(\Delta_S) - \mathbb{E}\,\sigma_1(\Delta_S)\right| > t\right] \le 2\exp\left(-ct^2\frac{n^{2\alpha}p^{2\beta}}{d_1^2k^2}\right) = 2\exp\left(-c\gamma t^2\right),\tag{103}$$

for some constant c > 0.

F.2 The Low Rank Approximation

We are often working in and interested in the finite-sample setting. What can we say here about the low rank approximation of \tilde{X} ? We apply the results from O'Rourke et al. (2018). Given the low-rank approximation that fills in the missing entries, we have an estimate \hat{X} of qX. Then, we have \hat{X}_0^+ and \hat{X}_1 that are passed into the DMD algorithm.

Given \widetilde{X} , we will characterize how far \widehat{X} is from qX. Then, (by assumptions on the density of qX) these bounds are close to those for $X_{(1)}$ and $X_{(0)}$, and we can apply them to write $\widehat{X}^+_{(0)}$ as $\frac{1}{q}X^+_{(0)} + \Delta_{S_0}$ and $\widehat{X}_{(1)}$ as $qX_{(1)} + \Delta_{S_1}$. Furthermore, we assume that we have oracular knowledge of the rank k.

F.2.1 THE SINGULAR VECTORS OF \widetilde{X}

We have previously found that

$$\mathbb{P}\left(|\sigma_1(\Delta_S)| > \tilde{t}\right) \le 2\exp\left(-c_0\gamma(\tilde{t} - g(n, p, k, q))^2\right).$$

Let $t = \tilde{t} - g(n, p, k, q)$ for some \tilde{t} .

Recall that for two unit norm vectors \mathbf{x} and \mathbf{y} ,

$$\sin^2 \angle (\mathbf{x}, \mathbf{y}) = 1 - (\mathbf{x}^T \, \mathbf{y})^2 \le \epsilon^2$$

means that if $\mathbf{x}^T \mathbf{y} \ge 0$,

$$\|\mathbf{x} - \mathbf{y}\|_2^2 = 2\left(1 - \mathbf{x}^T \mathbf{y}\right) \le 2\left(1 - \sqrt{1 - \epsilon^2}\right) \le 2\epsilon^2.$$

Applying Corollary 20 from O'Rourke et al. (2018) and noting that $\|\Delta_S\|_2 \le t$ with high probability, we have that

$$\sin \angle (\mathbf{v}_i, \widehat{\mathbf{v}}_i) \le 8\sqrt{2} \frac{\sqrt{k}}{\delta_{\sigma,q}} \left[t(\sqrt{k}+1) + t^2 \right], \tag{104}$$

with probability at least

$$\left[1 - 24 \cdot 9^k \exp\left(-\gamma \frac{\delta_{\sigma,q}^2}{64}\right) - 8 \cdot 81^k \exp\left(-\gamma k \frac{t^2}{16}\right)\right] \cdot \left[1 - 2\exp\left(-c_0 \gamma t^2\right)\right].$$
(105)

Then, if V contains the first k right singular vectors of X, and assuming that $t \to 0$ and that $\delta_{\sigma,q} \neq 0$, we have that

$$\left\| V - \widehat{V} \right\|_{F} \le O\left(\frac{k^{2}t}{\delta_{\sigma,q}}\right),\tag{106}$$

with probability at least

$$1 - O\left(9^k \exp\left(-\gamma \frac{\delta_{\sigma,q}^2}{64}\right)\right) - O\left(81^k \exp\left(-\gamma k \frac{t^2}{16}\right)\right) - O\left(\exp\left(-c_0 \gamma t^2\right)\right).$$
(107)

We have an identical result for U and \hat{U} .

F.2.2 The Singular Values of \widetilde{X}

Applying Theorem 23 from O'Rourke et al. (2018), we next have that

$$\widehat{\sigma}_j(\widetilde{X}) \ge \sigma_j(qX) - t \tag{108}$$

with probability at least

$$1 - 4 \cdot 9^j \exp\left(-c_0 \gamma \frac{t^2}{16}\right),\tag{109}$$

and that

$$\widehat{\sigma}_j(\widetilde{X}) \le \sigma_j(qX) + \sqrt{kt} + 2\sqrt{j}\frac{t^2}{\sigma_j(qX)} + j\frac{t^3}{(\sigma_j(qX))^2},\tag{110}$$

with probability at least

$$1 - 4 \cdot 81^k \exp\left(-c_0 \gamma \frac{t}{16}\right) - 2 \exp\left(-c_0 \gamma t^2\right). \tag{111}$$

It follows that

$$|\hat{\sigma}_{i} - \sigma_{i}| \le t(\sqrt{k} + 1) + 2\sqrt{j}\frac{t^{2}}{\sigma_{j}(qX)} + j\frac{t^{3}}{(\sigma_{j}(qX))^{2}}$$
(112)

with probability at least

$$1 - 4 \cdot 81^k \exp\left(-c_0 \gamma \frac{t}{16}\right) - 2 \exp\left(-c_0 \gamma t^2\right) - 4 \cdot 9^j \exp\left(-c_0 \gamma \frac{t^2}{16}\right).$$
(113)

Lemma 19 For positive scalars a, x, and y,

$$\frac{1}{x-y} \le \frac{1}{x} + ay$$

if y > x or if

$$x \ge \sqrt{\frac{1}{a}} \text{ and } y \le x - \frac{1}{ax}$$

Moreover,

$$\frac{1}{x+y} \ge \frac{1}{x} - ay$$

if

$$x \ge \sqrt{\frac{1}{a}}$$

or if

$$0 < x \le \sqrt{\frac{1}{a}} \text{ and } y > \frac{1}{ax} - x.$$

Applying the lemma, we find that if $t \leq \frac{3}{4}\sigma_k(qX)$ (true for sufficiently large n and p, by assumption), we may write

$$\left|\frac{1}{\widehat{\sigma}_j} - \frac{1}{\sigma_j(qX)}\right| \le \frac{4}{\sigma_k^2} \left[(\sqrt{k} + 1)t + 2\sqrt{j}\frac{t^2}{\sigma_j} + j\frac{t^3}{\sigma_j^2} \right]$$

with probability at least (113).

Then, it follows that

$$\left\|\Sigma - \widehat{\Sigma}\right\|_{F} \le O\left(kt\right) \text{ and } \left\|\Sigma^{+} - \widehat{\Sigma^{+}}\right\|_{F} \le O\left(\frac{kt}{\sigma_{k}^{2}}\right),$$
 (114a)

with probability at least

$$1 - O\left(81^k \cdot k \cdot \exp\left(-c\frac{\gamma t^2}{16}\right)\right). \tag{114b}$$

We have assumed that $\sigma_k \not\rightarrow 0$ and that $t^2 \gamma \not\rightarrow 0$.

F.2.3 The Error in \widehat{X}

Finally, we may combine all of the above results and write the following where if $qX = U\Sigma V^T$ is the (thin) SVD of qX:

$$\widehat{X} = (U + \Delta_U) (\Sigma + \Delta_{\Sigma,q}) (V + \Delta_V)^T
= X + U\Sigma \Delta_V^T + U\Delta_{\Sigma,q} V^T + U\Delta_{\Sigma,q} \Delta_V^T
+ \Delta_U \Sigma V^T + \Delta_U \Sigma \Delta_V^T + \Delta_U \Delta_{\Sigma,q} V^T + \Delta_U \Delta_{\Sigma,q} \Delta_V^T.$$
(115)

Then we may write $\hat{X} = qX + \Delta_X$, where Δ_X is defined as all but the first term in (115). We now plug in our bounds for the sizes of the Δ terms, note that each U and V add factors of \sqrt{k} to the Frobenius norm, and note that Σ adds a factor bounded by $\sqrt{k}\sigma_1(qX)$. Then, when g is sufficiently small, we have that

$$\|\Delta_X\|_F \le O\left(k^3 t \frac{\sigma_1(qX)}{\delta_{\sigma,q}}\right),\tag{116}$$

with probability at least

$$1 - O\left(k \cdot 81^k \exp\left(-c_0 \gamma k t^2 / 16\right)\right) - O\left(k \cdot 9^k \exp\left(-c_0 \gamma k \delta_{\sigma,q} / 64\right)\right).$$
(117)

The result for \widehat{X}^+ is similar: we may expand \widehat{X}^+ as we did for \widehat{X} in (115), and obtain that with the same probability, we have $\widehat{X}^+ = X^+ + \Delta_{X^+}$, where

$$\|\Delta_{X^+}\|_F \le O\left(k^3 t \frac{1}{\delta_{\sigma,q}}\right). \tag{118}$$

F.3 Using \widehat{X}_k to estimate \widehat{A}

Next, we consider the estimation of \widehat{A} with

$$\widetilde{A} = \widehat{X}_{(1)}^{\tau} \left[\widehat{X}_{(0)}^{\tau} \right]^+.$$

That is, we estimate \hat{X} , and take the sub-matrices $\hat{X}_{(1)}^{\tau}$ and $\hat{X}_{(0)}^{\tau}$ as inputs to DMD. Our previous bounds may be applied with g(n, p, k, q) replaced with $\sqrt{\tau}g(n, p, k, q)$: note that the sum of squares of the norms of τ columns of X is bounded by

$$kd_1^2 \tau n^{-2\alpha}$$

and all of these factors except τ appear in $g(n, p, k, q)^2$. Writing $\widehat{X}_{(1)}^{\tau} = X_{(1)} + \Delta_{X_1}$ and $\left(\widehat{X}_{(0)}^{\tau}\right)^+ = X_{(0)}^+ + \Delta_{X_0^+}$, we may write $\widetilde{A} = \widehat{A} + \Delta_A$, where Δ_A is the sum of all but the first term in

$$\widetilde{A} = X_{(1)}X_{(0)}^{+} + \Delta_{X_1}X_{(0)}^{+} + X_{(1)}\Delta_{X_0^{+}} + \Delta_{X_1}\Delta_{X_0^{+}}.$$
(119)

Note that we have dropped the au dependence for ease of reading. Each factor of $X_{(1)}$ adds

$$\sigma_1(qX_{(1)})\sqrt{k}$$

to the Frobenius norm, and each factor of $X_{(0)}^+$ adds

$$\sqrt{k}/\sigma_k(qX_{(0)})$$

Hence, we may write

$$\|\Delta_A\|_F \le O\left(\frac{\sqrt{k}}{\sigma_k(qX_0)} \|\Delta_{X_1}\|_F + \sqrt{k}\sigma_1(qX_1) \left\|\Delta_{X_0^+}\right\|_F\right).$$
(120)

Ideally, we would have (120) in terms of X. First, note that by the Cauchy Interlacing Theorem (Fisk, 2005),

$$\sigma_1(qX_{(1)}) \le \sigma_1(qX).$$

It follows that we may replace $X_{(1)}$ with X without any further work.

Since $X_{(0)}$ has the same singular values as a version of X with the last τ columns set to 0, we may replace $X_{(0)}$ with a perturbation of X, denoted by $\widetilde{X}_{(0)}$:

$$\widetilde{X}_{(0)} = X + \widetilde{\Delta}_{X_0},$$

where

$$\left\|\widetilde{\Delta}_{X_0}\right\|_F \le \sqrt{k\tau} d_1 n^{-\alpha} \le \sqrt{\frac{\tau}{\sqrt{q(1-q)}}} \times g(n, p, k, q).$$

An application of the Weyl Inequality (Weyl, 1912) yields that

$$\frac{1}{\sigma_k(qX_{(0)})} = \frac{1}{\sigma_k(q\widetilde{X}_{(0)})} \le \frac{1}{\sigma_k(qX) - q\widetilde{\Delta}_{X_0}}.$$

By assumption, $\sigma_k(X)$ does not have limit 0. Moreover, by assumption, the norm of $\widetilde{\Delta}_{X_0}$ does have limit zero. Hence, for sufficiently large n, we may write

$$\frac{1}{\sigma_k(qX_{(0)})} \le \frac{1}{\sigma_k(qX)} + \frac{1}{q}O\left(\left\|\widetilde{\Delta}_{X_0}\right\|_F\right) \le \frac{1}{\sigma_k(qX)} + \frac{\sqrt{\tau}}{q}O(g(n, p, k, q)).$$

Now, let t = ag(n, p, k, q) for some a > 1. Putting the previous work together, we find that

$$\|\Delta_A\|_F \le O\left(k^{7/2}a\sqrt{\tau}g(n,p,k,q)\frac{\sigma_1(qX)}{\delta_{\sigma,q}}\right).$$
(121)

This bound holds with probability at least

$$1 - O\left(k \cdot 81^k \exp\left(-\left(1 - \frac{1}{a}\right)^2 c_0 \gamma \frac{\left(\sqrt{\tau}g(n, p, k, q)\right)^2}{16}\right)\right) - O\left(k \cdot 9^k \exp\left(-c_0 \gamma \frac{\delta_{\sigma, q}}{64}\right)\right).$$
(122)

F.4 The DMD Eigenvectors

Finally, we have previously bounded the deviation of $\widehat{A} = X_{(1)}X_{(0)}^+$ from $Q\Lambda Q^+$. We have just bounded the deviation of \widetilde{A} from \widehat{A} due to missing data. We may combine the effects of missing data and the deterministic noiseless deviation bound via the triangle inequality. Then, we apply the the union bound over the k eigenvectors. Let $\epsilon_{d,v}^2$ be the deterministic deviation of the \mathbf{q}_k , i.e., the right-hand side of (43a). Then, with probability at least

$$1 - O\left(k^2 \cdot 81^k \exp\left(-\left(1 - \frac{1}{a}\right)^2 c_0 \gamma \frac{\tau \left(g(n, p, k, q)\right)^2}{16}\right)\right) - O\left(k^2 \cdot 9^k \exp\left(-c_0 \gamma \frac{\delta_{\sigma, q}}{64}\right)\right),\tag{123}$$

$$\sum_{i=1}^{k} \|\widehat{\mathbf{q}}_{i} - p_{i} \,\mathbf{q}_{i}\|_{2}^{2} \leq O\left(\frac{\tau}{q^{2}} a^{2} \left(g(n, p, k, q)\right)^{2} \frac{\sigma_{1}^{2}(X)}{\delta_{\sigma}^{2}} \frac{k^{8}}{\delta_{L}^{2}} + \epsilon_{d, v}^{2}\right),\tag{124}$$

where we have adapted the final step in the proof of Theorem 2.

Finally, let $\epsilon_{d,e}^2$ be the deterministic deviation of the L_{ii} , i.e., the right-hand side of (43c). Once again adapting the final step in the proof of Theorem 2, we have that for each L_{ii} , there is an eigenvalue of \widetilde{A} such that

$$|L_{ii} - \lambda_i|^2 \le O\left(\frac{\tau}{q^2} a^2 \left(g(n, p, k, q)\right)^2 \frac{\sigma_1^2(X)}{\delta_\sigma^2} k^7 + \epsilon_{d, e}^2\right),\tag{125}$$

with probability at least (123).

References

Luís B Almeida. MISEP–Linear and nonlinear ICA based on mutual information. Journal of Machine Learning Research, 4(Dec):1297–1318, 2003.

- Shun-ichi Amari, Andrzej Cichocki, and Howard H Yang. Recurrent neural networks for blind separation of sources. In *Proc. Int. Symp. NOLTA.*, 1995.
- Joakim Andén and José Luis Romero. Multitaper estimation on arbitrary domains. *arXiv preprint arXiv:1812.03225*, 2018.
- Behtash Babadi and Emery N Brown. A review of multitaper spectral analysis. *IEEE Transactions* on Biomedical Engineering, 61(5):1555–1564, 2014.
- Shervin Bagheri. Koopman-mode decomposition of the cylinder wake. *Journal of Fluid Mechanics*, 726:596–623, 2013.
- Zhe Bai, Eurika Kaiser, Joshua L Proctor, J Nathan Kutz, and Steven L Brunton. Dynamic Mode Decomposition for compressive system identification. *arXiv preprint arXiv:1710.07737*, 2017.
- Emilio Barocio, Bikash C Pal, Nina F Thornhill, and Arturo Roman Messina. A Dynamic Mode Decomposition framework for global power system oscillation analysis. *IEEE Transactions on Power Systems*, 30(6):2902–2912, 2015.
- Adel Belouchrani, Karim Abed-Meraim, J-F Cardoso, and Eric Moulines. A Blind Source Separation technique using second-order statistics. *IEEE Transactions on signal processing*, 45(2): 434–444, 1997.
- Erik Berger, Mark Sastuba, David Vogt, Bernhard Jung, and Heni Ben Amor. Estimation of perturbations in robotic behavior using Dynamic Mode Decomposition. *Advanced Robotics*, 29(5): 331–343, 2015.
- Philemon Brakel and Yoshua Bengio. Learning independent features with adversarial nets for nonlinear ica. *arXiv preprint arXiv:1710.05050*, 2017.
- Jean-François Cardoso and Antoine Souloumiac. Blind beamforming for non-Gaussian signals. In *IEE proceedings F (radar and signal processing)*, volume 140, pages 362–370. IET, 1993.
- Kevin K Chen, Jonathan H Tu, and Clarence W Rowley. Variants of Dynamic Mode Decomposition: Boundary condition, Koopman, and Fourier analyses. *Journal of nonlinear science*, 22(6):887– 915, 2012.
- Seungjin Choi, Andrzej Cichocki, Hyung-Min Park, and Soo-Young Lee. Blind Source Separation and Independent Component Analysis: A review. *Neural Information Processing-Letters and Reviews*, 6(1):1–57, 2005.
- Nelida Črnjarić-Žic, Senka Maćešić, and Igor Mezić. Koopman operator spectrum for random dynamical system. *arXiv preprint arXiv:1711.03146*, 2017.
- Mark A Davenport and Justin Romberg. An overview of low-rank matrix recovery from incomplete observations. *IEEE Journal of Selected Topics in Signal Processing*, 10(4):608–622, 2016.
- James W Demmel. Applied numerical linear algebra, volume 56. SIAM, 1997.
- Carl Eckart and Gale Young. The approximation of one matrix by another of lower rank. *Psychometrika*, 1(3):211–218, 1936.

- Jan Eriksson and Visa Koivunen. Blind identifiability of class of nonlinear instantaneous ICA models. In 2002 11th European Signal Processing Conference, pages 1–4. IEEE, 2002.
- Steve Fisk. A very short proof of Cauchy's interlace theorem for eigenvalues of Hermitian matrices. *Am. Math. Mon.*, 112(math. CA/0502408):118, 2005.
- Emad M Grais, Mehmet Umut Sen, and Hakan Erdogan. Deep neural networks for single channel source separation. In *Acoustics, Speech and Signal Processing (ICASSP), 2014 IEEE International Conference on*, pages 3734–3738. IEEE, 2014.
- Edward J Hannan. The uniform convergence of autocovariances. *The Annals of Statistics*, pages 803–806, 1974.
- Alfred Hanssen. Multidimensional multitaper spectral estimation. *Signal Processing*, 58(3):327–332, 1997.
- Maziar S Hemati, Clarence W Rowley, Eric A Deem, and Louis N Cattafesta. De-biasing the Dynamic Mode Decomposition for applied Koopman spectral analysis of noisy datasets. *Theoretical* and Computational Fluid Dynamics, 31(4):349–368, 2017.
- An Hong-Zhi, Chen Zhao-Guo, and Edward J Hannan. Autocorrelation, autoregression and autoregressive approximation. *The Annals of Statistics*, pages 926–936, 1982.
- A. J. Hyvarinen and H. Morioka. Nonlinear ICA of temporally dependent stationary sources. Proceedings of Machine Learning Research, 2017.
- Aapo Hyvarinen. Fast and robust fixed-point algorithms for Independent Component Analysis. IEEE transactions on Neural Networks, 10(3):626–634, 1999.
- Aapo Hyvarinen and Hiroshi Morioka. Unsupervised feature extraction by time-contrastive learning and nonlinear ICA. In Advances in Neural Information Processing Systems, pages 3765–3773, 2016.
- Aapo Hyvarinen, Hiroaki Sasaki, and Richard E Turner. Nonlinear ICA using auxiliary variables and generalized contrastive learning. *arXiv preprint arXiv:1805.08651*, 2018.
- Mihailo R Jovanović, Peter J Schmid, and Joseph W Nichols. Sparsity-promoting dDynamic Mode Decomposition. *Physics of Fluids*, 26(2):024103, 2014.
- Gaetan Kerschen, Jean-claude Golinval, Alexander F Vakakis, and Lawrence A Bergman. The method of Proper Orthogonal Decomposition for dynamical characterization and order reduction of mechanical systems: An overview. *Nonlinear dynamics*, 41(1-3):147–169, 2005.
- J. Kutz, S. Brunton, B. Brunton, and J. Proctor. *Dynamic Mode Decomposition*. Society for Industrial and Applied Mathematics, Philadelphia, PA, 2016. doi: 10.1137/1.9781611974508. URL https://epubs.siam.org/doi/abs/10.1137/1.9781611974508.
- Rafał Latała. Some estimates of norms of random matrices. Proceedings of the American Mathematical Society, 133(5):1273–1282, 2005.

- Te-Won Lee. Independent Component Analysis. In *Independent component analysis*, pages 27–66. Springer, 1998.
- Bethany Lusch, J Nathan Kutz, and Steven L Brunton. Deep learning for universal linear embeddings of nonlinear dynamics. *Nature communications*, 9(1):4950, 2018.
- Jordan Mann and J Nathan Kutz. Dynamic Mode Decomposition for financial trading strategies. *Quantitative Finance*, 16(11):1643–1655, 2016.
- Andreas Mardt, Luca Pasquali, Hao Wu, and Frank Noé. VAMPnets for deep learning of molecular kinetics. *Nature communications*, 9(1):5, 2018.
- Markus Matilainen, Klaus Nordhausen, and Joni Virta. On the number of signals in multivariate time series. In *International Conference on Latent Variable Analysis and Signal Separation*, pages 248–258. Springer, 2018.
- Takeru Matsuda and Aapo Hyvarinen. Estimation of non-normalized mixture models and clustering using deep representation. *arXiv preprint arXiv:1805.07516*, 2018.
- Carl D Meyer and Gilbert W Stewart. Derivatives and perturbations of eigenvectors. *SIAM Journal* on *Numerical Analysis*, 25(3):679–691, 1988.
- Igor Mezić. Analysis of fluid flows via spectral properties of the Koopman operator. *Annual Review* of Fluid Mechanics, 45:357–378, 2013.
- Jari Miettinen, Katrin Illner, Klaus Nordhausen, Hannu Oja, Sara Taskinen, and Fabian J Theis. Separation of uncorrelated stationary time series using autocovariance matrices. *Journal of Time Series Analysis*, 37(3):337–354, 2016.
- Jari Miettinen, Klaus Nordhausen, and Sara Taskinen. Blind Source Separation based on joint diagonalization in R: The packages JADE and BSSasymp. *Journal of Statistical Software*, 76(2): 1–31, 2017. doi: 10.18637/jss.v076.i02.
- Yoshiki Mitsui, Daichi Kitamura, Shinnosuke Takamichi, Nobutaka Ono, and Hiroshi Saruwatari. Blind Source Separation based on independent low-rank matrix analysis with sparse regularization for time-series activity. In Acoustics, Speech and Signal Processing (ICASSP), 2017 IEEE International Conference on, pages 21–25. IEEE, 2017.
- Raj Rao Nadakuditi. OptShrink: An algorithm for improved low-rank signal matrix denoising by optimal, data-driven singular value shrinkage. *IEEE Transactions on Information Theory*, 60(5): 3002–3018, 2014.
- Sean O'Rourke, Van Vu, and Ke Wang. Random perturbation of low rank matrices: Improving classical bounds. *Linear Algebra and its Applications*, 540:26–59, 2018.
- Emanuel Parzen. On consistent estimates of the spectrum of a stationary time series. *The Annals of Mathematical Statistics*, pages 329–348, 1957.
- S Pendergrass, Steven L Brunton, J Nathan Kutz, N Benjamin Erichson, and Travis Askham. Dynamic Mode Decomposition for background modeling. In 2017 IEEE International Conference on Computer Vision Workshops (ICCVW), pages 1862–1870. IEEE, 2017.

- Arvind Prasadan and Raj Rao Nadakuditi. The finite sample performance of Dynamic Mode Decomposition. In Signal and Information Processing (GlobalSIP), 2018 IEEE Global Conference on, pages 1–5. IEEE, 2018.
- Clarence W Rowley, Igor Mezić, Shervin Bagheri, Philipp Schlatter, and Dan S Henningson. Spectral analysis of nonlinear flows. *Journal of fluid mechanics*, 641:115–127, 2009.
- Peter J Schmid. Dynamic Mode Decomposition of numerical and experimental data. *Journal of fluid mechanics*, 656:5–28, 2010.
- Ari Shapiro, Yong Cao, and Petros Faloutsos. Style components. In *Proceedings of Graphics Interface 2006*, pages 33–39. Canadian Information Processing Society, 2006.
- Naoya Takeishi, Yoshinobu Kawahara, Yasuo Tabei, and Takehisa Yairi. Bayesian dynamic mode decomposition. In Proceedings of the Twenty-Sixth International Joint Conference on Artificial Intelligence, IJCAI-17, pages 2814–2821, 2017. doi: 10.24963/ijcai.2017/392. URL https: //doi.org/10.24963/ijcai.2017/392.
- Akaysha C Tang, Jing-Yu Liu, and Matthew T Sutherland. Recovery of correlated neuronal sources from eeg: the good and bad ways of using sobi. *Neuroimage*, 28(2):507–519, 2005.
- Terence Tao. Topics in random matrix theory, volume 132. American Mathematical Soc., 2012.
- Lang Tong, VC Soon, Yih-Fang Huang, and RALR Liu. AMUSE: A new blind identification algorithm. In *Circuits and Systems*, 1990., IEEE International Symposium on, pages 1784–1787. IEEE, 1990.
- Nikolaus F Troje. Decomposing biological motion: A framework for analysis and synthesis of human gait patterns. *Journal of vision*, 2(5):2–2, 2002a.
- Nikolaus F Troje. The little difference: Fourier based gender classification from biological motion. *Dynamic perception*, pages 115–120, 2002b.
- Jonathan H Tu, Clarence W Rowley, Dirk M Luchtenburg, Steven L Brunton, and J Nathan Kutz. On Dynamic Mode Decomposition: Theory and applications. *Journal of Computational Dynamics*, 1(2):391–421, 2014.
- Munetoshi Unuma, Ken Anjyo, and Ryozo Takeuchi. Fourier principles for emotion-based human figure animation. In *Proceedings of the 22nd annual conference on Computer graphics and interactive techniques*, pages 91–96. Citeseer, 1995.
- Hermann Weyl. Das asymptotische Verteilungsgesetz der Eigenwerte linearer partieller Differentialgleichungen (mit einer Anwendung auf die Theorie der Hohlraumstrahlung). *Mathematische Annalen*, 71(4):441–479, 1912.
- James Hardy Wilkinson. *The algebraic eigenvalue problem*, volume 87. Clarendon Press Oxford, 1965.
- Matthew O Williams, Ioannis G Kevrekidis, and Clarence W Rowley. A data–driven approximation of the Koopman operator: Extending Dynamic Mode Decomposition. *Journal of Nonlinear Science*, 25(6):1307–1346, 2015.

- Bo Yang, Xiao Fu, Nicholas D Sidiropoulos, and Kejun Huang. Learning nonlinear mixtures: Identifiability and algorithm. *arXiv preprint arXiv:1901.01568*, 2019.
- Hao Zhang, Clarence Rowley, Eric Deem, and Louis Cattafesta. Online Dynamic Mode Decomposition for time-varying systems. *Bulletin of the American Physical Society*, 62, 2017.