PhytoKeys 74: 97–106 (2016) doi: 10.3897/phytokeys.74.10380 http://phytokeys.pensoft.net





Isoetes mississippiensis: A new quillwort from Mississippi, USA

Peter W. Schafran¹, Steven W. Leonard², Rebecca D. Bray¹, W. Carl Taylor³, Lytton J. Musselman¹

1 Department of Biological Sciences, Old Dominion University, Norfolk, Virginia 23529-0266 **2** Wiggins, Mississippi 39577 **3** Department of Botany, National Museum of Natural History, Washington, DC 20560-0166

Corresponding author: Peter W. Schafran (pscha005@odu.edu)

Academic editor: Pavel Stoev | Received 2 September 2016 | Accepted 31 October 2016 | Published 8 November 2016

Citation: Schafran PW, Leonard SW, Bray RD, Taylor WC, Musselman LJ (2016) *Isoetes mississippiensis*: A new quillwort from Mississippi, USA. PhytoKeys 74: 97–106. doi: 10.3897/phytokeys.74.10380

Abstract

Isoetes mississippiensis S.W. Leonard, W.C. Taylor, L.J. Musselman and R.D. Bray (Isoetaceae, Lycopodiophyta) is a new species known from two sites along tributaries of the Pearl River in southern Mississippi. This species is distinguished from other species in the southeastern United States by a combination of character states including a basic diploid (2n=22) chromosome count, laevigate megaspores, and a narrow velum covering less than one-third of the adaxial sporangium wall.

Keywords

Isoetes, Isoëtaceae, lycophyte, quillwort, Mississippi

Introduction

Isoetes (Isoetaceae) is a cosmopolitan genus of heterosporous lycophytes containing 200–300 species (Hickey et al. 2003; Troia et al. 2016). Lycophytes have an extensive fossil record dating from the Devonian and a morphology so conserved that members of the genus *Isoetes* are recognized in the Triassic (Pigg 2001). Extant species are widely distributed from the tropics to the sub-arctic (Troia et al. 2016). They range in habitat

from evergreen aquatics to seasonal terrestrials. Resembling a tuft of chives or grass, they are easily overlooked in the field.

In spite of their antiquity, widespread distribution, and diverse ecological adaptations, *Isoetes* species are remarkably uniform in their morphology. Plants appear simple in form with a lobed subterranean rootstock producing a tuft of linear sporophylls above and below roots along a groove between the lobes. This apparent morphological simplicity makes it easy to recognize a member of the genus, but difficult to distinguish species. Earlier taxonomists relied primarily on habitat, megaspore texture, and megaspore size to separate taxa (Engelmann 1882; Pfeiffer 1922; Reed 1965; Boom 1982). More recently, chromosome counts and molecular markers have been used to further define taxa and infer their phylogeny (Taylor et al. 1993, Hoot et al. 2004; Heafner and Bray 2005; Rosenthal et al. 2014).

Ornamentation and size of megaspores and microspores are important morphological features used to identify species of *Isoetes*. Pfeiffer (1922) erected four sections based on the megaspore ornamentation types cristate, echinate, reticulate, and tuberculate. While these sections are no longer recognized as having phylogenetic value in the genus, the emphasis on macro-ornamentation for identification remains (Brunton 2015). Several categories for megaspores (cristate, echinate, laevigate, psilate, reticulate, rugulate, and tuberculate) and microspores (aculeate, cristate, echinate, laevigate, and psilate) are accepted, though there can be gradation between categories (Taylor et al. 1993; Musselman 2002). Micro-ornamentation of megaspores and microspores is sometimes recognized, but has not been included in any recent taxonomic treatments of the genus (Reed 1965; Boom 1982; Taylor et al. 1993; Brunton 2015). Generally, megaspore size increases with ploidy level (Pereira et al. 2015; Brunton 2015).

The habitat of species of *Isoetes* can be fairly specific and is often used in taxonomic treatments (Engelmann 1882; Reed 1965; Taylor et al. 1993; Brunton 2015). Species are generally segregated as aquatic, amphibious, or terrestrial, based on the proportion of their growing season spent in water (Engelmann 1882; Taylor et al. 1993). Some species occur only in certain habitats, such as rock pools, calcareous glades, oligotrophic lakes, and swamp forests. Widespread species such as *I. melanopoda* Gay and Durieu (s.s.) and *I. engelmannii* Braun have more varied habitat preference (Taylor et al. 1993; Brunton 2015).

Characteristics of sporophylls and rootstocks of *Isoetes* may also provide taxonomic information, though the utility of some of these features is questionable. Velum coverage of the sporangium, sporangium shape, sporangium wall coloration, and sporophyll length, number, color, and shape are sometimes used for species identification, but these character states can be subtle and it is unclear how they may be influenced by environmental conditions (Engelmann 1882, Pfeiffer 1922; Reed 1965, Boom 1982, Taylor et al. 1993, Brunton 2015). Cultivated plants often appear different than those *in situ*, and spore development, photosynthetic pathways, and gene expression are significantly altered by water conditions (Brunton 2015; Yang and Liu 2016). However, the *gestalt* formed from the combination of these characters usually leads experts to accurate field identification.

While searching for populations of *Isoetes louisianensis* in southwestern Pearl River Co., MS, in the spring of 1996, one of us (Leonard) discovered a population of *Isoetes* that did not appear to be *I. louisianensis* or any other known species. These plants had very long and numerous sporophylls bearing megaspores with a smooth surface rather than an irregularly reticulate texture that is typical of *I. louisianensis* megaspores. In addition, the megaspores of this plant were noticeably smaller than those of *I. louisianensis*. Further investigation turned up a second population downstream in Lotts Creek. Both of these waterways are tributaries of the Pearl River, converging near Picayune, MS.

Methods

Field work was performed in 1996, 1998, and 2013 to obtain specimens for further study. Specimens were deposited in the Old Dominion University herbarium (ODU). Length and width of the rootstock, sporophylls, and sporangia were measured for 10 individuals. Megaspores and microspores were removed from sporangia, cleaned by sonication in distilled water for 90 seconds, and dried on a slide warmer at maximum temperature (approximately 60°C). Light images were captured using a Nikon SMZ800 stereomicroscope with attached Digital Sight camera, and measurements made within the Digital Sight control panel. Spores were prepared for scanning electron microscopy by coating with 25 nm of gold-palladium using a Cressington high resolution sputter coater (Cressington Scientific Instruments Ltd.). Imaging was performed on a Zeiss EVO MA 15 scanning electron microscope. Chromosome counts were determined by root tip squashing as described in Heafner and Bray (2005). Site descriptions were prepared and lists of associated species were made.

Results

Analysis of morphological characters, chromosome counts, and ecological evaluation leads us to conclude our collections represent an undescribed species of *Isoetes*.

Isoetes mississippiensis S.W. Leonard, W.C. Taylor, L.J. Musselman & R.D. Bray, sp. nov.

urn:lsid:ipni.org:names:77158528-1

Type. USA. Mississippi: Lotts Creek (30.57396°N, 89.76196°W, elevation 14 m), 18 June 2013, *P. Schafran MS-08 L. Musselman, S. Leonard, W. Taylor, M. Alford, and D. McNair* (holotype: US; isotypes: MO, NY, ODU, USMS).

Description. Plants amphibious in and along persistent streams. Rootstock subglobose, bilobed, brown, 0.5–1.0 cm long, 1.0–1.5 cm wide. Roots dichotomously branched. Sporophylls (leaves) linear, bright green, darkening with age, pale toward

base, spirally arranged, erect to spreading, up to 40 cm long and 2.0 mm wide at midlength, in tufts of ca. 20, semi–terete with adaxial surface flattened, becoming more terete distally, with translucent alae ca. 1 mm wide extending along lateral edges from base to ca. one-quarter leaf length, tapering gradually toward apex, abruptly dilated and spatulate toward base where streaks of brown pigmented cells are often evident on pale outer surface of leaf base. Ligule triangular, ca. 1 mm long. Sporangium ovate, most 4–10 mm long, most 4–5 mm wide, adaxial wall spotted to streaked with scattered clusters of brown pigmented cells. Velum incomplete, covering less than one third of sporangium wall. Megaspores globose, white, trilete, macro-ornamentation laevigate with echinate micro-ornamentation, ca. 280–380 μ m in diameter, averaging ca. 340 μ m. Microspores broadly fusiform, macro-ornamentation echinate with bacillate micro-ornamentation, pale brown in mass, monolete, 25–30 μ m long.

Morphology. Rootstocks of all specimens examined vary in length from 0.5–1.0 cm and in width from 1.0–1.5 cm. All rootstocks are subglobose in shape and bilobed. Sporophylls reach a maximum length of 40 cm and maximum width of 2.0 mm at mid-length. Sporangia are 4–10 mm long and 4–5 mm wide. Megaspores are laevigate with echinate micro-ornamentation (Figures 1, 2, 3). Diameter of megaspores varies from 280–380 μ m, with an average of 340 μ m. Microspores are echinate with bacillate micro-ornamentation, and are 25–30 μ m long (Figure 1).

Cytology. Chromosome counts show individuals of *Isoetes mississippiensis* to be diploid (2n=22).

Ecology. Isoetes mississippiensis occurs in sluggish, persistent streams in southern Mississippi (Figure 4). At the Moody Branch locality, the maintained right-of-way of Mississippi Highway 43 allows abundant sunshine to reach the stream and adjacent wetlands. Small bushes and saplings of titi (Cyrilla racemiflora) and red maple (Acer rubrum) are periodically cut down and allowed to fall in the stream. Sediment and detritus provide anchors for herbaceous growth of sedges, rushes, and coarse grasses (Rhynchospora inexpansa, Juncus spp., Erianthus giganteus, Panicum spp.). In the shallow water stream margin is Iris virginica. The woodland edge is suitable habitat for crossvine (Bignonia capreolata) and rattan vine (Berchemia scandens). Upstream where a defined channel is present the overstory consists of swamp black gum (Nyssa biflora), laurel oak (Quercus laurifolia), red maple, and encroaching loblolly pines (Pinus taeda). Shrubs in the understory are Elliott's blueberry (Vaccinium elliottii), yaupon (Ilex vomitoria), and titi. In the upper reaches of Moody Branch, the channel is braided and the water sluggish, more typical of a swamp black gum forest with Rankin's jessamine (Gelsemium rankinii), Virginia willow (Itea virginica), and dog hobble (Viburnum nudum).

After flowing west for several kilometers, Moody Branch turns sharply south just west of Mississippi Highway 43 and eventually merges with Lotts Creek. The forested wetland adds pond cypress (*Taxodium ascendens*) and a dense shrub understory with *Smilax laurifolia*. At the Walkiah Bluff Road crossing of Lotts Creek disturbance has been severe, yet *I. mississippiensis* has revegetated new habitat in the roadside ditch north of the road and on sandbars.

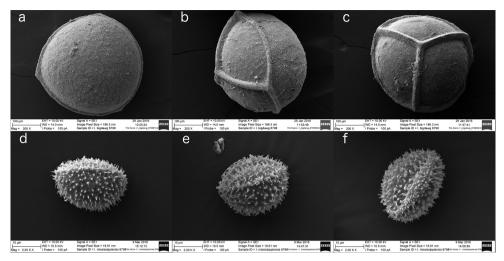


Figure 1. SEMs of megaspores (**a**, **b**, **c**) and microspores (**d**, **e**, **f**) of *I. mississippiensis* displaying distal (**a**, **d**), equatorial (**b**, **e**), and proximal (**c**, **f**) views. Megaspores from Schafran MS-08, microspores from Taylor 6798. Megaspore magnification 200×; microspore magnification 2000×.




Figure 2. SEM detail of megaspore micro-ornamentation. Magnification 2000×.

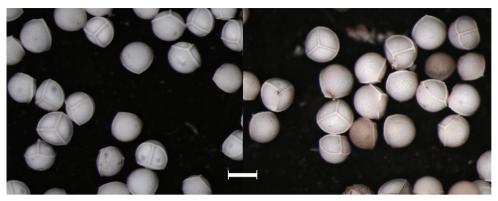


Figure 3. Light microscope image of megaspores of *I. mississippiensis* from Schafran MS-07 (left) and MS-08 (right). Magnification 63×. Scale bar = 0.3 mm.

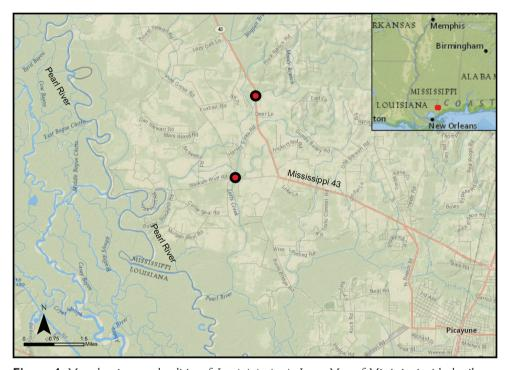


Figure 4. Map showing two localities of *I. mississippiensis*. Inset: Map of Mississippi with detail area highlighted. Map created using ArcGIS software (Esri).

Etymology. This species is named for the state of Mississippi, its only known locality. Specimens examined. Leonard 9393, 9 March 1996 (MMNS); Leonard 9395, 22 March 1996 (MMNS); Leonard 9831, 2 June 1997 (MMNS); Leonard 12405, 12 May 2011 (ODU); Leonard 12406, 12 May 2011 (ODU); Musselman with Taylor, 98908, 17 October 1998 (ODU); Bolin JB-MS-01, 9 January 2009 (ODU); Schafran

MS-07, 18 June 2013 with Musselman, Leonard, Taylor, and Alford (MO; NY; ODU; USMS); Schafran MS-08, 18 June 2013 with Musselman, Leonard, Taylor, and Alford (US; ODU); Taylor 6798, 18 June 2013 with Musselman, Leonard, Schafran, and Alford (US).

Discussion

Evaluation of the morphological and cytological features of *I. missisippiensis* shows it to be distinct from all other taxa in the southeastern US. In the coastal plain of the Gulf Coast states, nine other species are known: *I. appalachiana, I. boomii, I. flaccida s.l., I. hyemalis, I. louisianensis, I. melanopoda s.l., I. microvela, I. texana*, and *I. valida* (Singhurst et al. 2011; Weakley 2015; Brunton 2015). A basic diploid chromosome count (2n=22) plus laevigate megaspore ornamentation separates *I. mississippiensis* from all these taxa except *I. texana* and occasionally *I. melanopoda*. These species may be further separated by presence/absence of phyllopodia, difference in megaspore size, and velum coverage (Table 1). Additionally, the habitats of these species are quite different. *Isoetes mississippiensis* occurs along persistent streams, while *I. texana* is found in freshwater ponds and interdunal swales and *I. melanopoda* grows in wet prairies, soil pockets on rock outcrops, and woodland depressions (Table 1; Singhurst et al. 2011; Taylor et al. 1993).

Key to the Diploid Species of Isoetes of the Gulf Coastal Plain of the United States

1 Megaspores psilate to laevigate, rarely low tuberculate or low rugulate2
Plants at least sometimes with darkened, often sclerified, brown-black leaf
bases; velum coverage generally <15%
2' Plants never with darkened leaf bases; velum coverage usually >15%3
3 Megaspores 280-380 mm; velum coverage 15-30% I. mississippiensis
3' Megaspores 350-405 mm; velum coverage 100%
1' Megaspores tuberculate, reticulate, cristate, or rugulate4
4 Velum coverage 75-100%; microspores papillose
4' Velum coverage less than 75%; microspores echinate5
5 Megaspore ornamentation of tubercles or ridges; velum coverage less than ca.
25%I. melanopoda s.l.
5' Megaspore ornamentation broken reticulate; velum coverage between ca. 25
and 75%

Conservation

Isoetes mississippiensis is known from only two locations along approximately 2 miles of the Lotts Creek—Moody Branch waterway. Neither of these populations is located on

Table 1. Comparison of Gulf Coastal Plain Isoetes.

Character	I. mississippiensis	I. texana	I. flaccida s.l.	I. melanopoda s.l.	I. valida
Ploidy	2n=22	2n=22	2n=22	2n=22	2n=22
Habitat	Persistent streams	Persistent freshwater ponds, interdunal swales	Springs, stream bottoms, river bottoms, ditches	Ephemeral wet prairies, open graminoid swales, woodland pools, soil pockets on rock outcrops	Woodland seepages
Megaspore Ornamentation	Laevigate	Smooth to obscurely rugulose	Low tubercules to broad, interconnected mounds	Low tubercles or ridges	Broken reticulate
Megaspore Size (mm)	280–380 (x=340)	350–405 (no mean reported)	250–500 (no mean reported)	280–440 (x=380–410)	x=450
Microspore Ornamentation	Spinulose/echinate	Papillose	Papillose	Spinulose/echinate	Spinulose/echinate
Microspore Size (mm)	25–30	25–30	25–33	20–30	27
Velum Coverage (%)	15–33	100	80–100	5–15	45–70
Ploidy	2n=44	2n=44	2n=44	2n=66	2n=66
Habitat	Creeks, streams	Blackwater streams	Creek banks, woodland pools, lakes	Slow-flowing woodland streams	Persistent streams in deciduous swamp forests
Megaspore Ornamentation	Irregularly reticulate	Broken reticulate to sub-echinate	Broken reticulate	Cristate to reticulate	Densely reticulate with irregular crests and thin tubercles
Megaspore Size (mm)	500–625 (no mean reported)	400–580 (=522)	450–611(=534)	460–610 (no mean reported)	=527
Microspore Ornamentation	Spinulose/echinate	Spinulose/echinate	Psilate to low tuberculate	Papillose/aculeate	Psilate to low tuberculate
Microspore Size (mm)	25–35	20–31	29–32	25–30	30
Velum Coverage (%)	<50	10–20	20–25	30–50	10

preserved land. Extensive field work is needed to search for additional populations in the nearby Pearl River Wildlife Management Area and Bogue Chitto National Wildlife Refuge.

Acknowledgements

The authors wish to thank Mac Alford and Daniel McNair (University of Southern Mississippi) for their assistance in the field. Funding was provided by the Mary Payne Hogan endowment at Old Dominion University. Scott Whittaker and Liz Zimmer (National Museum of Natural History, Smithsonian Institution) helped generate scanning electron micrographs. We are grateful for the comments of two anonymous reviewers.

References

- Boom BM (1982) Synopsis of *Isoetes* in the southeastern United States. Castanea 47: 38–59.
- Brunton DF (2015) Key to the quillworts (*Isoetes*: Isoetaceae) of the southeastern United States. American Fern Journal 105(2): 86–100. doi: 10.1640/amfj-105-02-86-100.1
- Engelmann G (1882) The genus *Isoetes* in North America. Transactions of the Academy of Science of St Louis 4: 358–390.
- Heafner KD, Bray RD (2005) Taxonomic reassessment of North American granite outcrop *Isoetes* species with emphasis on vegetative morphology and *I. piedmontana* (Pfeiffer) Reed *sensu lato*. Castanea 70(3): 204–221. doi: 10.2179/0008-7475(2005)070[0204:TRONAG]2.0.CO;2
- Hickey RJ, Macluf C, Taylor WC (2003) A re-evaluation of *Isoetes savatieri* Franchet in Argentina and Chile. American Fern Journal 93(3): 126–136. doi: 10.1640/0002-8444(2003)093[01 26:AROISF]2.0.CO;2
- Hoot SB, Napier NS, Taylor WC (2004) Revealing unknown or extinct lineages within *Isoetes* (Isoetaceae) using DNA sequences from hybrids. American Journal of Botany 91(6): 899–904. doi: 10.3732/ajb.91.6.899
- Musselman LJ (2002) Ornamentation of *Isoetes* (Isoetaceae, Lycophyta) microspores. Botanical Review 68(4): 474–487. doi: 10.1663/0006-8101(2002)068[0474:OOIILM]2.0.CO;2
- Pereira JB, Mittelbach M, Labiak PH (2015) Studies on chromosome number and spore size in Brazilian *Isoetes*. American Fern Journal 105(3): 226–237. doi: 10.1640/0002-8444-105.3.226
- Pfeiffer NE (1922) Monograph of the Isoetaceae. Annals of the Missouri Botanical Garden 9(2): 79–233. doi: 10.2307/2990000
- Pigg KB (2001) Isoetalean lycopsid evolution: from the Devonian to the present. American Fern Journal 91(3): 99–114. doi: 10.1640/0002-8444(2001)091[0099:ILEFTD]2.0.CO;2
- Reed CF (1965) *Isoetes* in southeastern United States. Phytologia 12: 369–400. doi: 10.5962/bhl.part.10348
- Rosenthal MA, Rosenthal SR, Johnson G, Taylor WC, Zimmer EA (2014) *Isoetes viridimontana*: a previously unrecognized quillwort from Vermont, USA. American Fern Journal 104(1): 7–15. doi: 10.1640/0002-8444-104.1.7

- Singhurst JR, Rushing AE, Hanks CK, Holmes WC (2011) *Isoetes texana* (Isoetaceae): a new species from the Texas Coastal Bend. Phytoneuron 2011–22: 1–6.
- Taylor WC, Luebke NT, Britton DM, Hickey RJ, Brunton DF (1993) Isoetaceae. Flora of North America Editorial Committee Flora of North America North of Mexico. Vol. 2, New York and Oxford, 64–75.
- Troia A, Pereira JB, Kim C, Taylor WC (2016) The genus *Isoetes* (Isoetaceae): a provisional checklist of the accepted and unresolved taxa. Phytotaxa 277(2): 101–145. doi: 10.11646/phytotaxa.277.2.1
- Weakley AS (2015) Flora of the southern and mid-Atlantic states. University of North Carolina Herbarium, North Carolina Botanical Garden, University of North Carolina Chapel Hill.
- Yang T, Liu X (2015) Comparing photosynthetic characteristics of *Isoetes sinensis* Palmer under submerged and terrestrial conditions. Scientific Reports 5: 17783. doi: 10.1038/srep17783
- Yang T, Liu X (2016) Comparative transcriptome analysis of *Isoetes sinensis* under terrestrial and submerged conditions. Plant Molecular Biology Reporter 34(1): 136–145. doi: 10.1007/s11105-015-0906-6