Biodiversity and seasonality of Pyraloidea (Lepidoptera) in the woody savannah belt in Mali

Alexander N. Poltavsky¹, Vasiliy D. Kravchenko^{2*}, Mohammed M. Traore³, Sekou F. Traore³, Petrányi Gergely⁴, Thomas J. Witt^{3,5}, Harry Sulak⁵, Robert H.-T. Beck⁶, Amy Junnila⁷, Edita E. Revay⁸, Seydou Doumbia³, John C. Beier⁹ & Günter C. Müller^{3,10}

 ¹Botanical Garden of the Academy of Biology and Biotechnology, Southern Federal University, 7 Botanicheskiy spusk Str., Rostov-on-Don, 344041 Russia. E-mail: poltavsky54@mail.ru
²The Steinhardt National History Museum and Research Center, Tel Aviv University, Tel Aviv, 69978 Israel
³Malaria Research and Training Center, Faculty of Medicine, Pharmacy and Odonto-Stomatology, University of Bamako, Bamako, Mali
⁴Zoologische Staatssammlung München, Münchhausenstraße 21, München, D-80217 Germany
⁵Museum Witt, Tengstraße 33, München, D-80796 Germany
⁶Eversbuschsstraße 83b, München, D-80999 Germany
⁷Northwestern Scientific Consulting, Thunder Bay, Ontario, Canada
⁸Department of Human Biology and Medical Sciences, Faculty of Natural Sciences,

University of Haifa, Haifa, 3498838 Israel

⁹Department of Public Health Sciences, Leonard M. Miller School of Medicine,

University of Miami, 1120 NW 14th Street, Miami, FL 33136, USA

¹⁰Department of Microbiology and Molecular Genetics, IMRIC, Kuvin Centre for

the Study of Infectious and Tropical Diseases, Faculty of Medicine,

The Hebrew University of Jerusalem, Jerusalem, 91120 Israel

*Corresponding author: vasiliy1953@yandex.com

ABSTRACT

Seventy-nine species of Pyraloidea moths were collected from light traps in the vicinity of Bamako in Mali during 2014. Thirty-one species-for which over 10 specimens each had been trapped—were chosen for analysis of their seasonal dynamics. According to the similarity in their patterns of seasonal flight, three clusters were recognized by non-metric MDS ordination: (1) The beginning of the rain season was associated with a peak in several multivoltine, widespread, and highly abundant species, thus reducing to a minimum both the effective number of species index and index of evenness. In the middle of the rain season, the number of both species and specimens was low, probably reflecting the period of larval development for most of the species; (2) The first half of the wet-dry (transitional) season featured the highest diversity and highest evenness in the representation of species. More than half of 31 species are univoltine in the study region, and thus were found only during this period. All the species are Afrotropical or Paleotropical in their general distribution; (3) A group of 10 species peaked during the dry season. Five of these also occurred earlier, while the other five were specific to the dry season: A. simplella, B. asialis, P. phoenicealis, A. calligrammalis, and P. pictalis.

KEYWORDS: Lepidoptera, Pyraloidea, snout moths, woody savannah, West Africa, seasonality.

DOI: 10.5281/zenodo.1319392; ISSN (online) 2224-6304 urn:lsid:zoobank.org:pub:755853E4-E973-4F00-B064-32A91787BEDE

INTRODUCTION

The Republic of Mali covers an area of $1,240,000 \text{ km}^2$, stretching from the southern part of the Sahara Desert with less than 100 mm of annual precipitation across the Sahel region and woody savannah to the tropical savannah, which receives almost 1,400 mm of rainfall in the south (Giannini *et al.* 2017). From a broad ecological perspective Mali is considered a complex ecotone between forest and desert (Rian *et al.* 2009), with the woody savannah region classified as a forest/ savannah transition belt (Torello-Raventos 2013).

Despite the vast and ecologically diverse area of Mali, faunistic and ecological knowledge of this country is grossly inadequate. For example, all 79 species of the superfamily Pyraloidea (Lepidoptera) collected by us in the vicinity of Bamako represent new records for Mali, and 17 of them are new records for West Africa (Poltavsky *et al.*, in press). In the present article, we examine the seasonal pattern of flight of these pyraloid moths.

Many Pyraloidea species are known worldwide as serious agricultural pests. Their caterpillars cause economic damage and affect crops such as rice, sugarcane, corn, tomato, grains, and fruits (Solis 1996; Munroe & Solis 1998). A few publications deal with the control and biology of some West-African pyraloid pests of rice (Heinrichs & Barrion 2004), vegetables (James *et al.* 2010), olives (Ghoneim 2015), and okra (Ogbalu 2015).

The superfamily Pyraloidea currently comprises 16,000 described species in the families Pyralidae and Crambidae. The species are highly diverse in their ecologies and biologies: some (Crambidae: Wurthinae) are parasites in ant nests, the larvae of the Acentropinae (Crambidae) live underwater, and certain snout moths (Phycitinae and Pyralinae) are adapted to very dry environments and their larvae feed on stored products, while others sustain on animal remains such as carrion and feces.

MATERIALS AND METHODS

Our research was carried out during 2014 near the Ouronina village, 75 km south-west of Bamako ($12^{\circ}05'39.78''N 8^{\circ}24'3.16''W$) (Fig. 1). Mean annual precipitation in the area is <1,200 mm, with 90% of rainfall occurring from June to September.

For most species of nocturnal Lepidoptera, the light-trap remains the primary method to determine their flight activity, and thus to monitor their life cycle. This approach has been used for Pyraloidea as well, for *Eldana saccharina* Walker (Carnegie & Leslie 1990) and *Ostrinia nubilalis* (Hubner) (Rak Cizej & Trematerra 2017; Keszthelyi *et al.* 2018) in Europe. The light-trap data also provide a basis for revealing phenological groups of species, e.g. for pyralids in southern Russia (Poltavsky 2014). Within the framework of the National Institutes of Health International Collaborations in Infectious Disease Research (U01) project *Attractive toxic sugar baits for malaria vector control in Africa* we had an

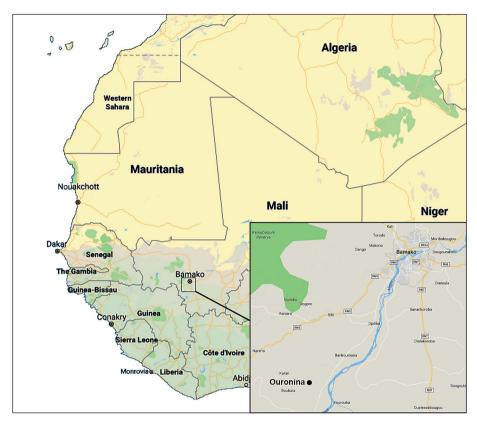


Fig. 1: Position of the study area (Ouronina village) in Mali.

opportunity to collected non-target insects. In woody savannah near Ouronina, we established 20 automatic light traps, 40 m from each other, supplied with cold UL cathode lamps 12 V, 30 cm long, and powered by motorcycle batteries (12 A/H). The light traps were powered every night from the beginning of January 2014 until the end of December 2014, except on civic holidays.

To describe the general pattern of distribution of the studied species, we used the terrestrial classification of Olson *et al.* (2001): (1) Afrotropical (af), species known only in Africa south of the Sahara; (2) Paleotropical (pl), species occurring in the tropics of the Old World (Africa, India, South-East Asia and northern Australia); (3) Paleotropical with penetration into the Palearctic (pl+); (4) Pantropical (pn), species occurring throughout the tropical regions including South and Central America; (5) Pantropical with penetration into the Palearctic (pn+); and (6) Cosmopolitan (c), species occurring throughout all biogeographical regions (Table 1).

For calculation diversity indices and nonparametric multidimensional scaling we used the PAST – Paleontological statistics software package (Hammer *et al.*

2001). Number of specimens collected per month was aggregated into one sample. Diversity was estimated using the Shannon index H (entropy), which varies from zero for communities with a single taxon to high index values for communities with many taxa, each with several specimens:

$$\mathbf{H} = -\Sigma \left(n_{i} / (\mathbf{N}^{*} \log(n_{i} / \mathbf{N})) \right),$$

where: n_i – number of specimens of 'ith' species, N – total sum of all specimens.

The exponential version of Shannon's H index was transformed to the "effective number of species" (Chao *et al.* 2014, 2017) by software available in *The New Synthesis of Diversity Indices and Similarity Measures*^{*}.

Evenness of distribution reveals the extent of numerical equality of the species community and is measured as H/S, where H is the Shannon Weaver index and S is the number of species (Magurran 2004).

RESULTS

A total of 9,643 specimens of Pyraloidea belonging to 79 species were collected (Poltavsky *et al.*, in press). Seasonal patterns of flight were examined only for 31 species, for which over 10 specimens had been trapped (Appendix 1, Table 1).

According to the data provided by the meteorological station in Bamako, the rain season runs from June to September, corresponding to the highest air humidity and lowest temperature (dark gray on Fig. 2). October–December is an intermediate period between the rain and dry seasons (light gray in Fig. 2). During the transitional period rainfall is short and sporadic, but still wet soil results in a high evaporation rate that causes the temperature to drop to a seasonal minimum (24.7 °C). The dry season begins in January, when soil becomes dry and the temperature gradually rises, reaching a maximum in April (32.7 °C).

Based on the number of specimens, three peaks are evident (Fig. 3), in July, September, and January, corresponding to the middle and the end of the rain season, and to the beginning of the dry season, respectively. While the two latter peaks positively correlate with peaks in the number of species, there is a greater number of specimens in July.

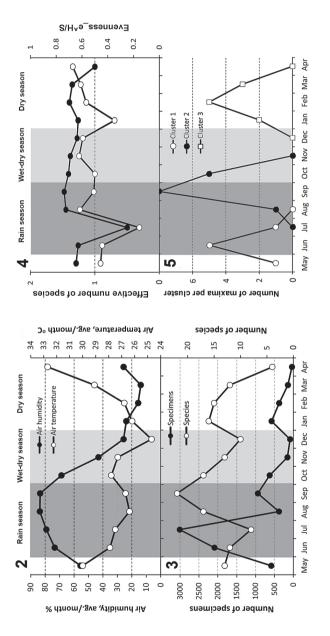
During the seasons, the effective number of species varied between 1.48-1.26 and evenness 0.67-0.35 (Fig. 4) except July, when the values of both indices were exceptionally low (diversity, 0.5; evenness, 0.16). The greatest values of species diversity (>2) were in August–September and February.

Most species demonstrate several periods of flight (multimodal dynamics), i.e. the same species could have contributed to more than one peak (Table 1). However, regardless of the number of peaks, 60–80% of specimens of these species were collected during only one of the peaks (shaded gray in Table 1). Another 13 species occurred only during one of the peaks, i.e. displaying unimodal dynamics (asterisked in Table 1).

http://www.loujost.com/Statistics%20and%20Physics/Diversity%20and%20Similarity/Diversity %20of%20a%20single%20community.htm

Cluster	Species	May	Jun	Jul	Aug	Sep	Oct	Nov	Dec	Jan	Feb	Mar	Apr	Total	Distr.
1	S. cancellalis	163	150		6	62	22		5	18	12	12	25	475	pl
1	P. impia	187	556							288	28	8		1067	af
1	P. vitrealis	35	261	47	67	11				13				434	с
1	S. recurvalis	106	180	5	25	29	9						3	357	pn+
1	B. diniasalis	9	74	5	7	1				14	20	10		140	pl+
1	G. negatalis	18	39							1	22	11		91	pl+
1	P. balteata	32	789	2898	53	19		27						3818	pl+
2	P. callixantha		4	12	53	38				9	20			136	af
2	M. vitrata*				2	321	246	13	5					587	pn
2	S. ovialis	10	23	19	44	82	23	23						224	af
2	A. marginata*			19	60	96	33							208	pl
2	M. separatella*					71	54	6						131	pl
2	G. bitriangulalis	10		3	12	11					1			37	af
2	D. indica	7	1		5	13	10							36	pl
2	U. conigeralis*					6	5	4	2					17	af
2	E. warreni	1				6	1	0	2	1				11	af
2	S. traducalis	4	5		8	45	79	44	12					197	pl
2	U. flavicepsalis*				21	24	38	10						93	af
2	H. basalis*					34	35	1						70	pl
2	H. derogata*				3	27	28	2						60	pl
2	B. concinnella*					18	23	2						43	af
3	P. olesialis				4	14	19	20	40	114	22			233	pl
3	A. simplella*								3	7	2			12	af
3	T. africana				2	9	2			38	135	61	7	254	pn
3	H. bamakoensis		7		9	8			10	27	53	1		115	af
3	B. asialis*									20	26	8		54	pl
3	P. phoenicealis*									19	21	9		49	с
3	G. hirtusalis	1						3	4	2	5	1		16	af
3	P. fluctuosalis						2	3	4	5	1	9		24	pl+
3	A. calligrammalis*									1	9	8		18	af
3	P. pictalis*											7	3	10	с

Table 1. Seasonal dynamics of species for each of which 10 or more specimens had been collected. Asterisked are species with unimodal season dynamics; gray cells – highest number of specimens collected; Distr. – type of general distribution; blank cells = .





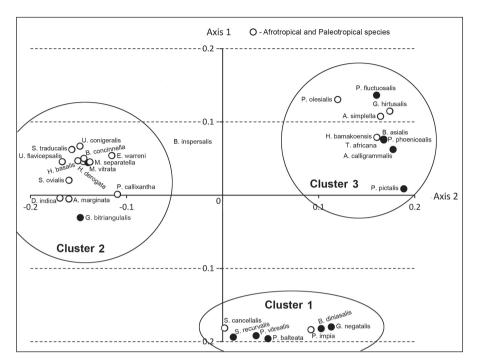


Fig. 6: Non-metric Multi-Dimensional Scaling of species' patterns of flight. The similarity is measured by the coefficient of correlation.

Non-metric Multi-Dimensional Scaling (Fig. 6) provided three clusters of species, with each cluster displaying a similar shape of phenological curves. Cluster 1 comprises seven species that occur predominantly at the beginning of the rain period (May–June). Cluster 2 comprises the most numerous group (14 species) occurring mainly at the end of the rain season and during the transitional period. Cluster 3 comprises 10 species found largely during the dry period, January–March. The dominant flight period of each cluster is approximated as the sum of maxima (gray cells in Table 1) (Fig. 5).

According to the type of general distribution, the majority of species (64.5%) belong to the Afrotropical and Paleotropical type. Most of them are found at the end of the rain season and during the transitional period (cluster 2 in Fig. 6).

DISCUSSION

Insects can adapt their cycle of development to the seasonal variations in suitability of their habitat by shifting from activity to different types of diapause (Danks 2007; Saulich & Musolin 2007). The obtained data thus cannot be considered as species-specific but rather as habitat-specific for this faunistic complex of the Pyraloidea. Some tropical insects continuously develop for several generations (Chown & Nicolson 2004), though for most of the species such information is absent.

In the Palearctic steppe zones the Lepidoptera in general fall in diapause during winter, thus their period flight is associated with warmer seasons. In the steppe zone of European Russia the early summer, late summer and autumn phenological groups of Pyraloidea are recognized (Poltavsky 2014). In Sub-Saharan Africa the temperature factor is less controlling the diapause, thus making comparison of the Afrotropical arid zone with the Palearctic difficult.

The beginning of the rain season is associated with the appearance of several multivoltine, widespread, and highly abundant species of Pyraloidea. Three of the pests that peak at this time comprise 51.1% of the total number of specimens collected: *P. balteata* (3818 specimens), pest of cashew and mango trees; *P. vitrealis* (434), pest of olive trees; and *S. recurvalis* (357), pest of spinach, beet, cotton, maize, and soybean. This imbalance in abundance of species reduces the effective number of species index and index of evenness to the lowest level.

During the following period of intensive rains and high rate of vegetation growth, the number of species and specimens was found to be low, probably reflecting the period of larval development for most of the species.

The end of the rain season and the first half of the transitional period is marked by the highest diversity and evenness in species representation. More than half of the species (8 out of 14) are unimodal, and thus they are found only during this period. All of them are Afrotropical or Paleotropical. Several pests peaked during this period: *M. vitrata*, pest of pigeon pea, cowpea, mung bean, and soybean; *M. separatella*, polyphagous on many crops; *S. traducalis*, pest of jujube; and *H. derogata*, pest of cotton.

The dry season peak is represented by a group of 10 species. Five of them are also found earlier, while the other five are specific to this period: *A. simplella*, *B. asialis*, *P. phoenicealis*, *A. calligrammalis*, and *P. pictalis*. Among them *P. phoenicealis* is a pest of shiso, fruit mint, knobweed, and *P. pictalis* is a pest of stored food.

ACKNOWLEDGEMENTS

We are grateful to Bamako University, which allowed us to use their field station near Ouronina, the village council that approved our activities, and the citizens of the surrounding villages that kindly tolerated our activities on their land. This study was supported by the National Institute of Allergy and Infectious Diseases of the National Institutes of Health (USA) under Award Number R01AI100968. The content is solely the responsibility of the authors, and does not necessarily represent the official views of the National Institutes of Health. We thank Naomi Paz (Tel Aviv University, Israel) for editing the manuscript.

REFERENCES

CARNEGIE, A.J.M. & LESLIE, G.W. 1990. Eldana saccharina (Lepidoptera: Pyralidae): ten years of light trapping. Proceedings of the Annual Congress – South African Sugar Technologists' Association 64: 107–110.

http://citeseerx.ist.psu.edu/viewdoc/download?doi=10.1.1.381.7135&rep=rep1&type=pdf

- CHAO, A., GOTELLI, N.J., HSIEH, T.C., SANDER, E.L., MA, K.H., COLWELL, R.K. & ELLISON, A.M. 2014. Rarefaction and extrapolation with Hill numbers: a framework for sampling and estimation in species diversity studies. *Ecological Monographs* 84 (1): 45–67. https://doi.org/10.1890/13-0133.1
- CHAO, A., CHIU, C., COLWELL, R.K., MAGNAGO, F.L., CHAZDON, R.L. & GOTELLI, N.J. 2017. Deciphering the enigma of undetected species, phylogenetic, and functional diversity based on Good-Turing theory. *Ecology* 98 (11): 2914–2929. https://doi.org/10.1002/ecy.2000
- CHOWN, S.L. & NICOLSON, S.W. 2004. Insect physiological ecology. Mechanisms and patterns. University Press, Oxford. 243 pp.
- DANKS, H.V. 2017. The elements of seasonal adaptations in insects. *The Canadian Entomologist* **139** (1): 1–44.

https://doi.org/10.4039/n06-048

GHONEIM, K. 2015. The olive leaf moth *Palpita unionalis* (Hübner) (Lepidoptera: Pyralidae) as a serious pest in the world: a review. *International Journal of Research Studies in Zoology* **1** (2): 1–20.

https://www.arcjournals.org/pdfs/ijrsz/v1-i2/1.pdf (accessed 17 July 2018)

- GIANNINI, A., KRISHNAMURTHY, P.K., COUSIN, R., LABIDI, N. & CHOULARTON, R.J. 2017. Climate risk and food security in Mali: A historical perspective on adaptation. *Earth's Future* 5: 144–157. https://doi.org/10.1002/2016EF000404.
- HAMMER, Ø., HARPER, D.A.T. & RYAN, P.D. 2001. PAST: Paleontological statistics software package for education and data analysis. *Palaeontologia Electronica* 4 (1): Art. 4 [1–9]. https://palaeo-electronica.org/2001 1/past/past.pdf
- HEINRICHS, E.A. & BARRION, A.T. 2004. *Rice-feeding insects and selected natural enemies in West Africa. Biology, ecology, identification.* The International Rice Research Institute, Manila, Philippines. 242 pp.
 - http://books.irri.org/9712201902_content.pdf (accessed 17 July 2018)
- JAMES, J.B., ATCHA-AHOWÉ, Č., GODONOU, I., BAIMEY, H., GOERGEN, G., SIKIROU, R. & TOKO, M. 2010. Integrated pest management in vegetable production: A guide for extension workers in West Africa. International Institute of Tropical Agriculture (IITA), Ibadan, Nigeria. 120 pp. http://hdl.handle.net/10568/63650
- KESZTHELYI, S., PUSKÁS, J. & NOWINSZKY, L. 2018. Changing of flight phenology and ecotype expansion of the European corn borer (*Ostrinia nubilalis* Hbn.) in Hungary. Part 2. Graphical evaluation. *Cereal Research Communications* **36** (4): 659–667. https://doi.org/10.1556/CRC.36.2008.4.15
- MAGURRAN, A.E. 2004. *Measuring biological diversity*. 2nd ed. Blackwell Science Ltd, Oxford, UK. 264 pp.
- MUNROE, E.G. & SOLIS, M.A. 1998. The Pyraloidea. In: Kristensen, N.P. (Ed.), Handbook of Zoology. Vol. IV: Arthropoda: Insecta (Part 35: Lepidoptera, Moths and Butterflies, Vol. 1: Evolution, Systematics, and Biogeography). Walter de Gruyter, New York, pp. 233–256.
- OGBALU, O.K., BOB MANUEL, R.B. & GBARAKORO, T. 2015. The role of *Sylepta derogata* [Lepidoptera: Pyralidae] in the abscission and defoliation of okra flowers, seeds and pods in monocrop gardens in Port Harcourt, Nigeria. *IOSR Journal of Pharmacy and Biological Sciences* **10** (6): 134–138.

http://www.iosrjournals.org/iosr-jpbs/papers/Vol10-issue6/Version-2/U01062134138.pdf

OLSON, D.M., DINERSTEIN, E., WIKRAMANAYAKE, E.D., BURGESS, N.D., POWELL, G.V.N., UNDERWOOD, E.C., D'AMICO, J.A., ITOUA, I., STRAND, H.E., MORRISON, J.C., LOUCKS, C.J., ALLNUTT, T.F., RICKETTS, T.H., KURA, Y., LAMOREUX, J.F., WETTENGEL, W.W., HEDAO, P. & KASSEM, K.R. 2001. Terrestrial ecoregions of the world: A new map of life on Earth. *BioScience* 51 (11): 933–938.

https://doi.org/10.1641/0006-3568(2001)051[0933:TEOTWA]2.0.CO;2

- POLTAVSKY, A.N. 2014. Phenological groups of snout moths (Lepidoptera: Pyralidae, Crambidae) of Rostov-on-Don area (Russia). *Phegea* **42** (1): 22–24. https://www.biodiversitylibrary.org/page/50786543#page/22
- POLTAVSKY, A.N., KRAVCHENKO, V.D., TRAORE, M.M., TRAORE, S.F., GERGELY, P., WITT, T.J., SULAK, H., BECK, R.H.-T., JUNNILA, A., REVAY, E.E., DOUMBIA, S., BEIER, J.C. & MULLER, G.C. In press.

The Pyralidae and Crambidae (Lepidoptera: Pyraloidea) fauna of the woody savannah belt in Mali, West Africa. *Zootaxa*.

- RAK CIZEJ, M. & TREMATERRA, P. 2017. Flight patterns of the European corn borer, Ostrinia nubilalis, in Slovenian hop gardens in 1999-2016. Bulletin of Insectology 70 (2): 299–305. http://www.bulletinofinsectology.org/pdfarticles/vol70-2017-299-305rak-cizej.pdf
- RIAN, S., XUE, Y.K., MACDONALD, G.M., TOURE, M.B., YU, Y.F., DE SALES, F., LEVINE, P.A., DOUMBIA, S. & TAYLOR, C.E. 2009. Analysis of climate and vegetation characteristics along the savanna– desert ecotone in Mali using MODIS data. *GIScience & Remote Sensing* 46 (4): 424–450. http://dx.doi.org/10.2747/1548-1603.46.4.424
- SAULICH, A.H. & MUSOLIN, D.L. 2007. Seasonal developent of aquatic and semiaquatic true bugs (*Heteroptera*). St Petersburg University, St Petersburg, Russia. 205 pp. [in Russian, with English summary]
- SOLIS, M.A. 1996. Pyraloidea (Lepidoptera). In: Llorente, J., Garcia, A.N. & Gonzalez, E. (Eds.), Biodiversidad, taxonomía y biogeografía de artrópodos de México: Hacia una síntesis de su conocimiento. Universidad Nacional Autonoma de Mexico, Mexico, pp. 521–531.
- TORELLO-RAVENTOS, M., FELDPAUSCH, T.R., VEENENDAAL, E., SCHRODT, F., SAIZ, G., DOMINGUES, T.F., DJAGBLETEY, G., FORD, A., KEMP, J., MARIMON, B.S., MARIMON, B.H., LENZA, E., RATTER, J.A., MARACAHIPES, L., SASAKI, D., SONKE, B., ZAPFACK, L., TAEDOUMG, H., VILLARROEL, D., SCHWARZ, M., QUESADA, C.A., ISHIDA, F.Y., NARDOTO, G.B., AFFUM-BAFFOE, K., ARROYO, L., BOWMAN, D.M.J.S., COMPAORE, H., DAVIES, K., DIALLO, A., FYLLAS, N.M., GILPIN, M., HIEN, F., JOHNSON, M., KILLEEN, T.J., METCALFE, D., MIRANDA, H.S., STEININGER, M., THOMSON, J., SYKORA, K., MOUGIN, E., HIERNAUX, P., BIRD, M.I., GRACE, J., LEWIS, S.L., PHILLIPS, O.L. & LLOYD, J. 2013. On the delineation of tropical vegetation types with an emphasis on forest/ savanna transitions. *Plant Ecology & Diversity* 6 (1): 101–137. https://doi.org/10.1080/17550874.2012.762812

Appendix 1. A list of Pyraliodea species from Mali used in the present study.

Analyta calligrammalis Mabille, 1879 Ancylolomia simplella de Joannis, 1913 Autocharis marginata Guillermet, 1996 Biafra concinnella (Ragonot, 1888) Botyodes asialis Guenée, 1854 Botyodes diniasalis (Walker, 1859) Diaphania indica (Saunders, 1851) Euclasta warreni Distant, 1892 Ghesquierellana hirtusalis (Walker, 1859) Glyphodes bitriangulalis Gaede, 1917 Glyphodes negatalis (Walker, 1859) Haritalodes derogata (Fabricius, 1775) Herpetogramma basalis (Walker, 1866) Hypsopygia bamakoensis Leraut, 2006 Maliarpha separatella Ragonot, 1888 Maruca vitrata (Fabricius, 1787)

Palpita vitrealis (Rossi, 1794) Parapoynx fluctuosalis (Zeller, 1852) Pardomima callixantha Martin, 1955 Parotis impia (Meyrick, 1934) Patania balteata (Fabricius, 1798) Pioneabathra olesialis (Walker, 1859) Pyralis pictalis (Curtis, 1834) Pyrausta phoenicealis (Hübner, 1818) Sameodes cancellalis (Zeller, 1852) Spoladea recurvalis (Fabricius, 1775) Syllepte ovialis (Walker, 1859) Synclera traducalis (Zeller, 1852) Terastia africana Sourakov, 2015 Ulopeza conigeralis Zeller, 1852