

SPLITTING ALGORITHM BASED RELAY NODE SELEC-TION IN WIRELESS NETWORKS

Serbiluz

SPLITTING ALGORITHM BASED SELECCIÓN DE NODO DE RELÉ EN REDES INALÁMBRICAS

DIVULGAÇÃO DE SELEÇÃO DE NÍVEIS DE RELÉ COM ALGORITMO EM REDES SEM FIO

Christo Ananth¹ , Joy Winston.J.² ¹²Faculty, AMA International University, Kingdom of Bahrain

ABSTRACT

Helpful correspondence is developing as a standout amongst the most encouraging procedures in remote systems by reason of giving spatial differing qualities pick up. The transfer hub (RN) assumes a key part in agreeable correspondences, and RN choice may generously influence the execution pick up in a system with helpful media get to control (MAC). The issue of RN determination while considering MAC overhead, which is acquired by handshake motioning as well as casing retransmissions because of transmission disappointment also. We plan a helpful MAC system. The current framework utilizes agreeable MAC system with our ideal RN determination calculation, which is called ideal transfer choice MAC (ORS-MAC), and utilize a hypothetical model to break down the participation execution picks up. Be that as it may, it has transmission delay, less scope range and having crash amid transmission. Organize coding, which joins a few bundles together for transmission, is exceptionally useful to decrease the excess at the system and to build the general throughput. In this a novel system coding mindful helpful MAC convention, to be specific NCAC-MAC is proposed, that picks the hand-off hub utilizing Splitting Algorithm-based Relay Selection. The plan goal of NCAC-MAC is to build the throughput and lessen the postponement.

Keywords: RN, ORS-MAC, NCAC-MAC.

Rev. Fac. Agron. (LUZ). 2017 34: 162-169. Abril-Junio

RESUMEN

La correspondencia útil se está desarrollando como un destacado entre los procedimientos más alentadores en los sistemas remotos por la razón de la mejora de las cualidades espaciales. El centro de transferencia (RN) asume una parte clave en correspondencias agradables, y la elección de RN puede influir generosamente en la recuperación de la ejecución en un sistema con medios útiles para controlar (MAC). El problema de la determinación de RN al considerar la sobrecarga de MAC, que se adquiere mediante el movimiento de la mano al igual que las retransmisiones de la carcasa debido a la decepción de la transmisión también. Planeamos un sistema MAC útil. El marco actual utiliza un sistema MAC agradable con nuestro cálculo de determinación de RN ideal, que se llama MAC de opción de transferencia ideal (ORS-MAC), y utiliza un modelo hipotético para dividir las selecciones de ejecución de participación. Sea como fuere, tiene retraso de transmisión, menor rango de alcance y bloqueo en medio de la transmisión. Organizar la codificación, que une algunos paquetes para la transmisión, es excepcionalmente útil para disminuir el exceso en el sistema y para generar el rendimiento general. En este se propone un novedoso sistema que codifica la convención MAC útil y atenta, para ser específico, NCAC-MAC, que elige el centro de derivación utilizando la selección de relés basada en algoritmos de división. El objetivo del plan de NCAC-MAC es construir el rendimiento y disminuir el aplazamiento.

Palabras clave: RN, ORS-MAC, NCAC-MAC.

ABSTRATO

A correspondência útil está se desenvolvendo como um dos mais encorajadores procedimentos em sistemas remotos, em razão de dar qualidades diferenciadas espaciais. O hub de transferência (RN) assume uma parte importante em correspondências agradáveis, e a escolha do RN pode influenciar generosamente a escolha da execução em um sistema com controle de mídia útil (MAC). A questão da determinação do RN, considerando a sobrecarga do MAC, que é adquirida por motioning de handshake, bem como retransmissões de maiúsculas e minúsculas por causa da decepção de transmissão também. Planejamos um sistema MAC útil. A estrutura atual utiliza um sistema MAC agradável com nosso cálculo de determinação de RN ideal, que é chamado de MAC de escolha de transferência ideal (ORS-MAC), e utiliza um modelo hipotético para dividir a execução de participação. Seja como for, tem atraso de transmissão, menor alcance de escopo e queda em meio à transmissão. Organizar a codificação, que une alguns pacotes para transmissão, é excepcionalmente útil para diminuir o excesso no sistema e para construir o rendimento geral. Neste, é proposto um novo sistema que codifica uma convenção MAC útil e cuidadosa, para ser específico, o NCAC-MAC, que escolhe o hub hand-off utilizando a Seleção de Relé Baseada em Algoritmo de Divisão. O objetivo do plano do NCAC-MAC é construir o throughput e diminuir o adiamento.

Palavras-chave: RN, ORS-MAC, NCAC-MAC.

I. EXISTING SYSTEM

A large portion of the current research chip away at agreeable correspondences is centered around amplify-forward (AF), decode-forward (DF), and coded participation at the physical layer, for example, how to abatement blackout likelihood and enhance arrange limit. In any case, in practical correspondence frameworks, for example, remote neighborhood (WLANs), agreeable interchanges ought to be actualized in conjunction with a media get to control (MAC) system. As it were, helpful MAC is a characteristic plan to misuse the advantages of agreeable interchanges.

It is realized that RNs assume a key part in agreeable interchanges, and in this manner, the issue of RN choice ought to deliberately be tended to. Accordingly, as of late, scientists have additionally examined helpful MAC components to misuse the advantages of agreeable correspondence as a usage in down to earth remote systems. Some helpful MAC systems are proposed, and critical execution pick up has been watched. [2] proposed a helpful MAC instrument called hand-off Distributed Coordinate Function (rDCF) in specially appointed systems, and Liu et al. proposed Cooperative Media Access Control (CoopMAC) in WLANs.

These MAC systems utilize table-based RN determination by keeping up a table to keep collaboration data, for example, transmission rates at source (S)- to-RN and RN-to-goal (D) joins. S chooses whether collaboration is utilized or not and picks the best RN as indicated by the participation data. Their thought for RN determination is clear: a RN is just chosen if there is a two-bounce channel superior to the immediate channel. [3] proposed an agreeable MAC with programmed hand-off determination , and [5] proposed a helpful transfer based autorate MAC convention for multi rate remote systems. These MAC systems could be alluded to as auto hand-off choice MAC and bolster existing participation strategies to acquire spatial differences. Different from Optimal Relay Selection Algorithm.

Optimal RN Selection Algorithm When S needs to transmit data to D

if RN_set $_= \phi$ and T_d < T_c then $T_c = maxT_ci \square T_set T_ci$, ($\square i$) RN = argmaxRN \square RN_set T_c

node RN is selected as the RN, and cooperation mode is adopted

else

direct transmission mode is adopted end if

For computing T_d and T_c, fundamental participation data ought to be given. To this end, every hub ought to keep up a table called Coop-table that keeps the helpful collaboration data. There are six segments in the Coop-table: the ID of hub, i.e., Gsd, Gsr, Grd, and Pr, and the tally of successive transmission disappointments of the comparing hub. CSI (Gsd,Gsr, and Grd) can be gotten by channel appraise.

As indicated by the handshaking methodology and catching, every hub can get Gsd, Gsr, Grd, and Pr and refresh the Coop-table. Truth be told, the Coop-table can be kept up in handshaking technique without much extra overhead, which is comparative. In this way, the overhead of the Coop-table has been considered in the handshaking system.

At the point when any chose RN bombs in giving collaboration, the relating disappointment tally will be increased by one. At the point when the disappointment tally achieves an edge that can be predefined, the data about this hub will be expelled from the Cooptable. The disappointment number will be reset to zero after a fruitful transmission. mine pd and pc first. By and large, the the transmission blunder likelihood in our mistake likelihood of the handshake proposed ideal RN determination calculamethodology can be disregarded in view of tion. the short edge length and low essential Let the transmission disappointment likelitransmission rate, and hence, the transmis- hood for direct transmission and helpful sion blunder likelihood can be approxima- transmission be signified by pd and pc, ted to be the blunder likelihood of the infor- individually. Let the FTT for direct transmation outline. For effortlessness, we mission and agreeable transmission be expect that the remote channel is a indicated by FTT_d and FTT_c, individua-Rayleigh blurring channel with Gaussian lly. clamor, and bit mistakes are autonomous Considering transmission disappointment, indistinguishably disseminated over the the throughputs for immediate and agreeaentire casing. Without loss of sweeping ble correspondence, which are indicated we statement, we accept that the adjustment is realize that participation could be embraparallel stage move keying for effort- ced when $T_c > T_d$, in light of the fact that lessness.

information outline (with length informa- extra overhead of expanded FTT in collabotion) at the goal in direct transmission ration mode. Not the same as existing mode is given by where information b is helpful MAC components, we select RN by meant as the bit mistake rate (BER) of the considering FTT as well as transmission information outline, which can be figured as disappointment likelihood too. This is more information ysd is the SNR of the gotten practical in mistake motion at D sent from S, which can be regis- systems. tered as $ysd = PsGsd/\sigma^2$, and σ^2 is Gaussian III. commotion control. Along these lines, as per In this section, we present another efficient the length of information casing, the trans- collision free relay selection method, i.e., mission blunder likelihood of that can be splitting algorithm-based relay selection acquired.

II. QUES

out if to utilize agreeable correspondence feedback (FB) from the destination node. and which hub is chosen as the RN. The response to both inquiries needs to look at the execution pick up brought by agreeable correspondence when an alternate RN is chosen. To this end, we have to infer the throughput, considering system MAC overhead transmission and disappointment.

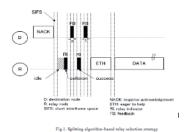
The transmission disappointment is created by impact and channel transmission mistake. Since the transmission crash likelihood is not identified with collaboration, we accept that the transmission

To process the throughput, we should deter- disappointment likelihood is equivalent to

the pick up of diminished transmission The transmission blunder likelihood of the disappointment likelihood can cover the inclined remote

PROPOSED SYSTEM

strategy, namely SA-RS. In SA-RS, only those relay nodes whose utility values lie **RELAY SELECTION TECHNI-** between two thresholds transmit. And the threshold is updated in every node indepen-In our helpful MAC, a key issue is to figure dently round by round, based on the



The casing trading procedure of SA-RS is delineated. At each schedule vacancy, each hand-off competitor checks its utility esteem. On the off chance that it lies between the present two limits, the hub communicates a Relay Indicator (RI), else, it keeps quiet. At the point when the present vacancy closes, the transfer competitors sit tight for the criticism from the goal hub.

In the event that no criticism is gotten, it implies that no hand-off hub sends RI at the present schedule vacancy. Something else, for the situation that the input is gotten, FB equivalent to e speaks to an impact because of various RI edges, and FB equivalent to 1 speaks to a fruitful hand-off choice by single RI casing.

The edges are refreshed over and over as indicated by Algorithm 1, until choosing the hand-off hub effectively or achieving the most extreme round number. ETH edge is sent by the ideal transfer hub, who plays out the retransmission in the interest of the source hub.

The part calculation which is used to conform the edges in SA-RS is initially proposed. The two limits, i.e., the lower edge Ul and higher edge Uh are refreshed intermittently. A hand-off competitor i sends RI if and just if its utility esteem Ui fulfills $Ul \leq Ui \leq Uh$. At that point, we clarify the detail of the Algorithm 1 as takes after:

Initialize the thresholds. Here, FU(u)=Pr(U > u) denotes the complimentary cumulative distribution function (CCDF) of the utility. At the first time slot, the thresholds are initialized as Ul = $F_U^{(-1)}(1/n)$ and $Uh = \infty$ 1, so that the probability that one node's utility value is above Ul is 1=n. Note that n is the number of relay candidates that can be obtained by the connectivity table. This setting minimizes the probability of a collision in the first round. And Ull tracks the largest utility value known up to the current round.

which indicates the time slot was idle (0), collision (e), or success (1). And k and K are the number of time slots used so far and the maximum time slots, respectively.

If a collision occurs (m = e), the range (Ul, Uh) splits into two parts by function split() given as

 $\text{Split}(U_{,}U_{,}) = F_{U}^{-1} \left(\frac{F_{U}(U_{i}) + F_{U}(U_{h})}{2}\right)$ (1)

The nodes in the upper part send RI in the next time slot.

If the time slot is idle (m = 0) and there has been a collision before (Ull \neq 0), the best utility value lies between (Ull, Ul). Thus, we split it into two parts again, the nodes lie in the upper part send RI in the next time slot.

If the time slot is idle (m = 0) but there has never been a collision before (Ull=0), all the nodes' utility values are below Ul. Therefore, we lower the Ul using function lower() given as

$$Lower(U_l) = \begin{cases} F_U^{-1} \left(F_U(U_l) + \frac{1}{n} \right) & U_l > 0 \\ 0 & otherwise \end{cases}$$
(2)

The algorithm ends when the outcome is a success (m = 1) or it reaches the maximum time slot (k > K). The best relay node can be found within 2.5 time slots on average. Thus, the average time consumed in relay selection process by SA-RS is $2 \times 2.5 \times \eta + 5$ × SIFS, where n denotes the time slot. This time consists of the time consumed by RI and the corresponding FB, and the SIFS time between them. For a comparison, the average time consumed on the best relay selection by GCRS is $(G/2 + M/2 + 1) \times n + 2$ × SIFS (here, we take an optimistic calculation without considering the recontention, since it occurs with very low probability). G/2and M/2 denote the average number of slots that inter- and intracontentions need, and 1 denotes the additional time slot for FB1.Using the parameter setting, we can observe that the average time on relay selection by GC-RS (4,816µs) is longer than the one by SA-RS (2,940µs).

Let m denotes the value of the feedback,

Rev. Fac. Agron. (LUZ). 2017 34: 162-169. Abril-Junio

Besides comparison of the time consump tion on relay selection, we also compare the transmission overhead between GC-RS and SA-RS.

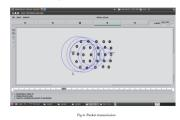
The average number of additional communication frames is 3 (GI, MI and FB1) by GC-RS, and 5 (RI and FB in every round, 2.5 rounds on average) by SA-RS. The additional communication overheads by GC-RS are less than the one by SA-RS. Utilizing GC-RS or SA-RS into NCAC-MAC, the best relay node can be selected in a collision free fashion. However, the avoidance of the collision is achieved at the cost of frame exchanging overhead.

- A. Applications
- Ø Cooperative sensing for cognitive radio
- Ø Wireless Ad-hoc Network
- Ø Wireless Sensor Network
- Ø Vehicle-to-Vehicle Communion

Fig.2. shows node creation. The node can be created with its node type, size and properties. Created node can be located in the network.



In Fig.3_{st} a node will select a best relay node according to the MAC header frame format for 802.11. We randomly place other nodes that are all in the transmission range of S and D in the network, and each of them could be selected as an RN. The transmission rate of candidate RNs is set according to their location area.

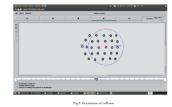


We choose a best relay path the packet will be send to relay .The relay will send to the destination the above figure the packet will be send the node relay path via destination.

IV. SIMULATION RESULTS

To verify our analytical model and validate the performance improvement of the proposed cooperative MAC mechanism, we use simulation experiments based on NS-2 to evaluate the throughput performance.

Applications Maces System 🍪 🍘							🔹 📾 Tec Apr 21, 9 33 PM 🧕 Holk 🔿			
	ens gedysts 🦲				Value					
	"		•		•	•		*	ALCON No. 1 her	
				۰	0 0	00				
				• •		0 0 0				
				000		0 0 0	5			
				0	0 0	••				
			_				_			
*			des les	1.1.1.	فسلسه	alas ka ka		ada ada ada ada ada	a de la desta de la d	
-	urta is Node 0 stimulan is Node 16									
-	day therical path									
1	ude HL. (8) for		- 49	apaph 💼 a	-	ant and a family	- 1			
						ode creation				



If the collision occur in the intermediate node means then best relay path will be glegcted and retransmit via the selected path.

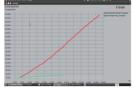


Fig.6. Relationship between Time across throughput,

The throughput gain that brought by NCAC-MAC goze_comes from one aspects. The, utilization_stulitic-based relax selections. The node with high-channel capability and coding opportunity is selected as the relay node in NCAC-MAC, whereas the relay is randomly selected.



Fig.7. Relationship between Time occusuldas

The average delay raises as the time..increases. Due to the utilization of utility function..the time that packets queuing in the buffer can be reduced, and the delay due to additional communication overhead can be avoided.

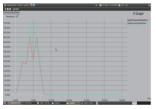


Fig.8. Relationship between tigan, versus packet los

Fig.8. shows packet loss of generality, the better channel can provide a higher transmission rate. Packet loss can reduce throughput for a given sender, Losses between 5% and 10% of the total packet stream will affect the quality significantly

V. CONCLUSION

In this, a system coding mindful agreeable medium get to control convention, specifically NCAC-MAC, for remote sensor systems is exhibited. By presenting NCAC-MAC, the benefits of both NC and CC can be abused. This plan additionally proposes a system coding mindful utilitybased hand-off determination procedure, to pick the best hand-off in a productive and conveyed way. Likewise, with the motivation behind stay away from impact this plan fused into the crash free hand-off choice technique called SA-RS into NCAC-MAC. The NCACMAC can considerably enhance the throughput, deferral, and PDR, contrasting and IEEE 802.11 CSMA and Phoenix.

VI. SCOPE FOR FUTURE ENHANCEMENT

In a future work, we will research the NCAC-MAC for bigger scale organize estimate, and consider the effective answer for the stored issue in a system with high portability. It is additionally a promising future work to build up a system coding mindful helpful MAC convention in light of multichannel

REFERENCES

[1]Xiaoyan Wang, Student Member, IEEE, Jie Li, Senior Member, IEEE, and Feilong Tang "Network Coding Aware Cooperative MAC Protocol for Wireless Ad Hoc Networks" IEEE TRANSAC-TIONS ON PARALLEL AND DISTRIBU-TED SYSTEMS, VOL. 25, NO. 1, JANUARY 2014

[2] H. Adam, W. Elmenreich, C. Bettstetter, and S.M. Senouci, "CoRe-MAC: A MAC-Protocol for Cooperative Relaying in Wireless Networks," Proc. IEEE Globecom, pp. 1-6, Dec. 2009.

[3] R. Ahlswede, N. Cai, S. Li, and R. Yeung, "Network Information Flow," IEEE Trans. Information Theory, vol. 46, no. 4, pp. 1204-1216, July 2000.

[4] J. Alonso-Za'rate, E. Kartsakli, C. Verikoukis, and L. Alonso, "Persistent RCSMA: A MAC Protocol for a Distributed Cooperative ARQ Scheme in Wireless Networks," EURASIP J. Advances in Signal Processing, vol. 2008, May 2008.

[5] X. Bao and J. Li, "Adaptive Network Coded Cooperation (ANCC) for Wireless Relay Networks: Matching Code-on-Graph with Network-on-Graph," IEEE Trans. Wireless Comm., vol. 7, no. 2,pp. 574-583, Feb. 2008.

BIOGRAPHY

Christo Ananth got his B.E. Degree in Electronics and Communication Engineering in 2009 and his M.E. Degree in Applied Electronics in 2013. He received his PhD Degree in Engineering in 2017. He completed his Post Doctoral Research work in Co-operative Networks in 2018. Christo Ananth has almost 9 years of involvement in research, instructing, counseling and down to earth application improvement. His exploration skill covers Image Processing, Co-operative Networks, Electromagnetic Fields, Electronic Devices, Wireless Networks and Medical Electronics. He has taken an interest and presented 3 papers in National level

Technical Symposiums, 9 Research

papers in National Level Conferences, 31 Research Papers in International level Conferences, 56 Research Papers in refereed and indexed International Journals in the field of Embedded Systems, Networking, Digital Image Processing, Network Security and VLSI.

He has attended 14 Technical Seminars/Training Courses/Faculty Development Programs. He has contributed 25 Dissertations / Thesis / Technical Reports in International Publication Houses, 20 International Book Chapters in USA and has authored & published 4 National-level Engineering Text books and authored 3 International-level Engineering text books. He has published 10 Monographs in Reputed International Journals. He is a beneficiary of Special note in 6 Engineering Text books associated to Anna University, Chennai. He is the recipient of 15 Honours & Best Faculty Awards including "Best Knowledge Exchange/Transfer Initiative Of The Year- 2017", "Engineering Leadership Award", "Young Scientist Award – 2017", "Sir James Prescott Joule Award", "Outstanding Digital Innovator Award - 2017", "2018 Albert Nelson Marquis Lifetime Achievement Award", "Exemplary Information And Communication Engineer Award" and "Green Peace Award - 2017" for his Excellence in Engineering Education.

At present, he is a member of 140 Professional Bodies over the globe. He is a Biographical World Record Holder of Marquis' Who's Who in the World (32nd,33rd and 34th Edition) for his exceptional commitment towards explore group from 2015-2017. He has conveyed Guest Lectures in Reputed Engineering Colleges and Reputed Industries on different themes. He has earned 4 Best Paper Awards from different instruction related social exercises in and outside

India. He has organized nearly 19 self-supporting National level Technical Symposiums, Conferences and Workshops in the field of Embedded Systems. Networking, Digital Image Processing, Network Security, VLSI, Biotechnology, Management and Architecture. He is a Technical Advisory Board member of nearly 90 National Level/International Level Technical Conferences over the globe. He is serving as Editorial board member/Reviewer of 381 SCI/ISI/Scopus/Web of Science indexed International Journals and 155 Refereed. Indexed and Reputed International Journals. He has set up about 87 MOUs as Chief with Educational Institutions over the globe. He is chosen as an elected fellow from ISECE (Malaysia) and a Life Member from ISTE (India).