Zero-code tools & BMZ Community partners workshop, Madrid 10/06/2024



# Web & Cloud-Based Platforms for Al-powered Biolmage Analysis

Wei Ouyang

Assistant Professor
Data-Driven Life Science Fellow
SciLifeLab, KTH, Sweden



A world-leading Swedish national center for large-scale research and innovation in life sciences





### Research environment

Approx. 190 affiliated research groups



Infrastructure

Service to ~ 1400 Swedish researchers annually (2020)



Data-driven life science


3.1 billion SEK, 12-year-program

**DDLS Fellows Program** 



### **Building AI Systems for Data-driven Cell and Molecular Biology**


Data-driven Human Cell Simulator



AI: Data- & Compute-hungry!

**Data Generation** 

Al Models Execution Microscopy Imaging Farm



Al Cloud Infrastructure





### **Desktop Software**



### Web & Cloud Application






Storage & Compute Capacity Determined Locally



**Challenging Installation** 



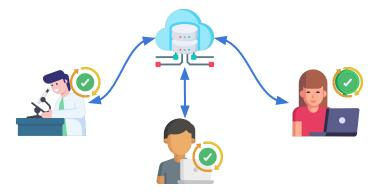
Significant Collaboration Barriers



Storage & Compute Pull From Globally Available Resources



Zero-Installation with mobile support

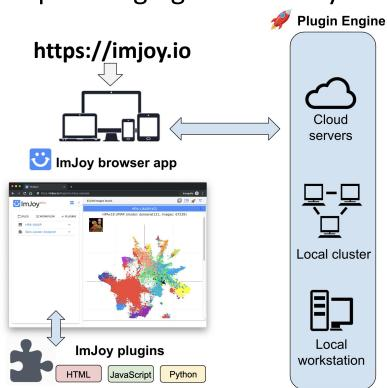


**Streamlined Collaboration** 

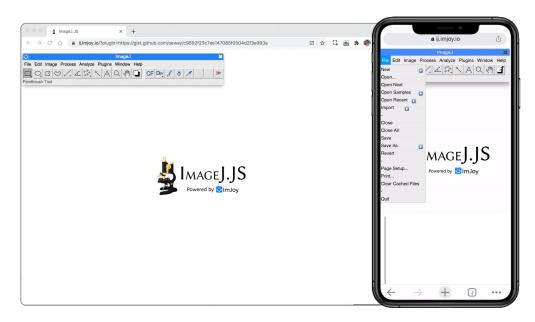
**Image credit: Flaticon.com** 

# imJoy AI computing platform

Supercharging interactivity and scalability in Al-powered life science

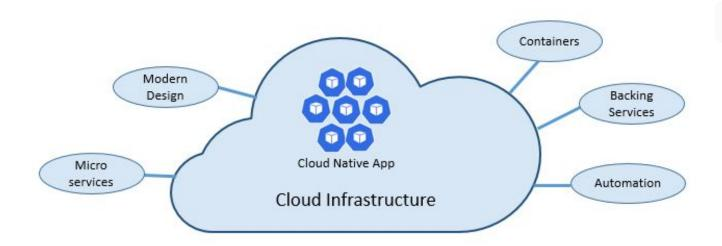


ImageJ.JS: ~1000 users / day





# Web & Cloud Application for Bioimaging

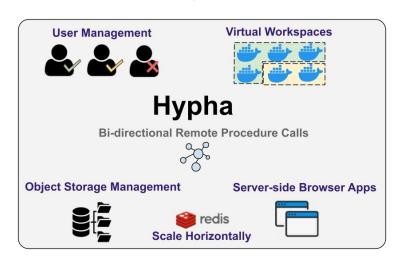


- Handle data and computation in the cloud
- Desktop software and browser as a interface

Multicloud: private, public, hybrid => cloud of clouds

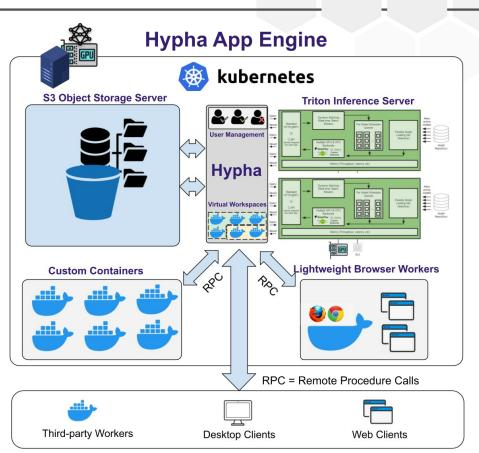
# **Hypha** for Data & Al in the Cloud

A Python package for Scalable Data Management and Al Model Serving



Freely available here:

https://github.com/amun-ai/hypha





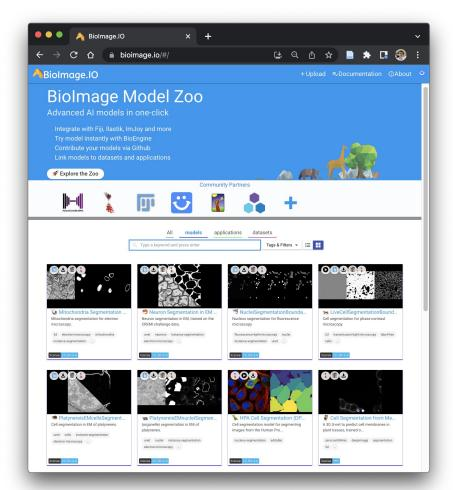
- Model description file standard
- Repository for sharing models
- Continuous integration for model testing



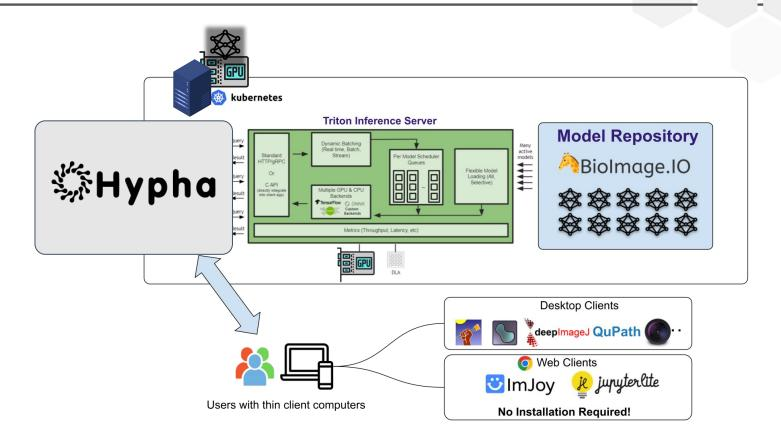
# BioEngine model serving and test run Powered by Hypha App Engine

Preprint for the BioImage Model Zoo <a href="https://doi.org/10.1101/2022.06.07.495102">https://doi.org/10.1101/2022.06.07.495102</a>

### https://bioimage.io

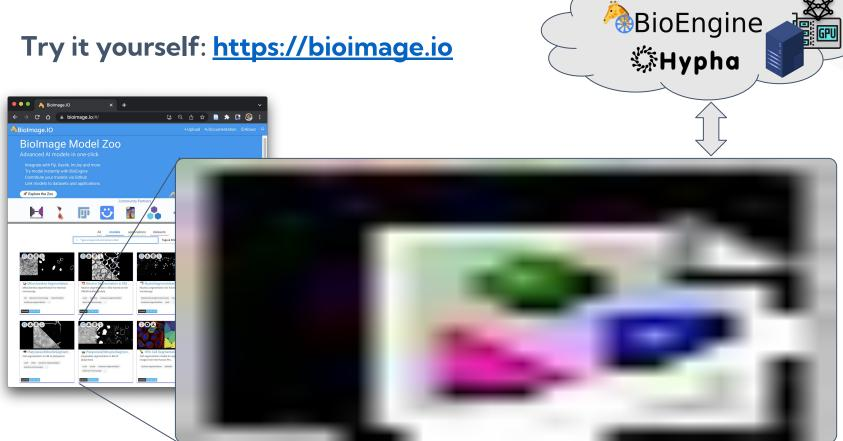


# BioEngine - Al models for Biolmage Analysis



Test Run Al Models in the browser

Try it yourself: <a href="https://bioimage.io">https://bioimage.io</a>



# Deploy Your Own **BioEngine**



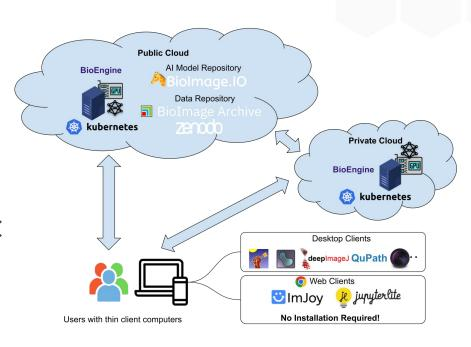




\*\*BioEngine for Kubernetes & HPC







Stay tuned!

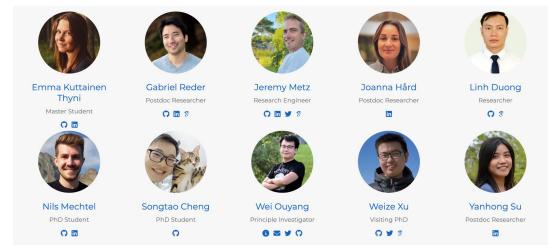
## Hands on: Accessing BioEngine in Jupyter notebooks

- Start Chrome
- Create an Incognito window, via the `...` menu in Chrome
- Start the following jupyter notebook:
   https://imjoy-notebook.netlify.app/lab/index.html?load=https://raw.githubusercontent.com/bioimage-io/bioengine/main/notebooks/bioengine-tutorial-embl-2024.ipynb&open=1

# Acknowledgements



# **AICell Lab**





AICell Lab Website: https://aicell.io











### A Future of Collaborative BioImaging







### **Data Repository**



## **Knowledge Base**



