





## National Open Access Monitor, Ireland

## **PRESENTERS**



**Ioanna Grypari** Technical Project Manager



Leonidas Pispiringas
Scholarly Communication
Technical Expert



## OUTLINE

- Overview
- How we build it
- Demo
- Support
- Next Steps




# **OVERVIEW**



## NATIONAL OA MONITOR, IRELAND

https://oamonitor.ireland.openaire.eu/





### **OVERVIEW**

#### **Mission & Objectives**

- To provide transparent, comprehensive insights into the state of Open Access in Ireland.
- To serve as a crucial tool for analysing trends, identifying challenges, and guiding policy development and decision-making towards an open, accessible, and sustainable research environment.

#### **Current Phase & Future Plans**

- The platform is in its pilot phase, with efforts focused on enhancing data quality and refining functionalities.
- Aiming for the final product delivery by June 2024, this period is vital for improving services and ensuring high standards of excellence and user satisfaction.

Feedback is welcome! https://oamonitor.ireland.openaire.eu/contact-us



## THE 5 MONITORS





## How we will build it



### **PRINCIPLES**

### **Openness & Transparency**

 Use of transparent methodologies and open, public data. Adherence to FAIR principles and international standards to ensure trustworthiness, replicability, and public engagement.

## **Comprehensive Coverage & Accuracy**

 Use of OpenAIRE Graph's extensive data capabilities and collaboration with stakeholders for data representation and quality, aiming for the most comprehensive coverage and accurate, meaningful indicators.

#### **Readiness & Timeliness**

 Leverage established open databases and tested knowledge extraction technologies like NLP/ML, using operational workflows in OpenAIRE for timely results.

### **Engagement & Inclusivity**

 Focus on meeting diverse user needs, from researchers to policymakers. Prioritize ease of use, clear communication, and responsiveness to feedback, ensuring an intuitive and engaging platform experience for all stakeholders.




## DATA BACKBONE: THE OPENAIRE GRAPH

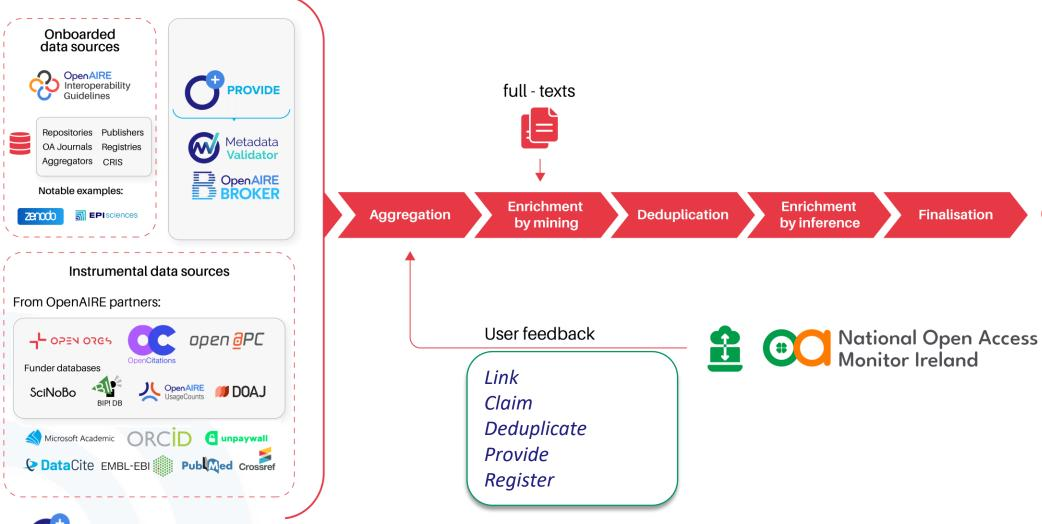
#### A Scientific Knowledge Graph

- Timely and comprehensive coverage of research outputs
- 130K data sources, 3.5M projects, and 254.2M research outputs (publications, software, datasets, other research products)
- Near monthly updates
- Precision, depth & processing
  - Rigorous cleaning, deduplication, and enrichment for optimal accuracy
  - Enriched metadata links: Research results to projects, author affiliations, and classifications (FoS, SDG)
  - Techniques for duplicate identification in addition to OpenAIRE's curation tools
- Robustness & openness
  - Maintenance, load balancing, backups, overseen by the OpenAIRE technology centre
  - Open data & transparent methodologies





## SEAMLESS INTEGRATION TO OPENAIRE AND EOSC

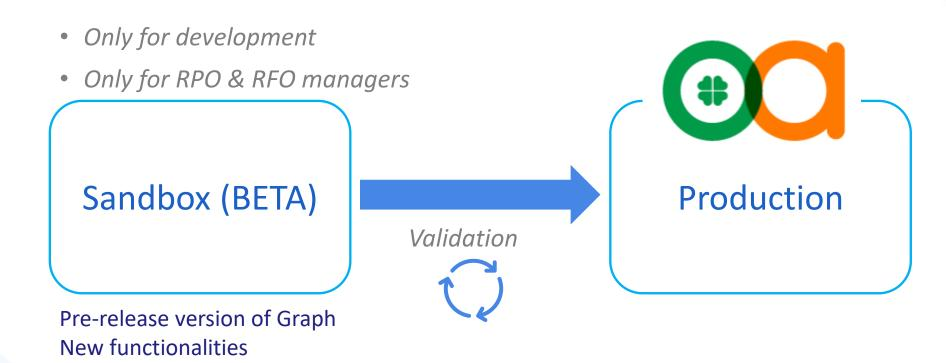




OpenAIRE Graph

Public Graph Dataset & API

## DATA QUALITY IMPROVEMENTS





**New Indicators** 

## DEMO



## SUPPORT



#### **SUPPORT**

• Helpdesk: <a href="https://oamonitor.ireland.openaire.eu/contact-us">https://oamonitor.ireland.openaire.eu/contact-us</a>

#### Support Services Overview

- Guaranteed support response within 1 business day to initiate resolution procedures.
- Resolution times for handling infrastructure and software-related issues vary by incident severity type.

#### Content (Data) Updates

- The OpenAIRE Graph content is updated monthly, and the resolution window for content issues ranges from 1 to 2 months.
- Managers can first review resolutions in the sandbox environment for testing and validation before they are implemented in the production environment.



### **SUPPORT - TRAINING**

- Who can be a manager and what do managers do?
  - RPOs & RFOs can have
    - 1 **primary** dashboard manager (responsible for deduplication of organisation names on dedicated OpenAIRE Platform: OpenORGS) must apply by filling out <a href="https://app.onlinesurveys.jisc.ac.uk/s/maynoothuniversity/national-open-access-monitor-dashboard-manager-application-form">https://app.onlinesurveys.jisc.ac.uk/s/maynoothuniversity/national-open-access-monitor-dashboard-manager-application-form</a>
    - multiple other managers with access to the **Sandbox** environment for checks of data quality and other improvements (invitation via the platform)



### **SUPPORT - TRAINING**

### Detailed "HOW TO" on our upcoming training events!

Training for **Research Performing Organisations** 

Date: 27 March 2024

Time: 11:00 - 12:00 GMT / 12:00 - 13:00 CET

Registration link - Open to Irish RPOs

Training for **Research Funding Organisations** 

Date: 15 April 2024

Time: 11:00 - 12:00 GMT / 12:00 - 13:00 CET

Registration link - Open to Irish RFOs

Management
Deduplication via OpenORGs
Linking
Upload DOIs
Registering Data Sources
OpenAIRE Guidelines

Management
Enrichment through TDM
Linking
Upload DOIs



## **SUPPORT**

- Check out our Zenodo community
- Reach out!



## **NEXT STEPS**



# TOWARDS A PRODUCTION QUALITY IRISH MONITOR Work in Progress

- Work closely with users on data quality
- Refine metrics and indicators taking into account your feedback
- OpenOrgs Disambiguation
- Instances with Organisations not in OpenAIRE → register to ROR
- Check and refine Repositories compliancy and aggregation and improve data quality
- Platform Documentation for manager functionalities
- Evaluate the <u>survey</u> answers to incorporate the research outputs to be shown to multiple RPOs. This requires from the respective RPOs to clearly state that they allow this.
- Improve UI functionalities



# Thank you!

