

How to choose a journal wisely

Approaches to navigating the variety of academic titles

Kirill Ivanov, Customer Success Manager, Elsevier Elsevier Open Access Kickoff Reception for Slovakia 6 March 2024, CVTI SR, Bratislava



Agenda



- Slovakia's research output overview
- Journal Finder
- Scopus content
- Scopus sources: active, new, and discontinued journals
- Using Scopus search for journal selection

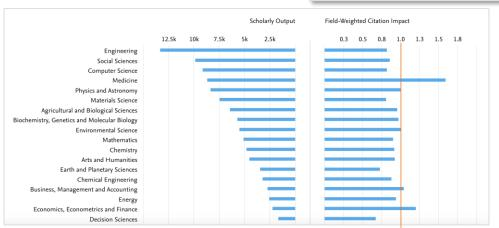
Slovakia portfolio overview

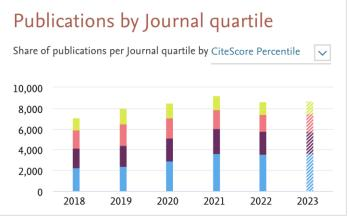
Output, citation, and collaboration aggregates, 2018 – 2023*

Slovakia's portfolio by year, quartile, and subject







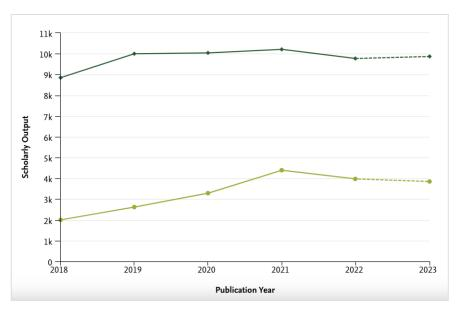


Quartiles	Publications	Publication share (%)
■ Q1 (top 25%)	18,417	36.7
■ Q2 (26% - 50%)	12,948	25.8
Q3 (51% - 75%)	10,907	21.8
Q4 (76% - 100%)	7,847	15.7

Slovakia's portfolio: why OA is vital for research visibility



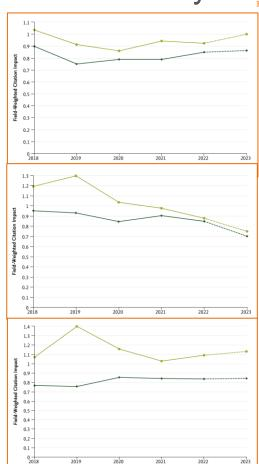




Citation rate: Engineering

Citation rate: Social Sciences

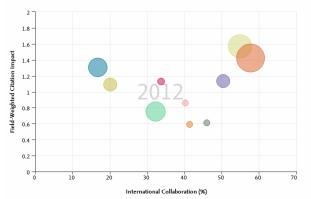
Citation rate: Computer Science



Slovakia's portfolio: top 10 institutions by output



Institution	Scholarly Output 🔱	Authors	Field-Weighted Citation Impact
SVK Slovak Academy of Sciences	12,690 🔺	3,936 🔺	1.03
SVK Comenius University	12,121 🔺	5,762 🔺	1.18
Slovak University of Technology in Bratislava	6,997 ▼	3,206 ▲	0.74
SVK Technical University of Kosice	6,694 ▼	2,314 🔻	0.82
SVK University of Zilina	5,809 ▼	1,859 🔺	1.10
SVK P. J. Safarik University	4,186	1,834 🔺	0.93
Slovak University of Agriculture in Nitra	2,719 🔺	1,101 🔺	0.97
SVK Constantine the Philosopher University	1,981	814 🔺	0.94
SVK Technical University in Zvolen	1,689 🔺	591 🔺	1.09
svк Matej Bel University	1,501 🔺	672 🔺	0.71



Metric	s details	
ŢĀ	y-axis:	Field-Weighted Citation Impact Types of publications included: all. Self-citations included: yes.
<u>ļx</u>	x-axis:	Geographical Collaboration \$\sqrt{\left(International, %\right)}\$ Types of publications included: all. Field-weighted: no
°	Bubble size:	Scholarly Output \$\frac{1}{3}\$ Types of publications included: all.

0	슦	Comenius	Univers

Slovak Academy of Sciences

● 🗎 Technical University of Kosice

ng P. J. Safarik University

● m Technical University in Zvolen

● 쥒 University of Zilina

 Constantine the Philosopher University

Slovak University of Technology in Bratislava



Scholarly Output

Slovakia's portfolio: global collaboration



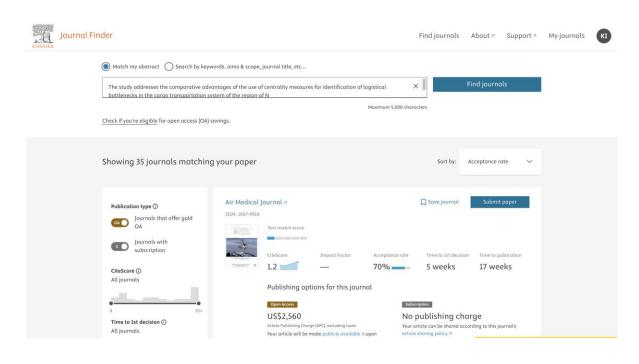
Metric		Scholarly Output	Citations	Citations per Publication	Field-Wei	ghted Citation Impact
■ International collaboration	48.4%	28,386	380,546	13.4		1.48
Only national collaboration	12.7%	7,451	33,375	4.5		0.56
Only institutional collaboration	n 28.5%	16,707	58,599	3.5		0.58
Single authorship (no collabor	ration) 10.4%	6,133	9,714	1.6		0.45
	Co-authored publications ↓	Co-authors in Slova	kia Co-	authors in the other countr	ry/region	Field-Weighted Citation Impact >
Czech Republic	10,466 🔺	8,66	5 🛦	1	0,992 🔺	1.68
Poland	5,443 🔺	4,01	0 🔺		6,250 🔺	2.79
Germany	4,426 ▲	3,18	1 🛦	1	1,895 🔺	3.44
United States	3,686 ▼	2,84	1 🛦	1	7,128 🔻	3.41
Italy	3,592 ▲	2,54	5 🛦	1	0,235 🔺	3.80

Journal Finder

Author's guide in Elsevier journals

Journal Finder





- Use your abstract to find Elsevier journals which have published articles with content similar to your manuscript.
- Alternatively, use keywords or journal title to discover journals in your field of research.
- Sort and filter by Gold OA options, metrics, processing time, and more
- Link: <u>https://journalfinder.elsevier</u> .com/

Important highlights

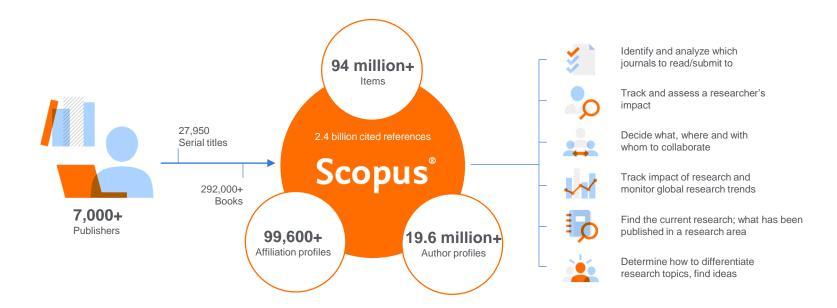


- Journal Finder uses a machine learning algorithm to find the most relevant journals, ranking them by relevance score by default
- Some of the new journals that are not indexed yet may not appear on the search results
- Does not give you any guarantee of acceptance, but improves your chances to find a good match for your manuscript

Finding a journal on Scopus

Navigating the publisher-neutral expert-vetted abstract & reference database

Scopus uniquely combines a comprehensive, curated abstract and citation database with enriched data and linked scholarly content.



Quickly find relevant and trusted research, identify experts, and access reliable data, metrics and analytical tools to support confident decisions around research strategy – all from one database and one subscription.

Scopus Coverage Summary (December 2023)

Global representation means global discovery across all subjects and content types

94.4M+ records from 29.2K+ serials, 152K+ conferences and 330K+ books

from more than **7,000** publishers in **105** countries

- Updated daily—13,000+ new articles per day indexed
- 23.4M+ open access documents
- "Articles in Press" from >8,740 titles
- 2.0M+ preprints from multiple preprint servers
- 7,115 active Gold Open Access journals indexed

Number of journals by subject area**	Journals	Conferences	Books	Patents
Physical sciences 15,151	28,153* active peer-reviewed journals	158K conference events	74.3K individual book series volumes	50.5M patents
Health sciences	7,115 Gold OA Journals (DOAJ/ROAD)	12.1M+ conference papers	330K+ stand-alone books	5 major patent offices:WIPO
14,940	21.1M fully-indexed funding acknowledgements	12.9% of database items	2.89M total book items	EPOUSPTOJPO
Social sciences	2.03M preprints			UK IPO
and humanities 15,446	 Full metadata, abstracts and cited references (refs post-1970 only) 	Mainly Engineering and Computer Sciences	Focus on Social Sciences and A&H	
Life sciences 8,094	Citations back to 1970			

^{*}Journals may be classified in multiple subject areas: this count includes current actively indexed titles only

^{**}These counts include both active and inactive titles; total number of Scopus journals in database including inactive titles is 43,400

Scopus Homepage

Basic search: documents, authors, organisations

Advanced search

Latest queries

Q Search ? Sources SciVal *□* Start exploring Discover the most reliable, relevant, up-to-date research. All in one place. ☐ Documents Authors AResearcher Discovery Affiliations Search tips (?) Search documents * blockmodel*ing Article title, Abstract, Keywords + Add search field [‡] Add date range Advanced document search > Search History Saved Searches Combine queries >> 2 / TITLE-ABS-KEY (blockmodel*ing) △ Set Alert More

M 1 / TITLE-ABS-KEY ("kramer's v") Set Alert More Your history is available during this visit, but will be deleted after you leave Scopus. Click 'More' to 'Save' important searches.

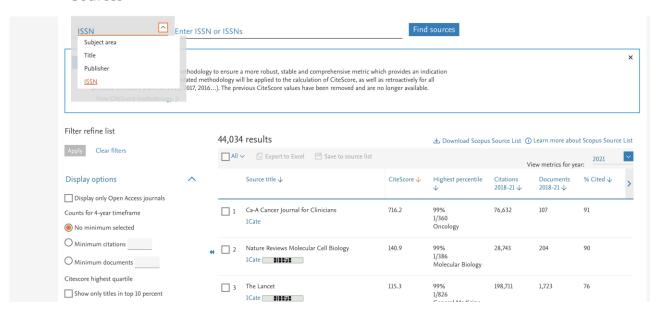
Indexed sources



Scopus Sources page



Sources





Find relevant journals with (advanced) search



TITLE-ABS-KEY("pagerank" OR "eigenvector centrality") AND (LIMIT-TO(PUBYEAR, 2023) OR LIMIT-TO(PUBYEAR, 2022) OR LIMIT-TO(PUBYEAR, 2021) OR LIMIT-TO(PUBYEAR, 2021) OR LIMIT-TO(PUBYEAR, 2018))



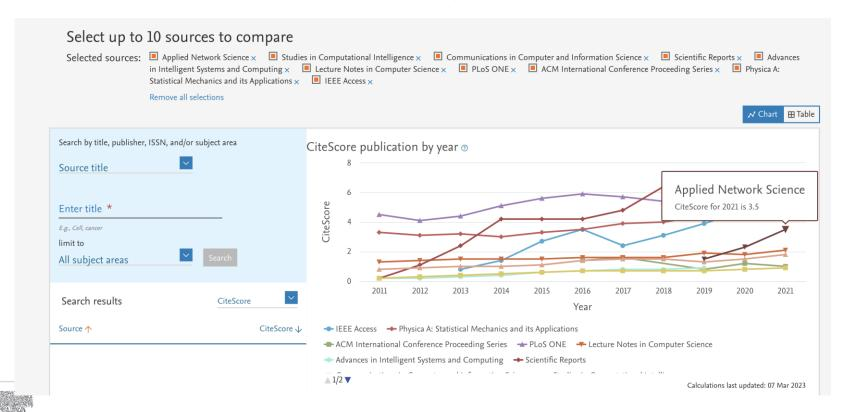
Document title	Authors	Year	Source	Cited by
Predict then propagate: Graph neural networks meet personalized PageRank	Klicpera, J., Bojchevski, A.,	2019	7th International Conference on Learning Representations, ICLR 2019	250
View abstract ∨ O 8∓X Relate	ed documents			
Trends in the development of miRNA bioinformatics tools Open Access	Chen, L., Heikkinen, L., Wang, C., (), Sun, H., Wong, G.	2019	Briefings in Bioinformatics 20(5), pp. 1836-1852	241
View abstract ∨ © S•F•X View at	Publisher Related documents			
Big Data and supply chain management: a review and bibliometric analysis Open Access	Mishra, D., Gunasekaran, A., Papadopoulos, T., Childe, S.J.	2018	Annals of Operations Research 270(1-2), pp. 313-336	165

Find relevant papers and specify your search with additional filters

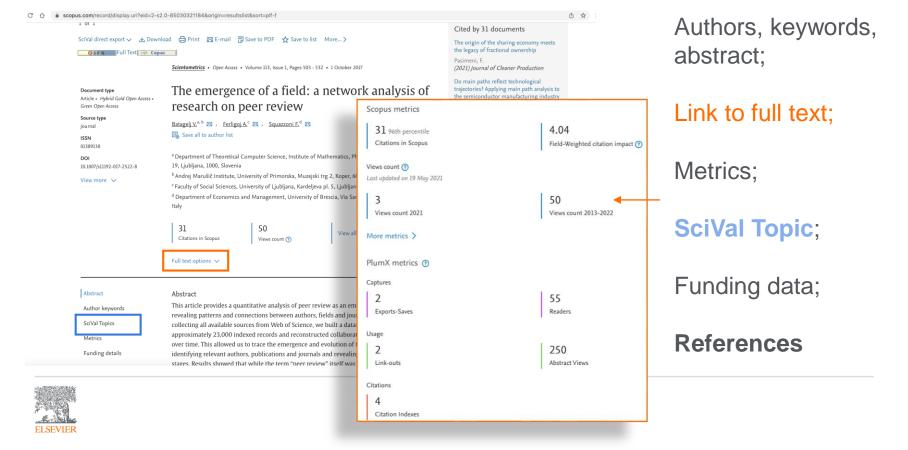
 Click Analyze results



Compare up to 10 journals you have found



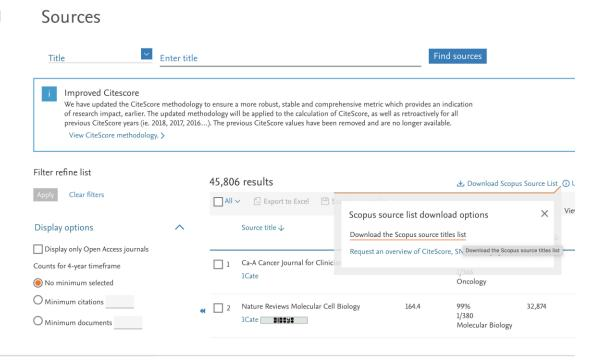
Use impactful papers: Topics and References



Download Scopus Sources for further analysis

- Sort by subject, working language, publisher, etc.
- Look up discontinued journals
- Look up recently added journals

The file is updated monthly





Checklist



- Relevance: does my manuscript match the journal's scope and mission?
- Relevance 2: how does my manuscript compare with the recently published papers?
- Journal standing: active status & metrics
- Other essential conditions: OA type, APC, turnaround time...
- Red and yellow flags: discontinued status, suspicious metric trends, suspicious behaviour, identity (hi-jacked journals)



Q&A or demo



Certificates & feedback

ELSEVIER

• Claim your e-certificate:

Workshop code: **ZZFWUC**



Share your feedback:





Thank you

k.ivanov@elsevier.com