Mosaic alignments for paper 'Gene conversion drives allelic dimorphism in two paralogous surface antigens of the malaria parasite P. falciparum'

February 2023




Figure 1: Mosaic alignments for 2 gene DBLMSP in samples 3D7, FP0009-C, FP0030-C, FP0068-C, FP0081-C, PA0074-C.




Figure 2: Mosaic alignments for gene DBLMSP in samples PA0232-C, PC0009-C, PD0075-C, PD0791-C, PD0822-C, PE0089-C.




Figure 3: Mosaic alignments for gene DBLMSP in samples PF0098-C, PF0232-C, PF0482-C, PT0007-CW, QP0195-C, QT0006-C.




Figure 4: Mosaic alignments for gene DBLMSP2 in samples 3D7, FP0018-C, FP0021-C, FP0028-C, FP0033-C, FP0062-C.




Figure 5: Mosaic alignments for gene DBLMSP2 in samples PA0223-C, PA0254-C, PA0419-C, PC0019-C, PC0197-C, PD0461-C.

