Dynamic Strict Fractional Frequency Reuse for Software-Defined 5G Networks

Anteneh A. Gebremariam*, Tingnan Bao[†], Domenico Siracusa[‡],

Tinku Rasheed[‡], Fabrizio Granelli^{*} and Leonardo Goratti[‡]

*Department of Information Engineering & Computer Science (DISI), University of Trento, Trento, Italy

[†] EIT ICT Labs - ITA(KTH+UNITN), Trento, Italy

[‡]CREATE-NET, Via Alla Cascata 56/D, 38123 Trento, Italy

Emails: anteneh.gebremariam@unitn.it, tingnan@kth.se, {name.surname}@create-net.org, granelli@disi.unitn.it

Abstract—The surge of mobile data traffic has spurred academia and industries to begin developing 5G networks. 5G is meant to overcome limitations of 4G cellular technology relying on the dominant trend of mobile network densification with the deployment of small cell base stations. To accelerate this process, low complexity and inexpensive remote radio heads (RRHs) are deployed massively and connected to a centralized pool of resources. In this work, we study the problem of inter-cell interference (ICI) which arises in frequency reuse one multi-tier 5G networks. We entrust the management of RRHs to a softwaredefined network controller and we take advantage of network functions virtualization. Our contributions consist of proposing Dynamic Strict Fractional Frequency Reuse (DSFFR), a method to relieve ICI which dynamically divides the small cell area in a different number of sectors. Furthermore, we formulate a joint scheduling problem composed of two schedulers which operate at different time granularity to transmit downlink packets. Modeling the coverage area with the tool of stochastic geometry and solving with simulations the joint scheduling problem, we are able to show that DSFFR outperforms the static scheme. Performance are addressed in terms of spectral efficiency and packet blocking probability

Index Terms—5G, Small Cells, Software–Defined Networking, FFR, Spatial Scheduling, SINR, MCS.

I. INTRODUCTION

Fueled by booming mobile data traffic the ever-growing capacity demand is motivating as efficient as possible utilization of the scarce spectrum resources. With the deployment of the 4G UMTS Long Term Evolution (LTE) cellular technology and its advanced version (LTE-A), base stations are deployed in unplanned fashion using frequency reuse one (FR₁). To cope with increasing traffic volumes, both academia and industry have started the quest for cellular communications beyond 4G, or in other words 5G technology [1]–[3].

The dominant trend in 5G of network densification passes through massive deployment of small cell (SC) base stations [4], which will allow mobile operators to significantly lower CAPEX and OPEX. Small cells can be distinguished in terms of their capabilities and consequent complexity of the devices. In general, SCs have a small form factor and smaller radio fingerprint than macro base stations (MBSs) and are meant to provision user equipments (UEs) with higher data rates both in uplink and downlink. Currently, SCs can be distinguished between RRH and more complex radio unit (RU). RRHs are equipped with antenna and radio front-end and in the Cloud Radio Access Network (C-RAN) approach [5] are connected to a remote pool of centralized resources through high capacity and low latency fronthaul connection. High capacity backhaul is then connecting the centralized pool of resources to the operator's Evolved Packet Core (EPC).

Although the advantages of SCs deployment are evident, several challenges such as ICI need to be faced still. In multitier 5G networks which come from the deployment of SCs overlaying MBSs, software-defined networking (SDN) is the enabler to manage the mobile network in an unprecedented flexible manner. Centralized pool of resources or base band units (BBUs), exemplified by a server farm of general purpose and DSP processors, allow controlling large deployment of RRHs over space whereby suitable network abstraction models. Furthermore, making use of network functions virtualization (NFV), typical tasks that pertain to medium access control (MAC) and radio resource management (RRM) can run in virtual machines. Management of inter-cell interference in orthogonal frequency division multiple access (OFDMA) heterogeneous 5G networks is a crucial point to foster spatial reuse. Indeed, ICI management can be accomplished with unprecedented flexibility in the centralized pool of resources in combination with SDN control and NFV.

In this paper, we propose DSFFR which relies on the spatial scheduling of downlink packets destined to UEs alleviating interference at the same time. In FFR techniques, the frequency band is partitioned in N + 1 sub-bands with one band for interior users common to all the SCs (i.e. FR_1 area) and N different bands for other sector UEs. Unlike static FFR in which the well known 1-3 scheme which uses N = 3 bands is adopted for MBSs, we assume that a small cell coverage area can be dynamically divided in a different number of sectors to take into account traffic loads and interference suffered from interior and cell edge users. We assume that different sectors can be served by different antennas which are physically connected to the same pool of processing resources. In this way each sector can be seen as a separate sub-network implementing its own scheduling rules. In this work, as in [6], we develop a *joint scheduling* problem which is used to establish association between packets to transmit, sectors in the cell and antenna elements, including the selection of the best possible modulation and coding scheme (MCS) to use for each packet. Our main contribution is to study the joint scheduling of packets in combination with DSFFR, which dynamically changes the number of cell sectors, as well as the coverage of the FR₁ area. The number of sectors is practically changed enabling a different number of antenna elements and beamwidth. Furthermore, we rely on the tool of stochastic geometry to model the coverage probability of users in the interference-limited network. Our results will show that DSFFR outperforms the static scheme in terms of spectral efficiency and packet blocking probability.

The reminder of the paper is organized as follows. Section II describes the related works in the area. In Section III, the system architecture and assumptions are presented. The system analysis where the proposed algorithm is discussed in Section IV. The simulation results are presented in Section V. Finally, conclusions are drawn in Section VI.

II. RELATED WORK

Several research papers can be found in the literature which aim to mitigate interference and improve radio resource utilization. In [7], Strict FFR technique to obtain a better overall network throughput and cell-edge user experience as compared to soft frequency reuse (SFR) was presented. In one case, the available bandwidth is partitioned statically in N+1sub-bands (Strict FFR) and in the second in N bands (SFR), which is less efficient in terms of resource utilization. In [8] it is proposed a dynamic FFR technique assuming an asymmetric cell load distribution and using graph coloring to improve the cell throughput with respect to conventional FFR technique. Since the approach is based on the conventional static FFR, it cannot fully solve the inherent inefficiencies in resource utilization. In [6] the authors propose a way to further improve bandwidth utilization in Static FFR. Indeed they study a joint scheduling algorithm that includes scheduling decisions for all sectors inside a MBS area. The joint scheduling is proved to be an NP-hard problem, and to solve it in polynomial time the authors developed an efficient algorithm with the worst case performance guarantee. In [6] the partition of bandwidth resources is static across the predetermined cell sectors or scheduling areas. Moreover, the joint scheduler resides in the MBS which does the scheduling in distributed manner resulting in a lower degree of freedom in improving the overall system interference. In [9] existing FFR techniques (i.e., Strict FFR, SFR, and FFR-3) are evaluated in OFDMA-based twotier (i.e. MBS and SCs) network and a technique called optimal static FFR (OSFFR) is proposed. OSFFR statically divides the available bandwidth in seven sub-bands and manually assign different frequency bands to the SCs to mitigate interference.

A. Contribution of the work

In this work we propose DSFFR, a new approach to the scheduling of downlink packets in small cell networks which, to the best of our knowledge, is different from previous solutions. We assign packets waiting for transmission in different scheduling areas to relieve ICI, dynamically dividing

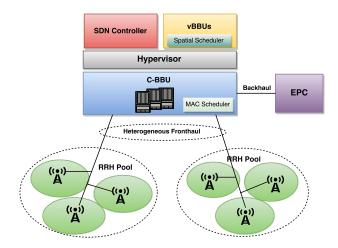


Fig. 1: C-RAN system architecture including SDN control and NFV.

the SC area in different sectors. This is indeed particularly important for cell edge users. We formulate a joint scheduling problem which takes care of radio resource management. The joint scheduling is the combination of two schedulers which operates at different time granularity. On a longer time scale the spatial scheduler decides how to divide the SC area, whilst on a finer time scale the MAC scheduler decides the MCS to use. The way we devise the joint scheduling problem provides several advantages over other approaches available in the literature. Indeed, dynamically dividing the SC area in different sectors we manage to schedule packets in different orthogonal sub-bands using DSFFR, which better adapts to users' concentration and traffic loads. We model the coverage area using stochastic geometry and the joint scheduling problem in terms of Multi-Choice Knapsack (MCKP) and Generalized Assignment Problem (GAP). They are two known NP-hard problems which can be solved using efficient approximation algorithms.

III. SYSTEM ARCHITECTURE AND ASSUMPTIONS

The system architecture in which we apply the proposed solution to the joint scheduling problem is shown in Fig. 1. The architecture is essentially that of C-RAN, in line with the software-defined RAN architecture in [5]. A Cloud BBU (C-BBU) is made of a central pool of resources in a data center and is physically connected to several RRHs. The crucial issue for this architecture is to provide high capacity and low latency fronthaul and backhaul connections (e.g. to support CPRI) to ensure that control decisions are timely delivered to the RAN. For the fronthaul microwave E-band, millimeter wave or optical fiber serve the purpose. The hypervisor virtualizes the C-BBU providing the environment for the virtualization of the underlying network resources. The C-BBU functionalities are virtualized in the central pool of resources as virtual BBUs (vBBUs). The SDN controller manages the network to forward packets from/to the UEs. vBBUs enable efficient radio resource allocation, interference and mobility management at the global network level. The spatial scheduler operates as a virtual network function (VNF) which is part of vBBU functions. We remark that the depicted architecture shows the logical connection between the proposed spatial scheduler and the radio elements, and therefore it is a simplified version of the architecture shown in [5].

The goal of our work is to solve the joint scheduling problem of downlink packets destined to different UEs in a SC area and queued in the C-BBU using the spatial scheduler and the MAC scheduler, which operate at different time granularity as mentioned. In our work, the Signal-to-Interference-plus-Noise-Ratio (SINR) threshold β_{FR} , the beamwidth and number of antennas can be selected by the spatial scheduler on a time scale of every 10 ms (i.e. LTE radio frame - RF), whereas the MCS is decided by the MAC scheduler for each packet every 1 ms (i.e. Transmission Time Interval - TTI). Consequently, we assume that the number of sub-bands to use for DSFFR is decided each RF although this time scale of operation could be even relaxed.

After the spatial scheduler VNF has been created (this is not showed in the simplified system architecture) and it is executed in the C-BBU, different antenna elements can be pooled together and antenna beamwidth selected. The spatial scheduler is meant to relieve ICI applying DSFFR, dynamically dividing the cell area in different sectors or scheduling areas. In each scheduling area packets are transmitted with the best MCS depending on the instantaneous SINR value. At first, the cell is divided in interior and exterior areas dynamically tweaking a suitably defined SINR threshold. Depending on the number of antennas and beamwidth selected, the cell is further divided in sectors. The interior area is FR_1 and the other sectors are denoted by FR_n , with $n = 1 \div N$ indexing also the distinct subbands. In the remainder, we assume that an RRH is equipped with multiple antennas which are used to transmit packets in the different sectors.

Other general assumptions include that SC locations are modeled with a homogeneous Poisson Point Process (PPP) of intensity λ . Based on the PPP assumption, we compute the probability of coverage using the tool of stochastic geometry in an interference-limited network under the hypothesis of distant dependent path-loss and Rayleigh distributed fading. The coverage probability is computed in closed form assuming that ambient noise can be neglected. For each packet to transmit we randomly assign a SINR selected from six non-overlapping intervals of SINR values corresponding to six different MCSs. A packet is assumed successfully received if the instantaneous SINR exceeds the threshold for detection β . After applying DSFFR we assume the ICI problem solved and that the reception of a packet is affected only by distance dependent path-loss and Rayleigh distributed fading. The performance indicators we compute are the spectral efficiency of the system with DSFFR in place and packet blocking probability.

IV. SYSTEM ANALYSIS

Similar to [6], we solve the problem of joint scheduling of downlink packets in a SC area. Considering the system

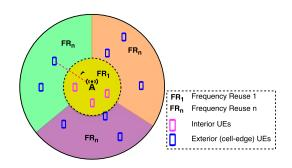


Fig. 2: Distribution of UEs within the selected small cell.

architecture in Fig. 1, we assume that radio resource management decisions are taken by the spatial scheduler residing in virtual BBUs and distributed to each RRH through the high performing fronthaul. In this study, we focus on a reference small cell area which is divided in different sectors applying DSFFR to relieve the ICI problem.

As in strict FFR, the cell is divided in interior (i.e FR₁) and exterior (i.e FR_n) areas. As mentioned already, we propose to partition dynamically the cell area in a different number of sectors selecting a different number of antenna elements and beamwidth θ . We further dynamically adjust the SINR threshold to decide the size of the FR₁ zone. In this way, we can adjust the proportion of exterior and interior UEs to be served. Using strict FFR, the system bandwidth W is partitioned into N + 1 sub-bands of different size. The first step is to compute the probability of coverage, which is an input to our joint scheduling problem.

A. Probability of Coverage

In this section, we show how to obtain the probability of coverage (p_c) in cellular networks for the downlink. The coverage probability is computed based on the SINR assuming that a reference UE makes the attempt to connect to the RRH which transmits the strongest signal (see Fig. 2). In general, UEs may belong to the inner area (FR₁ sub-band), whilst exterior UEs to one of the other sectors (*n*th sub-band). It is then the responsibility of the spatial scheduler to assign the UE for instance to a less loaded sector served by another antenna.

We define the SINR as $\gamma := P_t g r^{-\alpha} / (P_{\sigma} + \sum_m P_{tm} g_m r_m^{-\alpha})$, where *r* denotes the random variable (r.v.) of the distance between the randomly selected UE (i.e. reference handheld) and the nearest radio head. Parameter α is the path-loss exponent, P_t is the transmit power of a RRH, *g* is the power fading coefficient and r_m is the random distance between the *m*th interfering SC downlink signal and the reference UE. Furthermore, g_m and P_{tm} are the fading coefficient and transmit power of the *m*th interferer, respectively. P_{σ} is the ambient noise power. We can now specify p_c as the probability to receive a radio signal above a certain threshold β as follows

$$p_{c}(\lambda,\beta,\alpha) := \mathbb{E}_{g_{m}}\mathbb{E}_{r_{m}}\mathbb{P}(\gamma > \beta | r_{m}, g_{m}) .$$
(1)

Relying on [10] [11], we introduce the threshold $\beta_{\rm FR}$ to distinguish between packets addressed to UEs in FR₁ or FR_n areas. This can be done defining the probability $p_{\rm FFR} := \mathbb{P}(\hat{\gamma} > \beta | \gamma < \beta_{\rm FR})$, where $\hat{\gamma}$ is the SINR of a packet transmitted in one of the N sub-bands after applying FFR. At first, we compute the coverage probability of an exterior UE since $p_{\rm FFR}$ determines the size of the scheduling areas in which MC-GAP is applied. The probability $p_{\rm FFR}$ was developed for the reference UE in [10] in terms of the probability p_c , which can be written for an interference limited environment in which noise is neglected ($P_{\sigma} \approx 0$) as follows

$$p_{\rm c}(\beta,\lambda,\alpha,N) = \frac{1}{1+N^{-1}\rho(\beta,\alpha)} , \qquad (2)$$

with ρ is expressed as

$$\rho(\beta, \alpha) = \beta^{2/\alpha} \int_{\beta^{-2/\alpha}}^{\infty} \frac{1}{1 + x^{\alpha/2}} dx \quad . \tag{3}$$

The above integral was solved in closed form for $\alpha>2$ using mathematica

$$\rho(\beta,\alpha) = \beta^{-2/\alpha} \frac{2\pi \csc(\frac{2\pi}{\alpha})}{\alpha} -_2 F_1\left(1,\frac{2}{\alpha},\frac{2+\alpha}{\alpha},-\beta^{-1}\right),\tag{4}$$

with $_2F_1$ the hypergeometric function. Then $p_{\rm FFR}$ is given by

$$p_{\rm FFR} = \frac{p_{\rm c}(\beta, \lambda, \alpha, N)}{1 - p_{\rm c}(\beta_{\rm FR}, \lambda, \alpha, 1)} -$$

$$\frac{1}{(1 - p_{\rm c}(\beta_{\rm FR}, \lambda, \alpha, 1))(1 + 2\zeta(\beta, \beta_{\rm FR}, \alpha, N))} ,$$
(5)

where $\zeta(\beta, \beta_{\rm FR}, \alpha, N) =$

$$\int_{1}^{\infty} \left[1 - \frac{1}{1 + \beta_{\text{FR}} x^{-\alpha}} \left(1 - \frac{1}{N} (1 - \frac{1}{1 + \beta x^{-\alpha}}) \right) \right] x dx .$$
(6)

Unlike [10], where $p_{\rm FFR}$ was explicitly provided only for the case $\alpha = 4$, in this paper equation (6) was evaluated in mathematica for any value of $\alpha > 2$ and $\beta \rightarrow \beta_{\rm FR}$ as follows

$$\zeta(\beta_{\rm FR},\alpha,N) = (7)$$

$$\frac{\beta_{\rm FR}}{2\alpha(1+\beta_{\rm FR})} \left[-\frac{\beta_{\rm FR} \left(2-2\alpha+(\alpha-2)(1+\beta_{\rm FR})\right)}{\alpha-1} \times \frac{2F_1(1,2-2/\alpha,3-2/\alpha,-\beta_{\rm FR})+2(1+\frac{1}{N}) \times \left(-2+\alpha+2(1+\beta_{\rm FR})_2F_1(1,\frac{\alpha-2}{\alpha},2-2\alpha,-\beta_{\rm FR})\right)}{\alpha-2} \right]$$

In an OFDMA system with bandwidth W and $N_{\rm b}$ RBs, the fraction of RBs allocated to the exterior area is written as

$$N_{\text{ext}} = (1 - p_{\text{FFR}}(\beta_{\text{FR}})) \times N_{\text{b}} .$$
(8)

Depending on the selection of the number of antenna elements and beamwidth θ we shall assign $N = 2\pi/\theta$. In this way the amount of RBs in each cell sector for exterior UEs can be computed as $\lfloor N_{\text{ext}}/N \rfloor$, where $\lfloor \cdot \rfloor$ is the highest integer number smaller than $\lfloor N_{\text{ext}}/N \rfloor$. The remaining RBs are then allocated to the interior UEs.

B. MC-GAP Algorithm

MC-GAP is the combination of the two NP-hard problems MCKP and GAP. MCKP tries to find the best MCS for each packet transmitted in a single scheduling area based on the corresponding SINR value. We assume the SINR lays within the interval ranging from a minimum to a maximum value, divided in six equally spaced sub-intervals. To each SINR value it corresponds a specific Channel Quality Indicator (CQI) and MCS. GAP tries to schedule packets considering that the cell is first divided in interior and exterior areas using $p_{\rm FFR}$ and then further partitioned depending on the number of antennas and beamwidth θ .

Algorithm 1 Proposed Joint Scheduling Algorithm		
1: procedure JointScheduling		
2: for each $N_{\rm pkt}$ number of packets do		
3: for each sector angle θ_i do		
4: $N_i = \frac{2\pi}{\theta_i}$		
5: for each SINR threshold β_{FR_j} do		
6: Compute $p_{\text{FFR}}(\beta_{\text{FR}_i})$		
7: $N_{ext} = floor(1 - p_{FFR}(\beta_{FR_i}))N_b$		
8: $N_{int} = N_{b} - N_{ext}$		
9: $B_{ij}^{(int)} = N_{int}$		
8: $N_{int} = N_b - N_{ext}$ 9: $B_{ij}^{(int)} = N_{int}$ 10: $B_{ij}^{(ext)} = N_{ext}/N_i$		
11: $B_{ij} = B_{ij}^{(int)} \bigcup B_{ij}^{(ext)}$		
12: $\langle \mathbf{p}_{ij}, \mathbf{w}_{ij} \rangle = Generate_{p,w}(N_{\text{pkt}}, \chi)$		
$P_{Max}^{ij} = 0$		
$\begin{array}{ccc} & & & & & \\ 13: & & & P_{Max}^{ij} = 0 \\ 14: & & & P_{Maxtemp}^{ij} \left(N_{\text{pkt}}, \chi \right) \\ & & & & \\ MC = CAP(B:: N_{\text{r}} + 1, \mathbf{p}_{\text{r}}, \mathbf{w}_{\text{r}}) \end{array} =$		
$(D_{ij}, N_i + 1, \mathbf{p}_{ij}, \mathbf{w}_{ij})$		
15: if $P_{Max}^{ij} < P_{Maxtemp}^{ij}(N_{pkt}, \chi)$ then 16: $P_{Max}^{ij} = P_{Maxtemp}^{ij}(N_{pkt}, \chi)$		
16: $P_{Max}^{ij} = P_{Maxtemp}^{ij}(N_{\text{pkt}}, \chi)$		
17: end if		
18: end for		
19: end for		
20: end for		
21: Save the optimal parameter configurations		
22: end procedure		

C. Joint scheduling algorithm

Algorithm 1 illustrates the joint scheduling problem, in which χ denotes the packet size in bits, $N_{\rm pkt}$ the number of downlink packets to transmit, while **p** and **w** are respectively the vectors of profits and weights for the $N_{\rm pkt}$ packets. Lines 1-11 stands for the spatial scheduler VNF executed every radio frame (see Fig. 1). The remaining lines stands for the MAC scheduler executed every TTI relying on solving the MC-GAP.

Spatial Scheduler: - It implements the DSFFR we propose and determines the $N_i + 1$ sub-bands to use, which we index with $n_i = 1 \div N_i$ for each θ_i . For each SINR threshold $\beta_{\text{FR}j}$, this scheduler performs computation of $p_{\text{FFR}}(\beta_{\text{FR}_j})$, as well as the number of RBs to allocate in each sub-band B_{ij} .

MAC Scheduler: - It is responsible for executing the MC-GAP algorithm such that the normalized spectral efficiency of the network is maximized $(P_{Max}^{ij}(N_{\rm pkt},\chi)$ in Algorithm

1). To each packet $k = 1 \div N_{\text{pkt}}$ waiting for transmission, the MC-GAP assigns a certain weight (w_{ij}^k) depending on the packet size (i.e. the number of RBs needed to transmit that packet) and profit (p_{ij}^k) , as shown in the equations below.

$$w_{ij}^k = \frac{\chi}{2 \times 7 \times 12 \times b \times R_c} \tag{9a}$$

$$p_{ij}^{k} = \frac{b \times R_c \times (1 - \text{PEP}) \times d_{\text{f}}}{b^{[64\text{QAM},3/4]} \times R_c^{[64\text{QAM},3/4]}} , \qquad (9b)$$

where b and R_c are the number of bits/symbol and the code rate in the MCS selected to transmit the packet, respectively. $b^{[64QAM,3/4]}$ and $R_c^{[64QAM,3/4]}$ represent the number of bits and coding rate for the best possible MCS selection and d_f is the fraction of packet payload excluding overhead.

V. RESULTS

We evaluated the performance of the joint scheduling problem for downlink packets whereby numerical simulations. The general setup for simulations is based on the system model explained in Section III and the analysis carried out in Section IV. We run simulations for an increasing number of packets waiting for transmission in downlink, thus increasing the network traffic load. For each value of the number of packets, the joint scheduling problem is solved using approximation algorithms of MCKP and GAP as in [6]. Packets are generated at the beginning of each radio frame and the transmission is scheduled every TTI. As showed in eq. (9b), the profit is computed taking into account the effect of coding and overhead in the packet, as well as the transmission over the radio channel in terms of packet error probability (PEP). Packet overhead $d_{\rm f}$ is assumed fixed, whereas the effect of coding is taken into account by the code rate $R_{\rm c}$, which changes depending on the MCS selected along with the number of bits b. The test for accepting/rejecting a packet at the receiving UE is based on comparing the PEP, a value randomly generated between zero and one, with a threshold value. Hence, we compute the packet success probability (p_s) assuming distant dependent path-loss and Rayleigh fading and that after applying DSFFR the ICI is completely solved, as follows

$$p_{\rm s} = \mathbb{P}(\mathrm{SNR} > \beta) = \exp\left(-\frac{\beta}{P_{\rm t}}r^{\alpha}\right),$$
 (10)

where SNR is the signal-to-noise-ratio. Hence, a packet is rejected if the PEP is greater than $1 - p_s$ and accepted otherwise.

A. Performance indicators

We provide definition of the performance indicators we have selected to evaluate the joint scheduler where a number of simulations were conducted to have a statistical avarage.

Normalized Spectral Efficiency: it was provided already in Section IV-C by eq. (9b) as the number of useful bits which can be achieved with respect to the best possible MCS, including code rate, overhead and loss of packets transmitted over the radio channel.

Packet Blocking Probability: The ratio between the number of dropped (N_d) and the number of transmitted (N_t) packets.

TABLE I: System parameter setting

Parameter	Value
System Bandwidth	W = 20 MHz
Packet Size (χ)	32, 128, and 256 Bytes
Transmit Power (P_t)	46 dBm
α	2.1 and 4
λ	0.15
β	[-10 5] dB for $\alpha = 2.1$
	[-5 10] dB for $\alpha = 4$
θ	$[90^{0}120^{0}]$
MCS	[QPSK, 1/2], [QPSK, 3/4], [16QAM, 1/2]
	[64QAM, 1/2], [64QAM, 2/3], [64QAM, 3/4]

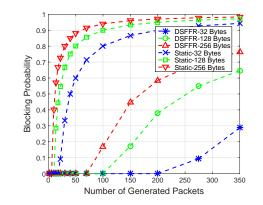


Fig. 3: Blocking probability comparison between DSFFR and static case for $\alpha = 2.1$.

B. Numerical Results

Numerical simulations were carried out in MATLAB with numerical parameters shown in Table I. We assumed a system bandwidth of W = 20 MHz and results are provided for values of the packet size equal to 32, 128 and 256 bytes. Every TTI a different number of packets is scheduled for transmission and for each packet profit and weight are computed based on the CQI value. The CQI depends on the SINR, which is a value randomly generated that can fall within any of the six sub-intervals dividing the whole SINR range. Every TTI the MC-GAP algorithm is executed to find the most suitable MCS for transmitting packets in the different $N_i + 1$ sub-bands.

Fig. 3 and Fig. 4 show the blocking probability versus the number of packets generated every RF compared with the same joint scheduling problem in which static strict FFR scheme is used. The first figure is for path-loss exponent $\alpha = 2.1$ and the second for $\alpha = 4$. In both cases, DSFFR provides significantly lower blocking. We notice that increasing the packet size the blocking probability increases and since the test for accepting packets is based on the SNR, the blocking probability for $\alpha = 2.1$ is slightly better than for $\alpha = 4$.

Fig. 5 and Fig. 6 show the normalized spectral efficiency versus the number of packets generated every RF for $\alpha = 2.1$ and $\alpha = 4$, respectively. Both results highlight that our method outperforms the static scheme. The results show also that our solution not only provide higher spectral efficiency but that the system is more stable when the traffic in the network is increased. As for the results presented in Fig. 3 and Fig. 4,

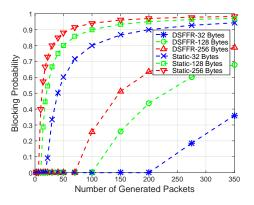


Fig. 4: Blocking probability comparison between DSFFR and static case for $\alpha = 4$.

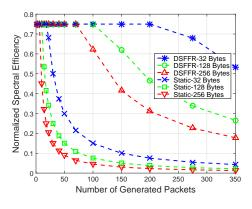


Fig. 5: Normalized spectral efficiency of DSFFR compared with the static case for $\alpha = 2.1$.

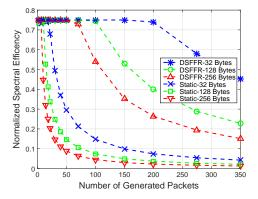


Fig. 6: Normalized spectral efficiency of DSFFR compared with the static case for $\alpha = 4$.

increasing the packet size the spectral efficiency decreases. This can be explained considering that the MC-GAP blocks more packets in each TTI due to insufficient resources.

VI. CONCLUSIONS

In this paper we proposed DSFFR, a novel technique to mitigate ICI in small cell networks. We assumed that small cells are deployed in terms of remote radio heads controlled by a central pool of resources. Therefore, we formulated a joint scheduling problem in which two schedulers operate on different time scales. In particular, we proposed to use a spatial scheduler implementing DSFFR which possibly changes the number of antennas and the antenna beamwidth to partition the cell area in different sectors every LTE radio frame. The joint scheduling was formulated as a Knapscak problem and solved using approximation algorithms. Furthermore, we tackled the problem of modeling cell coverage whereby stochastic geometry. Numerical results have shown that our approach outperforms static FFR for the same network conditions. Future development of this work will concentrate on improving the performance of the MC-GAP algorithm since it only guarantees the worst case performance.

ACKNOWLEDGMENT

This work was supported by the European Union through the XHAUL project (H2020-ICT-2014/671598).

REFERENCES

- NTT DOCOMO, INC, "5G Radio Access: Requirements, Concept and Technologies," NTT, DOCOMO, White Paper, July 2014.
- [2] Qian (Clara) Li, Huaning Niu, Apostolos (Tolis) Papathanassiou, and Geng Wu, "5G Network Capacity Key Elements and Technologies," *IEEE Vehicular Technology Magazine*, pp. 71–78, Jan. 31 2014.
- [3] Jeffrey G. Andrews, Stefano Buzzi, Wan Choi, Stephen V. Hanly, Angel Lozano, Anthony C. K. Soong, and Jianzhong Charlie Zhang, "What Will 5G Be?" *IEEE Journal on Selected Areas in Communications*, vol. 32, no. 6, pp. 1065–1082, June 2014.
- [4] Naga Bhushan, Junyi Li, Durga Malladi, Rob Gilmore, Dean Brenner, Aleksandar Damnjanovic, Ravi Teja, Sukhavasi, Chirag Patel, and Stefan Geirhofer, "Network Densification: The Dominant Theme for Wireless Evolution into 5G," *IEEE Communications Magazine*, vol. 52, no. 2, pp. 82–89, Feb. 2014.
- [5] (2015, Oct. 12) The Benefits of Cloud-RAN Architecture in Mobile Network Expansion. [Online]. Available: http://www.fujitsu.com/downloads/TEL/fnc/whitepapers/CloudRANwp.pdf
- [6] Reuven Cohen, and Guy Grebla, "Joint Scheduling and Fast Cell Selection in OFDMA Wireless Networks," *Networking, IEEE/ACM Transactions*, vol. 23, no. 1, pp. 114–125, Feb. 2015.
- [7] Thomas Novlan; Jeffrey G. Andrews; Illsoo Sohn; Radha K. Ganti; and Arunabha Ghosh, "Comparison of Fractional Frequency Reuse Approaches in the OFDMA Cellular Downlink," *IEEE Global Telecommunications Conference(GLOBECOM), Miami, FL*, pp. 1–5, 2010.
- [8] Ronald Y. Chang; Zhifeng Tao; Jinyun Zhang; and C.-C. Jay Kuo, "A Graph Approach to Dynamic Fractional Frequency Reuse (FFR) in Multi-Cell OFDMA Networks," *IEEE International Conference on Communications, Dresden, Germany*, pp. 1–6, June 14-18 2009.
- [9] Nazmus Saquib, Ekram Hossain, and Dong in Kim, "Fractional Frequency Reuse for Interference Management in LTE-Advanced HetNets," *IEEE Wireless Communications*, vol. 20, no. 2, pp. 113–122, Apr. 25 2013.
- [10] Thomas D. Novlan, Radha K. Ganti, Arunabha Ghosh, and Jeffrey G. Andrews, "Analytical Evaluation of Fractional Frequency Reuse for OFDMA Cellular Networks," *IEEE Transactions on Wireless Communications*, vol. 10, no. 12, pp. 4294–4305, Dec. 2011.
- [11] Jeffrey G. Andrews, François Baccelli, and Radha K. Ganti, "A Tractable Approach to Coverage and Rate in Cellular Networks," *IEEE Transactions on Communications*, vol. 59, no. 11, pp. 3122–3134, Nov. 2011.